

October 22, 2020

Ms. Lorraine Nawara TennCare Project Officer Division of Eligibility and Coverage Demonstrations State Demonstrations Group Center for Medicaid and CHIP Services Centers for Medicare and Medicaid Services Mail Stop S2-25-26 7500 Security Boulevard Baltimore, Maryland 21244-1850

RE: TennCare II, Draft Annual Report

Dear Ms. Nawara:

Enclosed please find the Draft Annual Report for Demonstration Year 18 (July 1, 2019, through June 30, 2020). This report is being submitted in accordance with STC 50 of the TennCare Demonstration.

Please let us know if you have comments or questions.

Sincerely,

Stephen Smith Director, Division of TennCare

cc: Shantrina Roberts, Associate Regional Administrator, Atlanta Regional Office Tandra Hodges, Tennessee State Coordinator, Atlanta Regional Office

Draft Annual Report

TennCare II No. 11-W-00151/4

Demonstration Year (DY) 18 (7/1/2019 – 6/30/2020)

Executive Summary

During Demonstration Year (DY) 18, the Division of TennCare continued to pursue its mission of improving lives through high-quality, cost-effective care.

Major events for the TennCare program in DY 18 included:

- Development of a strategy to address the COVID-19 public health emergency.
- Stephen Smith succeeding Gabe Roberts as Deputy Commissioner of the Tennessee Department of Finance & Administration and Director of the Division of TennCare.
- Submission of demonstration amendments for a "Katie Beckett" waiver and a "block grant" approach to funding.
- Approval of two new benefits and two new benefit groups for the Employment and Community First CHOICES program.
- Ongoing success of the State's delivery system reform efforts, including the episodes of care program.
- Extension of the State's Medication Therapy Management program.
- Obtaining a Maternal Opioid Misuse (MOM) Model grant.
- Satisfactory resolution of the *Shackelford v. Roberts* lawsuit.

Enrollees' satisfaction with care received from TennCare continued to be strong during the reporting period. Data gathered in the annual Beneficiary Survey, conducted by the Boyd Center for Business and Economic Research at the University of Tennessee, revealed that the level of beneficiary satisfaction had reached 94 percent, which tied for the second highest satisfaction level in the history of the survey and marked the eleventh straight year in which enrollee satisfaction exceeded 90 percent.

The performance of TennCare's MCOs continued to be strong. The 2019 HEDIS/CAHPS report identified dozens of areas of health care effectiveness in which the MCOs outperformed their own results from the previous year. Improvement was evident in such notable categories as controlling high blood pressure, cervical cancer screening, prenatal and postpartum care, childhood immunization status, and immunizations for adolescents.

A Note to the Reader

Special Term and Condition (STC) 50 of the TennCare Demonstration requires that the State submit an Annual Report documenting accomplishments, project status, quantitative and case study findings, utilization data, evaluation findings from the demonstration period to date, and policy and administrative difficulties and solutions in the operation of the demonstration.

This report is organized accordingly:

Section I:	Accomplishments
Section II:	Project Status
Section III:	Quantitative and Case Study Findings
Section IV:	Utilization Data
Section V:	Evaluation Findings from the Demonstration Period to Date
Section VI:	Policy and Administrative Issues and Solutions

Several other STCs mention items that are to be addressed in the Annual Report. These items and others have been included in the Attachments that follow the narrative section. The Attachments are as follows:

- Attachment A ("Operational Procedures Regarding Reserve Slots in CHOICES 2") is required by STC 32.d.iv.(A).
- Attachment B ("Operational Procedures Regarding Reserve Slots in ECF CHOICES") is required by STC 33.d.iv.(A).
- Attachment C ("Compliance Measures for HCBS Regulations") is required by STC 44.
- Attachment D ("Special Terms and Conditions Report") is an annualized version of a report that TennCare prepares quarterly.
- Attachment E ("The Impact of TennCare: A Survey of Recipients 2019") is a report resulting from the annual Beneficiary Survey conducted since 1993.
- Attachment F presents the annual HEDIS/CAHPS report.
- Attachment G ("Quality Improvement Strategy") is required by STCs 45 and 46.

STC numbers in this report refer to those in effect at the conclusion of DY 18.

The period covered by the report is the Demonstration Year, which, in this case, was the period from July 1, 2019, through June 30, 2020. Events and activities that occurred after June 30, 2020, are not included in this report but will be included in next year's Annual Report.

I. Accomplishments

Selected Statistical Successes. TennCare's accomplishments during DY 18 were reflected in a variety of statistics from the year:

- <u>Enrollee Satisfaction</u>. According to an annual survey conducted by the University of Tennessee's Boyd Center for Business and Economic Research, the percentage of respondents expressing satisfaction with services received from TennCare during 2019 was 94 percent, which ties the second highest reported satisfaction level in the 28-year history of the survey. DY 18 was the eleventh straight year that enrollee satisfaction exceeded 90 percent. (See "Beneficiary Survey" in Section III for additional details.)
- <u>Financial Performance</u>. During this demonstration year, TennCare continued to succeed in demonstrating budget neutrality. TennCare's medical inflation trend has remained well below trends for other Medicaid programs and commercial plans for years. Recent data indicates that TennCare's medical inflation rate is 3.5 percent, as compared with a national Medicaid rate of 5.7 percent, and a commercial rate of 6.0 percent. More information is available at <u>https://www.tn.gov/content/dam/tn/tenncare/documents/FY2021RecommendedBudget.pdf</u>.
- <u>CHOICES Rebalancing</u>. CHOICES is TennCare's program of managed long-term services and supports (MLTSS) for individuals who are elderly or who have physical disabilities. According to TennCare's most recent submission of CHOICES data to CMS, the number of individuals receiving Home and Community-Based Services (HCBS) on the last day of DY 18 was 12,206, which represents a 151 percent increase over the number of individuals receiving HCBS the day before CHOICES was implemented.
- <u>Employment and Community First (ECF) CHOICES Enrollment</u>. ECF CHOICES is TennCare's program of MLTSS for individuals with intellectual and other types of developmental disabilities. By the conclusion of DY 18 (i.e., the fourth year of program implementation), 3,277 individuals had been enrolled in the program and were receiving services. This enrollment total represents a 17 percent increase over the enrollment total from DY 17.
- <u>Early and Periodic Screening, Diagnosis and Treatment (EPSDT) Outreach</u>. TennCare's contract with the Tennessee Department of Health (TDH) to educate families on EPSDT benefits produced significant results during DY 18. The newly implemented Community Health Access and Navigation in Tennessee (or CHANT) program—a multi-discipline team model of outreach—resulted in 7,936 individuals enrolled in the program, 43,674 individuals attending outreach events about the program, and 53,004 calls completed on primary care/EPSDT benefits.
- <u>Accuracy of Encounter Data</u>. TennCare's use of the Edifecs software system for encounter data allows non-compliant encounter claims to be rejected individually instead of as part of a batch. Of more than 64 million encounter claims received by TennCare during DY 18, 99.79 percent were compliant with State standards (including HIPAA) upon initial submission.

Response to COVID-19 Emergency. The defining event of the eighteenth year of the TennCare II Demonstration was unquestionably the COVID-19 pandemic, which posed unprecedented challenges for state Medicaid programs nationwide. Among the issues faced by TennCare were increased enrollment

resulting from individuals losing their jobs and health care benefits as well as federal continuous coverage requirements; financial difficulties for certain providers whose patients were reluctant to seek treatment during a public health emergency; the risk of COVID-19 spreading rapidly through nursing facilities and other institutional settings; and the extensive testing and treatment needs of enrollees who had been exposed to the virus.

While the COVID-19 crisis was far from over by the conclusion of DY 18, the State had taken swift and decisive steps to address the most pressing problems. Elements of this multilayered response included such elements as—

- Coordinating with the provider community and TennCare's health plans to ensure access to care for TennCare members in need of testing or treatment for COVID-19;
- Assisting providers in offering covered services to TennCare members via telehealth when medically appropriate;
- Increasing care coordination services for members impacted by COVID-19 who were self-isolated, so that they could receive additional supports as needed;
- Pausing nearly all terminations of eligibility for TennCare and CoverKids (the State's separate CHIP program) members during the COVID-19 emergency;
- Working with TennCare's health plans to streamline or temporarily lift authorization requirements to ensure services were delivered promptly and claims paid quickly;
- Expediting access to home-based care for former nursing facility patients being discharged from hospitals and electing to transition home;
- Enhancing access to prescription drugs by allowing early refills of prescriptions and by allowing 90-day supplies to be prescribed for most medications;
- Obtaining a Section 1135 waiver from CMS to help ensure that TennCare members received necessary services;
- Submitting a Section 1115 waiver application seeking CMS authorization to reimburse hospitals, physicians, and medical labs for providing COVID-19 treatment to uninsured individuals;
- Submitting an emergency amendment to the TennCare Demonstration to make retainer payments to providers of HCBS in the Employment and Community First CHOICES program, as well as additional flexibilities to support TennCare HCBS providers during the public health emergency;
- Assisting providers of long-term services and supports in reducing the spread of COVID-19 among individuals who are residents of nursing facilities; and
- Working with the federal government and healthcare providers in Tennessee to provide enhanced financial support for providers disproportionately affected by the COVID-19 emergency, including primary care providers, nursing facilities, dentists, and community mental health centers and other providers of behavioral health services.

Additional resources concerning TennCare's response to the COVID-19 pandemic are available on the agency's website at <u>https://www.tn.gov/tenncare/information-statistics/tenncare-information-about-coronavirus.html</u>.

New TennCare Director. In March 2020, Stephen Smith succeeded Gabe Roberts as Deputy Commissioner of the Tennessee Department of Finance & Administration and Director of the Division of TennCare. Prior to joining TennCare, Mr. Smith had served as Chief of Staff to Tennessee Governor Bill Haslam, leading initiatives on transportation infrastructure and broadband access. He joined TennCare in January 2019,

serving as the agency's Deputy Director and Chief of Staff and providing leadership for a number of key projects. This experience aided his ability to guide the TennCare program through the challenges posed by the COVID-19 pandemic.

Approval of New Benefits and Benefit Groups for Employment and Community First CHOICES. During DY 17, the State submitted to CMS a demonstration amendment (Amendment 37) related to Employment and Community First (ECF) CHOICES. ECF CHOICES is TennCare's managed long-term services and supports program that is specifically geared toward promoting and supporting integrated, competitive employment and independent, integrated living as the first and preferred option for people with intellectual and developmental disabilities.

The key change to ECF CHOICES contained in the proposal was the addition of two new benefits and two new benefit groups in which the new services would be available:

- ECF CHOICES Group 7 would serve children who live with their family and have intellectual and/or developmental disabilities (I/DD) and severe co-occurring behavioral health and/or psychiatric conditions. These children—who are at significant risk of placement outside the home (e.g., State custody, hospitalization, residential treatment, incarceration)—would receive family-centered behavioral health treatment services with family-centered home and community-based services (HCBS).
- ECF CHOICES Group 8 would serve adults with I/DD and severe behavioral and/or psychiatric conditions who are transitioning out of a highly structured and supervised environment to achieve and maintain stable, integrated lives in their communities. Individuals in Group 8 would receive short-term intensive community-based behavioral-focused transition and stabilization services and supports.

Other proposed changes to ECF CHOICES contained in the State's request included modifications to expenditure caps for existing benefit groups within the program, revised eligibility processes to facilitate transitions from institutional settings to community-based settings, and modifications and clarifications to certain ECF CHOICES service definitions.

Apart from the changes to ECF CHOICES, the State also proposed to revise the list of populations automatically assigned to the TennCare Select health plan by allowing children receiving Supplemental Security Income to have the same choice of managed care plans as virtually all other TennCare members.

Following discussions with CMS in the second half of DY 17, CMS approved the State's proposal on the second day of DY 18. By the conclusion of DY 18, a total of 23 individuals were enrolled in ECF CHOICES Group 7, and a total of 20 individuals were enrolled in ECF CHOICES Group 8.

Successful Extension of Medication Therapy Management Program. Medication therapy management (MTM) is a clinical service provided by licensed pharmacists, the aim of which is to optimize drug therapy and improve therapeutic outcomes for patients. MTM services include medication therapy reviews, pharmacotherapy consults, monitoring efficacy and safety of medication therapy, and other clinical services.

The State's MTM benefit was implemented in July 2018 for TennCare members affected by the state's patient-centered medical home (PCMH) program and health home program (known as "Health Link") who met specified clinical risk criteria. The State had originally proposed to operate the MTM benefit on a

two-year pilot basis in order to evaluate the impact of MTM services on health outcomes, as well as the cost and quality of care for affected members. Data gathered during DY 18 indicated that the program was gaining momentum, as the volume of MTM-related claims submitted to TennCare rose significantly. This trend was attributed to a variety of factors, including higher reimbursement rates going into effect on January 1, 2020; streamlining of documentation requirements for providers; and the ability of TennCare enrollees to access MTM via telehealth services.

In March 2020, the State submitted a demonstration amendment (Amendment 43) to extend the MTM pilot program for an additional 12 months, through the end of June 2021. The purpose of this extension was to allow time for additional data on the effectiveness of the MTM program to be gathered, thereby informing future decision-making about the program. On June 30, 2020, the State received approval of its MTM proposal from CMS.

Episodes of Care. The purpose of the Tennessee Health Care Innovation Initiative is to change the way that health care is paid for in Tennessee. The State is moving from paying for volume to paying for value by rewarding health care providers for furnishing high-quality and efficient treatment of medical conditions and for helping maintain people's health over time.

One of the key elements of the Initiative is the State's episodes of care program. Episodes of care aims to transform the way specialty and acute healthcare services are delivered by incentivizing high-quality, cost-effective care, promoting evidence-based clinical pathways, encouraging care coordination, and reducing ineffective or inappropriate treatments.

Notable aspects of the program in DY 18 included the following:

- Final results for the program's 2018 performance period revealed achieved savings of approximately \$38 million, as well as maintained or improved quality levels for the majority of episode types.
- Episodes-related data released in October 2019 indicated that providers were making changes that improved the quality of care they were furnishing. Examples included higher prenatal group B streptococcus screening rates; fewer instances of acute asthma exacerbations being treated in an inpatient setting; and significantly lower rates of inappropriate medications being given to children with non-comorbid oppositional defiant disorder.
- Stakeholder feedback is an essential part of the program. As a result of input gathered in a 2019 feedback session, the State implemented 41 changes to the design of episodes in 2020.
- The episodes program secured CMS designation as an Advanced Alternative Payment Model, thereby ensuring that providers would have opportunity and incentive to drive value in the health care market.

Recognition for Successful Delivery System Reform Initiatives. During the first half of DY 18, the National Association of Medicaid Directors (NAMD) recognized Tennessee with one of two "Spotlight on Innovation" awards. Tennessee's award highlighted the Division of TennCare's national leadership in the area of healthcare delivery system transformation, especially the agency's ongoing efforts to promote value-based payment strategies in the domains of primary care, acute care, and long-term care.

Grant to Address Maternal Opioid Abuse. During DY 18, CMS awarded Tennessee one of ten Maternal Opioid Misuse (MOM) Model grants. The grants help states address the opioid crisis and reduce

fragmentation in the treatment of pregnant and postpartum Medicaid enrollees who have opioid use disorder (OUD).

Tennessee's grant allows the State to collaborate with Vanderbilt University Medical Center in 26 rural and urban counties to improve outcomes for women and their infant children. Efforts are focusing on the period of time commencing in pregnancy and lasting for one year after the child's birth. Coordination of clinical care and integration of other services critical for health, well-being, and recovery can improve the quality of care and reduce costs for mothers and infants affected by opioid use.

Elements of the partnership between the State and Vanderbilt include-

- Engaging women with OUD in treatment before and after pregnancy;
- Utilizing evidence-based therapies to maximize periods of maternal abstinence from illicit substances;
- Optimizing the number of days an infant is with their biological mother by reducing infant hospital stays (birth, readmission, emergency department visits); and
- Ensuring connection to early intervention services for infants.

Tennessee is receiving \$5.3 million for a five-year performance period that started in January 2020. Details of the MOM Model are available online at <u>https://innovation.cms.gov/initiatives/maternal-opioid-misuse-model/</u>.

II. Project Status

Demonstration Amendment 35: Substance Use Disorder Services. The State submitted Amendment 35 to CMS during DY 16. Amendment 35 would amend the TennCare benefits package to cover residential substance use disorder (SUD) treatment services in facilities with more than 16 beds. The federal government classifies facilities with more than 16 beds as "institutions for mental diseases" (IMDs), and federal law prohibits the expenditure of federal Medicaid dollars for services delivered to adults in these facilities.

Until the 2016 managed care rule, TennCare's MCOs were able to cover residential treatment services in IMDs in lieu of providing these services in facilities that were not IMDs, if the MCO determined that such care was medically appropriate and cost-effective as compared to services in Tennessee's Medicaid State Plan. However, the 2016 managed care rule limits this option to treatment stays of no more than 15 days per calendar month, in effect creating a gap in the State's benefit package for SUD treatment.

In light of this new federal restriction, the State sought authority through Amendment 35 to cover residential SUD treatment services in facilities that meet the definition of an IMD when medically necessary and appropriate. The proposal would allow enrollees to receive short-term services in IMDs beyond the 15-day limit in federal regulation, up to 30 days per admission.

As of the end of DY 18, discussions between the State and CMS on Amendment 35 (including the possibility of using authority contained in the SUPPORT Act rather than amending the TennCare Demonstration) were ongoing.

Demonstration Amendment 36: Family Planning Providers. This demonstration amendment, which was submitted to CMS during DY 17, grew out of legislation passed by the Tennessee General Assembly in 2018 establishing that it is the policy of the state of Tennessee to favor childbirth and family planning services that do not include elective abortions within the continuum of care or services, and to avoid the direct or indirect use of state funds to promote or support elective abortions.

Amendment 36 requests authority for TennCare to establish state-specific criteria for providers of family planning services, and to exclude any providers that do not meet these criteria from participation in the TennCare program. The State is proposing to exclude any entity that performed, or operated or maintained a facility that performed, more than 50 abortions in the previous year, including any affiliate of such an entity.

As of the end of DY 18, CMS's review of Amendment 36 was ongoing.

Demonstration Amendment 37: Modifications to Employment and Community First CHOICES. Amendment 37 primarily concerned modifications to be made to Employment and Community First (ECF) CHOICES, TennCare's managed long-term services and supports program for people with intellectual and developmental disabilities. The details of Amendment 37 are summarized in the first section of this report under the heading of "Approval of New Benefits and Benefit Groups for Employment and Community First CHOICES." CMS approved Amendment 37 on July 2, 2019.

Demonstration Amendment 38: Community Engagement. Like Amendment 36, Demonstration Amendment 38 was the result of legislation passed during Tennessee's 2018 legislative session. The legislation in question directed the State to submit a demonstration amendment to authorize the creation of reasonable work and community engagement requirements for non-pregnant, non-elderly, non-disabled adults enrolled in the TennCare program who do not have dependent children under the age of six. The legislation also required the State to seek approval from the U.S. Department of Health and Human Services (HHS) to use funds from the state's Temporary Assistance for Needy Families (TANF) program to support implementation of the community engagement program.

The State submitted Amendment 38 to CMS on December 28, 2019. As of the end of DY 18, CMS's review of the proposal was ongoing.

Demonstration Amendment 40: "Katie Beckett" Program. Amendment 40 implements legislation from Tennessee's 2019 legislative session directing TennCare to seek CMS approval for a new "Katie Beckett" program. The proposal would assist children under age 18 with disabilities and/or complex medical needs who are not eligible for Medicaid because of their parents' income or assets.

The Katie Beckett program proposed in Amendment 40—developed in close collaboration with the Tennessee Department of Intellectual and Developmental Disabilities and other stakeholders—would be composed of two parts:

- **Part A** Individuals in this group would receive the full TennCare benefits package, as well as essential wraparound home and community based services. These individuals would be subject to monthly premiums to be determined on a sliding scale based on the member's household income.
- **Part B** Individuals in this group would receive a specified package of essential wraparound services and supports, including premium assistance.

In addition to Parts A and B, Amendment 40 provides for continued TennCare eligibility for children already enrolled in TennCare, who subsequently lose TennCare eligibility, and who would qualify for enrollment in Part A but for whom no Part A program slot is available.

From August 5 through September 6, 2019, the State held a public notice and comment period on Amendment 40. Dozens of comments were received, the vast majority of which were supportive of the proposal. The State reviewed this feedback carefully and incorporated several suggestions into the final version of the amendment, which was submitted to CMS on September 20, 2019. CMS held a federal public comment period on Amendment 40 from October 2 through November 1, 2019, and discussions between TennCare and CMS commenced in December 2019. As of the end of DY 18, CMS's review of Amendment 40 was ongoing.

Demonstration Amendment 41: Supplemental Hospital Payments. Amendment 41 was another demonstration amendment growing out of Tennessee's 2019 legislative session. The budget passed by the General Assembly in 2019 provided for an annual increase of \$3,750,000 in State funding to support graduate medical education (GME) in Tennessee. One purpose of Amendment 41 was to draw federal matching funds for these GME expenditures, thereby maximizing the resources available to invest in this priority.

Another aim of Amendment 41 was to ensure that the TennCare demonstration accurately recognized the experience of Tennessee hospitals providing uncompensated care. Amendment 41 proposed to enhance the State's ability to reimburse qualifying Tennessee hospitals for costs realized as a result of Medicaid shortfall and charity care. The TennCare Demonstration authorizes two funds through which this type of reimbursement may occur:

- The Virtual Disproportionate Share Hospital (DSH) Fund, which may be used to pay for Medicaid shortfall and charity care costs; and
- The Uncompensated Care Fund for Charity Care, which may be used to pay for charity care costs.

Amendment 41 proposed to raise the annual limit for payments from these funds by approximately \$382 million. Specifically, the limit on reimbursement from the Virtual DSH Fund would be increased from \$463,996,853 to \$508,936,029, while the limit on reimbursement from the Uncompensated Care Fund for Charity Care would be increased from \$252,845,886 to \$589,886,294. In addition, the amendment proposed revisions to the distribution methodologies contained in the TennCare Demonstration for each of the two funds to account for the disbursement of additional monies, and the creation of a new subpool within the Uncompensated Care Fund to address costs not met previously.

The State held a public notice and comment period on Amendment 41 from September 9 through October 11, 2019. One comment—supportive of the proposal—was received. The State submitted Amendment 41 to CMS on October 24, 2019, and the federal public comment period on the amendment lasted from October 31 through November 30, 2019. As of the end of DY 18, CMS's review of Amendment 41 was ongoing.

Demonstration Amendment 42: Block Grant. Amendment 42—like Amendments 40 and 41—was the result of legislation passed by the Tennessee General Assembly in 2019. The law in question directed the TennCare agency to submit a demonstration amendment to CMS to convert the bulk of the program's federal funding to a block grant. The block grant proposed in Amendment 42 would be based on TennCare

enrollment, using State Fiscal Years 2016, 2017, and 2018 as the base period for calculating the block grant amount. The block grant would be indexed for inflation and for enrollment growth beyond the experience reflected in the base period.

The block grant proposed in Amendment 42 was designed to cover core medical services delivered to TennCare's core population. Certain expenses would be excluded from the block grant and continue to be financed through the existing Medicaid financing model. These excluded expenditures included services carved out of the existing TennCare Demonstration, outpatient prescription drugs, uncompensated care payments to hospitals, services provided to members enrolled in Medicare, and administrative expenses.

Amendment 42 did not propose reductions to eligibility or benefits in order to achieve savings under the block grant. Instead, it would leverage opportunities to deliver healthcare to TennCare members more effectively and would permit the State to implement new reform strategies that would yield benefits for both the State and the federal government.

The State's public notice and comment period on Amendment 42 ran from September 17, 2019, through October 18, 2019, with approximately 1,800 comments submitted. Amendment 42 was submitted to CMS on November 20, 2019, with the federal comment period following shortly thereafter. CMS received more than 6,000 items of public input. As DY 18 concluded, CMS's review of the proposal was ongoing.

Demonstration Amendment 43: Medication Therapy Management. Amendment 43 concerned the State's intent to extend by one year its Medication Therapy Management program, which is designed to optimize drug therapy and improve therapeutic outcomes for patients. The details of Amendment 43 are summarized in the first section of this report under the heading of "Successful Extension of Medication Therapy Management Program." CMS approved Amendment 43 on June 30, 2020.

Demonstration Amendment 44: Program Modifications. Amendment 44 was a contingency plan—based on amendments from prior years—to address the budgetary challenges that would have arisen if the Tennessee General Assembly did not renew a non-recurring hospital assessment in 2020. Amendment 44 outlined several significant benefit limits to be imposed on non-exempt adults, including—

- A combined annual limit of eight days per person for inpatient hospital and inpatient psychiatric hospital services;
- An annual limit on non-emergency outpatient hospital visits of eight occasions per person;
- A combined annual limit on health care practitioners' office visits of eight occasions per person;
- An annual limit on lab and X-ray services of eight occasions per person; and
- Elimination of coverage for occupational therapy, speech therapy, and physical therapy.

The State held a public notice and comment period on Amendment 44 from February 13 through March 14, 2020. Shortly thereafter, the General Assembly renewed the hospital assessment, thereby eliminating any funding gap in the TennCare program. As a result, the State did not submit Amendment 44 to CMS.

Incentives for Providers to Use Electronic Health Records. The Electronic Health Record (EHR) Incentive Program is a partnership between federal and state governments that grew out of the Health Information Technology for Economic and Clinical Health (HITECH) Act of 2009. The purpose of the program is to

provide financial incentives to Medicaid providers¹ to replace outdated, often paper-based approaches to medical record-keeping with Certified Electronic Health Record Technology (as defined by CMS) that meets rigorous criteria and that can improve health care delivery and quality. The federal government provides 100 percent of the funding for the incentive payments and 90 percent of the funding for administrative costs. Tennessee's EHR program has issued payments for six years to eligible professionals and for three years to eligible hospitals.

Tennessee's EHR program maintained momentum throughout DY 18 by continuing to issue incentives to some providers while helping others understand the value of using electronic health records within their own practices. Notable statistics from the demonstration year included the following:

- Total second-year payments to providers who had received first-year payments and who subsequently achieved meaningful use for a subsequent period of 90 consecutive days neared \$60 million by the end of DY 18.
- Total third-year, fourth-year, fifth-year, and sixth-year payments to providers who had demonstrated ongoing meaningful use of EHR technology increased by almost five percent during the year, growing from \$54,157,461 as of June 30, 2019, to \$56,630,954 as of June 30, 2020.
- More than 300 Tennessee providers received incentive payments during DY 18.

These accomplishments were made possible through the State's multifaceted outreach and communication strategy, which included such varied approaches as in-person meetings, technical assistance calls, a dedicated section of the TennCare website, and electronic alerts and newsletters.

Population Health. Population Health (PH) is a healthcare management approach implemented by TennCare to promote improved health outcomes for the TennCare member population. Key benefits of Population Health include—

- Emphasis on preventative care;
- Identification of risky behaviors likely to lead to disease in the future (such as poor eating habits, physical inactivity, and drug use);
- Assistance to enrollees in discontinuing such activities; and
- Interventions to assist enrollees who already have a complex chronic condition.

The PH program replaced the much more limited "Disease Management" model, which had typically served about 250,000 individuals. By contrast, during DY 18, the number of TennCare enrollees receiving PH services reached 1,387,031, which represented 94 percent of the enrollee population at the time of the count. As of the end of DY 18, new ways of measuring the success of the PH program were being introduced, and these data elements will be included in reports to CMS during DY 19.

Special Terms and Conditions. A summary of activities that occurred with respect to the Special Terms and Conditions is presented in Attachment D.

¹ CMS allows two types of providers to participate in the Medicaid EHR Incentive Program: eligible professionals (medical and osteopathic physicians, nurse practitioners, certified nurse midwives, dentists, and physician assistants who meet certain criteria) and eligible hospitals (acute care hospitals, critical access hospitals, and children's hospitals).

Enrollment information. STC 51.b. requires that the State include enrollment reporting by Eligibility Group and by Type for the TennCare population. Table 1 summarizes that information.

		Total No. of Ter	nnCare Enrollees	5
State Plan and	Jul - Sep	Oct - Dec	Jan - Mar	Apr - Jun
Demonstration Populations	2019	2019	2020	2020
EG1 Disabled, Type 1 State Plan	135,183	131,908	131,834	131,084
eligible				
EG9 H-Disabled, Type 2	595	606	629	625
Demonstration Population				
EG2 Over 65, Type 1 State Plan	366	303	267	244
eligible				
EG10 H-Over 65, Type 2	55	42	37	38
Demonstration Population				
EG3 Children, Type 1 State Plan	769,461	764,508	771,745	767,803
eligible				
EG4 Adults, Type 1 State Plan	404,912	403,143	406,370	396,465
eligible				
EG5 Duals, Type 1 State Plan	145,972	146,106	149,710	150,136
eligibles and EG11 H-Duals 65,				
Type 2 Demonstration Population				
EG6E Expan Adult, Type 3	14	12	11	10
Demonstration Population				
EG7E Expan Child, Type 3	1	6	11	13
Demonstration Population				
EG8, Med Exp Child, Type 2	0	0	0	0
Demonstration Population,				
Optional Targeted Low Income				
Children funded by Title XIX				
Med Exp Child, Title XXI	12,044	14,327	15,520	12,177
Demonstration Population				
EG12E Carryover, Type 3,	2,288	2,190	2,067	1,913
Demonstration Population				
TOTAL	1,470,891	1,463,151	1,478,201	1,460,508

Table 1Enrollment Counts for DY 18

III. Quantitative and Case Study Findings

Beneficiary Survey. Every year since 1993, the Boyd Center for Business and Economic Research (BCBER) at the University of Tennessee in Knoxville has conducted a survey of Tennessee citizens—TennCare enrollees, individuals with private insurance, and uninsured individuals alike—to assess their opinions about health care. Respondents provide feedback on a range of topics, including demographics (age, household income, family size, etc.), perceptions of quality of care received, and behavior relevant to

health care (the type of provider from whom an individual is most likely to seek initial care, the frequency with which care is sought, etc.).

During DY 18, BCBER published a summary of the results of the most recent survey titled "The Impact of TennCare: A Survey of Recipients, 2019". Although the findings of a single survey must be viewed in context of long-term trends, several results from the report are noteworthy:

- Satisfaction with TennCare remained high. Ninety-four percent of respondents covered by TennCare expressed satisfaction with the quality of care they had received. This level of satisfaction tied for the second highest in the program's history and marked the eleventh straight year in which survey respondents had reported satisfaction levels exceeding ninety percent.
- The uninsured rate in Tennessee increased slightly. The percentage of respondents classifying themselves or their children as uninsured rose from 6.7 percent in 2018 to 6.9 percent in 2019. In longer-term trends, however, the 2019 uninsured rate was relatively low (the fifth lowest level in the last 15 years).
- TennCare families sought care from physicians more frequently than the Tennessee population as a whole. Thirty-three percent of heads of households with TennCare reported seeing a doctor weekly or monthly, and twenty percent reported doing so for their children. By contrast, only fifteen percent of all heads of households reported seeing a doctor weekly or monthly, and only eleven percent reported doing so for their children.

In summary, the report notes, "TennCare continues to receive positive feedback from its recipients, with 94 percent reporting satisfaction with the program. This positive feedback is a strong indication that TennCare is providing satisfactory medical care and meeting the expectations of those it serves." BCBER's report may be viewed in its entirety online at

https://haslam.utk.edu/sites/default/files/tncare19.pdf.

HEDIS/CAHPS Report. The annual report of HEDIS/CAHPS data—titled "Comparative Analysis of Audited Results from TennCare MCOs"—was released in August 2019. The full name for HEDIS is "Healthcare Effectiveness Data Information Set," and the full name for CAHPS is "Consumer Assessment of Health Plans Surveys." This report, which is presented in Attachment F and posted on the TennCare website at https://www.tn.gov/content/dam/tn/tenncare/documents/hedis19.pdf, provides data that enables the State to compare the performance of its MCOs against national norms and benchmarks and to compare performance among MCOs.

Improved statewide performance was noted for an array of child health measures this year, with higher success rates achieved in all of the following categories:

- Weight Assessment and Counseling for Nutrition and Physical Activity for Children and Adolescents (including "BMI Percentile", "Counseling for Nutrition", and "Counseling for Physical Activity")
- Childhood Immunization Status
- Immunizations for Adolescents
- Lead Screening in Children
- Appropriate Testing for Children with Pharyngitis
- Asthma Medical Ratio (5-11 years)
- Appropriate Treatment for Children with Upper Respiratory Infection

- Children and Adolescents' Access to Primary Care Practitioners (all subcategories except 12-24 months)
- Prenatal and Postpartum Care
- Well-Child Visits in the First 15 Months of Life
- Well-Child Visits in the Third, Fourth, Fifth, and Sixth Years of Life
- Adolescent Well-Care Visits

Improvement was also evident in a variety of health categories applicable to adults, including Adult BMI Assessment, Pharmacotherapy Management of COPD Exacerbation – Systemic Corticosteroid, Asthma Medical Ratio (51-64 years), Avoidance of Antibiotic Treatment in Adults with Acute Bronchitis, Controlling High Blood Pressure, Annual Monitoring for Patients on Persistent Medications, and Adults' Access to Preventive/Ambulatory Health Services (20-44 years).

Categories related to women's health showed higher outcomes as well, with improved results in the areas of Cervical Cancer Screening, Chlamydia Screening in Women (both "16-20 years" and "21-24 years"), Statin Therapy for Patients with Cardiovascular Disease – Females 40-75 Years, and Non-Recommended Cervical Cancer Screening in Adolescent Females.

HEDIS 2019 was the tenth year of statewide reporting of behavioral health measures following the integration of medical and behavioral health services among TennCare's health plans. Results superior to those in 2018 were achieved in the behavioral health categories of Diabetes Screening for People with Schizophrenia or Bipolar Disorder Who Are Using Antipsychotic Medications, Diabetes Monitoring for People With Diabetes and Schizophrenia, Metabolic Monitoring for Children and Adolescents on Antipsychotics, and Use of First-Line Psychosocial Care for Children and Adolescents on Antipsychotics (6-11 years and 12-17 years).

With regard to the CAHPS portion of the 2019 report, the performance of the MCOs was generally strong, and was comparable to the results achieved in 2018. CAHPS data in the report was organized into three major areas: Adult Medicaid Survey Results, Child Medicaid Survey Results (General Population), and Child Medicaid Survey Results (Children with Chronic Conditions). Each of these three major categories contained several subcategories (e.g., "Getting Needed Care," "Getting Care Quickly," "How Well Doctors Communicate," etc.) in which the health plans were rated. The number of subcategories in 2019 was 38, as compared with 32 subcategories in 2018. Of the 32 subcategories common to both years, the 2019 ratings of the MCOs were higher than the 2018 ratings in 22 subcategories. In the subcategories in which performance did not improve, the 2019 ratings were generally within one to two percentage points of the 2018 ratings.

IV. Utilization Data

Utilization information is taken from encounter data submitted by the Managed Care Organizations. It is maintained on a rolling basis reflecting a one-quarter lag.

Key indicators tracked by TennCare and the measures for each indicator for FYs 2018-2020 are presented in Table 2.

METRIC	FY 2018	FY 2019	FY 2020
Member Months (FTE)	1,442,280	1,372,767	1,432,148
COST INDICATORS			
PMPM – Physician	\$96	\$105	\$102
PMPM – Facilities	\$129	\$139	\$136
PMPM – Rx (before	\$70	\$75	\$131
rebate)			
UTILIZATION			
MEASURES			
Hospital Days/1000	582	585	547
Hospital Admissions	107	105	99
(excluding mental			
health events)/1000			
ER Visits/1000	872	872	741
Prescriptions/1000	10,437	9,619	9,316

Table 2Key Indicators Tracked by TennCare, FYs 2018-2020

Source: TennCare's Office of Healthcare Informatics

All utilization measures are calculated per 1,000 Full Time Equivalent (FTE) members.

V. Evaluation Findings from the Demonstration Period to Date

CMS approval of the State's evaluation design for the TennCare Demonstration was received on April 2, 2019. As previously reported, the State is leveraging its contract with its independent External Quality Review Organization, Qsource, to conduct the evaluation.

The five objectives related to the CHOICES program as described in the State's approved evaluation design are as follows:

- 1. Expand access to HCBS for older adults and adults with physical disabilities.
- 2. Rebalance TennCare spending on long-term services and supports to increase the proportion that goes to HCBS.
- 3. Provide cost-effective care in the community for persons who would otherwise require nursing facility care.
- 4. Provide HCBS that will enable persons who would otherwise be required to enter nursing facilities to be diverted to the community.
- 5. Provide HCBS that will enable persons receiving services in nursing facilities to be able to transition back to the community.

Data collection processes for the CHOICES program have been ongoing since the program's inception. CHOICES data was provided to Qsource on July 7, 2019. Qsource submitted a preliminary draft report sample on certain elements of this data to the State in October 2019, followed by an updated draft in April 2020. Interpretations, policy implications, opportunities, and lessons learned are being finalized.

The five objectives related to the Employment and Community First CHOICES program as described in the State's draft evaluation design are as follows:

- 1. Expand access to HCBS for individuals with intellectual and developmental disabilities.
- 2. Provide more cost-effective services and supports in the community for persons with intellectual and developmental disabilities.
- 3. Continue balancing TennCare spending on long-term services and supports for individuals with intellectual and developmental disabilities to increase the proportion spent on HCBS.
- 4. Increase the number and percentage of persons with intellectual and developmental disabilities enrolled in HCBS programs who are employed in an integrated setting earning at or above the minimum wage.
- 5. Improve the quality of life of individuals with intellectual and developmental disabilities enrolled in HCBS programs.

Data collection processes for the Employment and Community First CHOICES program also commenced at program launch, subject to methodological limitations described in the evaluation design document.

There have been concerns with the data collection methodology for Objective 4.1: *Increase the number and percentage of working age adults with I/DD enrolled in HCBS programs who are employed in an integrated setting earning at or above the minimum wage during each demonstration year compared to the baseline year*. To date, the State has submitted data collected from the Individual Employment Data Survey,² which is conducted annually for each person receiving HCBS as part of the annual person-centered plan review process. However, because person-centered planning processes occur over the course of the year, nearly a full year can elapse before the annual ECF CHOICES Data reporting period. This means that the data sometimes fails to account for persons who have secured competitive integrated employment since that time. Significant discrepancies in results for this objective had been identified based on the reporting lag.

Efforts were made to validate 2018 and 2019 data from the Individual Employment Data Survey against alternative data sources, including longstanding ECF CHOICES employment reports collected from MCOs, and, for persons enrolled in Section 1915(c) HCBS waivers, employment data collected by the Department of Intellectual and Developmental Disabilities (the contracted Operating Agency), as well as 1915(c) and ECF CHOICES enrollment data. These efforts led to an in-depth reconciliation and validation of Objective 4.1 metrics (including those that had been previously reported). This process was completed during this reporting period.

The State has now sent the complete (including validated revisions of previously reported) ECF CHOICES baseline data for 2016, 2017, 2018, and 2019 to Qsource for the first four data elements. Qsource will provide a preliminary draft report sample on certain elements of this data in October 2020. Interpretations, policy implications, opportunities, and lessons learned will be finalized upon completion of the finalization of the draft report.

Changes to the 2020 Individual Employment Data Survey were implemented to ensure its completion annually and within a specified period whenever changes to integrated employment status occur. Additional steps have also been taken to ensure the most accurate reflection of employment is available

² This document is available at

https://www.tn.gov/content/dam/tn/tenncare/documents/IndividualEmploymentDataSurvey.pdf.

through this data. Beginning in 2021, the Individual Employment Data Survey will also be completed when employment termination occurs. Collected data will be reconciled quarterly to ensure that a high level of accountability and accuracy are reflected.

Processes have been established for collection of the quality of life measurement data for ECF CHOICES using the National Core Indicators[™] (NCI), the same tool used for some time to gather annual quality of life measurement data for persons enrolled in the State's Section 1915(c) HCBS waivers. The State has successfully collaborated with the Department of Intellectual and Developmental Disabilities (DIDD) to leverage their existing agreement with the National Association of State Directors of Developmental Disabilities Services (NASDDDS) and the Human Services Research Institute (HSRI). In addition, the State successfully finalized a contract with The Arc of Tennessee in December 2019. This contract engaged selfadvocates, direct support professionals, and disability field professionals in conducting the face-to-face NCI assessments. The 2019-2020 NCI in-person survey was completed in March 2020 with the ECF CHOICES member population, just before HSRI suspended all in-person surveys as a result of the COVID-19 public health emergency. This year's survey cycle will establish the baseline and set the stage for measurement of improvement going forward. NCI data and reports are not typically available until half a year or more after the end of a survey cycle. Due to the delay in a final report (including findings from surveys administered between December 2019 and March 2020), TennCare engaged KPMG in completing a thorough analysis of the 2019-2020 NCI data. This effort resulted in recommendations for the development of a metrics-based quality-of-life baseline and quality improvement framework that will elevate quality of life for Tennesseans with intellectual and developmental disabilities through data-driven quality improvement and decision-making.

VI. Policy and Administrative Issues and Solutions

Quality Improvement Strategy. As required by federal law³ and the State's Demonstration agreement with CMS,⁴ TennCare has developed a strategy for evaluating and improving the quality and accessibility of care offered to enrollees through the managed care network. TennCare submitted its annual update of the strategy—titled *2019 Update to the Quality Assessment and Performance Improvement Strategy*—to CMS on April 15, 2020.

In addition to laying out the measures of quality assurance already in place, the report outlines TennCare's goals and objectives relative to quality and access for the year to follow (including some goals related to the COVID-19 crisis). Furthermore, a variety of best practices (such as the Population Health program; the agency's behavioral health crisis prevention, intervention, and stabilization services; and the TennCare MCOs' commitment to innovative EPSDT outreach) and challenges (like lack of member engagement in various programs; coordination of benefits for members who are dually eligible for Medicare and Medicaid; and a workforce shortage in the arena of long-term services and supports) are detailed in the concluding section of the report, as is the positive impact of the State Innovation Model (SIM) grant awarded to Tennessee by the Centers for Medicare and Medicaid Innovation. The 2019 update to TennCare's strategy is included as Attachment G of this report.

³ 42 U.S.C. § 1396u-2(c)(1)(A)

⁴ STCs 45 and 46 of the TennCare Demonstration

A.M.C., et al., v. Smith Lawsuit. In the second half of DY 18, the Tennessee Justice Center filed a federal lawsuit on behalf of a proposed class of plaintiffs against the Division of TennCare. The lawsuit alleges statutory and constitutional deficiencies with TennCare's eligibility redetermination process and the Tennessee Eligibility Determination System. Another allegation within the suit is that TennCare is violating the Americans with Disabilities Act by not providing reasonable accommodations, thereby preventing disabled individuals from participating in the TennCare program.

As of the end of the demonstration year, plaintiffs had two pending motions before the court: one for class certification and one for preliminary injunction, both of which TennCare opposed. The State filed a timely motion to dismiss the case, which was also pending with the Court.

Resolution of *Shackelford v. Roberts* Lawsuit. This lawsuit was filed against TennCare during DY 16 by the Tennessee Justice Center and the Legal Aid Society of Middle Tennessee and the Cumberlands. The litigation, which was heard by the U.S. District Court for the Middle District of Tennessee, concerned limitations placed by TennCare on private duty nursing services for individuals aged 21 and older. The purpose of the limitations—approved by CMS in 2008—is to ensure that private duty nursing expenditures are managed in a medically appropriate yet financially sustainable manner.

When a child enrolled in TennCare receives private duty nursing services in excess of the limits applicable to adult enrollees, the enrollee's MCO works with the child and his family prior to the child's 21st birthday to help transition the individual to a different level of benefits that best meets his needs (and that can include long-term services and supports). In *Shackelford v. Roberts*, a plaintiff with disabilities who received private duty nursing services as a child challenged TennCare's ability to implement limits on the services he received as an adult.

Ultimately, however, the case was resolved without the need for a judicial ruling. In February 2019, the Plaintiff was granted a stay of proceedings to explore the possibility of transitioning to institutional care. On August 22, 2019, Mr. Shackelford filed a motion to voluntarily dismiss his case, and the Court granted the dismissal on August 28, 2019, thus ending this litigation.

Public Forum on the TennCare Demonstration. In compliance with the federal regulation at 42 CFR § 431.420(c) and the Special Terms and Conditions of the TennCare Demonstration, the State hosted a public forum in Nashville on December 17, 2019. The purpose of the forum was to provide members of the public an opportunity to comment on the progress of the TennCare Demonstration project, which has delivered Medicaid services to eligible Tennesseans under a managed care model since 1994.

The December 17 open meeting was not the only avenue through which feedback could be offered. Notice of the forum, which appeared on the TennCare website, included an email address and a physical address at which comments would be accepted. Although the State received no comments through any of these outlets, additional opportunities to assess the TennCare Demonstration will be available, as the State is required to convene a forum on this subject each year for the foreseeable future.

ATTACHMENT A

OPERATIONAL PROCEDURES REGARDING RESERVE SLOTS IN CHOICES GROUP 2

Required by STC #32.d.iv.(A)

Operational Procedures for CHOICES Group 2 Reserve Capacity

Pursuant to STC #32.d.iv. (A), ("**Reserve Capacity**") of the Special Terms and Conditions set forth in the current TennCare Section 1115 Demonstration Waiver, the State will reserve a specified number of slots in CHOICES Group 2 for:

- Individuals being discharged from a Nursing Facility (NF); and
- Individuals being discharged from an acute care setting who are in imminent risk of being placed in a NF setting absent the provision of Home and Community-Based Services (HCBS).

Once all other available (i.e., unreserved) slots have been filled, individuals who meet specified criteria (including new applicants seeking to establish Medicaid eligibility in an institutional category as well as current SSI-eligible individuals seeking enrollment into CHOICES Group 2) may be enrolled into reserved slots in accordance with the following procedures:

- The Area Agency on Aging and Disability (AAAD) or the Managed Care Organization (MCO), as applicable, must complete and submit a Reserve Capacity Enrollment Justification form to the TennCare Division of Long-Term Services and Supports (LTSS), along with supporting documentation.
- The Reserve Capacity Enrollment Justification form will require confirmation of the NF or hospital, as applicable, from which the person is being discharged, and in the case of a hospital discharge, a written explanation of the applicant's circumstances that warrant the immediate provision of NF services unless HCBS are immediately available. This explanation will include such factors as:
 - o The reason for the acute care stay;
 - o The current medical status of the individual;
 - Specific types of assistance needed by the individual upon discharge (medical as well as functional);
 - A description of the applicant's natural support system as it relates to discharge needs.
- The TennCare Division of LTSS will review the form and supporting documentation in order to determine whether the person meets specified criteria for enrollment into a reserved slot.
- If documentation is sufficient to demonstrate that the individual meets specified criteria for a reserved slot, TennCare will notify the submitting entity and proceed with the enrollment process, including determination of categorical/financial eligibility (for new Medicaid applicants) and application of federal post-eligibility provisions.
- If documentation is not sufficient to demonstrate that the individual meets specified criteria for a Reserve Capacity slot, TennCare will notify the submitting entity and place the person on a waiting list for Group 2 once unreserved capacity is available. TennCare shall provide notice of the determination to the applicant, which will include the right to request a fair hearing regarding any valid factual dispute pertaining to the State's decision.

ATTACHMENT B

OPERATIONAL PROCEDURES REGARDING RESERVE SLOTS IN ECF CHOICES

Required by STC #33.d.iv.(A)

Operational Procedures for Employment and Community First CHOICES Reserve Capacity

Pursuant to STC #33.d.IV.(A) ("Reserve capacity") of the Special Terms and Conditions set forth in the current TennCare Section 1115 Demonstration Waiver, the State will reserve a specified number of slots in Employment and Community First (ECF) CHOICES for:

- Individuals with an intellectual disability who have an aging caregiver, as defined in State law;
- Individuals in emergent circumstances as defined in TennCare rule;
- Individuals with multiple complex health conditions as defined in TennCare rule;
- Individuals with significant medical or behavioral needs who require services available in ECF CHOICES to sustain current family living arrangements; and
- Individuals requiring planned transition to community living due to the caregiver's poor and declining health.

These groups were identified in partnership with stakeholders including:

- The Arc of Tennessee;
- The Tennessee Council on Developmental Disabilities;
- The Tennessee Disability Coalition;
- Disability Rights Tennessee (Protection and Advocacy); and
- The Statewide Independent Living Council of Tennessee.

For DY 2016, TennCare shall reserve 350 slots within the ECF CHOICES Groups 4, 5, 6 Enrollment Targets. These slots are available only as specified below. Due to the limited availability of new state appropriations for DY 2017 and DY 2018, and in order to further develop the capacity of community providers to deliver home and community-based services and supports, any increases in the Enrollment Targets for ECF CHOICES Groups 4, 5, and 6 during DY 17 and DY 18 will be Reserve Capacity slots (a total of 950 Reserve Capacity slots across the three currently approved ECF CHOICES Groups). For DY 19, up to 300 additional Reserve Capacity slots will be added to these groups (a total of up to 1,250). In addition, all of the 50 slots in ECF CHOICES Groups 7 and 8 as of July 1, 2020, and any additional slots reallocated to Groups 7 and 8 during DY 19, shall be Reserve Capacity slots (a total of up to 100 Reserve Capacity slots in Groups 7 and 8 and a total of up to 1,300 Reserve Capacity slots across all ECF CHOICES groups).⁵

Reserve capacity groups established at the program's outset include:

Individuals with an intellectual disability who have an aging caregiver, as defined in State law

Pursuant to State law (TCA § 33-5-112), individuals who have an intellectual disability and have aging caregivers (currently defined by Tennessee statute as caregivers age 75 or older) will be eligible for enrollment into ECF CHOICES, subject to Medicaid and program eligibility criteria.

⁵ Due to the loss of previously approved funding to cover up to 50 slots each in Groups 7 and 8, funding for the 175 new slots for Group 6 may be moved to cover additional slots in Groups 7 and 8, as needed to meet the need of program applicants with severe co-occurring behavior support needs. However, because the expected cost of benefits in Groups 7 and 8 is higher, 1.5 Group 6 slots will be needed to cover 1 slot in either Group 7 or 8. This may result in fewer than 300 new slots being available for DY 19, and fewer than 1,300 total reserve capacity slots.

Individuals in emergent circumstances as defined in TennCare rule

An emergent situation will be defined as one that meets one or more of the criteria below and for which enrollment into ECF CHOICES is the most appropriate course, as determined through an interagency committee review process, including both TennCare and the Department of Intellectual and Developmental Disabilities (DIDD). The review will include consideration of other options, including the relative costs of such options. Discharge from another service system (DCS, DMHSAS, etc.) shall not be deemed an emergent situation unless other emergent criteria are met and unless diligent and timely efforts to plan and prepare for discharge and to facilitate transition to community living without long-term services and supports available in ECF CHOICES have been made, and it is determined through the interagency committee review process that enrollment in ECF CHOICES is the most appropriate way to provide needed supports.

Emergent criteria shall be as follows:

- The person's primary caregiver is recently deceased and there is no other caregiver available to provide needed long-term supports.
- The person's primary caregiver is permanently incapacitated and there is no other caregiver available to provide needed long-term supports.
- Services/supports in ECF CHOICES are urgently needed because of the recent loss of the person's living arrangement, including (as applicable) caregiver supports provided in that living arrangement that will not be available to the person going forward.
- There is clear evidence of serious abuse, neglect, or exploitation in the current living arrangement; the person must move from the living arrangement to prevent further abuse, neglect or exploitation; and there is no alternative living arrangement available.
- Enrollment into ECF CHOICES is necessary in order to facilitate transition out of a long-term care institution, i.e., a nursing facility (NF) or a private or public intermediate care facility for individuals with intellectual disabilities (ICF/IID) into a more integrated community-based setting.
- The person is being discharged from an acute care setting and is at imminent risk of being placed in a NF setting absent the provision of HCBS, or has applied for admission to a NF and been determined via the Preadmission Screening and Resident Review (PASRR) process to be inappropriate for NF placement. TennCare may require confirmation of the NF or hospital discharge and, in the case of hospital discharge, written explanation of the applicant's circumstances that warrant the immediate provision of NF services unless HCBS are immediately available.
- An adult's transition upon aging out of state custody, discharge from an inpatient psychiatric hospital (including regional mental health institute), or release from incarceration is contingent on the availability of services and supports in ECF CHOICES because other appropriate services/supports are not available, and the services available in ECF CHOICES (including covered physical and behavioral health services) will be sufficient to safely meet the person's needs in the community.
- The person is an adult age 21 or older enrolled in ECF CHOICES Group 4 (Essential Family Supports), ECF CHOICES Group 5 (Essential Supports for Employment and Independent Living), or the Section 1915(c) Self-Determination Waiver and has recently experienced a significant change in needs or circumstances. TennCare has determined via a Safety Determination that the person can no longer be safely served within the array of benefits available in ECF CHOICES Group 4 (Essential Family Supports) or 5 (Essential Supports for Employment and Independent Living) or the Self-Determination Waiver, as applicable, the person meets NF level of care, and must be

transitioned to ECF CHOICES Group 6 in order to sustain community living in the most integrated setting.

 The health, safety, or welfare of the person or others is in immediate and ongoing risk of serious harm or danger; other interventions including Behavioral Health Crisis Prevention, Intervention and Stabilization services, where applicable, have been tried but were not successful in minimizing the risk of serious harm to the person or others without additional services available in ECF CHOICES; and the situation cannot be resolved absent the provision of such services available in ECF CHOICES.

Individuals with multiple complex health conditions as defined in TennCare rule

Reserve capacity will be established for a limited number of individuals who have multiple complex chronic or acquired health conditions that present significant barriers or challenges to employment and community integration, and who are in urgent need of supports in order to maintain the current living arrangement and delay or prevent the need for more expensive services, and for which enrollment into ECF CHOICES is the most appropriate way to provide needed supports, as determined through an interagency committee review process, including both TennCare and DIDD. The review will include consideration of other options, including the relative costs of such options.

Additional reserve capacity groups identified in partnership with stakeholders since the program's implementation include:

Individuals with significant medical or behavioral needs who require such supports to sustain current family living arrangements

Reserve capacity will be established for a limited number of individuals living at home with family who have significant medical or behavioral support needs that family caregivers are struggling to meet, and the sustainability of the current living arrangement is at significant risk. Services available through ECF CHOICES would help to support and sustain the current living arrangement and the continuation of natural caregiving supports, delaying the need for more expensive services.

Individuals requiring planned transition to community living due to the caregiver's poor and declining health

Reserve capacity will be established for a limited number of adults age 21 and older living at home with family whose primary caregiver is in poor and declining health, placing the long-term sustainability of the current living arrangement at significant risk. Planned transition to community living in the most independent and integrated setting appropriate is needed in order to avoid a potential crisis situation in the near future.

Individuals with a developmental disability who have an aging caregiver, as defined in State law

Pursuant to State law (TCA § 33-5-112), individuals who have a developmental disability and have aging caregivers (currently defined by Tennessee statute as caregivers age 80 or older) will be eligible for enrollment into Employment and Community First CHOICES, subject to Medicaid and program eligibility criteria.

Reserve capacity groups related to ECF CHOICES Groups 7 and 8:

All slots in Groups 7 and 8 shall be reserve capacity slots. Enrollment into these slots shall proceed in accordance with eligibility and enrollment criteria set forth in STC 33 (Operations of Employment and Community First (ECF) CHOICES) of the approved 1115 demonstration or in state rule.

Reserve capacity slots may be held in the appropriate ECF CHOICES Group (4, 5, or 6) for individuals ready for transition from Group 7 or 8, as applicable.

Operational Procedures:

Unlike reserve capacity slots established for CHOICES Group 2 participants, reserve capacity slots in ECF CHOICES will be used as persons meeting specified criteria are identified and determined eligible to enroll.

Reserve capacity slots may be set aside for certain groups as defined herein, e.g., individuals with an intellectual or developmental disability who have an aging caregiver, as defined and required under state law, children aging out of state custody, individuals transitioning out of Group 7 or 8, etc.

Except for individuals with an intellectual or developmental disability who have an aging caregiver, as defined in State law, and individuals transitioning into Groups 4, 5, or 6 from Group 7 or 8, review and selection of persons who meet criteria for reserve capacity slots in any ECF CHOICES Group will be determined by an interagency review committee, including both TennCare and DIDD. Except as provided above, a potential applicant for ECF CHOICES may apply for enrollment into a reserve capacity slot only if determined through the interagency committee review process that applicable reserve capacity criteria are met, and that enrollment into ECF CHOICES is the most appropriate way to provide needed supports. Such review shall include consideration of other options, including the relative costs of such options.

TennCare will require confirmation that an Applicant meets applicable reserve capacity criteria. Except for individuals with an intellectual or developmental disability who have an aging caregiver, as defined in State law, and individuals transitioning into Groups 4, 5, or 6 from Group 7 or 8, documentation shall be provided via a form developed by TennCare, along with medical evidence that is submitted by the MCO or DIDD, as applicable, to the interagency review committee.

Except as provided above, only Applicants determined by the interagency review committee to meet specified reserve capacity criteria (including new Applicants seeking to establish eligibility in the ECF CHOICES 217-Like Group or the Interim ECF CHOICES At-Risk Group as well as current SSI-eligible individuals seeking enrollment into ECF CHOICES) may be enrolled into reserve capacity slots.

Once all reserve capacity slots set aside for a particular purpose have been filled, persons who meet such criteria shall not proceed with the enrollment process except as provided in STC paragraph 33.d.iv.B. or C., but shall remain on the Referral List for ECF CHOICES, unless they qualify to enroll in an open priority group.

Except as provided in STC paragraph 33.d.iv.B. or C., if a Potential Applicant does not meet criteria for a reserve capacity slot, the Potential Applicant shall not proceed with the enrollment process, but shall remain on the referral list for ECF CHOICES.

For purposes of transparency, reserve capacity criteria, including the operational procedures pertaining thereto, are set forth in TennCare Rule 1200-13-01 through the rulemaking process.

ATTACHMENT C

COMPLIANCE MEASURES FOR HCBS REGULATIONS

Required by STC #44

COMPLIANCE WITH HCBS REGULATIONS

Regulation	Торіс		Actions
42 CFR	Description and	1.	Attachments D and G of the approved TennCare
440.180(a)	requirements for HCBS		Demonstration and the State Rules for TennCare
			Long-Term Care Programs (1200-13-01) define the
			HCBS benefits that are available through the
			CHOICES and ECF CHOICES programs and
			delineate when services may be provided to a
			CHOICES or ECF CHOICES member. Where
			appropriate, service definitions identify "services
			not included" as specified in (c)(3) of the
			regulation. TennCare Rules are available for
			review at
			https://publications.tnsosfiles.com/rules/1200/12
			00-13/1200-13-01.20180730.pdf
		2.	Contractor Risk Agreement between the Division
			of TennCare and each Managed Care Organization
			delineates HCBS available to CHOICES and ECF
			CHOICES enrollees, the scope of such services, and
			contractor requirements for the authorization and
			initiation of such services. The Contractor Risk
			Agreement also sets forth reporting requirements
			by which TennCare monitors the Managed Care
			Organizations' compliance and penalties to
			remediate non-compliance. A sample contract is
			available for review at
			https://www.tn.gov/content/dam/tn/tenncare/do
		_	cuments/MCOStatewideContract.pdf.
		3.	Provider Agreements between the Managed Care
			Organizations and network providers delineate
			the type and scope of services that each provider
			may provide and requirements for qualified staff.
42 CFR	Contents of request for a	1.	Contractor Risk Agreement between the Division
441.301(c);	waiver:		of TennCare and each Managed Care Organization
(1)	(1) Person-centered		delineates requirements for the person-centered
(2)	planning process		planning process. A sample contract is available
(3)	(2) Person-centered	-	for review at the link provided above.
(4)	service plan	2.	Contractor Risk Agreement between the Division
(5)	(3) Review of the person-		of TennCare and each Managed Care Organization
(6)	centered service plan		delineates requirements for the person-centered
	(4) Home and community-		support plan. MCOs use a person-centered
	based settings		support plan template prescribed by TennCare.
	(5) Settings that are not		The Contractor Risk Agreement also sets forth
	home and community-		reporting requirements by which TennCare
	based		monitors the Managed Care Organizations'

Regulation	Торіс		Actions
	(6) Home and community-		compliance and penalties to remediate non-
	based settings: compliance		compliance.
	and transition	3.	The Division of TennCare conducts routine audits
			of enrollee records to ensure compliance with the
			person-centered planning requirements.
			Penalties to remediate non-compliance are
			delineated in the Contractor Risk Agreement.
			Additional quality monitoring and improvement
			strategies for person-centered planning are set
			forth in the integrated Quality Improvement
			Strategy, a copy of which is Attachment G to this
			report.
		Л	[Applicable to (4)-(6) of the Regulation]
		4.	Tennessee's required Statewide Transition Plan
			•
			(STP) received final approval from CMS on April 13, 2016. The STP delineates the State's process
			-
			for assuring compliance with the HCBS settings rule, including the method for assuring Medicaid-
			reimbursed HCBS are provided in compliant
			settings; the process for determining settings that
			are not home and community-based in nature;
			and the transition process, which encompasses
			transition to compliance, as well as transition of
			individuals from a non-compliant setting to a
			compliant setting of their choice, when applicable
			The plan was updated as of July 31, 2018, to
			reflect completion of the heightened scrutiny
			review process, including public comments
			regarding the posting of settings for which
			evidence has been submitted to CMS. By the
			original March 17, 2019 compliance date, all
			outstanding site-specific transition plans were
			fully implemented, bringing ALL of the sites
			identified in Tennessee's heightened scrutiny
			evidence package into compliance. The State's
			progress in implementing the STP and achieving
			full compliance is detailed in the document
			entitled Statewide Transition Plan Quarterly
			Status Report, April 2019, and which was
			previously submitted to CMS. All documents
			mentioned, are available here:
			https://www.tn.gov/tenncare/long-term-services-
			supports/transition-plan-documents-for-new-
			federal-home-and-community-based-services-
			rules.html

Regulation	Торіс	Actions
		In addition to achieving initial compliance with the
		HCBS settings rule, TennCare and contracted
		entities will ensure that all provider settings
		maintain compliance with the HCBS Settings Rule
		on an ongoing basis. As outlined in the Statewide
		Transition Plan, TennCare amended its Contractor
		Risk Agreement (CRA) with the MCOs to include
		HCBS Settings Rule language effective January 1,
		2015. Additional amendments became effective
		July 1, 2015, including the process for ensuring
		compliance with the HCBS Settings Rule prior to
		credentialing and re-credentialing providers. Also
		prior to executing a provider agreement with any
		HCBS provider seeking Medicaid reimbursement,
		the MCOs are required under the CRA to verify
		that the provider is compliant with the HCBS Settings Rule using checklists approved by
		TennCare. The CRA has been amended to extend
		this credentialing and re-credentialing compliance
		review requirement to ECF CHOICES providers as
		well.
		On July 1, 2016, the CRA was amended to require
		the MCOs to create settings compliance
		committees to conduct reviews of person-
		centered support plans and behavior support
		plans, as applicable, that include restrictive
		interventions, as well as all proposed or
		emergency right restrictions and restraints not
		contained in a person-centered support plan or
		behavior support plan. The committees must
		review any information from the provider's
		human rights committee, as applicable, identify
		and address potential compliance concerns, make
		recommendations regarding less restrictive
		interventions or referrals for appropriate services
		and ensure informed consent for any restrictions.
		Settings compliance committees must also
		periodically review data regarding the use of
		interventions to determine ongoing effectiveness
		and whether such restrictions should be
		discontinued, review and make recommendations
		to the prescribing professional regarding potentia
		instances of inappropriate utilization of
		psychotropic medications, review and make
		recommendations regarding complaints received
		pertaining to restrictive interventions or settings

Regulation	Торіс	Actions
Regulation	Topic	compliance concerns, and ensure that any proposed restriction, including restrictions in provider-owned or controlled residential settings, is the least restrictive viable alternative and is not excessive. TennCare also requires the MCOs to provide quarterly updates to TennCare on committee recommendations and actions. To monitor compliance at the individual level, a Care or Support Coordinator, as applicable to the particular program, conducts an Individual Experience Assessment (IEA) Survey, a tool developed by TennCare using the HCBS Settings Rule Exploratory Questions from CMS. The survey is intended to measure each individual's level of awareness of and access to rights provided in the HCBS Settings Rule, freedom to make informed decisions, community integration, privacy requirements, and other member experience expectations. IEAs are completed upon initial service initiation, as part of the member's annual Person-Centered Support Plan (PCSP) review, within 30 days of a change in the mental or physical status of a member that impacts modifications/restrictions in place, and anytime a change in residence or provider occurs for a person receiving residential services. This data is entered into an electronic system that TennCare uses to aggregate and analyze data by MCO and by provider. A related report, the <i>CHOICES and</i> <i>ECF CHOICES HCBS Regulatory Report</i> , tracks IEA survey results collected by the MCOs. The MCOs are required to review IEA survey responses for all Medicaid recipients receiving HCBS and investigate each "No" response that indicates a rights restriction. MCOs must then investigate these responses to determine if the restriction indicated has gone through the HCBS Settings Rule modifications procedure, and the restriction is appropriately included in the member's Person-
		these responses to determine if the restriction indicated has gone through the HCBS Settings Rule modifications procedure, and the restriction is
		working with the provider and the person supported and his or her representative, if applicable. In addition, as part of ongoing

Regulation	Торіс	Actions
	•	monitoring of compliance with the HCBS Settings
		Rule, the MCOs are required to identify trends
		relating to member concerns with particular
		providers or provider settings and report those
		issues to TennCare along with steps for
		remediation to address those concerns.
		TennCare's review and analysis of this data
		informs targeted technical assistance as well as
		overall ongoing systems transformation efforts.
42 CFR	State assurances:	1. The State Rules for TennCare Long-Term Care
441.302;		Programs (1200-13-01) define the standards for
(a)	(a) Health and Welfare	HCBS providers. These Rules are available for
(c)	(c) Evaluation of need	review at
(d)	(d) Alternatives	https://publications.tnsosfiles.com/rules/1200/1
(g)	(g) Institutionalization	200-13/1200-13-01.20180730.pdf
(j)	absent waiver	2. Contractor Risk Agreement between the Division
	(j) Day treatment or	of TennCare and each Managed Care
	partial hospitalization	Organization includes
		a. Critical Incident reporting requirements;
		b. Mandatory elements for all provider
		agreements;
		c. Credentialing requirements to ensure a
		network of qualified providers;
		d. Requirements pertaining to initial and
		annual Level of Care assessments;
		e. Mandatory elements of a CHOICES or ECH
		CHOICES assessment and person-centere
		support plan, including risk
		assessment/planning, as applicable; and
		f. Maximum timelines for the assessment,
		development of the Person-Centered
		Support Plan, and service initiation for
		potential and new CHOICES or ECF
		CHOICES members.
		3. Provider Agreements between the Managed Car
		Organizations and network providers include
		critical incident reporting requirements.
		4. Cost neutrality calculations ensure that an
		individual's needs can be met safely and
		effectively at a cost that is less than or equal to
		care provided in a NF. If the individual's needs
		cannot safely and effectively be met with HCBS a
		a cost that is less than or equal to the same Leve
		of Care in a NF, the individual is eligible for—and
		may elect to receive services in—a NF.
		5. Level of Care is confirmed for each CHOICES and
		ECF CHOICES member through standard PAE

Regulation	Торіс	Actions
		 processes, requirements for supporting medical documentation, and annual recertification to assure no changes in the Level of Care. 6. Freedom of Choice education appears in materials used by the single point of entry, and in the Freedom of Choice election form (applicable for CHOICES), member handbook, and TennCare website. 7. Please refer to the integrated Quality Improvement Strategy in Attachment G of this report for a list of measures used to verify the State Assurances.
42 CFR 441.303; (a) (c) (d) (e)	Supporting documentation required: (a) Description of safeguards (c) Description of agency plan for evaluation (d) Description of plan to inform enrollees (e) Description of post- eligibility treatment of income	 The Single Point of Entry for the Managed Care Organization facilitates CHOICES or ECF CHOICES Level of Care assessments through the completion of a PAE (PreAdmission Evaluation or Level of Care. On an annual basis, each PAE in use by a Medicaid participant must be reviewed by the Managed Care Organization to verify that the individual still meets Level of Care. Please refer to the integrated Quality Improvement Strategy in Attachment G of this report for a list of measures used to verify the State Assurances. These data are reported to CMS annually. The State Rules for the Department of Health, Division of Healthcare Facilities delineate specific licensure requirements for nursing facilities, assisted care living facilities, and Adult Care Homes-Level 2. https://publications.tnsosfiles.com/rules/1200/12 00-08/1200-08.htm The State Rules for the Department of Intellectual and Developmental Disabilities delineate specific licensure requirements for Community Living Supports, as defined in the three-page document following this table. Post-eligibility treatment of income is delineated in State Rules for TennCare Technical and Financial Eligibility (1200-13-20). These Rules are available for review at https://publications.tnsosfiles.com/rules/1200/12
42 CFR	Limits on Federal financial	 <u>00-13/1200-13-20.20190822.pdf</u>. 1. The Contractor Risk Agreement between the
441.310	participation	Division of TennCare and the Managed Care Organizations allows the Managed Care

Regulation	Торіс	Actions
		 Organizations to contract only with licensed facilities that are eligible to participate in Medicaid. Managed Care Organizations may not provide reimbursement for Room and Board, as is delineated in State Rules for TennCare Long-Term Care Programs (1200-13-0102). CHOICES services do not include prevocational, educational, or supported employment services. Where appropriate, ECF CHOICES service definitions specify that services may not be provided under the ECF CHOICES program if such benefits would be available either under special education and related services as defined in section 602 of the Education of the Handicapped Act (20 U.S.C. 1401) or under vocational rehabilitation services available to the individual through a program funded under section 110 of
		the Rehabilitation Act of 1973 (29 U.S.C. 730).

Licensure and Quality Oversight of Community Living Supports and Community Living Supports-Family Model Providers

Providers of Community Living Supports (CLS) and Community Living Supports-Family Model (CLS-FM) in CHOICES and Employment and Community First (ECF) CHOICES are licensed by the Department of Intellectual and Developmental Disabilities (DIDD) pursuant to statutory requirements set forth in Tennessee Code Annotated, Title 33, and in Chapter 0465-02 of the Rules of the Department of Intellectual and Developmental Disabilities, including:

0465-02-11 MINIMUM PROGRAM REQUIREMENTS FOR INTELLECTUAL AND DEVELOPMENTAL DISABILITIES RESIDENTIAL HABILITATION FACILITIES/SERVICES

0940-02-13 MINIMUM PROGRAM REQUIREMENTS FOR INTELLECTUAL AND DEVELOPMENTAL DISABILITIES PLACEMENT SERVICES

0465-02-15 MINIMUM PROGRAM REQUIREMENTS FOR INTELLECTUAL DISABILITIES SEMI-INDEPENDENT LIVING SERVICES and **0465-02-16** MINIMUM PROGRAM REQUIREMENTS FOR DEVELOPMENTAL DISABILITIES SEMI-INDEPENDENT LIVING SERVICES

0465-02-18 MINIMUM PROGRAM REQUIREMENTS FOR INTELLECTUAL AND DEVELOPMENTAL DISABILITIES SUPPORTED LIVING SERVICES

In CHOICES, the specific type of licensure will depend on the level of services/reimbursement for individuals supported in the home, as well as certain factors that are explicit in the statutory and regulatory requirements. For example:

- CLS1 is provided to CHOICES members who are primarily independent or who have family members and other (i.e., non-CHOICES) paid or unpaid supports, but need limited intermittent CLS supports to live safely in a community housing situation—generally less than 21 hours per week—and do not need overnight staff or direct support staff to live on-site for supervision purposes. A primary staff member or other support staff must be on-call on a twenty four (24) hour per day basis when assistance is needed.
 - The CLS1 provider is licensed by the Department of Intellectual and Developmental Disabilities (DIDD) for Intellectual Disabilities or Developmental Disabilities Semi-Independent Living Services in accordance with licensure regulations.
- CLS2 is provided to CHOICES members who require minimal to moderate support on an ongoing basis, but can be left alone for several hours at a time and do not need overnight staff or direct support staff to live on-site for supervision purposes. A primary staff member or other support staff must be on-call on a twenty four (24) hour per day basis.
 - The CLS2 provider is also licensed by the Department of Intellectual and Developmental Disabilities (DIDD) for Intellectual Disabilities or Developmental Disabilities Semi-Independent Living Services in accordance with licensure regulations.

This is the licensure type for Semi-Independent Living services currently provided under the State's Section 1915(c) waiver authority for individuals with intellectual and developmental disabilities. CLS 1 and CLS 2 benefits are comparable to the Semi-Independent Living benefit currently provided under the State's Section 1915(c) waiver authority to individuals with intellectual and developmental disabilities.

- CLS3 is provided to CHOICES members with higher acuity of need who are likely to require supports and or supervision twenty four (24) hours per day due to the following reasons: advanced dementia or significant cognitive disability that impacts the member's ability to make decisions, perform activities of daily living or instrumental activities of daily living, including behaviors which place the member or others at risk; significant physical disabilities that require frequent intermittent hands-on assistance with activities of daily living, including toileting, transfers, and mobility; complex health conditions and compromised health status requiring medication assistance and daily nurse oversight and monitoring and/or daily skilled nursing services as needed for routine, ongoing health care tasks, such as blood sugar monitoring and management, oral suctioning, tube feeding, bowel care, etc. Individuals authorized to receive CLS3 must have the appropriate level of professional and support staffing based on their needs, including up to 24/7 when appropriate.
 - The CLS3 provider is licensed for Intellectual and Developmental Disabilities Supported Living Services or Residential Habilitation Facilities/Services by the Department of Intellectual and Developmental Disabilities (DIDD) in accordance with licensure requirements.

This is the licensure type for Supported Living and Residential Habilitation services, including Medical Residential services, currently provided under the State's Section 1915(c) waiver authority for individuals with intellectual and developmental disabilities.

- The levels of support for Community Living Supports-Family Model are the same, but all are delivered in an adult foster home setting where the person lives in the home of a family who is the paid caregiver.
 - The CLS-FM provider is licensed by the Department of Intellectual and Developmental Disabilities (DIDD) as Intellectual and Developmental Disabilities Placement Services.

This is the licensure type for providers of Family Model Residential Services currently provided under the State's Section 1915(c) waiver authority for individuals with intellectual and developmental disabilities.

CLS and CLS-FM benefits in the Employment and Community First CHOICES program use the same licensure types.

It is important to understand that licensure standards establish the minimum standards that facilities must meet in order to be licensed. These include background checks of all staff.

Additional program and quality requirements are set forth in TennCare rules, MCO contracts, and provider agreements.

In addition to annual licensure surveys, TennCare contracts with the Department of Intellectual and Developmental Disabilities (DIDD), the operating agency for the state's three Section 1915(c) waivers for individuals with intellectual disabilities, to conduct quality monitoring surveys of providers of CLS and CLS-FM services. TennCare has built on a well-developed quality strategy that has been hailed by the Centers for Medicare and Medicaid Services in recent evidentiary reviews of the 1915(c) waivers as a "model of best practices" to establish performance measures and processes for discovery, remediation, and ongoing data analysis and quality improvement regarding CLS services. In addition to providing data specific to the quality of these services offered in the CHOICES and ECF CHOICES programs, this ensures that TennCare has a comprehensive perspective of quality performance and strategies for quality improvement across the LTSS system as a whole.

In addition to annual licensure surveys and annual quality monitoring surveys, MCO Care or Support Coordinators are required to conduct periodic onsite visits of each person receiving CLS or CLS-FM services, including specific monitoring specified by TennCare, to ensure that services are being provided appropriately and that the members' needs are met.

TennCare contracts with Area Agencies on Aging and Disability to ensure the availability of Ombudsman services for individuals receiving CLS and CLS-FM services. This includes periodic in-person assessment of the quality of services being received, as well as the member's satisfaction with the services and with quality of life, using a standardized assessment tool.

Finally, TennCare participates in *National Core Indicators* – *Aging and Disability*[™] survey to assess quality of life, community integration, and person-centered services for CHOICES and has completed the first survey cycle, 2019-2020 of the *National Core Indicators*[™] in-person survey with ECF CHOICES members. Both survey processes use a standardized assessment tool to monitor quality of services and quality outcomes for seniors and adults with physical disabilities and individuals with I/DD receiving HCBS, including those in CLS and CLS-FM settings.

ATTACHMENT D

SPECIAL TERMS AND CONDITIONS REPORT

STC Activity Report—DY 18

TennCare maintained compliance with all Special Terms and Conditions during Demonstration Year 18. Specific actions and deliverables are detailed below.

STCs #6 and #7: The State drafted five demonstration amendments during DY 18, four of which were submitted to CMS:

- <u>Amendment 40</u> would establish a "Katie Beckett" program to provide services and supports to certain children with disabilities and/or complex medical needs. The State submitted Amendment 40 on September 20, 2019, and CMS was still reviewing the amendment as DY 18 concluded.
- <u>Amendment 41</u> would increase the amount of TennCare funding for graduate medical education in Tennessee, and would increase the amount of money that TennCare can distribute to qualifying hospitals for providing uncompensated care. The State submitted Amendment 41 on October 24, 2019, and CMS's review was nearly complete at the conclusion of DY 18.
- <u>Amendment 42</u> would convert the bulk of TennCare's federal funding to a block grant. The State submitted Amendment 42 to CMS on November 20, 2019, and CMS was still reviewing the proposal as DY 18 concluded.
- <u>Amendment 43</u> would extend the State's medication therapy management pilot program for an additional 12 months. The State submitted Amendment 43 to CMS on March 19, 2020, and CMS approved Amendment 43 on June 30, 2020.
- <u>Amendment 44</u> outlined program reductions that would be necessary if the Tennessee General Assembly did not renew the State's annual hospital assessment. The State notified CMS on March 19, 2020, that Amendment 44 would not be submitted because of the General Assembly's renewal of the assessment.

STC #10: On November 15, 2019, the State notified the public of its intention to host a public forum in which comments on the progress of the TennCare Demonstration would be accepted. The State held the forum on December 17, 2019, and included a summary of the forum (including the fact that no comments had been received) in the Quarterly Report submitted to CMS on February 28, 2020.

STC #15: Public notice concerning demonstration amendments was provided to Tennessee newspapers and posted on TennCare's website as follows:

- Demonstration Amendment 40: August 5, 2019
- Demonstration Amendment 41: September 9, 2019
- Demonstration Amendment 42: September 17, 2019
- Demonstration Amendment 43: February 13, 2020
- Demonstration Amendment 44: February 13, 2020

STC #30: TennCare's "Cost-Effective Alternatives" policy—BEN 08-001—outlines services TennCare MCOs may provide as cost-effective alternatives to covered Medicaid services. The document is available on the TennCare website at

https://www.tn.gov/content/dam/tn/tenncare/documents2/ben08001.pdf.

STC 30 requires the State to demonstrate annually that the use of CEAs is cost-effective and reimbursed in accordance with federal managed care regulations. With respect to this requirement, the State offers the following assurance:

With the exception of TennCare Select, all TennCare MCOs have entered a full risk agreement and are paid on a capitated basis. Incentives for risk MCOs are aligned in such a way that there is no logical reason an at-risk MCO would pay for a non-covered service unless it is determined to be a cost-effective alternative to a covered service.

All TennCare MCO Contracts require compliance with applicable policies and regulations—including the Special Terms and Conditions of the TennCare Demonstration—regarding utilization and payment of cost-effective alternative services. Further, in accordance with terms of the TennCare Select contract, the State is in receipt of a report demonstrating the use of TennCare-approved alternative services and their cost-effectiveness.

The MCO Contracts require and contain capitation payment rates that have been reviewed and certified by actuaries and have been determined to be actuarially sound.

STC #32.d.ii: On May 1, 2020, the State submitted to CMS an enrollment target range for CHOICES Group 2 for Demonstration Year 19. The range was 9,825 – 11,000.

STC #32.d.iv.(A): Each Quarterly Progress Report submitted during DY 18 provided data on enrollment in all three CHOICES groups, enrollment targets for CHOICES 2 and 3, and the number of reserve capacity slots being held for CHOICES Group 2. The operational procedures for determining individuals for whom CHOICES Group 2 reserve capacity slots are to be held are included as Attachment A. The State originally submitted these procedures to CMS on February 2, 2010, and has subsequently included the procedures as an attachment to each Annual Report.

STC #33.d.ii: On May 1, 2020, the State submitted to CMS enrollment target ranges for all five ECF CHOICES benefit groups for Demonstration Year 19 as follows:

- Essential Family Supports (ECF CHOICES Group 4): 903 1,128
- Essential Supports for Employment and Independent Living (ECF CHOICES Group 5): 1,598 2,335
- Comprehensive Supports for Employment and Community Living (ECF CHOICES Group 6): 799 1,137
- Intensive Behavioral Family Supports (ECF CHOICES Group 7): 25 50
- Comprehensive Behavioral Supports for Employment and Community Living (ECF CHOICES Group 8): 25 50

Following the conclusion of DY 18, the State submitted revised enrollment target ranges for the ECF CHOICES benefit groups to account for COVID-19-related State Medicaid budget impacts.

STC #33.d.iv.(A): Each Quarterly Progress Report submitted during DY 18 provided enrollment totals, enrollment targets, and the number of reserve capacity slots being held for all five ECF CHOICES groups. The operational procedures for determining individuals for whom ECF CHOICES reserve capacity slots are to be held are included as Attachment B. The State originally submitted these procedures to CMS on October 28, 2016, and has subsequently included the procedures as an attachment to each Annual Report.

STC #40: The State requested approval by CMS of Statewide MCO Contract Amendment 11 and TennCare Select Contract Amendment 46 on December 30, 2019. In addition, the State requested approval by CMS of Statewide MCO Contract Amendment 12 and TennCare Select Contract Amendment 48 on June 24, 2020.

STC #44: A description of the steps taken to ensure compliance with the HCBS regulations identified in this STC is included as Attachment C. The State reviews—and, as needed, updates—this description each year and includes a copy with each Annual Report.

STC #45 and 46: The State submitted the document titled *2019 Update to the Quality Assessment and Performance Improvement Strategy* to CMS on April 15, 2020.

STC #47.d: The State addressed data and trends of the designated CHOICES and ECF CHOICES data elements in each of the Quarterly Progress Reports and the Annual Report. Electronic copies of the CHOICES and ECF CHOICES point-in-time data and annual aggregate data were submitted to CMS on June 30, 2020.

STC #48: The State participated in formal Monthly Calls with CMS on July 25, 2019; August 23, 2019; October 31, 2019; December 5, 2019; January 10, 2020; January 23, 2020; March 6, 2020; March 26, 2020; May 28, 2020; and June 25, 2020. All other Monthly Calls were cancelled by joint agreement of CMS and the State.

STC #49: The State submitted Quarterly Progress Reports to CMS on August 29, 2019; November 27, 2019; February 28, 2020; and May 29, 2020.

STC #50: The State submitted the Draft Annual Report for DY 17 to CMS on October 28, 2019. In addition, the State submitted the annual report concerning Title XXI Medicaid Expansion Children to CMS on January 23, 2020.

STC #51.b: Enrollment information was reported to CMS by Eligibility Group and Type in the Quarterly Progress Reports and the Annual Report.

STC #54: Member months were reported to CMS by Eligibility Group and Type in each Quarterly Progress Report.

ATTACHMENT E

THE IMPACT OF TENNCARE: A SURVEY OF RECIPIENTS, 2019

THE IMPACT OF TENNCARE

A Survey of Recipients, 2019

Prepared by

LeAnn Luna Professor, BCBER

Emily Pratt Research Associate, BCBER

September 2019





BOYD CENTER FOR BUSINESS & ECONOMIC RESEARCH

Haslam College of Business The University of Tennessee 716 Stokely Management Center Knoxville, Tennessee 37996 Phone: (865) 974-5441 Fax: (865) 974-3100 http://cber.haslam.utk.edu/

CONTENTS

METHOD	1
TABLE 1: Head of Household Age and Household Income	2
ESTIMATES FOR INSURANCE STATUS	2
TABLE 2: Statewide Estimates of Uninsured Populations (1999–2019)	3
TABLE 2a: Uninsured Tennesseans by Age (2006–2019)	3
FIGURE 1: Rate of Uninsured Populations (2006-2019)	4
REASONS FOR FAILURE TO OBTAIN MEDICAL INSURANCE	4
TABLE 3: Reasons for Not Having Insurance (2001–2019) (Percent)	5
TABLE 4: "Cannot Afford" Major Reasons for No Insurance: By Income (2014–2019) (Percent)	5
EVALUATIONS OF MEDICAL CARE AND INSURANCE COVERAGE	6
TABLE 5: Quality of Medical Care Received by Heads of Households (2009–2019) (Percent)	6
TABLE 6: Quality of Medical Care Received by Children of Heads of Households (2009–2019) (Percent)	7
SATISFACTION WITH QUALITY OF CARE RECEIVED FROM TENNCARE	7
TABLE 7: Percent Indicating Satisfaction with TennCare (2005–2019) (Percent)	7
BEHAVIOR RELEVANT TO MEDICAL CARE	8
TABLE 8: Head of Household: Medical Facilities Used When Medical Care Initially Sought (2009-2019) (Perce	
TABLE 9: Children: Medical Facilities Used When Medical Care Initially Sought (2009-2019) (Percent)	
TABLE 10: Frequency of Visits to Doctor for Head of Household (2009–2019) (Percent)	10
TABLE 11: Frequency of Visits to Doctor for Children (2009–2019) (Percent)	10
APPOINTMENTS	11
TABLE 12: Time between Attempt to Make Appointment and First Availability of Appointment: TennCare He	ads
of Household (2010–2019) (Percent)	11
TABLE 13: Wait for Appointments: TennCare Heads of Household (2009–2019) (Minutes)	
TENNCARE PLANS	12
TABLE 14: Reported TennCare Plan (2014–2019) (Percent)	12
FIGURE 2: Reported TennCare Plan (2019)	13
TABLE 15: Households Receiving TennCare Information from Plans (2010–2019) (Percent)	14
TABLE 16: Best Way to Get Information about TennCare (2010–2019) (Percent)	14
FIGURE 3: Number of Times Sought Non-Emergency Care at a Non-Participating Provider in Past 12 Months	
(Percent)	
TABLE 17: Type of Non-Emergency Care Sought from a Non-TennCare Provider (2019) (Percent)	
FIGURE 4: Type of Non-Emergency Care Sought from a Non-TennCare Provider (2019)	
TABLE 18: Reasons Sought Non-Emergency Care from a Non-TennCare Provider (2019) (Percent of TennCare	
Recipients)	
CONCLUSION	17

The Impact of TennCare: A Survey of Recipients, 2019

Method

The Boyd Center for Business and Economic Research at the University of Tennessee, under contract with the Department of Finance and Administration of the State of Tennessee, conducted a survey of Tennessee residents to ascertain their insurance status and use of medical facilities and their level of satisfaction with the TennCare program. A target sample size of 5,000 households allows us to obtain accurate estimates for subpopulations. The Boyd Center prepared the survey instrument in cooperation with personnel from the Division of TennCare.

The University of Tennessee Social Work Office of Research and Public Service (SWORPS) conducted the survey by randomly selecting potential respondents from a land line and cell phone set of numbers and contacting those families between May and July 2019.¹ Up to five calls were made to each residence, at staggered times, to minimize non-response bias. The design chosen was a "Household Sample," and the interview was conducted with the head of the household. When Spanish-speaking households without an available English speaker were reached, a person fluent in Spanish would call the household at a later time to conduct the survey.

Approximately 44.5 percent of those who answered their land line phone or cell phone were willing to participate in the survey.² The large sample size allowed for the weighting of responses by income and age to provide unbiased estimates for the entire population. For all statewide estimates, a correction factor was used to adjust for the degree to which the sample over- or under-represented Tennesseans grouped by household income and head of household age.³ (Table 1)

This is a follow-up to previous surveys of around 5,000 Tennessee households conducted annually since 1993, the last year of Medicaid before Tennessee adopted TennCare. Throughout this report, we make comparisons to findings from earlier surveys.

¹ Beginning in 2017, SWORPS supplemented random dialing with a web panel of respondents. These respondents previously provided some basic information such as age and income and were contacted to balance the distribution of responses across age and income combinations.

² In the land line phone sample, there were 3,605 completed surveys, 5,525 refusals, and 1,380 who did not qualify. In the cell phone sample, there were 905 completed surveys, 2,385 refusals, and 459 who did not qualify. There were 459 surveys completed by web panel participants. An individual will not qualify to participate if he/she is not a head of household and a Tennessee resident.

³ Starting with the 2016 report, the 5-year American Community Survey (ACS) conducted by the U.S. Census is used to adjust the sample by household income and head of household age. The ACS is a nationwide survey designed to provide reliable and timely estimates of the demographic, social, economic and housing characteristics of the U.S. population.

Age-Householders	Proportion in 2019 Survey (Percent)	Proportion in ACS* (Percent)	Deviation (Percent)
Under 25	9.5	4.2	-5.3
25-44	31.5	32.2	0.7
45-64	40.9	38.6	-2.3
65+	18.1	25.0	6.9

TABLE 1: Head of Household Age and Household Income

Household Income Level	Proportion in 2019 Survey (Percent)	Proportion in ACS* (Percent)	Deviation (Percent)
Less than \$10,000	9.2	7.9	-1.3
\$10,000 to \$14,999	8.1	5.7	-2.4
\$15,000 to \$19,999	8.7	5.8	-2.9
\$20,000 to \$29,999	13.3	11.6	-1.7
\$30,000 to \$39,999	12.1	10.7	-1.4
\$40,000 to \$49,999	10.3	9.3	-1.0
\$50,000 to \$59,999	8.0	8.4	0.4
\$60,000 to \$99,999	16.4	21.6	5.2
\$100,000 to \$149,999	8.6	11.2	2.6
\$150,000 and over	5.3	7.8	2.5

*Census Bureau, 2013-2017 American Community Survey 5-year Estimates.

Estimates for Insurance Status

Estimates for the number of Tennesseans who are uninsured are presented below (Table 2 and Figure 1). These statewide estimates are extrapolated from the weighted sample. The estimated population of uninsured represents approximately 6.9 percent of the 6,770,010 Tennessee residents.⁴ The percent of uninsured adults increased from 8.0 percent in 2018 to 8.1 percent in 2019. The uninsured rate for children in 2019 is 2.8 percent and the estimated number of uninsured children is 42,749.

⁴ Population estimates are found using United States Census Bureau Population Estimates. In prior years (1993 to 2008), population figures were gathered from the "Interim State Population Projections," also prepared by the United States Census Bureau.

	1999	2000	2001	2002	2003	2004	2005
State Total	387,584	372,776	353,736	348,753	371,724	387,975	482,353
Percent	7.2	6.5	6.2	6.1	6.4	6.6	8.1
	2006	2007	2008	2009	2010	2011	2012
State Total	649,479	608,234	566,633	616,967	618,445	604,222	577,813
Percent	10.7	10	9.3	10	9.9	9.5	9.2
	2013	2014	2015	2016	2017	2018	2019
State Total	611,368	472,008	370,115	368,792	408,083	451,627	468,096
Percent	9.6	7.2	5.7	5.6	6.1	6.7	6.9

TABLE 2: Statewide Estimates of Uninsured Populations (1999–2019)

TABLE 2a: Uninsured Tennesseans by Age (2006–2019)

	2006	2007	2008	2009	2010	2011	2012
Under 18 Total	82,484	70,096	72,258	54,759	57,912	35,743	40,700
Under 18 Percent	5.7	4.8	4.9	3.7	3.9	2.4	2.7
18+ Total	566,955	538,138	494,375	562,208	560,532	568,479	537,113
18+ Percent	12.1	11.7	10.6	11.9	12	12	11.2

	2013	2014	2015	2016	2017	2018	2019
Under 18 Total	55,319	36,104	22,157	27,344	22,238	34,458	42,749
Under 18 Percent	3.7	2.4	1.5	1.8	1.5	2.3	2.8
18+ Total	556,049	435,904	347,958	341,449	385,800	417,170	425,347
18+ Percent	11.4	8.7	6.9	6.7	7.5	8.0	8.1

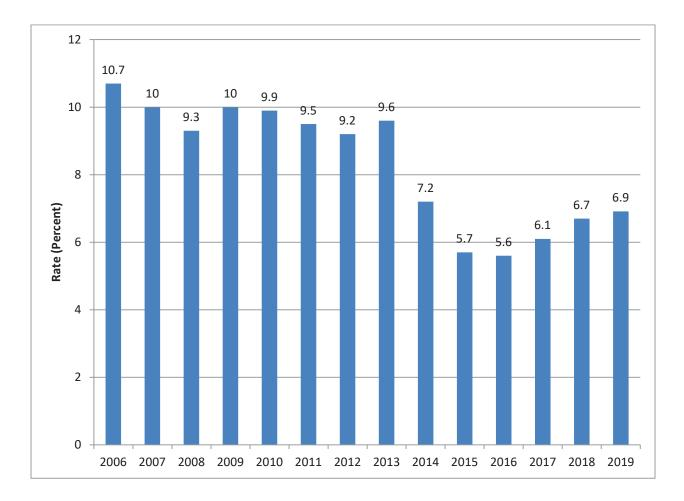


FIGURE 1: Rate of Uninsured Populations (2006-2019)

Reasons for Failure to Obtain Medical Insurance

Consistent with findings from previous years, affordability remains the top-cited reason for failing to obtain health insurance, with 81 percent of respondents citing "cannot afford" as a major reason and 8 percent citing affordability as a minor reason (Table 3). The distribution of responses by major income bracket remains similar to distributions in last year's survey (Table 4).

Reason	C	annot Affor	ď	Di	d Not Get to	o It	[Do Not Nee	d
Year	Major Reason	Minor Reason	Not a Reason	Major Reason	Minor Reason	Not a Reason	Major Reason	Minor Reason	Not a Reason
2001	78	9	13	11	20	69	12	16	72
2002	74	10	17	11	16	74	8	14	78
2003	82	8	10	10	20	70	8	15	77
2004	82	7	11	8	19	73	8	16	76
2005	82	7	10	9	16	75	8	15	77
2006	87	4	9	12	14	74	12	14	74
2007	89	6	4	9	11	79	5	13	82
2008	93	4	4	7	11	82	5	8	87
2009	92	3	4	3	15	81	5	10	85
2010	91	5	4	5	13	82	6	15	80
2011	88	5	7	11	12	77	8	12	79
2012	88	5	7	9	13	78	7	13	80
2013	83	6	11	9	17	74	5	16	79
2014	86	6	8	11	15	75	12	14	74
2015	83	7	10	9	13	77	9	10	80
2016	80	5	16	16	10	73	17	13	70
2017	78	9	13	11	15	74	13	13	74
2018	82	8	10	8	14	78	10	12	78
2019	81	8	11	11	15	74	13	12	75

TABLE 3: Reasons for Not Having Insurance (2001–2019) (Percent)

TABLE 4: "Cannot Afford" Major Reasons for No Insurance: By Income (2014–2019) (Percent)⁵

Household Income	2014	2015	2016	2017	2018	2019
Less than \$20,000	90	89	86	80	81	80
\$20,000 - \$39,999	82	78	69	75	80	81
\$40,000 and above	82	66	79	42	77	68

⁵ Results in Table 4 omit respondents who did not report household income.

Evaluations of Medical Care and Insurance Coverage

Tennessee residents' perception about the quality of care received remains consistent with their perceptions during the last decade. Overall, 80 percent of all heads of households and 76 percent of TennCare heads of households rated the quality of care as "good" or "excellent" (Table 5), an increase in satisfaction from 2018 for both groups. This level represents a return to 2009's peak level of satisfaction for TennCare households.

All Heads of											
Households	2009	2010	2011	2012	2013	2014	2015	2016	2017	2018	2019
Excellent	32	32	31	30	32	31	32	33	33	32	33
Good	46	46	46	46	46	47	46	45	45	45	47
Fair	16	16	15	17	16	16	17	17	17	17	15
Poor	6	6	7	7	6	6	5	5	5	6	5
Heads of Households w/ TennCare	2009	2010	2011	2012	2013	2014	2015	2016	2017	2018	2019
Excellent	29	24	30	24	24	25	28	31	27	26	30
Good	47	41	41	45	44	45	42	43	46	45	46
Fair	18	29	19	22	24	22	24	23	22	24	19
Poor	6	6	10	9	8	8	6	3	5	5	5

TABLE 5: Quality of Medical Care Received by Heads of Households (2009–2019) (Percent)

In 2019, all heads of households and heads of households with TennCare children reported similar levels of satisfaction with the quality of healthcare received by their children.⁶ In 2019, 89 percent and 87 percent, respectively, reported quality of care received by their children as "excellent" or "good." See Table 6.

⁶ This subgroup includes all households in which at least one child is enrolled in TennCare, even if the head of the household is not enrolled.

All Heads of											
Households	2009	2010	2011	2012	2013	2014	2015	2016	2017	2018	2019
Excellent	39	46	44	42	43	41	45	46	43	44	45
Good	49	43	45	45	43	48	44	42	45	45	44
Fair	9	9	9	10	10	9	8	10	10	9	8
Poor	3	3	2	3	4	2	3	2	2	2	3
Heads of Households w/ TennCare ⁷	2009	2010	2011	2012	2013	2014	2015	2016	2017	2018	2019
Excellent	41	43	48	38	35	38	41	43	39	43	45
Good	48	45	39	42	45	49	46	44	48	45	42
Fair	8	6	11	14	14	10	9	12	10	10	10
Poor	3	6	2	6	6	3	4	1	3	2	3

TABLE 6: Quality of Medical Care Received by Children of Heads of Households (2009–2019) (Percent)

Satisfaction with Quality of Care Received from TennCare

TennCare recipients continue to show high levels of satisfaction with the TennCare program as a whole (Table 7). Specifically, 94 percent of respondents indicated they are "very satisfied" or "somewhat satisfied" with the TennCare program. Satisfaction rates have exceeded 90 percent for more than ten consecutive years.⁸

TABLE 7: Percent Indicating Satisfaction with TennCare (2005–2019) (Percent)

2005	2006	2007	2008	2009	2010	2011	2012	2013	2014	2015	2016	2017	2018	2019
93	87	90	89	92	94	95	93	95	93	95	92	95	95	94

⁷ This subgroup includes all households in which at least one child is enrolled in TennCare, even if the head of the household is not enrolled.

⁸ A three-point scale was used, and respondents could indicate "very satisfied," "somewhat satisfied," or "not satisfied."

Behavior Relevant to Medical Care

Each respondent was asked a series of questions regarding his or her behavior when initially seeking medical care (Table 8). There was no substantial change in the behavior among all heads of households from last year. Ninety-five percent of all heads of households reported seeking care first at a doctor's office or clinic while 93 percent of TennCare heads of household did the same. In 2019, approximately 6 percent of TennCare households reported seeking care initially at a hospital (Table 8), a slight decrease from 2017 and 2018 levels. There was, however, an increase in the proportion of those who reported seeking care outside of an office or clinic setting for children in both TennCare and non-TennCare households (Table 9).

All Heads											
of Households	2009	2010	2011	2012	2013	2014	2015	2016	2017	2018	2019
Doctor's Office	83	82	83	82	81	81	81	80	80	79	78
Clinic	12	12	12	13	13	14	15	16	15	16	17
Hospital	4	4	4	4	4	3	3	3	3	3	3
Other	2	2	2	1	2	2	1	1	2	2	2
Heads of Households w/ TennCare	2009	2010	2011	2012	2013	2014	2015	2016	2017	2018	2019
Doctor's Office	83	77	80	75	80	72	76	78	79	76	76
Clinic	12	15	11	14	14	18	18	18	12	16	17
Hospital	4	7	8	10	6	8	6	3	7	7	6
Other	1	<1	2	1	<1	2	0	1	2	1	1

TABLE 8: Head of Household: Medical Facilities Used When Medical Care Initially Sought (2009-2019) (Percent)

All Heads of Households	2009	2010	2011	2012	2013	2014	2015	2016	2017	2018	2019
Doctor's Office	86	87	88	88	86	87	86	85	84	85	81
Clinic	10	11	9	10	12	12	12	13	13	13	15
Hospital	3	2	2	2	1	1	1	1	2	1	3
Other	<1	<1	<1	<1	1	<1	<1	<1	<1	<1	1
Heads of Households w/ TennCare ⁹	2009	2010	2011	2012	2013	2014	2015	2016	2017	2018	2019
Doctor's Office	85	82	84	86	84	84	83	86	85	85	78
Clinic	15	15	7	11	12	14	14	12	11	12	15
Hospital	0	3	9	3	3	1	3	2	4	2	6
Other	0	0	0	0	<1	1	0	<1	0	<1	<1

 TABLE 9: Children: Medical Facilities Used When Medical Care Initially Sought

 (2009-2019) (Percent)

TennCare recipients remain likely to report seeing physicians on a more frequent basis than the average Tennessee household (Table 10). The proportion of all heads of households who reported seeing a doctor at least weekly or monthly rose from 13 percent in 2018 to 15 percent in 2019. Similarly, this figure rose from 31 percent to 33 percent for TennCare heads of households. Similar trends are observed among children, with 11 percent of all households taking their children to visit a doctor at least monthly, versus 20 percent of TennCare households taking their children to a doctor monthly (Table 11).

⁹ This subgroup includes all households in which at least one child is enrolled in TennCare, even if the head of the household is not enrolled.

All Heads of Households	2009	2010	2011	2012	2013	2014	2015	2016	2017	2018	2019
Weekly	2	2	2	1	2	2	2	2	2	2	2
Monthly	12	11	11	11	11	11	11	12	12	11	13
Every Few Months	49	45	44	46	46	47	46	44	46	47	47
Yearly	22	24	25	25	24	25	25	26	26	25	23
Rarely	15	18	17	17	17	15	16	16	14	15	15
Heads of Households w/ TennCare	2009	2010	2011	2012	2013	2014	2015	2016	2017	2018	2019
Weekly	6	6	6	4	5	6	3	5	5	5	5
Monthly	30	29	26	31	34	31	26	31	28	26	28
Every Few Months	51	47	46	43	43	45	49	42	42	45	43
Yearly	7	7	10	8	8	11	9	10	14	12	12
Rarely	6	12	11	14	10	8	13	12	11	12	12

TABLE 10: Frequency of Visits to Doctor for Head of Household (2009–2019) (Percent)

TABLE 11: Frequency of Visits to Doctor for Children (2009–2019) (Percent)

All Heads of											
Households	2009	2010	2011	2012	2013	2014	2015	2016	2017	2018	2019
Weekly	1	2	1	1	1	1	1	1	1	1	1
Monthly	9	9	10	8	9	9	7	8	7	7	10
Every Few Months	51	51	50	50	52	47	47	44	48	51	50
Yearly	31	29	31	35	30	35	36	38	36	35	32
Rarely	8	9	8	6	8	8	8	9	8	6	7
Heads of Households w/ TennCare ¹⁰	2009	2010	2011	2012	2013	2014	2015	2016	2017	2018	2019
Weekly	1	3	1	0	1	2	1	3	3	2	2
Monthly	18	13	15	15	19	17	13	12	14	12	18
Every Few Months	50	51	55	58	53	53	51	53	48	57	52
Yearly	27	24	25	22	25	25	28	29	31	24	24
Rarely	7	4	10	4	5	2	2	5	3	5	4

¹⁰ This subgroup includes all households in which at least one child is enrolled in TennCare, even if the head of the household is not enrolled.

Appointments

The reported time required to obtain an appointment increased slightly from last years' findings. About 72 percent of TennCare recipients were able to make a doctor's appointment within a week, and 42 percent obtained an appointment within one day. The number reporting waiting more than three weeks for the first available appointment remains at a record low of 11 percent (Table 12). TennCare patients reported that they waited on average 45 minutes past their appointment time before seeing a provider. The average travel time to a physician's office was 26 minutes (Table 13).

When you last made an appointment to see a primary care physician for an illness, in the past 12 months, how soon was the first appointment available?	2010	2011	2012	2013	2014	2015	2016	2017	2018	2019
Same day	20	21	20	18	18	24	19	21	23	21
Next day	19	19	21	25	21	18	22	21	24	21
1 week	29	30	25	23	29	26	28	29	28	30
2 weeks	11	10	14	10	8	8	9	9	10	13
3 weeks	4	4	2	4	6	3	4	5	4	4
Over 3 weeks	17	16	18	20	19	21	18	15	11	11

TABLE 12: Time between Attempt to Make Appointment and First Availability of Appointment: TennCare Heads of Household (2010–2019) (Percent)

	2009	2010	2011	2012	2013	2014	2015	2016	2017	2018	2019
Number of minutes wait past scheduled appointment time?	52	65	58	58	51	53	63	52	42	50	45
Number of minutes to travel to physician's office?	24	31	23	22	22	22	27	24	22	23	26

TABLE 13: Wait for Appointments: TennCare Heads of Household (2009–2019) (Minutes)

TennCare Plans

The largest number of TennCare survey households (36 percent) report being signed up with Volunteer State Health Plan (VSHP). UnitedHealthcare accounts for 33 percent, followed by Amerigroup with 21 percent and TennCare Select with 8 percent. Although there are no other active TennCare plans, 2 percent indicate they are enrolled in some plan other than these four listed. Enrollments this year are consistent with prior surveys.

What company manages your TennCare plan?	2014	2015	2016	2017	2018	2019
Amerigroup	19	20	19	21	22	21
TennCare Select	4	4	3	9	6	8
UnitedHealthcare Community Plan (formerly AmeriChoice)	42	33	30	31	33	33
VSHP – BlueCare	30	36	44	36	36	36
Other	5	7	4	3	3	2

TABLE 14: Reported TennCare Plan (2014–2019) (Percent)

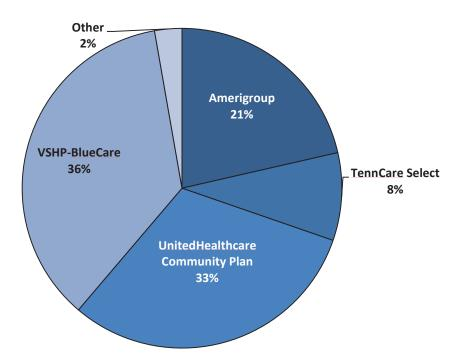


FIGURE 2: Reported TennCare Plan (2019)

About three-quarters of TennCare heads of households' report knowing the name of their managed care organization (MCO), and the same proportion indicate having received a list of rights and responsibilities this year. Sixty-nine percent of them report receiving an enrollment card (Table 15), and 70 percent of households reported receiving information about filing appeals. These results show an increase in those receiving enrollment cards, but a decrease in receiving a list of rights and responsibilities.

Mail became a less popular mode of communication for TennCare households, but 64 percent report that it is still the preferred method for receiving information (Table 16). Approximately 17 percent prefer to receive communication electronically by email or through online resources, up from 9 percent in 2016.

TABLE 15: Households Receiving TennCare Information from Plans (2010–2019) (Percent)

Please indicate whether or not you or anyone in your household has received each of the following regarding TennCare	2010	2011	2012	2013	2014	2015	2016	2017	2018	2019
An enrollment card	74	61	62	69	63	69	67	71	67	69
Information on filing grievances	43	29								
Information on filing appeals ¹¹			73	76	70	82	76	76	74	70
A list of rights and responsibilities	74	68	80	82	78	85	81	82	79	75
Name of MCO to whom assigned	79	76	79	76	76	84	81	81	75	76

TABLE 16: Best Way to Get Information about TennCare (2010–2019) (Percent)

	2010	2011	2012	2013	2014	2015	2016	2017	2018	2019
Mail	72	78	80	74	75	78	78	72	73	64
Doctor	5	5	6	9	5	4	5	6	3	6
Phone	11	5	4	6	6	8	4	5	4	4
Handbook	5	6	5	4	4	3	2	4	4	4
Drug Store	<1	<1	<1	<1	<1	<1	<1	<1	<1	<1
Friends	1	2	<1	<1	<1	<1	<1	<1	<1	1
TV	<1	<1	<1	<1	<1	<1	<1	<1	<1	1
Paper	<1	0	<1	<1	<1	0	<1	<1	<1	<1
Email							5	6	7	10
Website							4	4	6	7
Other	3	4	4	4	6	8	<1	<1	1	2

Eight percent of respondents indicated that they had changed plans within the preceding 12 months. Of that total, 32 percent requested the change. The most commonly cited reason for changing plans was "limited choice of doctors and hospitals."

In the past 12 months, 16 percent of TennCare families used a non-emergency care provider that did not participate in their plan, with 58 percent using non-participating providers only one to two times (Figure 3). Of the 16 percent of TennCare households using non-participating providers, the most common type

¹¹ Before 2012, survey respondents were asked whether they had received "information on filing grievances." The term "appeals" is much more widely used in the TennCare program than the term "grievances." Therefore, the question was changed in 2012 to ask whether respondents had received "information on filing appeals."

of care sought was from a general medical care/family doctor followed by dental care and by eye care (Table 17 and Figure 4). Approximately 6 percent of all TennCare households sought care from a non-TennCare provider because the service was not covered under TennCare. Further, 2 percent of TennCare households sought care from a non-TennCare provider because there was not a TennCare provider in the area, and approximately 3 percent because they were dissatisfied with the quality of service from the TennCare provider. Close to half of the respondents (47 percent) reported that TennCare helped them find a provider that participated in the TennCare plan.

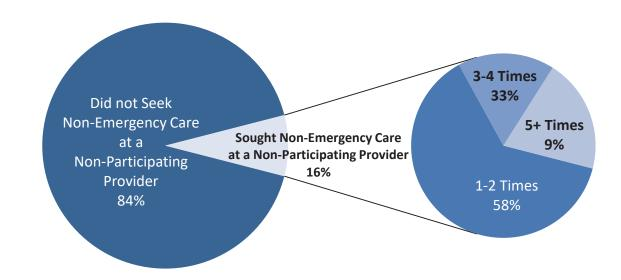


FIGURE 3: Number of Times Sought Non-Emergency Care at a Non-Participating Provider in Past 12 Months (Percent)

TABLE 17: Type of Non-Emergency Care Sought from a Non-TennCare Provider (2019) (Percent)

	2019
General Medical Care Specialist	54
Dental Care	41
Eye Care	31
Non-Surgical Specialist	19
Surgical Specialist	17
Not Sure	5

Respondents could choose more than one type of non-emergency care.

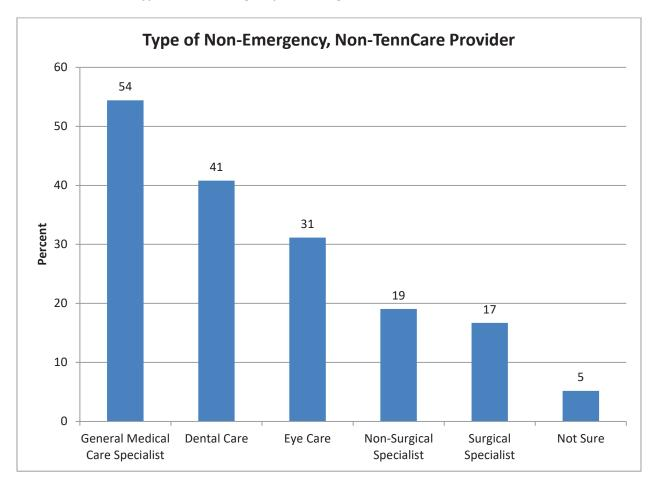


FIGURE 4: Type of Non-Emergency Care Sought from a Non-TennCare Provider (2019)

TABLE 18: Reasons Sought Non-Emergency Care from a Non-TennCare Provider (2019) (Percent of TennCare Recipients)

	2019
Dissatisfaction with quality of service from TennCare provider	3
Service was not covered by TennCare	6
No TennCare provider in the area	2
Could not get timely appointment with TennCare provider	2
When I made the appointment or received care, I mistakenly thought the provider participated in my TennCare health care plan	3
Not Sure	1

Conclusion

The rate of uninsured increased for both adults and children in 2019. The proportion of uninsured children increased from 2.3 percent in 2018 to 2.8 percent in 2019, while the proportion of uninsured adults increased from 8.0 percent in 2018 to 8.1 percent. Combined, the number of uninsured in Tennessee increased by an estimated 16,500 to approximately 468,000. The changes from 2018 to 2019 were slight, but this is the third straight year that the rate and number of uninsured has increased. The overall uninsured rate of 6.9 percent is also significantly higher than the 2016 low of 5.6 percent.

Affordability continues to be the major reason cited for not having insurance, cited by approximately 80 percent of respondents across all income categories. Over 90 percent of all households and TennCare households first sought care for themselves and their children at a doctor's office or clinic (versus a hospital), but the results indicate a small increase in the share of children first treated at a hospital. TennCare recipients continue to report seeing doctors on a more frequent basis than the average Tennessee household.

Overall, TennCare continues to receive positive feedback from its recipients, with 94 percent reporting satisfaction with the program. This positive feedback is a strong indication that TennCare is providing satisfactory medical care and meeting the expectations of those it serves.

ATTACHMENT F

2019 ANNUAL HEDIS/CAHPS REPORT: COMPARATIVE ANALYSIS OF AUDITED RESULTS FROM TENNCARE MANAGED CARE ORGANIZATIONS

2019 Annual HEDIS/ CAHPS Report

Comparative Analysis of Audited Results from TennCare MCOs

Prior to the 2019 National Benchmark Release





Table of Contents

List of Tables	3
List of Figures	4
Acknowledgements, Acronyms, and Initialisms	8
Executive Summary	.11
Background	.12
HEDIS Measures—Domains of Care	.12
Effectiveness of Care Measures	.12
Prevention and Screening	. 13
Respiratory Conditions	. 15
Cardiovascular Conditions	. 16
Diabetes	. 17
Musculoskeletal Conditions	. 17
Behavioral Health	. 17
Medication Management and Care Coordination	
Overuse/Appropriateness	. 20
Measures Collected Through CAHPS Health Plan	
Survey	
Access/Availability of Care Measures	
Utilization and Risk-Adjusted Utilization	
Experience of Care	.23
CAHPS Health Plan Survey 5.0H Adult Version (CPA) and 5.0H Child Version (CPC)	24
Children With Chronic Conditions (CCC)	
Health Plan Descriptive Information Measures	
Measures Collected Using Electronic Clinical Data	
Systems (ECDS)	
Medicaid Results	
Statewide Performance	.27

Individual Plan Performance—HEDIS Measures37
Individual Plan Performance—CAHPS47
Medicaid HEDIS Trending—Statewide Weighted
Rates51
Effectiveness of Care Measures52
Prevention and Screening52
Respiratory Conditions62
Cardiovascular Conditions67
Diabetes69
Musculoskeletal Conditions71
Behavioral Health72
Medication Management and Care Coordination77
Overuse/Appropriateness78
Access/Availability of Care Measures80
Utilization Measures
Utilization Measures
Utilization Measures89
Utilization Measures
Utilization Measures 89 CHIP HEDIS/CAHPS Results 90 APPENDIX A Medicaid Utilization Results and 90 Benchmarks A-1 Additional Utilization Measure Descriptions A-1 Utilization Measures: Medicaid Plan-Specific
Utilization Measures
Utilization Measures
Utilization Measures 89 CHIP HEDIS/CAHPS Results 90 APPENDIX A Medicaid Utilization Results and 90 Benchmarks A-1 Additional Utilization Measure Descriptions A-1 Utilization Measures: Medicaid Plan-Specific
Utilization Measures 89 CHIP HEDIS/CAHPS Results 90 APPENDIX A Medicaid Utilization Results and 90 Benchmarks A-1 Additional Utilization Measure Descriptions A-1 Utilization Measures: Medicaid Plan-Specific A-2 Rates A-2 APPENDIX B Medicaid MCO Population B-1 APPENDIX C Measure Reporting Options C-1 APPENDIX D CHIP Utilization and HPA Descriptive C-1
Utilization Measures 89 CHIP HEDIS/CAHPS Results 90 APPENDIX A Medicaid Utilization Results and 90 Benchmarks A-1 Additional Utilization Measure Descriptions A-1 Utilization Measures: Medicaid Plan-Specific A-2 APPENDIX B Medicaid MCO Population B-1

List of Tables

Table CIS. Combination Vaccinations for Childhood Immunization Status (CIS) 14
Table 1a. HEDIS 2019 Weighted State Rates: Effectiveness of Care Measures
Table 1b. HEDIS 2019 Weighted State Rates: Measures Where Lower Rates Indicate Better Performance
Table 2. HEDIS 2019 Weighted State Rates: Access/Availability of Care Measures 34
Table 3. HEDIS 2019 Weighted State Rates: Utilization Measures
Table 4. HEDIS 2019 Rating Color and Measure Designations 37
Table 5a. HEDIS 2019 Plan-Specific Rates: Effectiveness of Care Measures 38
Table 5b. HEDIS 2019 Plan-Specific Rates: Effectiveness of Care Measures Where Lower Rates Indicate Better Performance44
Table 6. HEDIS 2019 Plan-Specific Rates: Access/Availability of Care Measures
Table 7. HEDIS 2019 Plan-Specific Rates: Use of Services Measures
Table 8. 2019 CAHPS Rating Color and Measure Designations 47
Table 9. 2019 CAHPS 5.0H Adult Medicaid Survey Results 47
Table 10. 2019 CAHPS 5.0H Child Medicaid Survey Results (General Population)48
Table 11. 2019 CAHPS 5.0H Child Medicaid Survey Results (Children with Chronic Conditions)
Table 12. HEDIS 2019 CHIP Rates
Table 13. HEDIS 2019 CHIP Rates: Measures Where Lower Rates Indicate Better Performance 97
Table 14. 2019 CAHPS 5.0H Child CHIP Survey Results (General Population) 98
Table 15. 2019 CAHPS 5.0H Child CHIP Survey Results (Children with Chronic Conditions)
Table A. HEDIS 2019 Medicaid Plan-Specific Rates: Utilization Measures A-2
Table B1. HEDIS 2019 MCO Medicaid Population Reported in Member Months by Age and Sex—AG B-1
Table B2. HEDIS 2019 MCO Medicaid Population Reported in Member Months by Age and Sex—BC and TCS B-2
Table B3. HEDIS 2019 MCO Medicaid Population Reported in Member Months by Age and Sex-UHC
Table C. 2019 Measure Reporting Options: Administrative/Hybrid C-1
Table D1. HEDIS 2019 Utilization Measures: CHIP Plan-Specific Rates for the HPAD-1
Table D2. Board Certification (BCR)D-3
Table D3. CHIP Population in HPA Member Months D-4

List of Figures

Fig. 1.	Adult BMI Assessment (ABA)52
Fig. 2.	Weight Assessment and Counseling for Nutrition and Physical Activity for Children/Adolescents (WCC)— BMI Percentile: 3–11 years52
Fig. 3.	WCC-BMI Percentile: 12-17 years52
Fig. 4.	WCC—BMI Percentile: Total52
Fig. 5.	WCC—Counseling for Nutrition: 3–11 years 53
Fig. 6.	WCC—Counseling for Nutrition: 12–17 years 53
Fig. 7.	WCC—Counseling for Nutrition: Total53
Fig. 8.	WCC—Counseling for Physical Activity: 3-11 years53
Fig. 9.	WCC—Counseling for Physical Activity: 12–17 years54
Fig. 10.	WCC—Counseling for Physical Activity: Total 54
Fig. 11.	Childhood Immunization Status (CIS): DTaP/DT54
Fig. 12.	CIS: IPV54
Fig. 13.	CIS: MMR55
Fig. 14.	CIS: HiB55
Fig. 15.	CIS: HepB55
Fig. 16.	CIS: VZV55
Fig. 17.	CIS: PCV56
Fig. 18.	CIS: HepA56
Fig. 19.	CIS: RV56
Fig. 20.	CIS: Flu
Fig. 21.	CIS: Combination 257

Fig. 22.	CIS: Combination 357
Fig. 23.	CIS: Combination 4 57
Fig. 24.	CIS: Combination 557
Fig. 25.	CIS: Combination 6 58
Fig. 26.	CIS: Combination 7 58
Fig. 27.	CIS: Combination 8 58
Fig. 28.	CIS: Combination 958
Fig. 29.	CIS: Combination 1059
Fig. 30.	Immunizations for Adolescents (IMA): Meningococcal59
Fig. 31.	IMA: Tdap/Td59
Fig. 32.	IMA: HPV
Fig. 33.	IMA: Combination 160
Fig. 34.	IMA: Combination 260
Fig. 35.	Lead Screening in Children (LSC)60
Fig. 36.	Breast Cancer Screening (BCS)60
Fig. 37.	Cervical Cancer Screening (CCS)61
Fig. 38.	Chlamydia Screening in Women (CHL): 16-20 years61
Fig. 39.	CHL: 21-24 years61
Fig. 40.	CHL: Total61
Fig. 41.	Appropriate Testing for Children With Pharyngitis (CWP)62
Fig. 42.	Use of Spirometry Testing in the Assessment and Diagnosis of COPD (SPR)62

Fig. 43.	Pharmacotherapy Management of COPD Exacerbation (PCE): Systemic Corticosteroid 62
Fig. 44.	PCE: Bronchodilator62
Fig. 45.	Medication Management for People With Asthma (MMA)—Medication Compliance 50%: 5–11 years63
Fig. 46.	MMA—Medication Compliance 50%: 12-18 years63
Fig. 47.	MMA—Medication Compliance 50%: 19-50 years
Fig. 48.	MMA—Medication Compliance 50%: 51-64 years
Fig. 49.	MMA—Medication Compliance 50%: Total 64
Fig. 50.	MMA—Medication Compliance 75%: 5-11 years64
Fig. 51.	MMA—Medication Compliance 75%: 12-18 years
Fig. 52.	MMA—Medication Compliance 75%: 19-50 years
Fig. 53.	MMA—Medication Compliance 75%: 51-64 years
Fig. 54.	MMA—Medication Compliance 75%: Total 65
Fig. 55.	Asthma Medication Ratio (AMR): 5-11 years 65
Fig. 56.	AMR: 12-18 years65
Fig. 57.	AMR: 19-50 years66
Fig. 58.	AMR: 51-64 years66
Fig. 59.	AMR: Total66
Fig. 60.	Persistence of Beta-Blocker Treatment After a Heart Attack (PBH)67

Fig. 61.	Statin Therapy for Patients With Cardiovascular Disease (SPC)—Received Statin Therapy: Males 21-75 years67
Fig. 62.	SPC—Received Statin Therapy: Females 40 -75 years
Fig. 63.	SPC—Received Statin Therapy: Total67
Fig. 64.	SPC—Statin Adherence 80%: Males 21-75 years
Fig. 65.	SPC—Statin Adherence 80%: Females 40 -75 years
Fig. 66.	SPC—Statin Adherence 80%: Total68
Fig. 67.	Comprehensive Diabetes Care (CDC): HbA1c Testing
Fig. 68.	CDC: HbA1c Control (<7.0%)69
Fig. 69.	CDC: HbA1c Control (<8.0%)69
Fig. 70.	CDC: Retinal Eye Exam Performed69
Fig. 71.	CDC: Medical Attention for Nephropathy70
Fig. 72.	CDC: Blood Pressure Control (<140/90 mm Hg)70
Fig. 73.	CDC: HbA1c Poor Control (>9.0%)*70
Fig. 74.	SPD—Received Statin Therapy: 40-75 years70
Fig. 75.	SPD—Statin Adherence 80%: 40-75 years71
Fig. 76.	Disease-Modifying Anti-Rheumatic Drug Therapy for Rheumatoid Arthritis (ART)71
Fig. 77.	Antidepressant Medication Management (AMM): Effective Acute Phase Treatment72
Fig. 78.	AMM: Effective Continuation Phase Treatment . 72
Fig. 79.	Follow-Up Care for Children Prescribed ADHD Medication (ADD): Initiation Phase

Fig. 100.	Avoidance of Antibiotic Treatment in	Adults With
	Acute Bronchitis (AAB)	

Non-Recommended Cervical Cancer Screening in Adolescent Females (NCS)*......78

Appropriate Treatment for Children With Upper

Fig. 98.

Fig. 99.

- Fig. 101. Use of Imaging Studies for Low Back Pain (LBP)......78
- Fig. 102. Use of Multiple Concurrent Antipsychotics in Children and Adolescents (APC): 1-5 Years* 79 Fig. 103. APC: 6-11 Years*......79

- Fig. 106. Adults' Access to Preventive/Ambulatory Health Services (AAP): 20-44 years80
- Fig. 107. AAP: 45–64 years80
- Fig. 108. Children and Adolescents' Access to Primary Care Practitioners (CAP): 12-24 months......80

- Fig. 112. Initiation and Engagement of Alcohol and Other Drug (AOD) Dependence Treatment (IET) -
- Fig. 114. IET—Initiation: 13-17 Years: Other Drug 82

Fig. 81.	Follow-Up After ED Visit for Alcohol and Other Drug (AOD) Abuse or Dependence (FUA): 7-Day Follow- Up: 13–17 years73
Fig. 82.	FUA: 7-Day Follow-Up: ≥18 years73
Fig. 83.	FUA: 7-Day Follow-Up: Total73
Fig. 84.	FUA: 30-Day Follow-Up: 13-17 years73
Fig. 85.	FUA: 30-Day Follow-Up: ≥18 years74
Fig. 86.	FUA: 30-Day Follow-Up: Total74
Fig. 87.	Diabetes Screening for People With Schizophrenia or Bipolar Disorder Who Are Using Antipsychotic Medication (SSD)74
Fig. 88.	Diabetes Monitoring for People With Diabetes and Schizophrenia (SMD)74
Fig. 89.	Cardiovascular Monitoring for People With Cardiovascular Disease and Schizophrenia (SMC)75
Fig. 90.	Adherence to Antipsychotic Medications for Individuals With Schizophrenia (SAA)75
Fig. 91.	Metabolic Monitoring for Children and Adolescents on Antipsychotics (APM): 1-5 Years75
Fig. 92.	APM: 6-11 Years75
Fig. 93.	APM: 12-17 Years76
Fig. 94.	APM: Total76
Fig. 95.	Annual Monitoring for Patients on Persistent Medications (MPM): ACE Inhibitors or ARBs77
Fig. 96.	MPM: Diuretics77
Fig. 97.	MPM: Total77

ADD: Continuation and Maintenance Phase......72

Fig. 80.

page 6

2019 HEDIS/CAHPS REPORT-PNB **List of Figures**

2019 HEDIS/CAHPS REPORT-PNB

List of Figures

Fig. 118.	IET—Initiation: 18+ Years: Other drug83
Fig. 119.	IET—Initiation: 18+ Years Total83
Fig. 120.	IET—Initiation: Total: Alcohol83
Fig. 121.	IET—Initiation: Total: Opioid83
Fig. 122.	IET—Initiation: Total: Other Drug84
Fig. 123.	IET—Initiation: Total84
Fig. 124.	IET—Engagement: 13-17 Years: Alcohol84
Fig. 125.	IET—Engagement: 13-17 Years: Opioid84
Fig. 126.	IET—Engagement: 13-17 Years: Other drug85
Fig. 127.	IET—Engagement: 13-17 Years: Total85
Fig. 128.	IET—Engagement: 18+ Years: Alcohol85
Fig. 129.	IET—Engagement: 18+ Years: Opioid85
Fig. 130.	IET—Engagement: 18+ Years: Other drug86
Fig. 131.	IET—Engagement: 18+ Years: Total
Fig. 132.	IET—Engagement: Total: Alcohol
Fig. 133.	IET—Engagement: Total: Opioid

Fig. 134.	IET—Engagement: Total: Other drug87
Fig. 135.	IET—Engagement: Total87
Fig. 136.	Prenatal and Postpartum Care (PPC): Timeliness of Prenatal Care87
Fig. 137.	PPC: Postpartum Care87
Fig. 138.	Use of First-Line Psychosocial Care for Children and Adolescents on Antipsychotics (APP): 1-5 Years
Fig. 139.	APP: 6-11 Years88
Fig. 140.	APP: 12-17 Years88
Fig. 141.	APP: Total
Fig. 142.	Well-Child Visits in the First 15 Months of Life (W15): 6 or More Visits89
Fig. 143.	Well-Child Visits in the Third, Fourth, Fifth, and Sixth Years of Life (W34)89
Fig. 144.	Adolescent Well-Care Visits (AWC)89

Acknowledgements, Acronyms, and Initialisms¹

AABAvoidance of Antibiotic Treatment in Adults With Acute Bronchitis
AAP Adults' Access to Preventive/ Ambulatory Health Services
ABA Adult BMI Assessment
ABXAntibiotic Utilization
ACE Angiotensin Converting Enzyme
ACIP Advisory Committee on Immunization Practices
ADDFollow-Up Care for Children Prescribed ADHD Medication
ADHD Attention-Deficit/Hyperactivity Disorder
AHRQAgency for Healthcare Research and Quality
AG Amerigroup Community Care, Inc., referred to as Amerigroup
AGE, AGM, AGWAG referenced by operational region: East (E), Middle (M), or West (W)
AHRQAgency for Healthcare Research and Quality
AMB Ambulatory Care
AMMAntidepressant Medication Management
AMRAsthma Medication Ratio
AOD Alcohol or Other Drug
APC Use of Multiple Concurrent Antipsychotics in Children and Adolescents

•	
APM	Metabolic Monitoring for Children and Adolescents on Antipsychotics
	Use of First-Line Psychosocial Care for ildren and Adolescents on Antipsychotics
ARB	Angiotensin Receptor Blocker
ART	Disease-Modifying Anti-Rheumatic Drug Therapy for Rheumatoid Arthritis
AWC	Adolescent Well-Care Visits
BC BlueCare licensees	Tennessee SM and BlueCare [®] , independent s of the BlueCross BlueShield Association
BCE, BCM, BCW	BC referenced by operational region: East, Middle, or West
BCS	Breast Cancer Screening
BMI	Body Mass Index
BP	Blood Pressure
BR	Biased Rate
	o the Consumer Assessment of Healthcare Systems, a registered trademark of AHRQ
CAP	Children and Adolescents' Access to Primary Care Practitioners
СВР	Controlling High Blood Pressure
CCC	Children With Chronic Conditions
CCS	Cervical Cancer Screening
CDC	Comprehensive Diabetes Care

¹ Other company and product names may be trademarks of the respective companies with which they are associated. The mention of such companies and product names is with due recognition and without intent to misappropriate such names or marks.

2019 HEDIS/CAHPS REPORT-PNB

Acknowledgements, Acronyms, and Initialisms

CHIP Children's Health Insurance Plan
CHL Chlamydia Screening in Women
CISChildhood Immunization Status
CKBC CoverKids BlueCare
CPA CAHPS Health Plan Survey 5.0H Adult Version
CPCCAHPS Health Plan Survey 5.0H Child Version
COPD Chronic Obstructive Pulmonary Disease
COU Risk of Continued Opioid Use
CVD Cardiovascular Disease
CWP Appropriate Testing for Children With Pharyngitis
CY Calendar Year
DMARDDisease-Modifying Anti-Rheumatic Drug
DTaPDiphtheria, Tetanus, and Acellular Pertussis Vaccination
ECDSElectronic Clinical Data Systems
ED Emergency Department
ENP/ENPA Enrollment by Product Line/ENP Total
FluInfluenza
FSPFrequency of Selected Procedure
FSP Follow-Up After Hospitalization for Mental Illness
FUH Follow-Up After Hospitalization for Mental Illness
FUH Follow-Up After Hospitalization for Mental Illness FUMFollow-Up After ED Visit for Mental Illness FUA
FUH Follow-Up After Hospitalization for Mental Illness FUMFollow-Up After ED Visit for Mental Illness FUAFollow-Up After ED Visit for Alcohol and Other Drug Abuse or Dependence

HepAHepatitis A Vaccine
HepB Hepatitis B Vaccine
HiB Haemophilus influenzae Type B Vaccine
HPVHuman Papillomavirus Vaccine
IAD Identification of Alcohol and Other Drug Services
IETInitiation and Engagement of AOD Abuse or Dependence Treatment
IMA Immunizations for Adolescents
IP; IPUInpatient; IP Utilization – General Hospital/Acute Care
IPVInactivated Polio Vaccine
LBP Use of Imaging Studies for Low Back Pain
LDL-C Low-Density Lipoprotein Cholesterol
LSC Lead Screening in Children
MCO Managed Care Organization
MMAMedication Management for People With Asthma
MMRMeasles, Mumps, and Rubella Vaccine
MPM Annual Monitoring for Patients on Persistent Medications
MPT Mental Health Utilization
MSC Medical Assistance With Smoking and Tobacco Use Cessation
MY Measurement Year
NANot Applicable
NBNo Benefit
NCQANational Committee for Quality Assurance
NCQA HEDIS Compliance Audit ^{M} trademark of NCQA

19.EQRTN.05.020

Acknowledgements, Acronyms, and Initialisms

NCS Non-Recommended Cervical Cancer Screening in Adolescent Females	SSDDiabetes Screening for People With Schizophrenia or Bipolar Disorder Who Are Using Antipsychotic Medications
NRNot Reported	TennCare
NQ Not Required	
OB-GYNObstetrician-Gynecologist	Td; Tdap Tetanus, Diphtheria Toxoids Vaccine; Td and Acellular Pertussis Vaccine
PBHPersistence of Beta-Blocker Treatment After a Heart Attack	TCS TennCareSelect, operating statewide and administered by BlueCare Tennessee
PCE Pharmacotherapy Management of COPD Exacerbation	UHC UnitedHealthcare Community Plan, Inc.,
PCP Primary Care Practitioner	abbreviated as UnitedHealthcare
PCVPneumococcal Conjugate Vaccination	UHCE, UHCM, UHCWUHC referenced by operational region: East, Middle, or West
PMPY Per Member Per Year	
PPC Prenatal and Postpartum Care	UNUn-Audited
Qsource [®] a registered trademark	UOD Use of Opioids at High Dosage
Quality Compass [®] a registered trademark of NCQA,	UOPUse of Opioids From Multiple Providers
the comprehensive national database of health plans' HEDIS and CAHPS results	URIUpper Respiratory Infection, and the measure: Appropriate Treatment for Children With URI
R Reportable	VZVChicken Pox/Varicella Zoster Vaccination
RV Rotavirus Vaccination	W15Well-Child Visits in the First 15 Months of Life
SAA Adherence to Antipsychotic Medications for Individuals With Schizophrenia	W34Well-Child Visits in the Third, Fourth, Fifth, and Sixth Years of Life
SMC Cardiovascular Monitoring for People With Cardiovascular Disease and Schizophrenia	WCC Weight Assessment and Counseling for Nutrition and Physical Activity for Children/Adolescents
SMDDiabetes Monitoring for People With Diabetes and Schizophrenia	
SPC Statin Therapy for Patients With Cardiovascular Disease	
SPD Statin Therapy for Patients With Diabetes	
SPR Use of Spirometry Testing in the	
Assessment and Diagnosis of COPD	

Executive Summary

Medicaid managed care organizations (MCOs) are required to report a full Healthcare Effectiveness Data and Information Set (HEDIS) as a part of the accreditation mandates in Tennessee. The HEDIS requirement is an integral part of the accreditation process of the National Committee for Quality Assurance (NCQA). In 2006, Tennessee became the first state in the nation requiring all MCOs to become accredited by NCQA, an independent, not-for-profit organization that assesses and scores MCO performance on important dimensions of care and service in a broad range of health issues.

More than 90% of health plans in America use the HEDIS tool because its standardized measures of MCO performance allow comparisons to national averages and benchmarks as well as between a state's MCOs, and over time. The Consumer Assessment of Healthcare Providers and Systems (CAHPS) set of standardized surveys is included in HEDIS to measure members' satisfaction with their care. This 2019 HEDIS/CAHPS Report summarizes the results for the MCOs contracting with the Division of TennCare (TennCare), the Medicaid program in Tennessee.

For an overview of the performance of TennCare's MCOs, a calculated weighted average of the scores of all those reporting is provided. MCO-specific measures are presented in the Individual Plan Performance section. Weighted average performances of Tennessee's MCOs since 2015 on certain measures are presented in the HEDIS Trending section. The HEDIS and CAHPS results for Tennessee's Children's Health Insurance Plan (CHIP), CoverKids, are reported separately in a similar format in <u>CHIP HEDIS/CAHPS Results</u>.

<u>Appendix A</u> contains a comprehensive table of plan-specific results for HEDIS 2019 Utilization Measures. The table in <u>Appendix B</u> reveals populations reported by MCOs in member months by age and sex for HEDIS 2019. <u>Appendix C</u> presents the reporting options for each measure, whether administrative, hybrid or both. <u>Appendix D</u> offers additional utilization measures and descriptive health plan information, including population in member months for the CHIP.

Background

HEDIS Measures—Domains of Care

HEDIS is an important tool designed to ensure the public has the information needed to reliably compare the performance of managed healthcare plans. Standardized methodologies incorporating statistically valid samples of members ensure the integrity of measure reporting and help purchasers make more reliable, relevant comparisons between health plans. HEDIS measures are subject to a NCQA HEDIS Compliance Audit that must be conducted by an NCQA-certified HEDIS Compliance Auditor under the auspices of an NCQA-licensed organization. This ensures the integrity of the HEDIS collection and calculation process at each MCO through an overall information systems capabilities assessment, followed by an evaluation of the ability to comply with HEDIS specifications.

The HEDIS rates presented in this report refer to data collected during the review period of the previous calendar year (CY), from January 1 to December 31. For HEDIS 2019 results, CY2018 was the review period.

HEDIS 2019 assesses care across health systems, access to and satisfaction with healthcare services, and specific utilization through a total of 92 measures (Commercial, Medicare and Medicaid) across six domains of care:

- Effectiveness of Care
- Access/Availability of Care
- Utilization and Risk Adjusted Utilization
- Experience of Care (CAHPS Survey Results)
- Health Plan Descriptive Information
- Measures Collected Using Electronic Clinical Data Systems (ECDS)

The following brief descriptions of selected HEDIS measures were extracted from NCQA's *HEDIS 2019 Volume 2: Technical Specifications*, which includes additional information related to each measure. The measures presented in this report reflect data submitted from the following domains of care: Effectiveness of Care, Access/Availability of Care, Utilization, and Experience of Care. Per NCQA, Relative Resource Use (RRU) measures were retired for HEDIS 2019.

Effectiveness of Care Measures

The measures in the Effectiveness of Care domain assess the quality of clinical care delivered within an MCO. They address how well the MCO delivers widely accepted preventive services and recommended screening for common diseases.

The domain also includes some measures for overuse and patient safety and addresses four major aspects of clinical care:

- How well the MCO delivers preventive services and keeps members healthy
- 2. Whether members are offered the most up-to-date treatments for acute episodes of illness and get better
- 3. How well the MCO delivers care and assistance with coping to members with chronic diseases
- 4. Whether members can get appropriate tests

Effectiveness of Care measures are grouped into more specific clinical categories, which may change slightly year to year:

- Prevention and Screening
- Respiratory Conditions
- Cardiovascular Conditions
- Diabetes
- Musculoskeletal Conditions
- Behavioral Health
- Medication Management and Care Coordination
- Overuse/Appropriateness
- Measures collected by the CAHPS Health Plan Survey

Only certain measures from these categories are presented in this report, which does not include the additional category in this domain specific to Medicare. For some measures, eligible members cannot have more than one gap in continuous enrollment of up to 45 days during the measurement year (MY) and members in hospice (General Guideline 20) are excluded.

Prevention and Screening

Immunization measures follow guidelines for immunizations from the Centers for Disease Control and Prevention and the Advisory Committee on Immunization Practices (ACIP). HEDIS implements changes (e.g., new recommendations) after three years, to account for the measures' look-back period and to allow the industry time to adapt to new guidelines.

Adult BMI Assessment (ABA)

ABA measures the percentage of members 18 to 74 years of age who had an outpatient visit and whose body mass index (BMI) was documented during the MY or the year prior to the MY.

Weight Assessment and Counseling for Nutrition and Physical Activity for Children/Adolescents (WCC)

WCC measures the percentage of members 3 to 17 years of age who had an outpatient visit with a primary care practitioner (PCP) or obstetrician-gynecologist (OB-GYN) and who had evidence of three indicators: BMI percentile documentation, and counseling for nutrition and physical activity during the MY.

Note: Because BMI norms for youth vary with age and gender, this measure evaluates whether BMI percentile is assessed rather than an absolute BMI value.

For WCC, a total rate and two age stratifications are reported for each indicator:

◆ 3–11 years ◆ 12–17 years

Childhood Immunization Status (CIS)

CIS assesses the percentage of children who became two years of age during the MY and who had four diphtheria, tetanus, and acellular pertussis vaccines (DTaP); three inactivated polio vaccines (IPV); one measles, mumps, and rubella vaccine (MMR); three *Haemophilus influenzae* type B vaccines (HiB); three hepatitis B (HepB) vaccines; one chicken pox/varicella zoster vaccine (VZV); four pneumococcal conjugate vaccines (PCV); one hepatitis A (HepA) vaccine; two or three rotavirus vaccines (RV); and two influenza vaccines (Flu). MMR, VZV, and HepA should have been administered on or between the child's first and second birthdays; the remaining, on/before two years of age.

The measure calculates a rate for each vaccine and nine separate combination rates numbered 2 to 10, as shown in **Table CIS**.

Table CIS. Combination Vaccinations for ChildhoodImmunization Status (CIS)										
#	DTaP	IPV	MMR	HiB	НерВ	VZV	PCV	НерА	RV	Flu
2	\checkmark	\checkmark	\checkmark	\checkmark	\checkmark	\checkmark				
3	\checkmark									
4	\checkmark									
5	\checkmark		\checkmark							
6	\checkmark			\checkmark						
7	\checkmark									
8	\checkmark		\checkmark							
9	\checkmark		\checkmark	\checkmark						
10	\checkmark	√	\checkmark							

Note: CIS follows the Centers for Disease Control and Prevention and ACIP guidelines for immunizations, updating changes after three years to account for the measure's look-back period.

Immunizations for Adolescents (IMA)

IMA measures the percentage of adolescents 13 years of age who had one dose of meningococcal conjugate vaccine and one dose of tetanus, diphtheria toxoids, and acellular pertussis (Tdap) vaccine, and have completed the human papillomavirus (HPV) vaccine series by their 13th birthday. The measure calculates a rate for each vaccine and two combination rates: meningococcal and Tdap/Td; and meningococcal, Tdap/Td and HPV.

Lead Screening in Children (LSC)

LSC assesses the percentage of children who two years of age during the MY and had one or more capillary or venous lead blood tests for lead poisoning on or before the second birthday. Both the date the test was performed and the result/finding must be documented in the medical record.

Breast Cancer Screening (BCS)

BCS measures the percentage of female members 50 to 74 years of age during the MY who had a mammogram to screen for breast cancer between October 1 two years prior to the MY, and through December 31 of the MY.

Cervical Cancer Screening (CCS)

CCS measures the percentage of women 21 to 64 years of age during the MY who were screened for cervical cancer using either of the following criteria:

- Women age 21–64 who had cervical cytology performed every three years
- Women age 30–64 who had cervical cytology/HPV co-testing performed every five years

Chlamydia Screening in Women (CHL)

CHL assesses the percentage of women 16 to 24 years of age who were identified as sexually active and who had at least one test for chlamydia during the MY. This measure calculates a total rate as well as two age stratifications:

♦ Women age 16–20
♦ Women age 21–24

Respiratory Conditions

Appropriate Testing for Children With Pharyngitis (CWP)

CWP measures the percentage of children 3 to 18 years of age during the intake period who were diagnosed with pharyngitis only, were not prescribed an antibiotic within 30 days of intake nor had an active prescription for one on the episode date, were dispensed an antibiotic prescription on or during the three days after the episode date, and received a group A streptococcus (strep) test for the episode that occurred during the intake period between July 1 of the year prior to the MY and June 30 of the MY. A higher rate represents better performance (i.e., appropriate testing).

<u>Use of Spirometry Testing in the Assessment and</u> <u>Diagnosis of COPD (SPR)</u>

SPR reports the percentage of members 40 years of age and older with a new diagnosis during the intake period or newly active chronic obstructive pulmonary disease (COPD) who received appropriate spirometry testing to confirm the diagnosis. The first COPD diagnosis must have occurred during the intake period between July 1 of the year prior to the MY and June 30 of the MY.

<u>Pharmacotherapy Management of COPD Exacerbation</u> (PCE)

PCE assesses the percentage of COPD exacerbation for members 40 years of age and older who had an acute inpatient (IP) discharge or emergency department (ED) visit on or between January 1 and November 30 of the MY and who were dispensed appropriate medications. Two rates are reported:

- Dispensed a systemic corticosteroid (or evidence of an active prescription) within 14 days of the event
- Dispensed a bronchodilator (or evidence of an active prescription) within 30 days of the event

Note: The eligible population for this measure is based on acute IP discharges and ED visits, not on members. It is possible for the denominator to include multiple events for the same individual. Medication Management for People With Asthma (MMA)

MMA records the percentage of members 5 to 64 years of age during the MY who were identified as having persistent asthma and were dispensed appropriate medications that they remained on during the treatment period.

Two rates are reported for the percentage of members who remained on an asthma controller medication:

- For at least 50% of their treatment period
- For at least 75% of their treatment period

For MMA, a total rate and four age stratifications are reported:

- ◆ 5–11 years
- ♦ 19–50 years
- ♦ 12–18 years
- ◆ 51–64 years

Asthma Medication Ratio (AMR)

AMR assesses the percentage of members 5 to 64 years of age who were identified as having persistent asthma and had a ratio of controller medications to total asthma medications of 0.50 or greater during the MY. This measure calculates a total rate as well as four age stratifications:

• 5–11 years

• 19–50 years

◆ 12–18 years

◆ 51–64 years

Cardiovascular Conditions

Controlling High Blood Pressure (CBP)

CBP reports the percentage of members 18 to 85 years of age who had a diagnosis of hypertension and whose blood pressure (BP) was adequately controlled (<140/90 mm Hg) during the MY.

<u>Persistence of Beta-Blocker Treatment After a Heart</u> <u>Attack (PBH)</u>

PBH measures the percentage of members 18 years of age and older during the MY who were hospitalized and discharged from July 1 of the year prior to the MY to June 30 of the MY with a diagnosis of acute myocardial infarction and who received persistent beta-blocker treatment for six months (at least 135 days of treatment within 180-day interval) after discharge.

Statin Therapy for Patients With Cardiovascular Disease (SPC)

SPC reports the percentage of members identified as having clinical atherosclerotic cardiovascular disease (CVD) and who met the following criteria:

- *Received Statin Therapy*—Members who were dispensed at least one high- or moderate-intensity statin medication during the MY
- Statin Adherence 80% Members who remained on a high- or moderate-intensity statin medication for at least 80% of the treatment period

For SPC, a total rate and two stratifications of gender and age (as of December 31 of the MY) are reported:

Males 21–75 years

Females 40–75 years

Diabetes

Comprehensive Diabetes Care (CDC)

The CDC composite of seven rates measures an MCO's performance on clinical management in aspects of diabetic care through the percentage of a single sample of diabetic members (type 1 and type 2) 18 to 75 years of age who met the criteria by having the following during the MY:

- Hemoglobin A1c (HbA1c) blood test
- Poorly controlled diabetes (HbA1c >9.0%)
 Note: a lower rate indicates better performance (i.e., low rates of poor control indicate better care)
- Controlled diabetes (most recent HbA1c <8.0%)
- Controlled diabetes (most recent HbA1c <7.0%) for a selected population
- Eye exam (retinal)
- Medical attention for nephropathy
- Controlled blood pressure (<140/90 mm Hg)

Note: Additional exclusion criteria are required for this indicator that will result in a different eligible population from all other indicators. This indicator is only reported for the commercial and Medicaid product lines.

Statin Therapy for Patients With Diabetes (SPD)

SPD reports the percentage of members 40 to 75 years of age with diabetes during the MY who do not have clinical atherosclerotic CVD and met the following criteria reported as two rates:

Received Statin Therapy—Members who were dispensed at least one statin medication of any intensity during the MY Statin Adherence 80% — Members who remained on a statin medication of any intensity for at least 80% of the treatment period

Musculoskeletal Conditions

<u>Disease-Modifying Anti-Rheumatic Drug Therapy for</u> <u>Rheumatoid Arthritis (ART)</u>

ART assesses whether members who were diagnosed with rheumatoid arthritis were prescribed a disease-modifying antirheumatic drug (DMARD) to attenuate the damaging progression, reduce inflammation and improve functional status. The rate is the percentage of members diagnosed with rheumatoid arthritis on or between January 1 and November 30 of the MY, and not HIV or pregnancy, who were dispensed at least one ambulatory prescription for a DMARD during the MY.

Behavioral Health

Antidepressant Medication Management (AMM)

AMM measures the percentage of members 18 years of age and older who were treated with antidepressant medication, had a diagnosis of major depression and who remained on an antidepressant medication treatment. Two rates are reported:

- *Effective Acute Phase Treatment*—The percentage who remained on medication for at least 84 days (12 weeks)
- *Effective Continuation Phase Treatment*—The percentage who remained on medication for at least 180 days (6 months)

Follow-Up Care for Children Prescribed ADHD Medication (ADD)

ADD assesses the percentage of children newly prescribed attention-deficit/hyperactivity disorder (ADHD) medication who had at least three follow-up care visits within a 10-month period, one of these visits must have been within 30 days of the earliest ambulatory prescription dispensed for ADHD medication, at which time the member must have been 6 to 12 years of age. Two rates are reported:

- Initiation Phase—The percentage who had one follow-up visit with a practitioner with prescribing authority during the 30-day Initiation Phase
- Continuation and Maintenance Phase—The percentage who remained on the medication for at least 210 days and who, in addition to the Initiation Phase follow-up, had at least two follow-up visits with a practitioner within 270 days (nine months) of the end of the Initiation Phase

Follow-Up After Hospitalization for Mental Illness (FUH)

FUH examines continuity of care for mental illness through the percentage of discharges for members six years of age and older who were hospitalized for selected mental illness diagnoses or intentional self-harm diagnoses and who had a follow-up visit with a mental health practitioner. Two rates are reported as the percentage of discharges for which the member received follow-up within the following:

- 7 days of discharge
- ♦ 30 days of discharge

Starting in HEDIS 2019, this measure is reported as a total rate as well as three age stratifications:

◆ 6–17 years

♦ 65 years and older

◆ 18–64 years

Note: Rates for adults \geq 65 years are Medicare provisions excluded in this report along with the total rate, which includes this age group.

Follow-Up After Emergency Department Visit for Mental Illness (FUM)

FUM is the percentage of ED visits for members 6 years of age and older with a principal diagnosis of mental illness or intentional self-harm, who had a follow-up visit for mental illness. Two rates are reported as the percentage of ED visits for which the member received follow-up within the following:

7 days of ED visit
30 days of ED visit

Starting in HEDIS 2019, this measure is reported as a total rate as well as three age stratifications:

- ♦ 6–17 years
 ♦ 65 years and older
- ◆ 18–64 years

Note: Rates for adults \geq 65 years are Medicare provisions excluded in this report along with the total rate, which includes this age group.

Follow-Up After Emergency Department Visit for Alcohol and Other Drug Abuse or Dependence (FUA)

FUA is the percentage of ED for members 13 years of age and older with a principal diagnosis of alcohol or other drug (AOD) abuse or dependence, who had a follow-up visit for AOD. Two rates are reported as the percentage of ED visits for which the member received follow-up within the following:

7 days of ED visit
30 days of ED visit

For FUA, a total rate and two age stratifications are reported:

◆ 13–17 years
◆ 18 years and older

Diabetes Screening for People With Schizophrenia or Bipolar Disorder Who Are Using Antipsychotic Medications (SSD)

SSD measures the percentage of members 18 to 64 years of age with schizophrenia, schizoaffective disorder, or bipolar disorder who were dispensed an antipsychotic medication and had a diabetes screening test during the MY.

Diabetes Monitoring for People With Diabetes and Schizophrenia (SMD)

SMD is the percentage of members 18 to 64 years of age with schizophrenia or schizoaffective disorder, and diabetes who had both a low-density lipoprotein cholesterol (LDL-C) test and an HbA1c test during the MY.

Cardiovascular Monitoring for People With

Cardiovascular Disease and Schizophrenia (SMC)

SMC reports the percentage of members 18 to 64 years of age with schizophrenia or schizoaffective disorder, and CVD who had an LDL-C test during the MY.

Adherence to Antipsychotic Medications for Individuals With Schizophrenia (SAA)

SAA assesses the percentage of members with schizophrenia or schizoaffective disorder who were 19 to 64 years of age during the MY who were dispensed and remained on an antipsychotic medication for at least 80% of their treatment period.

Metabolic Monitoring for Children and Adolescents on Antipsychotics (APM)

APM measures the percentage of children and adolescents 1 to 17 years of age who had two or more antipsychotic prescriptions and had metabolic testing. It calculates a total rate as well as three age stratifications:

♦ 1–5 years

◆ 12–17 years

♦ 6–11 years

Medication Management and Care Coordination

<u>Annual Monitoring for Patients on Persistent</u> <u>Medications (MPM)</u>

MPM reports the percentage of members 18 years of age and older who received at least 180 treatment days of ambulatory medication therapy for a select therapeutic agent during the MY and at least one therapeutic monitoring event for the therapeutic agent in the MY. Two rates are reported separately and as a sum total rate:

 Annual monitoring for members on angiotensin converting enzyme (ACE) inhibitors or angiotensin receptor blocker (ARB) • Annual monitoring for members on diuretics

Overuse/Appropriateness

Non-Recommended Cervical Cancer Screening in Adolescent Females (NCS)

NCS records the percentage of adolescent females 16 to 20 years of age who were screened unnecessarily for cervical cancer. *Note: A lower rate indicates better performance.*

Appropriate Treatment for Children With Upper Respiratory Infection (URI)

This measures the percentage of children 3 months to 18 years of age who were given only a diagnosis of upper respiratory infection (URI), were not dispensed an antibiotic prescription, and did not have other diagnoses on the same date of service. This measure is reported as an inverted rate [1 - (numerator/ eligible population)], with a higher rate indicating appropriate treatment of children with URI (i.e., the proportion for whom antibiotics were not prescribed).

Avoidance of Antibiotic Treatment in Adults With Acute Bronchitis (AAB)

AAB reports the percentage of adults 18 to 64 years of age with a diagnosis of acute bronchitis who were not dispensed an antibiotic prescription. This measure is reported as an inverted rate [1 - (numerator/eligible population)], with a higher rate indicating appropriate treatment of adults with acute bronchitis (i.e., the proportion for whom antibiotics were not prescribed).

Use of Imaging Studies for Low Back Pain (LBP)

LBP assesses the percentage of members with a primary diagnosis of low back pain who did not have an imaging study (plain X-ray, MRI, CT scan) within 28 days of the diagnosis. This measure is reported as an inverted rate [1 - (numerator/ eligible population)], with a higher rate indicating an appropriate treatment of low back pain (i.e., the proportion for whom imaging studies did not occur).

<u>Use of Multiple Concurrent Antipsychotics in Children</u> and Adolescents (APC)

APC measures the rate of children and adolescents 1 to 17 years of age who were treated with antipsychotic medications and were on two or more concurrent antipsychotic medications for at least 90 consecutive days during the MY. This measure calculates a total rate as well as three age stratifications:

- ♦ 1–5 years
- 6–11 years

Note: For this measure, a lower rate indicates better performance (i.e., low rates of concurrent antipsychotics indicate better care).

◆ 12–17 years

Use of Opioids at High Dosage (UOD)

The proportion of members 18 years and older who receive prescription opioids for ≥15 days during the MY at a high dosage (average milligram morphine equivalent dose [MME] >120 mg).

Note: A lower rate indicates better performance. In HEDIS 2019, calculating/ reporting changed to permillage (multiplied by 1,000) instead of a percentage.

Use of Opioids from Multiple Providers (UOP)

For members 18 and older, the proportion receiving prescription opioids for \geq 15 days from four or more different prescribers and/or pharmacies during the MY. Three rates are reported:

- Multiple Prescribers
- Multiple Pharmacies
- Multiple Prescribers and Multiple Pharmacies

Note: A lower rate indicates better performance for all three rates. In HEDIS 2019, calculating/ reporting changed to permillage (multiplied by 1,000) instead of a percentage.

Risk of Continued Opioid Use (COU)

COU is the rate of members 18 years of age to 64 who had a new episode of opioid use that put them at risk of continued opioid use. Two rates are reported by length of opioid use:

♦ \geq 15 days/30-day period \Rightarrow \geq 31 days/62-day period

Note: For this measure, a lower rate indicates better performance. Rates for adults ≥ 65 years are Medicare provisions excluded in this report along with the total rate, which includes this age group.

Measures Collected Through CAHPS Health Plan Survey

Flu vaccinations for adults ages 18 to 64 (FVA)

FVA reports the percentage of members 18 to 64 years of age who received a flu vaccination between July 1 of the MY and the date when the CAHPS Health Plan Survey 5.0H Adult Version (CPA) was completed.

Medical Assistance With Smoking and Tobacco Use Cessation (MSC)

This measure's collection methodology arrives at a rolling average that represents the percentage of members 18 years of age and older who were current smokers or tobacco users seen during the MY. MSC assesses the following facets of providing medical assistance with smoking and tobacco use cessation:

- Advising Smokers and Tobacco Users to Quit—Those who received advice to quit
- *Discussing Cessation Medications*—Those for whom cessation medications were recommended or discussed
- *Discussing Cessation Strategies*—Those for whom cessation methods or strategies were provided or discussed

Percentage of Current Smokers is not a HEDIS performance measure, but provides additional information to support analysis of other MSC data. The MCOs started reporting these data in 2015 in CAHPS results; subsequently, the rates have been added to this report.

Access/Availability of Care Measures

The measures in the Access/Availability of Care domain evaluate how members access important and basic services of their MCO. Included are measures of overall access, how many members are actually using basic MCO services, and the use and availability of specific services.

Adults' Access to Preventive/Ambulatory Health Services (AAP)

This measures the percentage of members 20 years and older who had an ambulatory or preventive care visit during the MY to assess whether adult members have access to/receive such services. MCOs report a total rate and three age stratifications:

- ◆ 20-44 years
 ◆ ≥ 65 years
- ◆ 45–64 years

Note: Rates for adults \geq 65 years are Medicare provisions excluded in this report along with the total rate, which includes this age group.

<u>Children and Adolescents' Access to Primary Care</u> <u>Practitioners (CAP)</u>

CAP assesses general access to care for children and adolescents through the percentage of members 12 months to 6 years of age who had a visit with a PCP (e.g., pediatrician, family physician) during the MY, and members 7 to 19 years of age who had a visit with a PCP during the MY or the year prior. MCOs report four separate percentages:

• 12–24 months

- ◆ 7–11 years
- ◆ 25 months 6 years
- 12–19 years

Initiation and Engagement of Alcohol and Other Drug Abuse or Dependence Treatment (IET)

IET assesses the percentage of adolescent and adult members and older who demonstrated a new episode of AOD abuse or dependence and received the following:

- Initiation of AOD Treatment Initial treatment through an inpatient AOD admission, outpatient visit, intensive outpatient encounter or partial hospitalization, telehealth, or medication assisted treatment (MAT) within 14 days of the diagnosis
- Engagement of AOD Treatment Two or more services with an AOD diagnosis within 34 days of the initiation visit in addition to initiating treatment

MCOs report a total rate and two age stratifications for each:

◆ 13–17 years
 ◆ ≥ 18 years

Prenatal and Postpartum Care (PPC)

PPC measures the percentage of live birth deliveries on or between November 6 of the year prior to the MY and November 5 of the MY. For these women, the composite assesses the percentage of deliveries where members received the following PPC facets:

- *Timeliness of Prenatal Care*—Received a prenatal care visit as a member of the MCO in the first trimester *or* within 42 days of MCO enrollment
- *Postpartum Care*—Had a postpartum visit on or between 21 and 56 days after delivery

<u>Use of First-Line Psychosocial Care for Children and</u> <u>Adolescents on Antipsychotics (APP)</u>

APP measures the percentage of children and adolescents 1 to 17 years of age who had a new prescription for an antipsychotic medication and had documentation of psychosocial care as first-line treatment. MCOs report a total rate and three age stratifications:

◆ 1–5 years

♦ 12–17 years

◆ 6–11 years

Utilization and Risk-Adjusted Utilization

This domain consists of utilization measures designed to capture the frequency of certain services provided for MCOs' internal evaluation only; NCQA does not view higher or lower service counts as indicating better or worse performance. **Risk-Adjusted Utilization** measures are for commercial or Medicare lines, and so are not included in this report. Two kinds of measures are included in **Utilization**:

- Measures that express rates of service in per 1,000 member years/months (defined/reported in Appendix A)
- Measures as percentages of members receiving specified services (similar to Effectiveness of Care Domain, defined in this section with data in the Results tables)

Note: The two Medicaid categories (Disabled and Low-Income) for Utilization Measures are reported separately and as a total rate. However, the total rate includes the category of Medicaid and Medicare dual eligibles, and those members are part of dual-eligible special needs plans (D-SNPs) reported separately to TennCare via Qsource's Annual HEDIS D-SNPs Report.

Well-Child Visits in the First 15 Months of Life (W15)

W15 assesses the percentage of members who turned 15 months old during the MY and who had the following number of wellchild visits with a PCP during their first 15 months of life: zero, one, two, three, four, five, or six or more. This measure uses the same structure and calculation guidelines as those in the <u>Effectiveness of Care</u> domain.

Well-Child Visits in the Third, Fourth, Fifth, and Sixth Years of Life (W34)

W34 reports the percentage of members who were 3 to 6 years of age who had one or more well-child visits with a PCP during the MY. This measure uses the same structure and calculation guidelines as those in the <u>Effectiveness of Care</u> domain.

Adolescent Well-Care Visits (AWC)

AWC assesses the percentage of enrolled members 12 to 21 years of age who had at least one comprehensive well-care visit with a PCP or an OB-GYN practitioner during the MY. This measure uses the same structure and calculation guidelines as those in the Effectiveness of Care domain.

Experience of Care

For a plan's results in this domain to be considered reliable, the Medicaid MCO must follow one of the standard CAHPS protocols or an enhanced protocol approved by NCQA. Details regarding this calculation methodology and the questions used in each composite are included in *HEDIS 2019, Volume 3: Specifications for Survey Measures.*

CAHPS Health Plan Survey 5.0H Adult Version (CPA) and 5.0H Child Version (CPC)

The CPA and CPC are tools for measuring consumer healthcare satisfaction with the quality of care and customer service provided by their MCOs. These survey tools include five composites asked of members (CPA) or parents of child members (CPC):

- Getting Needed Care
- Customer Service
- Getting Care Quickly
- Shared Decision Making
- How Well Doctors Communicate

Each composite category represents an overall aspect of plan quality, how well the MCO meets members' expectations.

There are four global rating questions that use a 0–10 scale to assess overall experience:

- Rating of All Health Care
- Rating of Personal Doctor
- Rating of Specialist Seen Most Often
- Rating of Health Plan

For these scaled responses, a zero represents the 'worst possible' and 10 represents the 'best possible' healthcare received in the last six months. Summary rates represent the percentage of members who responded with a 9 or 10. Additional questions use the same calculations. For any given CPA and CPC question used in a composite, the percentage of respondents answering in a certain way is calculated for each MCO. Summary rates represent the percentage of members who responded in the most positive way, as defined by NCQA. The following descriptions provide a brief explanation of the five composite categories.

Getting Needed Care

The Getting Needed Care Composite measures the ease with which members were able to access care, tests, or treatments needed in the last 6 months. The summary rate represents the percentage of members who responded 'Always' or 'Usually' to specified questions.

Getting Care Quickly

The Getting Care Quickly Composite measures the ease with which members were able to access care quickly, including getting appointments as soon as needed, in the last 6 months. The summary rate represents the percentage of members who responded 'Always' or 'Usually' to specified questions.

How Well Doctors Communicate

The How Well Doctors Communicate Composite evaluates provider-patient communications for the last 6 months by asking members how often their personal doctor listens carefully, explains things in a way to easily understand, shows respect for what they have to say and spends enough time with them. The summary rate represents the percentage of members who responded 'Always' or 'Usually' to specified questions.

Customer Service

The Customer Service Composite measures how often members were able to get information and help from an MCO and how well they were treated by the MCO's customer service in the last 6 months. The summary rate represents the percentage of members who responded 'Always' or 'Usually' to specified questions.

Shared Decision Making

The Shared Decision Making Composite measures how often doctors offered choices regarding healthcare, mentioned the good and bad things associated with each treatment option, the extent to which doctors requested input regarding healthcare preferences, and how often doctors involved members in the decision-making process, according to their preference. The summary rate represents the percentage of members who responded 'Yes' to specified questions. Means and variances are not calculated for this composite.

Children With Chronic Conditions (CCC)

The CAHPS Consortium decided in 2002 to integrate a new set of items in the 3.0H version of the CAHPS Health Plan Survey child questionnaires (now 5.0H) to better address the needs of children with chronic conditions, commonly referred to as children with special healthcare needs. CCC is designed for children with a chronic physical, developmental, behavioral or emotional condition and who also require health and related services of a type or amount beyond that generally required by children. Three composites summarize parents' satisfaction with basic components of care essential for successful treatment, management and support of children with chronic conditions:

- Access to Specialized Services
- Family Centered Care: Personal Doctor Who Knows Child
- Coordination of Care for CCC

Summary rates are reported for each composite and are reported individually for two concepts:

- Access to Prescription Medicines
- Family Centered Care: Getting Needed Information

Health Plan Descriptive Information Measures

These measures help describe an MCO's structure, staffing and enrollment—factors that contribute to its ability to provide effective healthcare to Medicaid members.

Enrollment by Product Line (ENP)

ENP reports the total number of members enrolled in the product line, stratified by age and gender (for the MCOs, reported as ENPA [ENP Total] Medicaid). These results are included in <u>Appendix B</u> as population in member months by MCO and Tennessee Grand Region served.

Measures Collected Using Electronic Clinical Data Systems (ECDS)

This domain requires automated and accessible data by the healthcare team at the point of care, data shared between clinicians and health plans to promote quality improvement across the care continuum. To qualify for HEDIS ECDS reporting, the data must use standard layouts, meet the measure specification requirements and the information must be accessible by the care team responsible for the member's healthcare needs.

This domain is not required to be reported by the MCOs, hence, not included in this report.

Statewide Performance

In conjunction with NCQA accreditation, TennCare MCOs are required to submit a full set of audited HEDIS measures to NCQA and TennCare each year. For HEDIS 2019, this included the statewide MCO TennCare*Select* (**TCS**), and three statewide MCOs operating in each respective Grand Region (East, Middle and West): Amerigroup Community Care, Inc., as Amerigroup (AG–AGE, AGM and AGW); BlueCare Tennessee (BC–BCE, BCM and BCW); and UnitedHealthcare Community Plan, Inc., abbreviated as UnitedHealthcare (UHC–UHCE, UHCM and UHCW).

Tables 1a, 1b, 2, and 3 summarize the weighted average TennCare score for each of the selected HEDIS 2018 and HEDIS 2019 measures. Weighted state rates are determined by applying the size of the eligible population within each plan to overall results. Using this methodology, plan-specific findings contribute to the TennCare statewide estimate, proportionate to eligible population size.

In <u>Tables 1a</u>, <u>1b</u>, <u>2</u>, and <u>3</u>, the column titled 'Change 2018 to 2019' indicates whether there was an improvement (**↑**) or a decline (**↓**) in statewide performance for the measure from HEDIS 2018 to HEDIS 2019 when data are available for both years. Cells are shaded gray for those measures that were not calculated or for which data were not reported.

Each year, some measures' technical specifications change. Based on whether the changes are significant or minor, the measures may need to be trended with caution or may not be able to be trended. This version of the 2019 HEDIS-CAHPS Report was prepared prior to NCQA national benchmark readiness (PNB) at TennCare's request for an early review of MCC outcomes; it does not include 2019 National Benchmarks as those data will not have been released before finalizing.

Table 1a. HEDIS 2019 Weighted State Rates: Effectiveness of Care Mea	Table 1a. HEDIS 2019 Weighted State Rates: Effectiveness of Care Measures					
Меление	Weighted State Rate	Change				
Measure	2018 2019	- 2018 to 2019				
Prevention and Screening						
Adult BMI Assessment (ABA)*	90.94% 92.65%	•				
Weight Assessment and Counseling for Nutrition and Physical Activity for Child	Iren/Adolescents (WCC):					
BMI Percentile*: 3-11 years	78.27% 81.12%	†				
12-17 years	74.90% 77.76%	†				
Total	77.21% 79.95%	1				
Counseling for Nutrition: 3-11 years	69.94% 72.69%	1				
12–17 years	63.17% 66.09%	†				
Total	67.77% 70.38%	1				
Counseling for Physical Activity: 3-11 years	60.97% 64.59%	†				
12–17 years	61.89% 66.78%	1				
Total	61.29% 65.35%	1				
Childhood Immunization Status (CIS):						
DTaP/DT	75.28% 76.90%	1				
IPV	90.60% 92.02%	†				
MMR*	87.78% 88.99%	•				
HiB	87.90% 89.03%	1				
НерВ	91.78% 93.21%	1				
VZV*	87.57% 88.99%	1				
PCV	77.49% 79.47%	•				
HepA*	86.84% 88.69%	•				
RV	70.95% 74.85%	•				
Influenza	42.54% 43.12%	•				
Combination 2*	73.13% 74.58%	•				
Combination 3*	70.55% 72.26%	1				
Combination 4*	70.24% 71.89%					

Measure	Weighted	Weighted State Rate	
Measure	2018	2019	2018 to 2019
Combination 5*	59.11%	62.95%	1
Combination 6*	37.63%	37.93%	1
Combination 7*	58.91%	62.78%	1
Combination 8*	37.54%	37.83%	1
Combination 9*	33.04%	34.43%	1
Combination 10*	32.94%	34.37%	1
Immunizations for Adolescents (IMA):			
Meningococcal	71.28%	76.01%	1
Tdap/Td	84.08%	85.99%	1
HPV	24.64%	30.25%	1
Combination 1	70.63%	75.12%	†
Combination 2	23.22%	29.05%	
Lead Screening in Children (LSC)	75.08%	76.63%	+
Breast Cancer Screening (BCS)*	53.81%	49.90%	÷
Cervical Cancer Screening (CCS)	62.15%	62.53%	
Chlamydia Screening in Women (CHL):			
16-20 years	50.43%	52.66%	1
21-24 years	57.70%	61.10%	•
Total	53.41%	56.00%	+
Respiratory Conditions	<u>.</u>	-	
Appropriate Testing for Children With Pharyngitis (CWP)	84.63%	87.52%	1
Use of Spirometry Testing in the Assessment and Diagnosis of COPD (SPR)*	32.73%	30.07%	+
Pharmacotherapy Management of COPD Exacerbation (PCE):			
Systemic corticosteroid	54.66%	55.52%	1
Bronchodilator	77.78%	74.48%	ŧ

	Weighted	State Rate	Change
Measure	2018	2019	2018 to 2019
Medication Management for People With Asthma (MMA)*:			
Medication Compliance 50%: 5-11 years	53.10%	52.98%	ŧ
12-18 years	54.69%	50.82%	÷
19-50 years	58.48%	57.85%	+
51-64 years	72.91%	70.06%	ŧ
Total	55.29%	53.96%	+
Medication Compliance 75%: 5-11 years	26.88%	26.48%	ŧ
12-18 years	29.57%	25.33%	+
19-50 years	37.40%	33.28%	ŧ
51-64 years	52.18%	46.95%	+
Total	30.61%	28.30%	
Asthma Medical Ratio (AMR)*:		·	-
5-11 years	79.23%	80.83%	
12-18 years	72.13%	72.05%	+
19-50 years	49.23%	48.65%	ŧ
51-64 years	47.46%	48.10%	
Total	68.57%	68.66%	1
Cardiovascular Conditions		·	-
Controlling High Blood Pressure (CBP)**	57.18%	64.33%	1
Persistence of Beta-Blocker Treatment After a Heart Attack (PBH)*	75.12%	70.74%	Ŧ
Statin Therapy for Patients with Cardiovascular disease (SPC)*:			
Received Statin Therapy: Males 21-75 years	74.20%	72.64%	÷
Females 40 -75 years	68.35%	69.29%	
Total	71.30%	70.96%	Ŧ
Statin Adherence 80%: Males 21-75 years	57.19%	54.12%	+
Females 40 -75 years	53.32%	50.06%	
Total	55.35%	52.13%	•

Table 1a. HEDIS 2019 Weighted State Rates: Effectiveness of Care Measures			
Меление	Weighted	State Rate	Change
Measure	2018	2019	2018 to 2019
Diabetes			
Comprehensive Diabetes Care (CDC)*:			
HbA1c Testing	85.39%	84.69%	ŧ
HbA1c Control (<7.0%)	39.43%	38.26%	ŧ
HbA1c Control (<8.0%)	53.10%	51.09%	÷
Retinal Eye Exam Performed	48.25%	50.04%	•
Medical Attention for Nephropathy	90.11%	89.32%	
Blood Pressure Control (<140/90 mm Hg)	62.39%	63.21%	•
Statin Therapy for Patients with Diabetes (SPD)*:			
Received Statin Therapy: 40 -75 years	55.82%	55.61%	÷
Statin Adherence 80%: 40 -75 years	49.92%	49.95%	
Musculoskeletal Conditions			
Disease-Modifying Anti-Rheumatic Drug Therapy for Rheumatoid Arthritis (ART)*	64.01%	63.11%	ŧ
Behavioral Health	-		
Antidepressant Medication Management (AMM):			
Effective Acute Phase Treatment	47.07%	45.65%	ŧ
Effective Continuation Phase Treatment	30.60%	30.42%	+
Follow-Up Care for Children Prescribed ADHD Medication (ADD):			
Initiation Phase	45.98%	45.02%	+
Continuation and Maintenance Phase	57.89%	58.34%	1
Follow-Up After Hospitalization for Mental Illness (FUH)***:			
7-Day Follow-Up : 6-17 years		48.68%	
18-64 years		32.32%	
30-Day Follow-Up: 6-17 years		69.98%	
18-64 years		53.66%	

Table 1a. HEDIS 2019 Weighted State Rates: Effectiveness of Care Measures			
Measure	Weighted	State Rate	Change 2018 to 2019
Measure	2018	2019	
Follow-Up After Emergency Department Visit for Mental Illness (FUM)**:	·	·	
7-Day Follow-Up : 6-17 years		44.19%	
18-64 years		28.57%	
30-Day Follow-Up: 6-17 years		64.59%	
18-64 years		43.49%	
Follow-Up After Emergency Department Visit for Alcohol and Other Drug Dependence (FUA):			
7-Day Follow-Up : 13-17 years	3.96%	3.90%	ŧ
18 years and older	4.12%	4.58%	1
Total	4.11%	4.53%	•
30-Day Follow-Up: 13-17 years	7.26%	6.03%	₽
18 years and older	6.22%	7.31%	
Total	6.29%	7.23%	•
Diabetes Screening for People With Schizophrenia or Bipolar Disorder Who Are Using Antipsychotic Medications (SSD)*	83.47%	83.93%	•
Diabetes Monitoring for People With Diabetes and Schizophrenia (SMD)*	71.86%	73.41%	
Cardiovascular Monitoring for People With Cardiovascular Disease and Schizophrenia (SMC)*	79.06%	78.89%	ŧ
Adherence to Antipsychotic Medications for Individuals With Schizophrenia (SAA)*	59.56%	56.67%	Ŧ
Metabolic Monitoring for Children and Adolescents on Antipsychotics (APM)*:			
1-5 Years	16.25%	22.12%	
6-11 Years	26.29%	29.69%	
12-17 Years	37.25%	42.16%	
Total	33.26%	37.72%	+
Medication Management			
Annual Monitoring for Patients on Persistent Medications (MPM):			
ACE Inhibitors or ARBs	91.31%	91.98%	1
Diuretics	91.87%	92.48%	1
Total [†]	91.55%	92.19%	

Table 1a. HEDIS 2019 Weighted State Rates: Effectiveness of Care Measures			
Measure	Weighted State Rate		Change 2018 to
Medsure	2018	2019	2018 10 2019
Overuse/Appropriateness			
Appropriate Treatment for Children With Upper Respiratory Infection (URI)	85.05%	87.51%	†
Avoidance of Antibiotic Treatment in Adults With Acute Bronchitis (AAB)*	33.18%	38.04%	1
Use of Imaging Studies for Low Back Pain (LBP)	65.88%	65.44%	+
Measures Collected Though CAHPS			
Flu vaccinations for adults ages 18 to 64 (FVA)	41.75%	43.22%	1
Medical Assistance With Smoking and Tobacco Use Cessation (MSC):			
Advising Smokers and Tobacco Users to Quit	78.72%	79.56%	1
Discussing Cessation Medications	47.14%	49.82%	
Discussing Cessation Strategies	40.82%	43.78%	
Supplemental Data - % Current Smokers ⁺	36.73%	35.60%	ŧ

* NCQA indicated trending with caution due to changes in measure specifications in 2019.

** NCQA indicated a break in trending to prior years due to significant changes in measure specifications in 2019

*** Since age stratification was added to this measure in 2019, trending with prior years is not possible.

† For this measure, the rate is not intended to indicate good or poor performance, but for informative purposes to monitor the population of current smokers.

For the Effectiveness of Care Measures presented in **Table 1b**, a lower rate is an indication of better performance (**↑**). A decrease in rates from the prior year also indicates improvement.

Table 1b. HEDIS 2019 Weighted State Rates: Measures Where Lower Rates Indicate Better Performance					
	Weighted S	Weighted State Rate			
Measure		2019	2018 to 2019		
Diabetes	-		-		
Comprehensive Diabetes Care (CDC):					
HbA1c Poor Control (>9.0%)	37.12%	39.49%	+		
Overuse/Appropriateness					
Non-Recommended Cervical Cancer Screening in Adolescent Females (NCS)	2.84%	1.84%	1		

Table 1b. HEDIS 2019 Weighted State Rates: Measures Where Lower Rates Indicate Better Performance					
Manager	Weighted State Rate		Change		
Measure	2018	2019	2018 to 2019		
Use of Multiple Concurrent Antipsychotics in Children and Adolescents (APC)*:					
1-5 Years	1.11%	0.00%			
6-11 Years	1.55%	1.84%	ŧ		
12-17 Years	2.69%	3.06%	ŧ		
Total	2.29%	2.61%	Ŧ		
Use of Opioids at High Dosage (UOD) ⁺⁺		3.05%			
Use of Opioids From Multiple Providers (UOP) ⁺⁺ :					
Multiple Prescribers		23.67%			
Multiple Pharmacies		4.61%			
Multiple Prescribers and Pharmacies		1.95%			
Risk of Continued Opioid Use (COU) [*] :					
≥15 days/30-day period		4.04%			
≥ 31 days/62-day period		2.37%			

* NCQA indicated trending with caution due to changes in measure specifications in 2019.

tt NCQA indicated a break in trending due to the measure results' being revised to display as a percentage in 2019.

‡ First year measure in 2019

Table 2 summarizes results for the Access/Availability Domain of Care.

Table 2. HEDIS 2019 Weighted State Rates: Access/Availability of Care Measures			
Марациа	Weighted State Rate		Change
Measure	2018	2019	2018 to 2019
Adults' Access to Preventive/Ambulatory Health Services (AAP)*:			
20-44 years	75.88%	80.35%	1
45-64 years	86.08%	85.63%	ŧ

Table 2. HEDIS 2019 Weighted State Rates: Access/Availability of Care Measur	es		
	Weighted S	State Rate	Change
Measure	2018	2019	2018 to 2019
Children and Adolescents' Access to Primary Care Practitioners (CAP):	· · · · · · · · · · · · · · · · · · ·		
12-24 months	95.44%	95.43%	I
25 months-6 years	86.73%	89.55%	1
7–11 years	91.21%	94.07%	1
12-19 years	88.07%	91.64%	1
Initiation and Engagement of Alcohol and Other Drug (AOD) Dependence Treatment (IE	ET):		
IET: Initiation of AOD Treatment:			
13-17 years: Alcohol	46.02%	35.74%	÷
Opioid	56.94%	50.00%	÷
Other drug	45.24%	46.31%	1
Total	44.04%	44.26%	1
18+ Years: Alcohol	45.34%	45.25%	Ŧ
Opioid	46.24%	46.29%	1
Other drug	42.81%	42.83%	1
Total	41.68%	42.50%	1
Initiation Total: Alcohol	45.36%	44.93%	÷
Opioid	46.32%	46.31%	ŧ
Other drug	43.04%	43.12%	1
Total	41.82%	42.59%	1
IET: Engagement of AOD Treatment:			
13-17 years: Alcohol	20.76%	13.75%	÷
Opioid	29.17%	20.37%	÷
Other drug	22.51%	24.32%	
Total	21.69%	22.75%	1

Table 2. HEDIS 2019 Weighted State Rates: Access/Availability of Care Measures			
	Weighted S	State Rate	Change
Measure	2018	2019	2018 to 2019
18+ Years: Alcohol	11.14%	10.84%	ŧ
Opioid	18.05%	19.01%	1
Other drug	11.95%	11.79%	ŧ
Total	12.90%	13.22%	1
Engagement Total: Alcohol	11.45%	10.94%	ŧ
Opioid	18.12%	19.02%	1
Other drug	12.95%	12.83%	ŧ
Total	13.42%	13.72%	1
Prenatal and Postpartum Care (PPC):	-		
Timeliness of Prenatal Care	79.21%	83.05%	1
Postpartum Care	60.31%	61.54%	1
Use of First-Line Psychosocial Care for Children and Adolescents on Antipsychotics (APP):	-		
1-5 Years	33.33%	32.76%	+
6-11 Years	53.49%	57.32%	1
12-17 Years	50.11%	53.52%	1
Total	50.88%	54.45%	1

* NCQA indicated trending with caution due to changes in measure specifications in 2019.

Table 3 summarizes results for the Utilization measures included in the Utilization and Risk-Adjusted Utilization Domain of Care.

Table 3. HEDIS 2019 Weighted State Rates: Utilization Measures			
Measure	Weighted S	tate Rate	Change 2018 to
	2018	2019	2018 10
Well-Child Visits in the First 15 Months of Life (W15): 6 or More Visits	66.86%	68.39%	1
Well-Child Visits in the Third, Fourth, Fifth, and Sixth Years of Life (W34)	72.61%	73.60%	1
Adolescent Well-Care Visits (AWC)	53.14%	57.29%	1

Individual Plan Performance—HEDIS Measures

This section is intended to provide an overview of individual plan performance using appropriate and available comparison data. Qsource uses these data to determine overall TennCare plan performance in a distribution of statistical values that represent the lowest to highest percentiles achieved. For example, the 50th percentile represents the point at which half of the reported rates are below and half of the reported rates are above that value. Tables 5a, 5b, 6, and 7 display the plan-specific performance rates for each measure selected from the Effectiveness of Care, Access/Availability of Care, and Utilization and Risk-Adjusted Utilization domains. **Table 4** provides additional related comments. While Medical Assistance With Smoking and Tobacco Use Cessation is an Effectiveness of Care measure, results are reported through the CPA, as noted in <u>Tables 1a</u> and <u>5a</u>.

able 4. HEDIS 2019 Ra	ating Color and Measure Designations	
Color Designation	National Percentile MCO Achieved	Additional Comments
	No Rating Available	Benchmarking data not available
Measure Designation	D	efinition
R	Reportable, a reportable rate was submitted fo	r the measure.
NA	Not Applicable, there was a small denominator denominator was too small (<30) to report a v	, i.e., the MCO followed the specifications, but the align rate, hence results are not presented.
NB	No Benefit, the MCO did not offer the health be chemical dependency).	enefit required by the measure (e.g., mental health,
NR	Not Reported, the MCO chose not to report the	e measure.
NQ	Not Required, the MCO was not required to rep	port the measure.
BR	Biased Rate, the calculated rate was materially	v biased.
UN	Un-Audited, the MCO chose to report a measur to only a limited set of measures.	re that is not required to be audited. This result applies

Table 5a. HEDIS 2019 Plan-Specific Ra	Table 5a. HEDIS 2019 Plan-Specific Rates: Effectiveness of Care Measures												
Measure	AGE	AGM	AGW	BCE	ВСМ	BCW	TCS	UHCE	UHCM	UHCW			
Prevention and Screening		<u>^</u>		2	·		2		·	<u>^</u>			
Adult BMI Assessment (ABA)*	93.19%	96.11%	95.38%	93.20%	91.28%	90.57%	83.62%	92.70%	91.97%	90.75%			
Weight Assessment and Counseling for Nu	trition an	d Physic	al Activi	ty for Ch	ildren/A	dolescen	ts (WCC):					
BMI Percentile*: 3-11 years	80.92%	81.23%	82.73%	81.11%	80.57%	84.84%	85.59%	77.46%	77.92%	82.54%			
12-17 years	68.46%	74.58%	85.71%	87.02%	74.32%	80.89%	79.89%	71.43%	72.97%	82.81%			
Total	76.40%	79.32%	83.70%	83.04%	78.23%	83.29%	83.13%	75.26%	76.32%	82.63%			
Counseling for Nutrition: 3-11 years	70.61%	74.74%	75.54%	75.19%	67.61%	72.13%	65.50%	71.31%	73.59%	76.59%			
12-17 years	57.05%	66.10%	71.43%	77.10%	64.86%	65.61%	65.52%	57.14%	63.96%	69.53%			
Total	65.69%	72.26%	74.21%	75.81%	66.58%	69.58%	65.51%	66.15%	70.47%	74.21%			
Counseling for Physical Activity: 3-11 years	60.69%	67.58%	67.27%	66.67%	63.56%	64.75%	55.46%	62.30%	64.94%	66.67%			
12-17 years	52.35%	66.95%	71.43%	75.57%	70.95%	68.15%	62.07%	59.29%	70.27%	64.06%			
Total	57.66%	67.40%	68.61%	69.58%	66.33%	66.08%	58.31%	61.20%	66.67%	65.79%			
Childhood Immunization Status (CIS):													
DTaP/DT	75.43%	80.78%	68.86%	80.05%	75.43%	74.94%	72.99%	77.13%	81.27%	72.99%			
IPV	91.24%	93.92%	88.32%	92.70%	90.27%	90.02%	87.83%	92.94%	95.62%	91.73%			
MMR*	88.56%	89.54%	88.32%	89.05%	85.89%	88.08%	86.62%	89.78%	91.73%	89.78%			
HiB	88.32%	91.73%	82.48%	90.51%	85.89%	88.56%	85.16%	90.02%	93.19%	87.59%			
НерВ	93.92%	93.67%	92.94%	94.65%	88.81%	93.19%	88.56%	94.65%	94.89%	92.94%			
VZV*	89.05%	91.48%	86.37%	89.05%	86.62%	87.59%	85.64%	89.29%	92.21%	88.08%			
PCV	76.64%	81.75%	72.26%	82.73%	79.32%	76.89%	72.99%	80.29%	85.64%	74.94%			
НерА*	87.35%	90.75%	86.37%	89.05%	85.64%	86.62%	86.86%	88.08%	92.70%	89.54%			
RV	72.75%	80.54%	71.05%	80.05%	77.13%	68.86%	51.09%	74.94%	79.56%	69.10%			
Flu	45.99%	54.26%	30.17%	40.39%	47.20%	28.95%	45.01%	44.28%	53.04%	34.31%			
Combination 2*	74.45%	76.89%	67.64%	77.86%	71.78%	73.24%	71.29%	75.67%	79.32%	69.83%			
Combination 3*	71.78%	74.45%	64.48%	75.91%	69.59%	71.05%	67.15%	73.97%	77.62%	66.91%			
Combination 4*	71.53%	74.21%	63.75%	75.18%	69.34%	71.05%	67.15%	73.48%	77.37%	66.42%			
Combination 5*	62.53%	66.91%	55.72%	70.07%	62.53%	58.39%	42.82%	64.23%	68.37%	55.96%			

Table 5a. HEDIS 2019 Plan-Specific Ra	Table 5a. HEDIS 2019 Plan-Specific Rates: Effectiveness of Care Measures												
Measure	AGE	AGM	AGW	BCE	ВСМ	BCW	TCS	UHCE	UHCM	UHCW			
Combination 6*	41.12%	47.45%	24.09%	36.98%	40.15%	26.28%	40.15%	39.42%	46.72%	29.68%			
Combination 7*	62.29%	66.91%	54.99%	69.83%	62.29%	58.39%	42.82%	64.23%	68.13%	55.96%			
Combination 8*	41.12%	47.45%	24.09%	36.74%	39.90%	26.28%	40.15%	39.42%	46.47%	29.68%			
Combination 9*	35.77%	44.77%	21.90%	35.04%	37.71%	22.38%	25.30%	35.28%	43.31%	27.01%			
Combination 10*	35.77%	44.77%	21.90%	35.04%	37.47%	22.38%	25.30%	35.28%	43.07%	27.01%			
Immunization for Adolescents (IMA):													
Meningococcal	76.16%	78.35%	74.45%	76.64%	81.27%	74.94%	68.61%	73.24%	76.89%	74.21%			
Tdap/Td	84.91%	87.59%	84.91%	85.89%	88.81%	87.83%	77.86%	86.13%	87.35%	84.18%			
HPV	26.28%	35.04%	28.71%	31.63%	37.71%	25.79%	27.01%	26.76%	33.09%	24.57%			
Combination 1	75.43%	76.89%	72.99%	75.43%	80.29%	74.45%	67.88%	73.24%	75.91%	73.48%			
Combination 2	26.03%	33.09%	27.74%	30.66%	35.28%	25.06%	26.03%	25.55%	31.39%	24.57%			
Lead Screening in Children (LSC)	76.89%	81.75%	68.61%	75.91%	78.10%	68.61%	75.43%	76.89%	84.43%	72.75%			
Breast Cancer Screening (BCS)*	41.11%	51.04%	47.84%	61.79%	52.65%	62.47%	58.77%	48.71%	41.58%	43.13%			
Cervical Cancer Screening (CCS)	56.45%	61.31%	62.53%	71.04%	66.84%	70.90%	47.93%	56.33%	60.42%	53.42%			
Chlamydia Screening in Women (CHL):				-			-	-					
16-20 years	47.71%	52.11%	55.36%	53.24%	55.55%	52.64%	58.23%	47.81%	53.31%	51.93%			
21-24 years	60.59%	61.24%	63.95%	61.08%	64.36%	63.43%	51.35%	54.74%	58.78%	60.65%			
Total	53.19%	55.56%	59.62%	56.56%	59.59%	57.04%	57.96%	50.27%	55.48%	55.36%			
Respiratory Conditions	-	-	-	_	-		_	_	-				
Appropriate Testing for Children with Pharyngitis (CWP)	83.42%	91.00%	87.93%	85.02%	87.72%	88.67%	84.04%	85.21%	91.34%	88.00%			
Use of Spirometry Testing in the Assessment and Diagnosis of COPD (SPR)*	29.16%	29.06%	35.70%	33.00%	26.86%	40.47%	NA	28.67%	23.83%	30.53%			
Pharmacotherapy Management of COPD Ex	acerbati	on (PCE)	:										
Systemic corticosteroid	55.41%	48.56%	63.27%	54.05%	47.02%	49.93%	NA	60.46%	57.24%	59.21%			
Bronchodilator	76.91%	74.64%	79.64%	69.55%	68.91%	70.76%	NA	78.62%	75.09%	74.71%			

Table 5a. HEDIS 2019 Plan-Specific Ra	tes: Effe	ectivene	ss of Ca	ire Meas	sures					
Measure	AGE	AGM	AGW	BCE	BCM	BCW	TCS	UHCE	UHCM	UHCW
Medication Management for People With A	sthma (M	IMA)*:								
Medication Compliance 50%: 5–11 years	56.52%	56.81%	41.63%	58.58%	46.85%	45.72%	61.40%	59.21%	52.58%	46.21%
12-18 years	54.01%	50.87%	41.18%	56.38%	47.78%	45.31%	50.45%	53.24%	50.79%	49.55%
19-50 years	62.30%	63.07%	46.78%	64.61%	55.16%	51.67%	61.25%	63.01%	58.22%	45.02%
51-64 years	74.00%	66.67%	68.09%	71.93%	61.36%	75.00%	NA	79.31%	69.32%	58.62%
Total	57.52%	57.12%	43.78%	59.27%	49.03%	48.05%	56.03%	59.42%	54.32%	47.46%
Medication Compliance 75%: 5–11 years	29.71%	28.06%	15.97%	30.65%	22.13%	20.95%	33.42%	34.21%	26.36%	19.41%
12-18 years	27.98%	28.93%	15.44%	29.59%	24.44%	17.14%	27.58%	26.15%	25.39%	23.12%
19-50 years	38.52%	41.51%	24.89%	37.53%	28.70%	22.80%	38.75%	37.20%	36.29%	21.77%
51-64 years	46.00%	46.30%	36.17%	49.12%	34.09%	42.86%	NA	62.07%	52.27%	37.93%
Total	31.50%	32.15%	18.65%	32.01%	24.40%	21.09%	31.03%	33.99%	29.82%	21.86%
Asthma Medical Ratio (AMR)*:										
5-11 years	82.56%	81.05%	72.15%	85.08%	79.12%	81.55%	84.86%	82.24%	78.87%	78.24%
12-18 years	70.81%	71.33%	66.56%	77.59%	72.19%	70.49%	78.81%	68.26%	68.71%	69.67%
19-50 years	52.77%	53.15%	47.98%	50.86%	35.67%	43.79%	65.98%	53.40%	47.46%	43.08%
51-64 years	48.10%	43.43%	53.03%	40.23%	37.66%	44.71%	NA	48.57%	64.71%	46.67%
Total	70.00%	68.79%	63.64%	73.48%	65.46%	66.78%	80.08%	67.87%	66.60%	64.42%
Cardiovascular Conditions	-		-	_	-	-	_		-	-
Controlling High Blood Pressure (CBP)**	57.42%	55.47%	61.80%	70.56%	65.69%	63.99%	64.72%	71.05%	64.48%	59.12%
Persistence of Beta-Blocker Treatment after a Heart Attack (PBH)*	74.19%	72.41%	53.33%	77.27%	62.22%	67.35%	NA	74.81%	68.24%	71.76%
Statin Therapy for Patients with Cardiovas	cular dise	ease (SP	C)*:							
Received Statin Therapy: Males 21–75 years	76.18%	72.66%	81.72%	69.26%	68.42%	71.51%	NA	73.49%	70.54%	73.68%
Females 40–75 years	72.52%	70.89%	78.97%	65.14%	66.67%	62.37%	NA	72.31%	69.23%	70.68%
Total	74.69%	71.81%	80.36%	67.03%	67.55%	66.24%	NA	72.93%	69.86%	72.15%
Statin Adherence 80%: Males 21-75 years	52.58%	53.05%	42.11%	57.89%	51.13%	47.13%	NA	59.38%	57.49%	52.12%
Females 40–75 years	38.42%	44.29%	34.11%	51.24%	33.64%	46.77%	NA	59.74%	59.26%	53.19%
Total	46.99%	48.90%	38.24%	54.40%	42.53%	46.94%	NA	59.54%	58.40%	52.65%

Comprehensive Diabetes Care (CDC)*: Solution	Table 5a. HEDIS 2019 Plan-Specific Ra	tes: Effe	ectivene	ess of Ca	re Mea	sures					
Comprehensive Diabetes Care (CDC)*: Solution	Measure	AGE	AGM	AGW	BCE	BCM	BCW	TCS	UHCE	UHCM	UHCW
HbAir Testing 85.41% 84.69% 85.95% 84.12% 83.19% 87.44% 83.24% 84.91% 84.42% 82.96% HbAir Control (<7.0%) 35.68% 35.19% 34.79% 41.12% 35.77% 41.12% 46.36% 38.28% 41.37% 36.20% HbAir Control (<8.0%) 46.81% 48.03% 43.24% 54.50% 51.47% 51.88% 53.13% 53.87% 53.02% 49.47% Retinal Eye Exam Performed 36.93% 40.17% 41.89% 55.22% 47.83% 60.36% 66.19% 52.88% 51.13% 50.30% Blood Pressure Control (<140/90 mm Hg) 59.57% 63.76% 60.41% 64.65% 63.95% 62.48% 69.89% 66.03% 57.99% 54.79% Statin Therapy for Patients with Diabetes (SPD): Exectived Statin Therapy: 40 -75 years 57.60% 57.99% 59.57% 51.71% 50.64% 57.70% 58.82% 58.05% 54.29% 54.07% Statin Adherence 80%: 40 -75 years 57.60% 54.29% 62.60% 64.35% 51.95% Ma 69.11% 63.40% 51.75% 43.11% <t< th=""><th>Diabetes</th><th></th><th></th><th></th><th></th><th></th><th></th><th></th><th></th><th></th><th></th></t<>	Diabetes										
HbA1c Control (<7.0%)	Comprehensive Diabetes Care (CDC)*:										
HbAlc Control (<8.0%)	HbA1c Testing	85.41%	84.69%	85.95%	84.12%	83.19%	87.44%	83.24%	84.91%	84.42%	82.96%
Retinal Eye Exam Performed 36.93% 40.17% 41.89% 55.32% 47.83% 60.36% 66.19% 52.88% 51.13% 50.30% Medical Attention for Nephropathy 88.45% 89.33% 90.68% 89.03% 87.69% 91.52% 82.67% 90.31% 87.94% 89.11% Blood Pressure Control (<140/90 mm Hg)	HbA1c Control (<7.0%)	35.68%	35.19%	34.79%	41.12%	35.77%	41.12%	46.36%	38.28%	41.37%	36.20%
Medical Attention for Nephropathy88.45%89.33%90.68%89.03%87.69%91.52%82.67%90.31%87.94%89.11%Blood Pressure Control (<140/90 mm Hg)	HbA1c Control (<8.0%)	46.81%	48.03%	43.24%	54.50%	51.47%	51.88%	53.13%	53.87%	53.02%	49.47%
Blood Pressure Control (<140/90 mm Hg)59.57%63.76%60.41%64.65%63.95%62.48%69.89%66.63%67.59%54.79%Statin Therapy for Patients with Diabetes (>PD'):Received Statin Therapy: 40 -75 years57.60%57.99%59.57%51.71%50.64%57.70%58.82%58.05%54.29%54.07%Statin Adherence 80%: 40 -75 years41.92%45.85%35.02%51.75%43.11%43.28%86.00%60.23%55.86%51.15%Musculoskeletal Conditions55.63%66.29%62.60%64.35%51.05%59.45%NA69.11%63.40%59.18%Behavioral HealthEffective Acute Phase Treatment52.38%49.43%42.55%43.70%38.99%37.97%41.77%53.35%45.20%42.18%Follow-Up Care for Children Prescribed DHDEventVV80.80%60.48%59.69%61.88%44.62%Continuation And Maintenance Phase56.79%46.69%30.36%50.38%43.86%42.20%41.97%52.33%53.96%44.62%Follow-Up After Hospitalization for MentalUV30.36%50.36%59.25%59.26%42.60%39.18%53.07%56.52%43.39%18-64 years27.46%37.50%52.32%52.52%42.60%39.18%53.07%56.52%43.39%100w-Up 6-17 years58.54%58.54%59.65%59.25%57.26%58	Retinal Eye Exam Performed	36.93%	40.17%	41.89%	55.32%	47.83%	60.36%	66.19%	52.88%	51.13%	50.30%
Statin Therapy for Patients with Diabetes (SPD)*: Received Statin Therapy: 40 -75 years 57.60% 57.99% 59.57% 51.71% 50.64% 57.70% 58.82% 58.05% 54.29% 54.07% Statin Adherence 80%: 40 -75 years 41.92% 45.85% 35.02% 51.75% 43.11% 43.28% 86.00% 60.23% 55.86% 51.15% Musculoskeletal Conditions 55.63% 66.29% 62.60% 64.35% 51.05% 59.45% NA 69.11% 63.40% 59.18% Behavioral Health 55.63% 66.29% 62.60% 64.35% 51.05% 59.45% NA 69.11% 63.40% 59.18% Behavioral Health 52.38% 49.43% 42.55% 43.70% 38.99% 37.97% 41.77% 53.35% 45.20% 42.18% Effective Acute Phase Treatment 52.38% 49.43% 27.44% 29.18% 23.33% 22.74% 23.36% 53.35% 45.20% 42.18% Follow-Up Care for Children Prescribed ADHD Medization for Mental Illness 5	Medical Attention for Nephropathy	88.45%	89.33%	90.68%	89.03%	87.69%	91.52%	82.67%	90.31%	87.94%	89.11%
Received Statin Therapy: 40 -75 years 57.00% 57.99% 59.57% 51.71% 50.64% 57.70% 58.82% 58.05% 54.29% 54.07% Statin Adherence 80%: 40 -75 years 41.92% 45.85% 35.02% 51.75% 43.11% 43.28% 86.00% 60.23% 55.86% 51.15% Musculoskeletal Conditions Disease-Modifying Anti-Rheumatic Drug Therapy for Rheumatoid Arthritis (ART)* 55.63% 66.29% 62.60% 64.35% 51.05% 59.45% NA 69.11% 63.40% 59.18% Behavioral Health 52.38% 49.43% 42.55% 43.70% 38.99% 37.97% 41.77% 53.35% 45.20% 42.18% Effective Acute Phase Treatment 52.38% 49.43% 42.55% 43.70% 38.99% 37.97% 41.77% 53.35% 45.20% 42.18% Effective Continuation Phase Treatment 36.58% 34.48% 27.44% 29.18% 23.33% 22.74% 25.30% 37.96% 44.29% Continuation Phase 43.86% 40.72% 30.36% 50.38% 43.86% 42.20% 41.97% 52.33% 53.96% 46.	Blood Pressure Control (<140/90 mm Hg)	59.57%	63.76%	60.41%	64.65%	63.95%	62.48%	69.89%	66.63%	67.59%	54.79%
Statin Adherence 80%: 40 -75 years 41.92% 45.85% 35.02% 51.75% 43.11% 43.28% 86.00% 60.23% 55.86% 51.15% Musculoskeletal Conditions Disease-Modifying Anti-Rheumatic Drug Therapy for Rheumatoid Arthritis (ART)* 55.63% 66.29% 62.60% 64.35% 51.05% 59.45% NA 69.11% 63.40% 59.18% Behavioral Health Effective Acute Phase Treatment 52.38% 49.43% 42.55% 43.70% 38.99% 37.97% 41.77% 53.35% 45.20% 42.18% Effective Acute Phase Treatment 52.38% 49.43% 27.44% 29.18% 23.33% 22.74% 25.30% 37.74% 29.86% 27.37% Follow-Up Care for Children Prescribed ADH Metricitor (AUT)**** Metricitor (AUT)**** 51.05% 52.25% 64.89% 50.69% 64.29% 65.85% 53.96% 44.62% Continuation Phase 43.86% 40.72% 30.36% 52.25% 54.89% 50.95% 64.39% 65.85% 64.29% 65.85% 65.85% 65.85% 65.85% 65.85% 65.85% 65.85% 65.85% 65.85%	Statin Therapy for Patients with Diabetes ((SPD)*:									
Musculoskeletal Conditions Disease-Modifying Anti-Rheumatic Drug Therapy for Rheumatoid Arthritis (ART)* 55.63% 66.29% 62.60% 64.35% 51.05% 59.45% NA 69.11% 63.40% 59.18% Behavioral Health 52.38% 69.43% 42.55% 43.70% 38.99% 37.97% 41.77% 53.35% 45.20% 42.18% Effective Acute Phase Treatment 52.38% 49.43% 42.55% 43.70% 38.99% 37.97% 41.77% 53.35% 45.20% 42.18% Effective Continuation Phase Treatment 36.58% 34.48% 27.44% 29.18% 23.33% 22.74% 25.30% 37.97% 41.97% 52.33% 45.20% 42.18% Follow-Up Care for Children Prescribed ADH Motoretain (AUTIN)* Initiation Phase 43.86% 40.72% 30.36% 50.38% 43.86% 42.20% 41.97% 52.33% 53.96% 64.69% Continuation and Maintenance Phase 56.79% 46.69% 46.97% 57.23% 52.52% 64.89% 59.69% 63.36% 64.29%	Received Statin Therapy: 40 -75 years	57.60%	57.99%	59.57%	51.71%	50.64%	57.70%	58.82%	58.05%	54.29%	54.07%
Disease-Modifying Anti-Rheumatic Drug Therapy for Rheumatoid Arthritis (ART)* 55.63% 66.29% 62.60% 64.35% 51.05% 59.45% NA 69.11% 63.40% 59.18% Behavioral Health Antidepressant Medication Management (AMM): Effective Acute Phase Treatment 52.38% 49.43% 42.55% 43.70% 38.99% 37.97% 41.77% 53.35% 45.20% 42.18% Effective Continuation Phase Treatment 56.78% 44.48% 27.44% 29.18% 23.33% 22.74% 53.35% 45.20% 42.18% Follow-Up Care for Children Prescribed ADH Weti-Tit K Weti-Tit K Weti-Tit K Weti-Tit K S5.35% 44.62% 64.39% 53.56% 43.86% 40.72% 50.38% 43.86% 42.20% 41.97% 52.33% 53.96% 44.62% Continuation Phase 43.86% 40.72% 30.36% 53.58% 52.52% 64.89% 59.69% 64.39% 65.59% 64.39% 64.29% 65.58% Follow-Up After Hospitalization for Mental Illeus Illeu	Statin Adherence 80%: 40 -75 years	41.92%	45.85%	35.02%	51.75%	43.11%	43.28%	86.00%	60.23%	55.86%	51.15%
Therapy for Rheumatoid Arthritis (ART)* 55.63% 66.29% 62.60% 64.35% 51.05% 59.45% NA 69.11% 63.40% 59.18% Behavioral Health Antidepressant Medication Management (AWD): Effective Acute Phase Treatment 52.38% 49.43% 42.55% 43.70% 38.99% 37.97% 41.77% 53.35% 45.20% 42.18% Effective Continuation Phase Treatment 52.38% 49.43% 42.55% 43.70% 38.99% 37.97% 41.77% 53.35% 45.20% 42.18% Follow-Up Care for Children Prescribed ADD-Dettor Vector (ADD) Vector (ADD) Vector (ADD) 57.23% 52.52% 64.89% 59.69% 64.29% 64.69% 64.78% 51.05% 43.66% 42.20% 41.97% 52.33% 53.06% 64.29% Continuation Phase 43.86% 40.72% 30.36% 50.38% 43.86% 42.20% 41.97% 52.33% 53.06% 64.39% Follow-Up Care for Children Prescribed ADD-Vector Vector Vecto	Musculoskeletal Conditions										
Antidepressant Medication Management (>>>>>>>>>>>>>>>>>>>>>>>>>>>>>>>>>>>>	Disease-Modifying Anti-Rheumatic Drug Therapy for Rheumatoid Arthritis (ART)*	55.63%	66.29%	62.60%	64.35%	51.05%	59.45%	NA	69.11%	63.40%	59.18%
Effective Acute Phase Treatment52.38%49.43%42.55%43.70%38.99%37.97%41.77%53.35%45.20%42.18%Effective Continuation Phase Treatment36.58%34.48%27.44%29.18%23.33%22.74%25.30%37.74%29.86%27.37%Follow-Up Care for Children Prescribed ADHD Medication Phase43.86%40.72%30.36%50.38%43.86%42.20%41.97%52.33%53.96%44.62%Continuation and Maintenance Phase56.79%46.69%46.97%57.23%52.52%64.89%59.69%67.38%64.29%65.85%Follow-Up After Hospitalization for Mental Illness (FUH)***77.93%59.56%59.52%42.60%39.18%53.07%56.52%43.39%18-64 years58.74%58.23%37.37%84.81%79.37%68.59%58.58%75.88%77.93%63.64%30-Day Follow-Up: 6-17 years59.51%79.32%57.37%84.81%79.37%68.59%58.58%75.88%77.93%63.64%30-Day Follow-Up: 6-17 years79.51%79.32%57.37%84.81%79.37%68.59%58.58%75.88%77.93%63.64%30-Day Follow-Up: 6-17 years48.75%59.06%45.06%55.92%57.84%51.35%65.69%53.07%57.52%45.96%30-Day Follow-Up: 6-17 years59.51%79.51%79.32%57.37%84.81%79.37%68.59%58.58%75.88%75.92%45.96%Follow-U	Behavioral Health										
Effective Continuation Phase Treatment 36.58% 34.48% 27.44% 29.18% 23.33% 22.74% 25.30% 37.74% 29.86% 27.37% Follow-Up Care for Children Prescribed AD	Antidepressant Medication Management (A	MM):									
Follow-Up Care for Children Prescribed AD-Verticity (ADV) Initiation Phase 43.86% 40.72% 30.36% 50.38% 43.86% 42.20% 41.97% 52.33% 53.96% 44.62% Continuation and Maintenance Phase 56.79% 46.69% 46.97% 57.23% 52.52% 64.89% 59.69% 67.38% 64.29% 65.85% Follow-Up After Hospitalization for Mental Urress (FUF)*** 7-Day Follow-Up: 6-17 years 58.54% 58.23% 35.06% 62.22% 59.52% 42.60% 39.18% 53.07% 56.52% 43.39% 18-64 years 27.46% 37.50% 24.78% 32.31% 38.31% 31.66% 39.46% 30.36% 63.64% 30-Day Follow-Up: 6-17 years 79.51% 79.32% 57.37% 84.81% 79.37% 68.59% 58.58% 75.88% 77.93% 63.64% 30-Day Follow-Up: 6-17 years 48.75% 59.06% 45.06% 55.92% 57.84% 51.35% 53.07% 57.52% 45.96% 18-64 years 48.75% 59.06% 45.06% 55.92% 57.84% 51.35% 53.07%	Effective Acute Phase Treatment	52.38%	49.43%	42.55%	43.70%	38.99%	37.97%	41.77%	53.35%	45.20%	42.18%
Initiation Phase43.86%40.72%30.36%50.38%43.86%42.20%41.97%52.33%53.96%44.62%Continuation and Maintenance Phase56.79%46.69%46.97%57.23%52.52%64.89%59.69%67.38%64.29%65.85%Follow-Up After Hospitalization for Mental IIness (FUH)***7-Day Follow-Up: 6-17 years58.54%58.23%35.06%62.22%59.52%42.60%39.18%53.07%56.52%43.39%18-64 years27.46%37.50%24.78%32.31%38.31%31.66%39.46%30.36%38.16%24.74%30-Day Follow-Up: 6-17 years79.51%79.32%57.37%84.81%79.37%68.59%58.58%75.88%77.93%63.64%18-64 years48.75%59.06%45.06%55.92%57.84%51.35%65.69%53.07%57.52%45.96%Follow-Up After Emergency Department Visit For Mental IIIness (FUM)**:	Effective Continuation Phase Treatment	36.58%	34.48%	27.44%	29.18%	23.33%	22.74%	25.30%	37.74%	29.86%	27.37%
Continuation and Maintenance Phase 56.79% 46.69% 46.97% 57.23% 52.52% 64.89% 59.69% 67.38% 64.29% 65.85% Follow-Up After Hospitalization for Mental Ulress (UL) 7-Day Follow-Up: 6-17 years 58.54% 58.23% 35.06% 62.22% 59.52% 42.60% 39.18% 53.07% 56.52% 43.39% 18-64 years 27.46% 37.50% 24.78% 32.31% 38.31% 31.66% 39.46% 30.36% 38.16% 24.74% 30-Day Follow-Up: 6-17 years 79.51% 79.32% 57.37% 84.81% 79.37% 68.59% 58.58% 75.88% 77.93% 63.64% 18-64 years 48.75% 59.06% 45.06% 55.92% 57.84% 51.35% 65.69% 53.07% 57.52% 45.96% 18-64 years 48.75% 59.06% 45.06% 55.92% 57.84% 51.35% 65.69% 53.07% 57.52% 45.96% Follow-Up After Emergency Department Vie	Follow-Up Care for Children Prescribed AD	HD Medic	ation (A	DD):	-			-			·
Follow-Up After Hospitalization for Mental Illness (FUH)***: 7-Day Follow-Up: 6-17 years 58.54% 58.23% 35.06% 62.22% 59.52% 42.60% 39.18% 53.07% 56.52% 43.39% 18-64 years 27.46% 37.50% 24.78% 32.31% 38.31% 31.66% 39.46% 30.36% 38.16% 24.74% 30-Day Follow-Up: 6-17 years 79.51% 79.32% 57.37% 84.81% 79.37% 68.59% 58.58% 75.88% 77.93% 63.64% 18-64 years 48.75% 59.06% 45.06% 55.92% 57.84% 51.35% 65.69% 53.07% 57.52% 45.96% Follow-Up After Emergency Department Visit For Mental Illness (FUM)***	Initiation Phase	43.86%	40.72%	30.36%	50.38%	43.86%	42.20%	41.97%	52.33%	53.96%	44.62%
7-Day Follow-Up: 6-17 years 58.54% 58.23% 35.06% 62.22% 59.52% 42.60% 39.18% 53.07% 56.52% 43.39% 18-64 years 27.46% 37.50% 24.78% 32.31% 38.31% 31.66% 39.46% 30.36% 38.16% 24.74% 30-Day Follow-Up: 6-17 years 79.51% 79.32% 57.37% 84.81% 79.37% 68.59% 58.58% 75.88% 77.93% 63.64% 18-64 years 48.75% 59.06% 45.06% 55.92% 57.84% 51.35% 65.69% 53.07% 57.52% 45.96% Follow-Up After Emergency Department Visit for Mental Illness (FUM)**:	Continuation and Maintenance Phase	56.79%	46.69%	46.97%	57.23%	52.52%	64.89%	59.69%	67.38%	64.29%	65.85%
18-64 years 27.46% 37.50% 24.78% 32.31% 38.31% 31.66% 39.46% 30.36% 38.16% 24.74% 30-Day Follow-Up: 6-17 years 79.51% 79.32% 57.37% 84.81% 79.37% 68.59% 58.58% 75.88% 77.93% 63.64% 18-64 years 48.75% 59.06% 45.06% 55.92% 57.84% 51.35% 65.69% 53.07% 57.52% 45.96% Follow-Up After Emergency Department Visit for Mental Illness (FUM)	Follow-Up After Hospitalization for Mental	Illness (FUH)***	:							
30-Day Follow-Up: 6-17 years 79.51% 79.32% 57.37% 84.81% 79.37% 68.59% 58.58% 75.88% 77.93% 63.64% 18-64 years 48.75% 59.06% 45.06% 55.92% 57.84% 51.35% 65.69% 53.07% 57.52% 45.96% Follow-Up After Emergency Department Visit for Mental Illness (FUM)	7-Day Follow-Up: 6-17 years	58.54%	58.23%	35.06%	62.22%	59.52%	42.60%	39.18%	53.07%	56.52%	43.39%
18-64 years 48.75% 59.06% 45.06% 55.92% 57.84% 51.35% 65.69% 53.07% 57.52% 45.96% Follow-Up After Emergency Department Visit for Mental Illness (FUM)**:	18-64 years	27.46%	37.50%	24.78%	32.31%	38.31%	31.66%	39.46%	30.36%	38.16%	24.74%
Follow-Up After Emergency Department Visit for Mental Illness (FUM)**:	30-Day Follow-Up: 6-17 years	79.51%	79.32%	57.37%	84.81%	79.37%	68.59%	58.58%	75.88%	77.93%	63.64%
	18-64 years	48.75%	59.06%	45.06%	55.92%	57.84%	51.35%	65.69%	53.07%	57.52%	45.96%
7-Day Follow-Up: 6-17 years 39.53% 37.50% 35.14% 50.34% 44.39% 50.00% 47.57% 40.31% 43.60% 40.82%	Follow-Up After Emergency Department Visi	t for Men	tal Illnes	s (FUM)*	*						
	7-Day Follow-Up: 6-17 years	39.53%	37.50%	35.14%	50.34%	44.39%	50.00%	47.57%	40.31%	43.60%	40.82%

Table 5a. HEDIS 2019 Plan-Specific Ra	Table 5a. HEDIS 2019 Plan-Specific Rates: Effectiveness of Care Measures												
Measure	AGE	AGM	AGW	BCE	ВСМ	BCW	TCS	UHCE	UHCM	UHCW			
18-64 years	19.81%	32.66%	29.83%	24.24%	36.67%	30.21%	31.33%	21.30%	35.84%	27.31%			
30-Day Follow-Up: 6-17 years	62.79%	52.98%	54.05%	70.07%	65.24%	57.14%	68.80%	64.29%	67.44%	51.02%			
18-64 years	33.87%	46.85%	42.54%	39.18%	49.72%	43.75%	47.33%	40.37%	49.12%	43.37%			
Follow-Up After Emergency Department Vis	sit for Al	cohol and	d Other I	Drug Abu	se or De	pendenc	e (FUA):	-					
7-Day Follow-Up: 13-17 years	2.50%	NA	NA	NA	NA	NA	2.50%	NA	NA	NA			
18 years and older	5.48%	6.29%	6.18%	4.01%	5.70%	4.82%	3.17%	2.28%	4.06%	4.51%			
Total	5.19%	6.61%	5.95%	4.16%	5.42%	4.58%	2.80%	2.19%	3.87%	5.23%			
30-Day Follow-Up: 13-17 years	2.50%	NA	NA	NA	NA	NA	5.00%	NA	NA	NA			
18 years and older	7.40%	9.74%	8.99%	6.81%	9.43%	7.23%	6.35%	4.39%	6.71%	6.94%			
Total	6.91%	9.92%	8.65%	7.15%	8.96%	6.87%	5.59%	4.38%	6.57%	7.52%			
Diabetes Screening for People With Schizophrenia or Bipolar Disorder Who Are Using Antipsychotic Medication (SSD)*	81.88%	86.14%	80.40%	85.82%	83.76%	83.78%	87.25%	84.44%	85.48%	79.95%			
Diabetes Monitoring for People With Diabetes and Schizophrenia (SMD)*	64.46%	76.79%	65.31%	76.20%	70.47%	71.04%	82.86%	76.16%	73.56%	74.22%			
Cardiovascular Monitoring for People With CVD and Schizophrenia (SMC)*	NA	81.08%	NA	76.36%	NA	82.76%	NA	76.27%	77.97%	83.64%			
Adherence to Antipsychotic Medications for Individuals With Schizophrenia (SAA)*	46.94%	62.76%	41.40%	62.80%	57.11%	54.30%	77.31%	58.42%	62.25%	53.38%			
Metabolic Monitoring for Children and Adol	escents	on Antip	sychotics	5 (APM)*	:								
1-5 Years	NA	NA	NA	NA	NA	NA	23.08%	NA	NA	NA			
6-11 Years	30.94%	28.26%	16.76%	31.79%	32.45%	21.39%	34.21%	30.37%	27.94%	24.54%			
12-17 Years	38.32%	40.06%	30.77%	43.85%	37.98%	39.51%	48.08%	37.64%	37.08%	32.33%			
Total	36.25%	35.33%	24.37%	39.05%	35.81%	32.76%	43.68%	35.03%	33.51%	28.89%			
Medication Management													
Annual Monitoring for Patients on Persiste	nt Medica	ations (M	1PM):										
ACE Inhibitors or ARBs	89.69%	89.87%	91.53%	93.50%	90.47%	94.04%	87.50%	93.03%	90.52%	93.12%			
Diuretics	91.04%	90.04%	91.38%	93.50%	91.55%	93.75%	90.84%	93.72%	91.73%	93.21%			
Total [†]	90.23%	89.94%	91.46%	93.50%	90.91%	93.90%	88.82%	93.31%	91.03%	93.16%			

Table 5a. HEDIS 2019 Plan-Specific Rates: Effectiveness of Care Measures												
Measure	AGE	AGM	AGW	BCE	BCM	BCW	TCS	UHCE	UHCM	UHCW		
Overuse/Appropriateness												
Appropriate Treatment for Children with Upper Respiratory Infection (URI)	85.13%	91.48%	85.55%	85.22%	90.55%	83.92%	85.47%	84.09%	90.95%	85.43%		
Avoidance of Antibiotic Treatment in Adults with Acute Bronchitis (AAB)*	35.43%	40.34%	39.94%	37.04%	40.51%	41.37%	43.62%	31.37%	39.19%	39.66%		
Use of Imaging Studies for Low Back Pain (LBP)	66.69%	67.08%	69.97%	64.04%	66.04%	65.91%	66.33%	64.09%	63.41%	63.84%		
Measures Collected Through CAHPS Health	Plan Sur	vey										
Flu vaccinations for adults ages 18 to 64 (FVA)	39.59%	49.50%	36.97%	42.06%	41.62%	44.24%	NA	44.71%	47.23%	44.27%		
Medical Assistance with Smoking and Toba	cco Use (Cessatio	n (MSC):									
Advising Smokers and Tobacco Users to Quit	77.33%	81.68%	77.34%	83.57%	79.49%	78.11%	NA	80.69%	78.2%	82.91%		
Discussing Cessation Medications	49.69%	51.67%	45.68%	50.23%	47.06%	50.3%	NA	56.43%	46.79%	52.72%		
Discussing Cessation Strategies	42.59%	46.27%	39.63%	44.08%	43.71%	45.18%	NA	47.62%	41.38%	47.86%		
Supplemental Data - % Current Smokers ^{\dagger}	42.30%	32.43%	35.04%	41.04%	34.02%	34.44%	17.50%	38.08%	35.97%	34.13%		

* NCQA indicated trending with caution due to changes in measure specifications in 2019.

** NCQA indicated a break in trending to prior years due to significant changes in measure specifications in 2019

*** Since age stratification was added to this measure in 2019, trending with prior years is not possible.

† For this measure, the rate is not intended to indicate good or poor performance, but for informative purposes to monitor the population of current smokers.

Table 5b. HEDIS 2019 Plan-Specific Performance	Rates: E	ffective	ness of (Care Mea	asures V	/here Lo	wer Rat	es Indic	ate Bette	er
Measure	AGE	AGM	AGW	BCE	ВСМ	BCW	TCS	UHCE	UHCM	UHCW
Diabetes	-			-	-	-		-		
Comprehensive Diabetes Care (CDC):										
HbA1c Poor Control (>9.0%)	43.16%	42.13%	47.43%	36.01%	41.42%	38.99%	39.49%	36.44%	37.06%	40.95%
Overuse/Appropriateness										
Non-Recommended Cervical Cancer Screening in Adolescent Females (NCS)	0.63%	1.56%	1.31%	1.39%	1.17%	2.42%	1.20%	3.04%	2.44%	2.60%
Use of Multiple Concurrent Antipsychot	ics in Chi	ldren and	d Adoleso	ents (AP	PC)*:					
1–5 Years	NA	NA	NA	NA	NA	NA	NA	NA	NA	NA
6–11 Years	1.05%	2.40%	0.91%	3.32%	0.00%	0.00%	1.95%	2.89%	2.61%	0.00%
12–17 Years	0.83%	0.96%	1.63%	2.99%	3.54%	3.48%	4.20%	2.58%	1.71%	0.61%
Total	0.88%	1.49%	1.28%	3.08%	2.43%	2.15%	3.49%	2.67%	2.06%	0.37%
Use of Opioids at High Dosage (UOD) ⁺⁺	2.37%	2.07%	1.24%	2.93%	1.95%	1.44%	NA	5.24%	4.28%	1.44%
Use of Opioids From Multiple Providers	(UOP) ^{††} :									
Multiple Prescribers	17.59%	31.53%	17.30%	23.84%	32.69%	18.55%	NA	21.25%	25.12%	17.01%
Multiple Pharmacies	2.32%	5.83%	9.91%	1.89%	5.23%	6.00%	NA	2.55%	5.16%	7.95%
Multiple Prescribers and Pharmacies	1.05%	2.85%	2.46%	0.87%	2.74%	1.55%	NA	1.40%	2.26%	2.95%
Risk of Continued Opioid Use (COU) [‡] :										
≥15 days/30-day period	3.14%	3.61%	2.96%	3.30%	3.45%	3.21%	0.68%	6.10%	5.85%	4.02%
≥ 31 days/62-day period	1.73%	1.92%	1.37%	1.84%	1.84%	1.55%	0.45%	4.37%	3.76%	2.18%

For the Effectiveness of Care Measures presented in **Table 5b**, a lower rate is an indication of better performance.

* NCQA indicated trending with caution due to changes in measure specifications in 2019.

t† In 2019 NCQA indicated break in trending due to measure results being displayed as percentage.

‡ First year measure in 2019

Table 6. HEDIS 2019 Plan-Specific Rates: Access/Availability of Care Measures										
Measure	AGE	AGM	AGW	BCE	BCM	BCW	TCS	UHCE	UHCM	UHCW
Adults' Access to Preventive/Ambulat	ory Healt	h Service	s (AAP)*	:						
20-44 years	77.14%	82.07%	77.75%	83.33%	81.84%	82.64%	66.88%	79.52%	80.87%	76.50%
45-64 years	82.90%	87.96%	84.08%	90.63%	89.54%	90.23%	74.49%	83.15%	82.64%	81.43%
Children and Adolescents' Access to P	rimary Ca	re Practi	tioners (CAP):						
12-24 months	95.97%	95.31%	93.75%	97.37%	96.90%	93.65%	91.66%	95.81%	96.22%	92.81%
25 months-6 years	87.76%	91.17%	84.37%	92.72%	90.34%	86.55%	88.97%	90.53%	91.80%	87.34%
7-11 years	91.12%	95.42%	91.06%	96.00%	94.55%	93.15%	94.20%	94.24%	95.55%	93.33%
12-19 years	89.25%	92.08%	89.22%	93.89%	93.25%	91.77%	90.02%	91.78%	92.75%	89.59%
Initiation and Engagement of Alcohol	and Othe	r Drug (A	OD) Dep	endence	Treatmer	nt (IET):				
IET: Initiation of AOD Treatment:										
13-17 Years: Alcohol	24.44%	NA	NA	36.84%	NA	NA	39.22%	NA	NA	NA
Opioid	NA	NA	NA	NA	NA	NA	NA	NA	NA	NA
Other drug	48.72%	57.76%	45.79%	43.10%	47.97%	49.60%	46.68%	40.13%	48.51%	32.95%
Total	41.05%	52.99%	45.13%	41.29%	45.83%	47.10%	46.50%	37.43%	48.00%	33.67%
18+ Years: Alcohol	44.44%	46.93%	50.69%	43.02%	46.51%	51.33%	42.86%	39.86%	41.44%	48.32%
Opioid	58.97%	56.88%	65.86%	41.85%	53.39%	53.83%	64.91%	35.90%	38.72%	48.60%
Other drug	44.01%	48.69%	47.94%	35.76%	47.69%	45.13%	47.66%	35.66%	44.18%	44.98%
Total	46.76%	48.23%	49.22%	37.54%	46.89%	46.23%	46.96%	35.43%	39.54%	44.56%
Initiation Total: Alcohol	43.38%	46.71%	50.67%	42.80%	46.34%	50.98%	41.48%	39.37%	41.64%	48.09%
Opioid	58.95%	56.89%	65.65%	41.83%	53.23%	53.72%	63.16%	35.98%	38.73%	48.60%
Other drug	44.42%	49.25%	47.77%	36.16%	47.71%	45.48%	47.21%	35.92%	44.44%	44.29%
Total	46.42%	48.42%	49.01%	37.67%	46.84%	46.27%	46.76%	35.49%	39.82%	44.16%
IET: Engagement of AOD Treatmen	t:									
13-17 Years: Alcohol	15.56%	NA	NA	15.79%	NA	NA	13.73%	NA	NA	NA
Opioid	NA	NA	NA	NA	NA	NA	NA	NA	NA	NA
Other drug	29.49%	33.62%	14.95%	30.46%	26.83%	16.80%	25.80%	20.38%	26.87%	5.68%
Total	25.26%	29.85%	14.16%	28.36%	24.31%	15.94%	25.00%	19.30%	25.33%	6.12%

Table 6. HEDIS 2019 Plan-Spec	able 6. HEDIS 2019 Plan-Specific Rates: Access/Availability of Care Measures												
Measure	AGE	AGM	AGW	BCE	ВСМ	BCW	TCS	UHCE	UHCM	UHCW			
18+ Years: Alcohol	11.86%	13.50%	11.40%	10.42%	12.61%	11.30%	11.90%	7.70%	11.08%	9.16%			
Opioid	33.30%	26.62%	26.21%	16.67%	21.01%	22.99%	22.81%	12.22%	13.71%	17.60%			
Other drug	14.16%	16.17%	10.97%	9.93%	14.29%	10.97%	15.53%	8.46%	12.12%	10.10%			
Total	18.69%	17.84%	12.51%	11.92%	15.18%	13.22%	15.47%	9.41%	12.02%	10.87%			
Engagement Total: Alcohol	12.06%	13.45%	11.46%	10.61%	12.77%	11.44%	12.59%	7.76%	11.00%	9.20%			
Opioid	33.23%	26.69%	25.85%	16.66%	20.97%	22.87%	23.68%	12.24%	13.75%	17.60%			
Other drug	15.49%	17.25%	11.28%	11.05%	15.10%	11.43%	20.30%	9.17%	13.01%	9.85%			
Total	19.08%	18.31%	12.60%	12.49%	15.57%	13.36%	19.67%	9.74%	12.47%	10.70%			
Prenatal and Postpartum Care (PR	PC):												
Timeliness of Prenatal Care	83.21%	85.16%	76.40%	90.56%	80.20%	82.13%	76.58%	86.86%	77.86%	81.27%			
Postpartum Care	68.13%	61.56%	53.28%	66.11%	62.84%	59.80%	47.15%	65.69%	61.07%	53.53%			
Use of First-Line Psychosocial Car Antipsychotics (APP):	e for Children	and Ado	lescents	on									
1-5 Years	NA	NA	NA	NA	NA	NA	NA	NA	NA	NA			
6-11 Years	53.52%	51.19%	50.49%	54.76%	59.77%	61.06%	58.48%	59.49%	58.33%	65.06%			

Total	56.74%	49.02%	52.04%	56.66%	57.30%	60.24%	52.73%	58.24%	48.42%	57.59%
12-17 Years	58.27%	48.78%	53.51%	58.60%	57.23%	60.45%	50.81%	58.19%	44.32%	53.33%
0-11 Teals	55.5270	51.1970	50.49%	54.70%	39.7770	01.00%	JO.4070	J9.49%	30.3370	05.00%

* NCQA indicated trending with caution due to changes in measure specifications in 2019.

Table 7 results are for utilization measures that are included in the Utilization and Risk-Adjusted Utilization Domain of Care.

Table 7. HEDIS 2019 Plan-Specific I	Table 7. HEDIS 2019 Plan-Specific Rates: Use of Services Measures												
Measure	AGE	AGM	AGW	BCE	BCM	BCW	TCS	UHCE	UHCM	UHCW			
Well-Child Visits in the First 15 Months	of Life (W15):											
6 or More Visits	72.75%	79.32%	59.61%	72.78%	68.85%	57.07%	52.55%	73.48%	71.53%	56.45%			
Well-Child Visits in the Third, Fourth, Fifth and Sixth Years of Life (W34)	69.10%	76.16%	72.02%	74.58%	71.04%	72.40%	76.82%	74.45%	77.86%	70.07%			
Adolescent Well-Care Visits (AWC)	57.18%	67.64%	60.10%	52.07%	58.39%	46.96%	49.64%	57.07%	63.09%	61.22%			

Individual Plan Performance—CAHPS

Table 8 details the color-coding and the rating scale, as well as any additional comments, used in **Tables 9**, <u>10</u>, and <u>11</u> to indicate the rating achieved. These tables display the plan-specific performance rates for the CAHPS survey results.

CAHPS measure results with an 'NA' indicate that there were fewer than 100 valid responses and, hence, results are not presented. For all CAHPS survey results, performance is measured against the calculated statewide average.

Table 8. 2019 CAHPS R	ating Color and Measure Designations	
Color Designation	Rating Scale	Additional Comments
	Greater than one standard deviation above the statewide average	No additional comments
	Within one standard deviation above or below the statewide average	No additional comments
	Greater than one standard deviation below the statewide average	No additional comments
	No Rating Available	Benchmarking data were not available
Measure Designation	Definition	
NA	Not Applicable, there were fewer than 100 valid res	ponses, hence results are not presented.

Table 9. 2	019 CAHP	S 5.0H Ad	ult Medica	id Survey R	lesults					
AGE	AGM	AGW	BCE	ВСМ	BCW	TCS	UHCE	UHCM	UHCW	Statewide Average
1. Getting	Needed Car	e (Always ·	+ Usually)							
85.25%	83.39%	80.83%	87.81%	86.92%	88.06%	NA	87.18%	86.99%	84.39%	85.65%
2. Getting	Care Quickl	y (Always -	⊦ Usually)							
84.93%	80.55%	81.64%	89.36%	80.80%	85.07%	NA	86.14%	84.55%	82.72%	83.97%
3. How We	II Doctors C	Communicat	e (Always	+ Usually)						
90.95%	91.70%	89.48%	93.42%	90.19%	93.18%	NA	91.86%	92.94%	89.63%	91.48%
4. Custome	er Service (Always + U	sually)	-			·	·		
NA	91.14%	90.35%	NA	NA	NA	NA	94.36%	94.73%	92.89%	92.69%

Table 9. 2	019 CAHP	S 5.0H Ad	ult Medica	id Survey R	esults					
AGE	AGM	AGW	BCE	ВСМ	BCW	TCS	UHCE	UHCM	UHCW	Statewide Average
5. Shared	Decision Ma	king* (Yes))							
80.74%	76.15%	75.82%	76.92%	NA	NA	NA	78.34%	77.89%	76.50%	77.48%
6. Rating o	f All Health	Care (9+1	0)							
51.40%	56.61%	52.47%	61.84%	59.33%	59.49%	NA	57.23%	60.64%	59.02%	57.56%
7. Rating o	f Personal	Doctor (9+1	10)							
65.85%	67.72%	65.69%	70.91%	71.43%	71.14%	NA	73.52%	70.59%	71.11%	69.77%
8. Rating o	f Specialist	: Seen Most	Often (9+1	0)						
66.88%	68.48%	64.89%	66.98%	NA	62.61%	NA	68.09%	70.86%	65.28%	66.76%
9. Rating o	f Health Pla	an (9+10)								
57.34%	63.07%	59.14%	66.53%	62.56%	67.51%	67.24%	70.98%	71.87%	68.31%	65.46%
10. Coordi	nation of Ca	are (Always	+ Usually)							
81.29%	79.29%	84.50%	83.65%	NA	80.19%	NA	88.24%	82.32%	76.98%	82.06%

Table 10.	2019 CAH	PS 5.0H C	hild Medica	aid Survey	Results (G	ieneral Poj	oulation)			
AGE	AGM	AGW	BCE	ВСМ	BCW	TCS	UHCE	UHCM	UHCW	Statewide Average
1. Getting	Needed Car	·e* (Always	+ Usually)							
89.36%	84.00%	81.61%	92.96%	92.48%	89.71%	92.18%	89.43%	88.29%	87.56%	88.76%
2. Getting	Care Quickl	y (Always -	+ Usually)							
92.15%	87.97%	90.27%	95.16%	90.93%	92.42%	97.42%	91.26%	87.20%	87.94%	91.27%
3. How We	ll Doctors C	Communicat	te (Always ·	+ Usually)						
94.76%	92.74%	92.93%	94.63%	95.37%	95.55%	95.73%	92.36%	92.72%	92.52%	93.93%
4. Custome	er Service (Always + U	sually)							
87.73%	85.50%	92.63%	93.63%	NA	88.19%	93.48%	90.29%	88.25%	85.66%	89.48%
5.Shared D	ecision Ma	king (Yes)								
76.56%	79.08%	79.17%	83.91%	NA	NA	85.50%	NA	NA	NA	80.84%

Table 10.	2019 CAH	PS 5.0H C	hild Medic	aid Survey	Results (G	eneral Po	pulation)			
AGE	AGM	AGW	BCE	ВСМ	BCW	TCS	UHCE	UHCM	UHCW	Statewide Average
6. Rating o	of All Health	Care (9+1	0)							
71.15%	72.71%	77.56%	79.88%	80.32%	75.51%	75.67%	77.44%	74.07%	74.91%	75.92%
7. Rating o	of Personal	Doctor (9+	10)							
78.33%	80.03%	78.88%	79.63%	81.23%	78.83%	79.28%	74.35%	81.17%	74.43%	78.62%
8. Rating o	of Specialist	: Seen Most	Often (9+1	.0)						
79.72%	75.68%	NA	81.19%	NA	NA	80.54%	NA	NA	NA	79.28%
9. Rating o	of Health Pla	an (9+10)								
72.25%	78.77%	79.63%	78.61%	80.33%	76.97%	79.89%	78.96%	79.91%	77.06%	78.24%
10. Coordi	nation of Ca	are (Always	+ Usually)							
85.57%	83.78%	81.25%	87.86 %	NA	NA	88.44%	83.33%	78.15%	NA	84.05%
11. Access	to Speciali	zed Service	s (Always -	+ Usually)						
NA	NA	NA	NA	NA	NA	81.38%	NA	NA	NA	81.38%
12. Family	-Centered O	Care: Persor	nal Doctor V	Who Knows (Child (Yes)					
93.64%	92.56%	91.10%	90.52%	96.37%	90.01%	93.61%	92.05%	89.19%	93.93%	92.30%
13. Family	-Centered O	Care: Gettin	g Needed I	nformation (Always + U	Isually)				
87.62%	88.45%	85.11%	92.33%	90.80%	87.90%	92.38%	86.36%	87.29%	85.30%	88.35%
14. Access	to Prescrip	tion Medici	nes (Alway	s + Usually))					
93.30%	93.27%	90.80%	93.17%	95.76%	93.99%	91.32%	93.67%	91.59%	92.35%	92.92%

Table 11.	2019 CAH	PS 5.0H C	hild Medica	aid Survey	Results (C	hildren wi	th Chronic	Condition	s)	
AGE	AGM	AGW	BCE	ВСМ	BCW	TCS	UHCE	UHCM	UHCW	Statewide Average
1. Getting	Needed Car	e (Always	+ Usually)							
87.72%	87.91%	85.66%	93.55%	90.94%	89.65%	90.07%	90.68%	89.08%	89.53%	89.48%
2. Getting	Care Quickl	y (Always ·	+ Usually)							
94.30%	91.33%	94.31%	95.09%	92.15%	92.14%	95.49%	96.77%	93.35%	93.85%	93.88%

Table 11.	2019 CAH	PS 5.0H CI	hild Medica	aid Survey	Results (C	hildren wi	th Chronic	Condition	s)	
AGE	AGM	AGW	BCE	ВСМ	BCW	TCS	UHCE	UHCM	UHCW	Statewide Average
3. How We	II Doctors O	Communicat	e (Always	+ Usually)			_			
94.21%	95.33%	92.76%	94.60%	95.31%	95.24%	94.25%	95.98%	94.33%	94.60%	94.66%
4. Custome	er Service (Always + U	sually)							
92.02%	NA	NA	93.51%	89.52%	NA	91.77%	NA	87.31%	89.99%	90.69%
5. Shared	Decision Ma	aking (Yes)								
85.37%	84.52%	83.64%	88.17%	84.38%	88.00%	88.06%	83.68%	86.89%	85.06%	85.78%
6. Rating o	f All Health	Care (9+1	0)							
64.37%	74.66%	72.66%	75.25%	76.32%	71.14%	74.19%	71.73%	74.25%	70.23%	72.48%
7. Rating o	f Personal	Doctor (9+:	10)							
73.54%	81.23%	75.48%	78.93%	80.57%	77.43%	77.90%	76.31%	82.90%	78.10%	78.24%
8.Rating of	f Specialist	Seen Most	Often (9+1	0)						
74.85%	79.70 %	77.06%	77.40%	NA	NA	77.37%	75.48%	77.46%	73.13%	76.56%
9. Rating o	f Health Pla	an (9+10)								
64.07%	75.42%	69.59%	75.30%	76.77%	75.42%	79.40 %	77.46%	77.06%	72.86%	74.34%
10. Access	to Speciali	zed Service	s (Always +	+ Usually)						
NA	NA	NA	NA	NA	NA	79.83%	NA	NA	NA	79.83%
11. Family	-Centered O	Care: Persor	nal Doctor o	or Nurse Who	o Knows Ch	ild (Yes)				
92.03%	92.24%	90.25%	92.35%	92.08%	92.11%	92.12%	91.04%	91.17%	92.26%	91.77%
12. Coordi	nation of Ca	are for Child	Iren With C	hronic Condi	itions (Yes)					
79.03%	82.41%	NA	75.78%	NA	NA	80.64%	79.04%	75.58%	NA	78.75%
13. Family	-Centered O	Care: Gettin	g Needed I	nformation (Always + U	Isually)				
88.66%	92.15%	92.16%	92.88%	91.23%	92.00%	94.18%	91.29%	90.00%	89.30%	91.39%
14. Access	to Prescrip	tion Medici	nes (Alway	s + Usually))					
93.33%	92.62%	88.76%	95.75%	92.44%	94.69%	92.51%	93.10%	92.78%	95.79%	93.18%

Medicaid HEDIS Trending—Statewide Weighted Rates

Each year of HEDIS reporting, Qsource has calculated the Medicaid statewide weighted averages for each measure by applying the size of the eligible population for each measure within a health plan to its reported rate. Using this methodology, plan-specific findings can be estimated from an overall TennCare statewide level, with each reporting health plan contributing to the statewide estimate proportionate to its eligible population size.

Generally and as stated in footnotes, factors should be considered while trending data, such as instances where measures were not reported (and thereby not plotted) for a particular year. Additionally, changes in health plans and enrollees should be considered—beginning in January 2015, there were 400,000 TennCare enrollees transitioning to new MCOs.

Trending for first-time measures is not possible and, therefore, not presented in this section. Remaining measures are plotted to reflect the statewide performance of TennCare MCOs for five years. Trending for prior years is available in previous HEDIS reports.

Medicaid HEDIS Trending

Effectiveness of Care Measures: Prevention and Screening

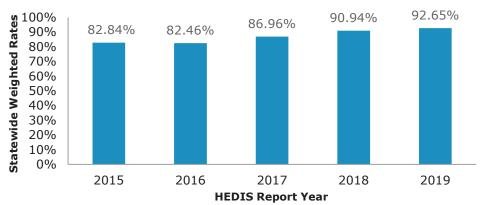
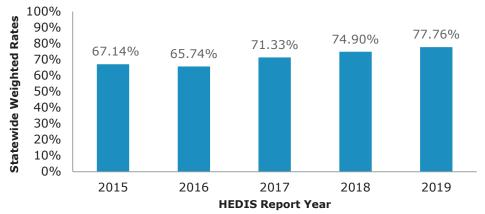
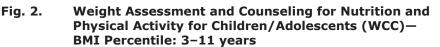


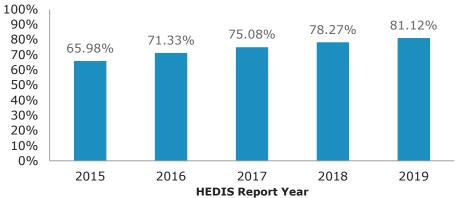
Fig. 1. Adult BMI Assessment (ABA)

Footnote: Due to changes in measure specification, NCQA indicated trending between 2019 and previous years should be considered with caution.



Footnote: Due to changes in measure specification, NCQA indicated trending between 2019 and previous years should be considered with caution.



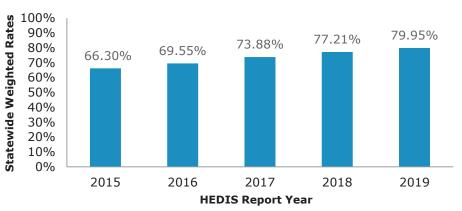


Footnote: Due to changes in measure specification, NCQA indicated trending between 2019 and previous years should be considered with caution.

Fig. 4. WCC–BMI Percentile: Total

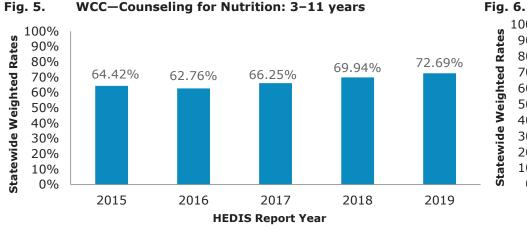
Rates

Statewide Weighted

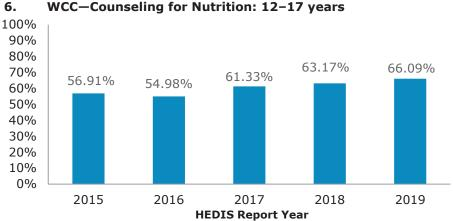


Footnote: Due to changes in measure specification, NCQA indicated trending between 2019 and previous years should be considered with caution.

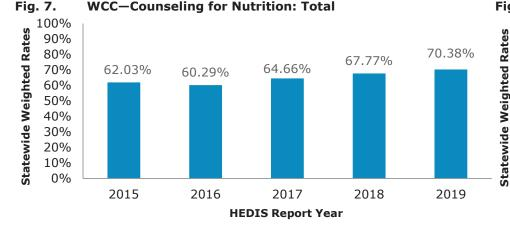
Fig. 3. WCC–BMI Percentile: 12–17 years



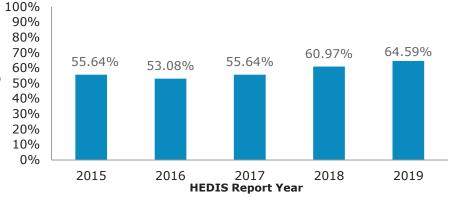
Medicaid HEDIS Trending-Effectiveness of Care Measures: Prevention and Screening



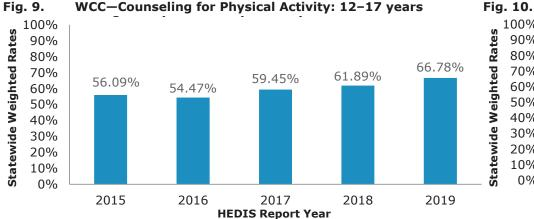
WCC—Counseling for Nutrition: Total Fig. 8.



WCC–Counseling for Physical Activity: 3–11 years

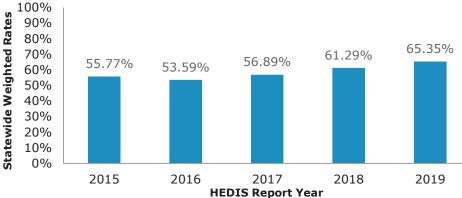


Footnote: In 2016, changes were made to numerator criteria; trending with prior years should be considered with caution.



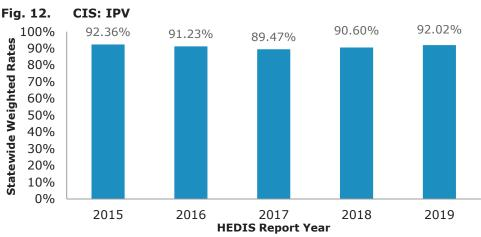
Medicaid HEDIS Trending-Effectiveness of Care Measures: Prevention and Screening

WCC—Counseling for Physical Activity: Total

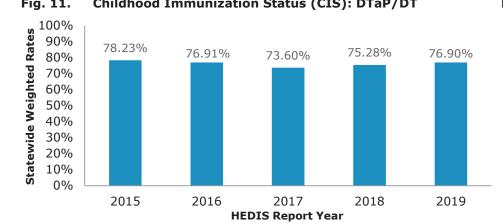


Footnote: In 2016, changes were made to numerator criteria; trending with prior years should be considered with caution.

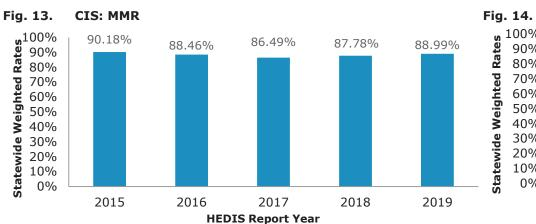
Footnote: In 2016, changes were made to numerator criteria; trending with prior years should be considered with caution.





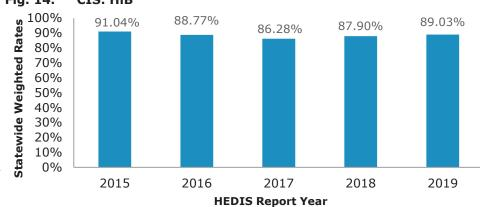


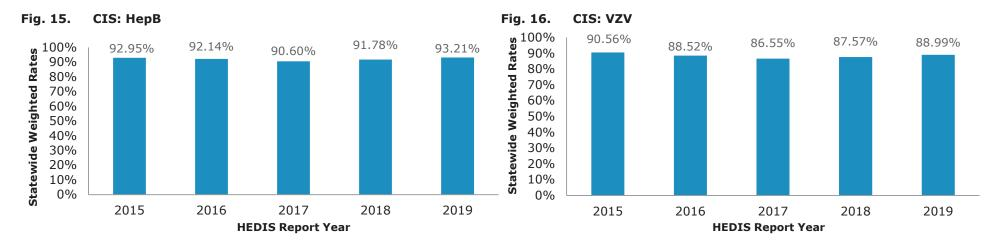
2019 HEDIS/CAHPS REPORT-PNB



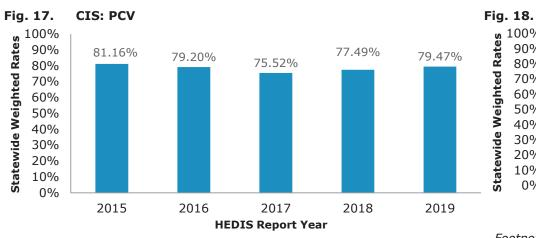
Medicaid HEDIS Trending—Effectiveness of Care Measures: Prevention and Screening

CIS: HiB

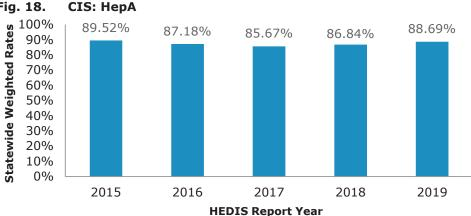


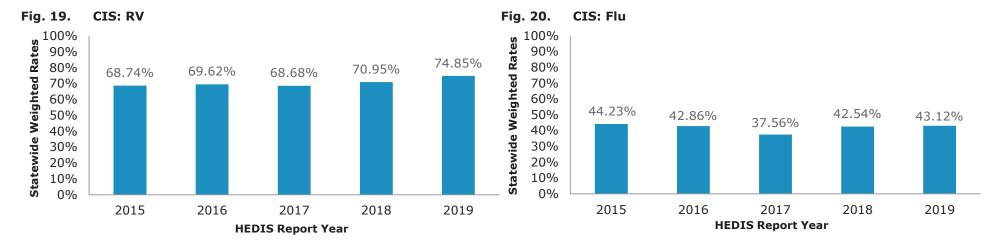


2019 HEDIS/CAHPS REPORT-PNB

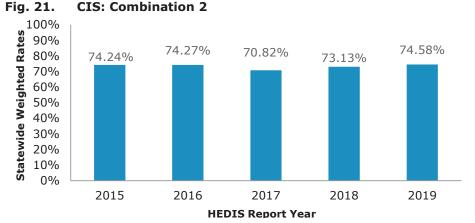


Medicaid HEDIS Trending-Effectiveness of Care Measures: Prevention and Screening





Medicaid HEDIS Trending-Effectiveness of Care Measures: Prevention and Screening



Footnote: Due to changes in measure specification, NCQA indicated trending between 2019 and previous years should be considered with caution.

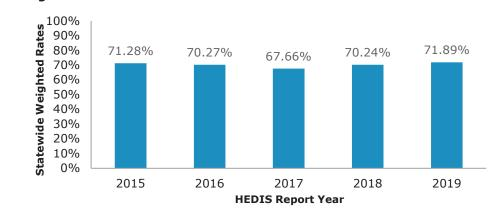
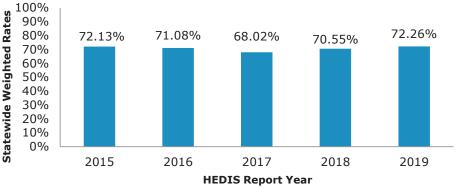


Fig. 23. CIS: Combination 4

Footnote: Due to changes in measure specification, NCQA indicated trending between 2019 and previous years should be considered with caution.

Fig. 22. CIS: Combination 3



Footnote: Due to changes in measure specification, NCQA indicated trending between 2019 and previous years should be considered with caution.

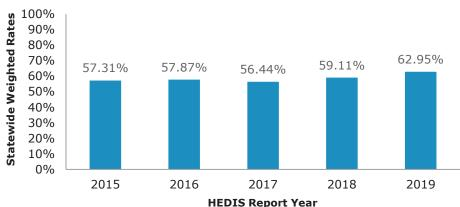
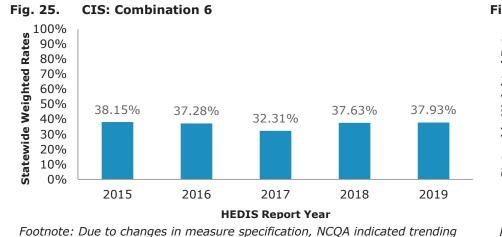
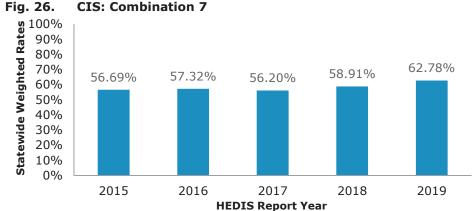


Fig. 24. CIS: Combination 5

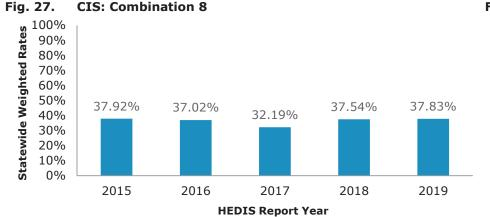


between 2019 and previous years should be considered with caution.

Medicaid HEDIS Trending-Effectiveness of Care Measures: Prevention and Screening



Footnote: Due to changes in measure specification, NCQA indicated trending between 2019 and previous years should be considered with caution.

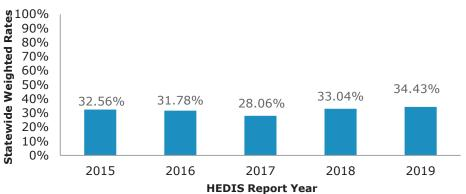


Footnote: Due to changes in measure specification, NCQA indicated trending between 2019 and previous years should be considered with caution.

Fig. 28. **CIS:** Combination 9

Weighted

Statewide





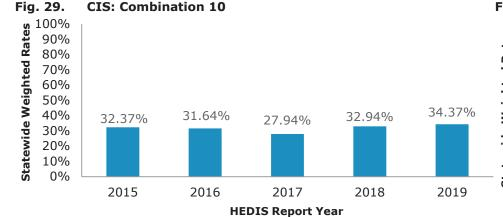
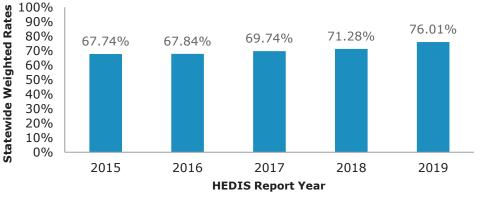


Fig. 30. Immunizations for Adolescents (IMA): Meningococcal



Footnote: Due to changes in measure specification, NCQA indicated trending between 2019 and previous years should be considered with caution.

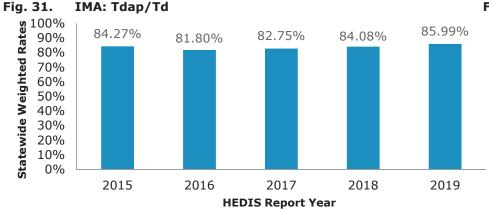
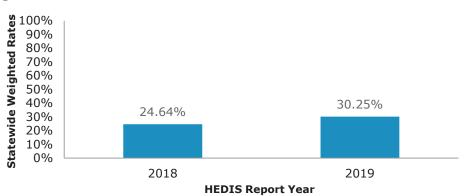
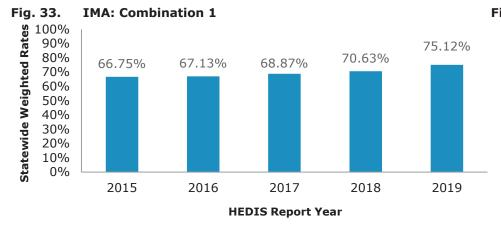


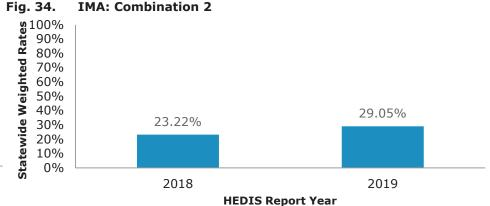
Fig. 32. IMA: HPV



Footnote: NCQA indicated a break in trending to prior years due to significant changes in measure specifications in 2018.



Medicaid HEDIS Trending-Effectiveness of Care Measures: Prevention and Screening



Footnote: NCQA *indicated a break in trending to prior years due to significant changes in measure specifications in 2018*.

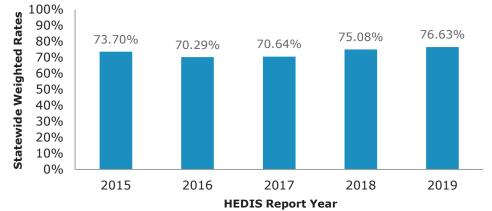
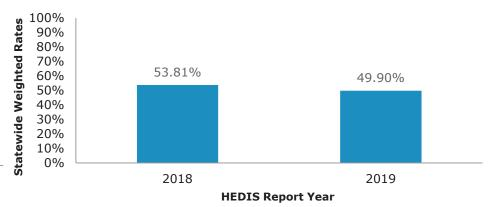
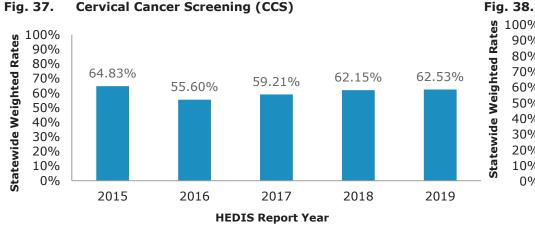


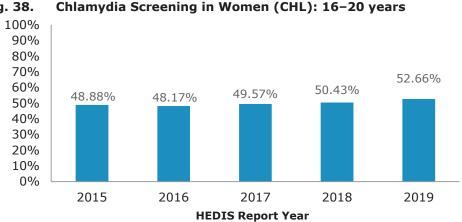
Fig. 35. Lead Screening in Children (LSC)

Fig. 36. Breast Cancer Screening (BCS)

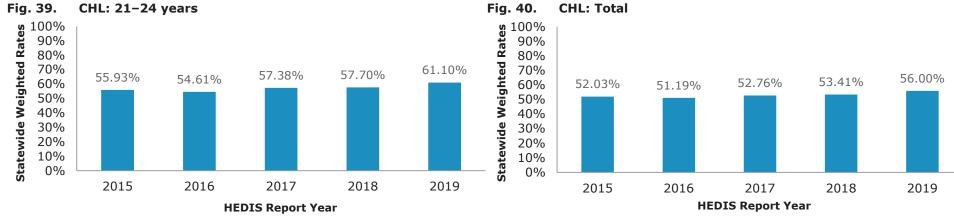




Medicaid HEDIS Trending-Effectiveness of Care Measures: Prevention and Screening

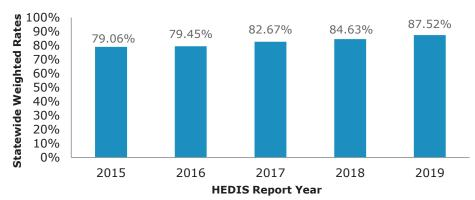


Footnote: NCQA indicated trending with caution due to changes in measure specifications in 2018.



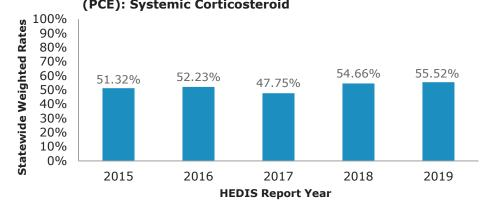
Effectiveness of Care Measures: Respiratory Conditions



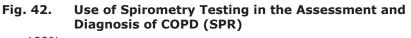


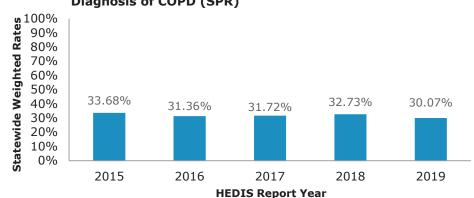
Footnote: For HEDIS 2016, the description and ages were changed from "2–18 years of age" to "3–18 years of age"; trending with prior years should be done with caution.

Fig. 43. Pharmacotherapy Management of COPD Exacerbation (PCE): Systemic Corticosteroid



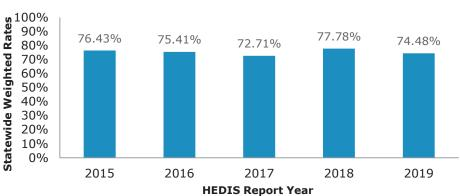
Footnote: In 2017, criteria used to identify the COPD Episode Date in the event/diagnosis was revised; trending between prior years should be considered with caution.





Footnote: Due to changes in measure specification, NCQA indicated trending between 2019 and previous years should be considered with caution.





Footnote: In 2017, criteria used to identify the COPD Episode Date in the event/diagnosis was revised; trending between prior years should be considered with caution.

Medicaid HEDIS Trending-Effectiveness of Care Measures: Respiratory Conditions

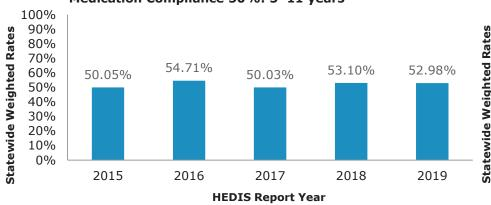
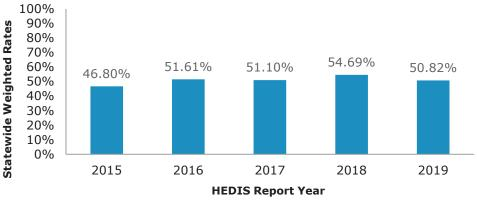
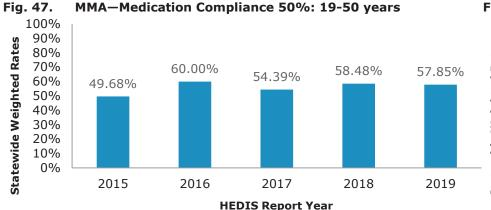


Fig. 45. Medication Management for People With Asthma (MMA)-Medication Compliance 50%: 5–11 years

Fig. 46. MMA—Medication Compliance 50%: 12–18 years

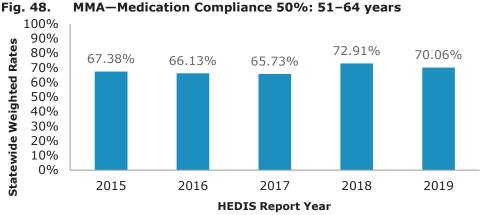


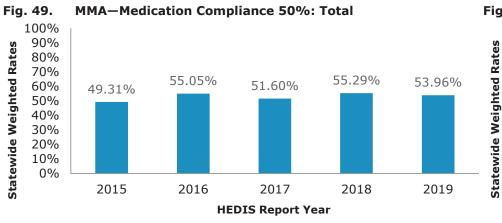
Footnote: Due to changes in measure specification, NCQA indicated trending between 2019 and previous years should be considered with caution.

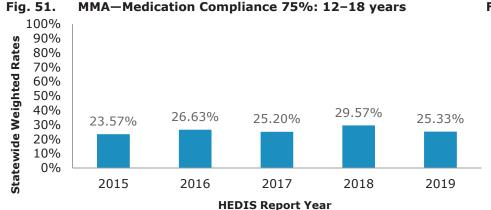


Footnote: Due to changes in measure specification, NCQA indicated trending between 2019 and previous years should be considered with caution.

Footnote: Due to changes in measure specification, NCQA indicated trending between 2019 and previous years should be considered with caution.

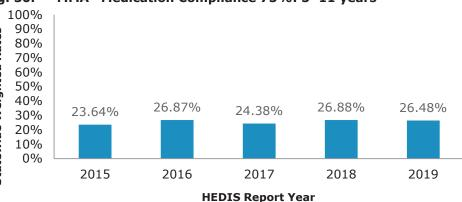




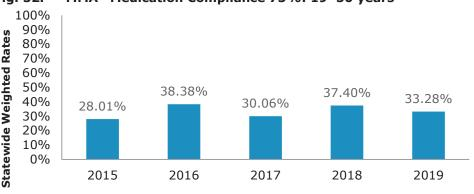


Footnote: Due to changes in measure specification, NCQA indicated trending between 2019 and previous years should be considered with caution.





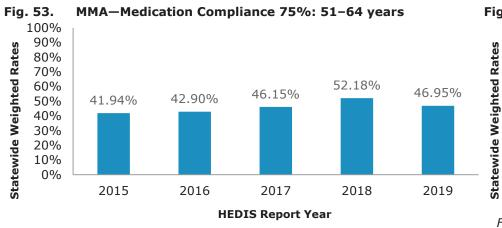
Footnote: Due to changes in measure specification, NCQA indicated trending between 2019 and previous years should be considered with caution.

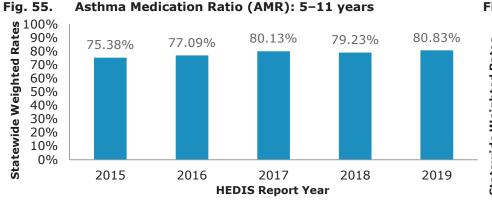


HEDIS Report Year

Footnote: Due to changes in measure specification, NCQA indicated trending between 2019 and previous years should be considered with caution.

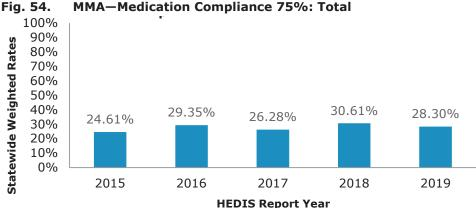
Fig. 52. MMA—Medication Compliance 75%: 19–50 years



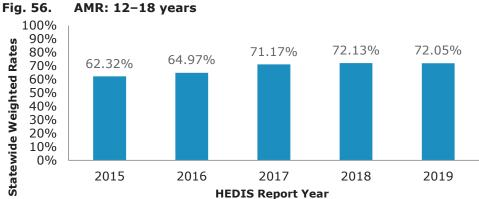


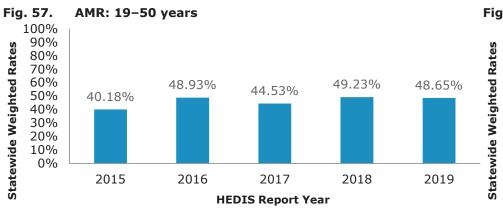
Footnote: Due to changes in measure specification, NCQA indicated trending between 2019 and previous years should be considered with caution.

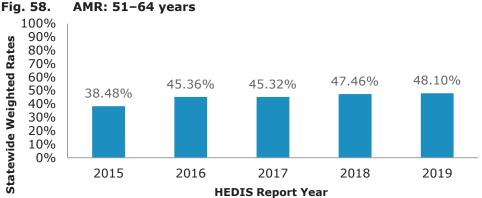
Medicaid HEDIS Trending—Effectiveness of Care Measures: Respiratory Conditions



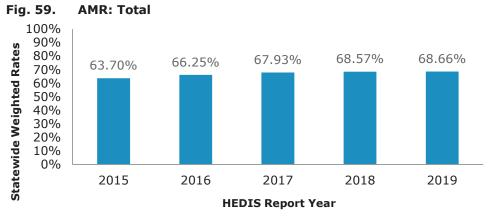
Footnote: Due to changes in measure specification, NCQA indicated trending between 2019 and previous years should be considered with caution.







Footnote: Due to changes in measure specification, NCQA indicated trending between 2019 and previous years should be considered with caution.



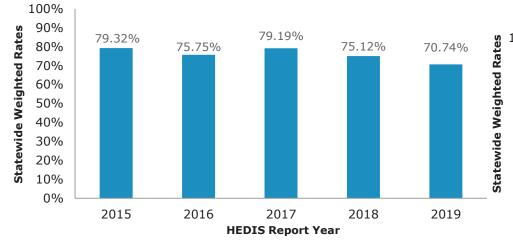
Footnote: Due to changes in measure specification, NCQA indicated trending between 2019 and previous years should be considered with caution.

Medicaid HEDIS Trending—Effectiveness of Care Measures: Respiratory Conditions

Medicaid HEDIS Trending

Effectiveness of Care Measures: Cardiovascular Conditions

Fig. 60. Persistence of Beta-Blocker Treatment After a Heart Attack (PBH)



Footnote: Due to changes in measure specification, NCQA indicated trending between 2019 and previous years should be considered with caution.

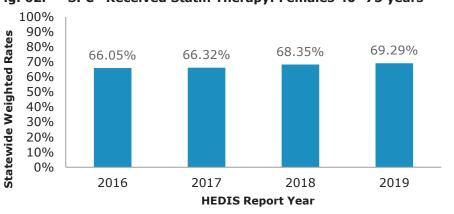
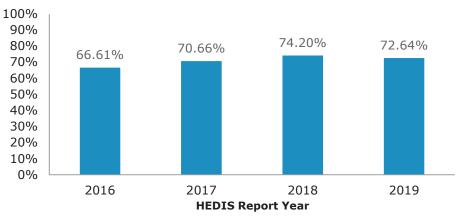


Fig. 62. SPC—Received Statin Therapy: Females 40 -75 years

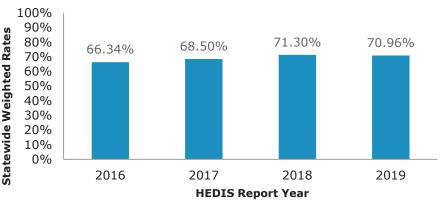
Footnote: Due to changes in measure specification, NCQA indicated trending between 2019 and previous years should be considered with caution.

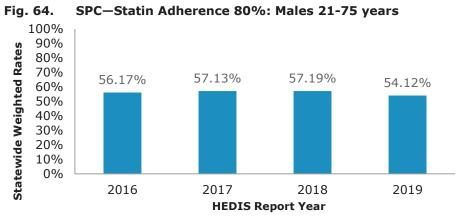


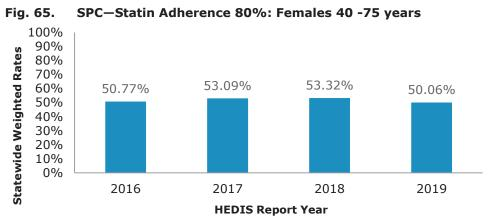


Footnote: Due to changes in measure specification, NCQA indicated trending between 2019 and previous years should be considered with caution.

Fig. 63. SPC—Received Statin Therapy: Total







Medicaid HEDIS Trending-Effectiveness of Care Measures: Cardiovascular Conditions

Footnote: Due to changes in measure specification, NCQA indicated that trending between 2019 and previous years should be considered with caution.

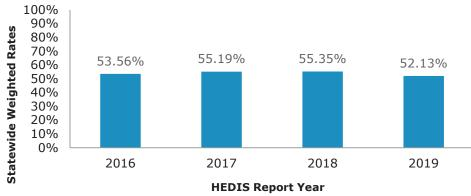
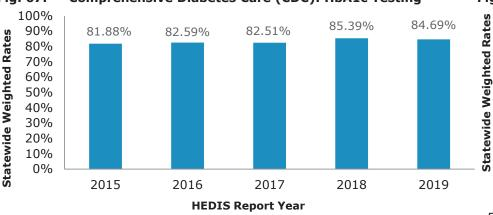


Fig. 66. SPC–Statin Adherence 80%: Total



Effectiveness of Care Measures: Diabetes

Fig. 67. Comprehensive Diabetes Care (CDC): HbA1c Testing

Footnote: Due to changes in measure specification, NCQA indicated trending between 2019 and previous years should be considered with caution.

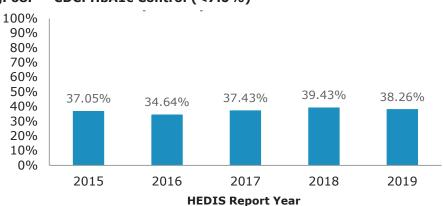
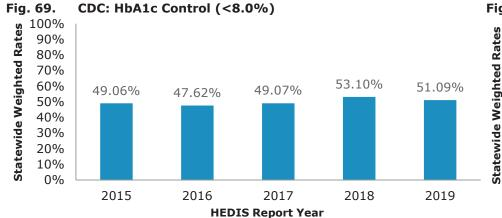


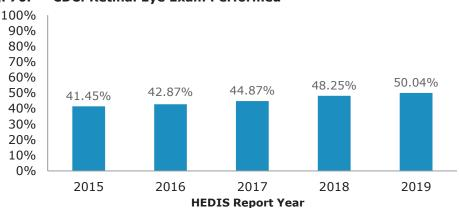
Fig. 68. CDC: HbA1c Control (<7.0%)

Footnote: Due to changes in measure specification, NCQA indicated trending between 2019 and previous years should be considered with caution.



Footnote: Due to changes in measure specification, NCQA indicated trending between 2019 and previous years should be considered with caution.

Fig. 70. CDC: Retinal Eye Exam Performed



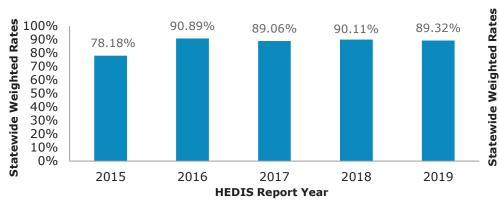
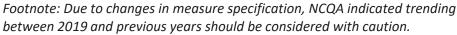


Fig. 71. CDC: Medical Attention for Nephropathy



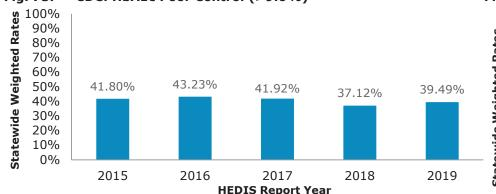
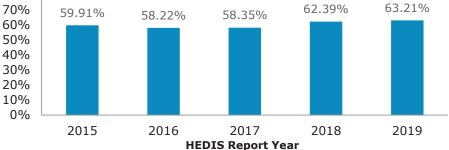


Fig. 73. CDC: HbA1c Poor Control (>9.0%)*

*Lower rates for this measure indicate better performance. Footnote: Due to changes in measure specification, NCQA indicated trending between 2019 and previous years should be considered with caution.

Medicaid HEDIS Trending—Effectiveness of Care Measures: Diabetes





Footnote: Due to changes in measure specification, NCQA indicated trending between 2019 and previous years should be considered with caution.

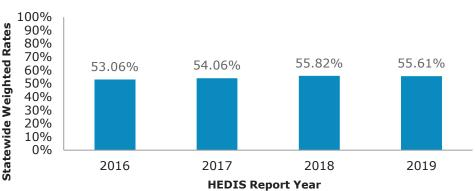
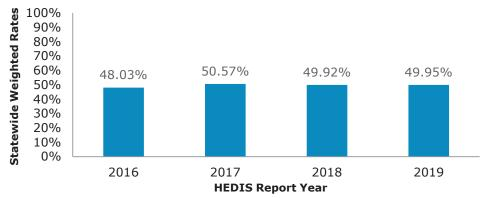


Fig. 74. SPD—Received Statin Therapy: 40-75 years

Footnote: First-year measure in 2016. Due to changes in measure specification, NCQA indicated that trending between 2019 and previous years should be considered with caution.

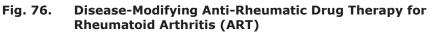
Medicaid HEDIS Trending-Effectiveness of Care Measures: Diabetes

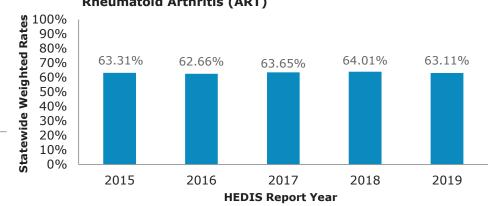


SPD—Statin Adherence 80%: 40-75 years

Footnote: First-year measure in 2016. Due to changes in measure specification, NCQA indicated that trending between 2019 and previous years should be considered with caution.

Effectiveness of Care Measures: Musculoskeletal Conditions



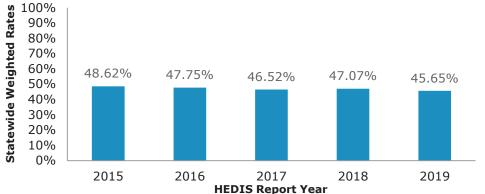


Footnote: Due to changes in measure specification, NCQA indicated that trending between 2019 and previous years should be considered with caution.

Fig. 75.

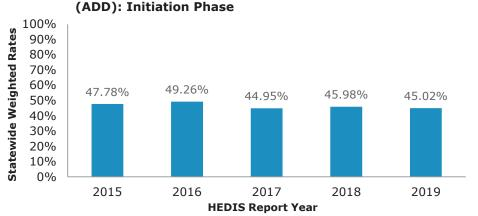
Effectiveness of Care Measures: Behavioral Health

Fig. 77. Antidepressant Medication Management (AMM): Effective Acute Phase Treatment



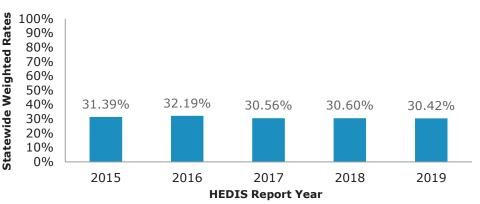
Footnote: NCQA *indicated trending with caution due to changes in measure specifications in 2018.*

Follow-Up Care for Children Prescribed ADHD Medication



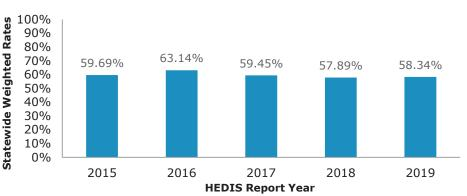
Footnote: NCQA *indicated trending with caution due to changes in measure specifications in* 2018.

Fig. 78. AMM: Effective Continuation Phase Treatment



Footnote: NCQA indicated trending with caution due to changes in measure specifications in 2018.

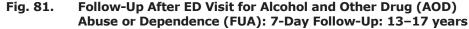
Fig. 80. ADD: Continuation and Maintenance Phase



Footnote: NCQA *indicated trending with caution due to changes in measure specifications in 2018.*

Fig. 79.

Medicaid HEDIS Trending-Effectiveness of Care Measures: Behavioral Health



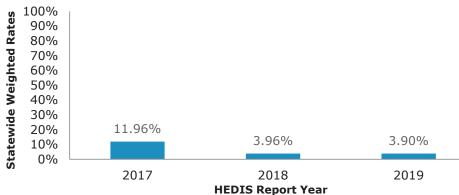
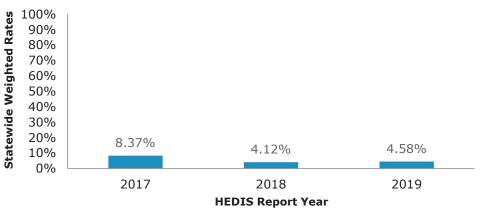
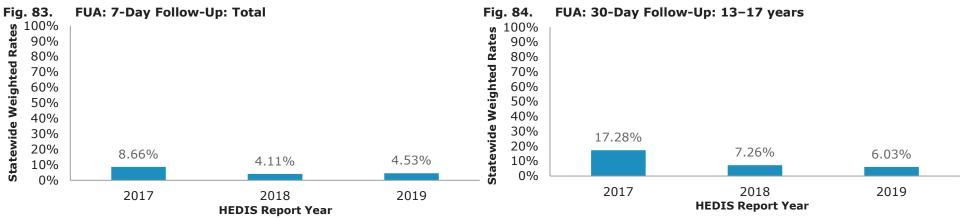


Fig. 82. FUA: 7-Day Follow-Up: ≥18 years



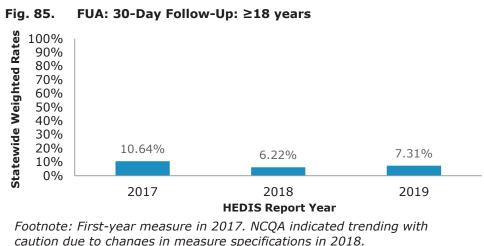
Footnote: First-year measure in 2017. NCQA indicated trending with caution due to changes in measure specifications in 2018.

Footnote: First-year measure in 2017. NCQA indicated trending with caution due to changes in measure specifications in 2018.

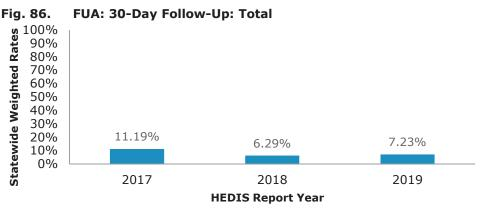


Footnote: First-year measure in 2017. NCQA indicated trending with caution due to changes in measure specifications in 2018.

Footnote: First-year measure in 2017. NCQA indicated trending with caution due to changes in measure specifications in 2018.

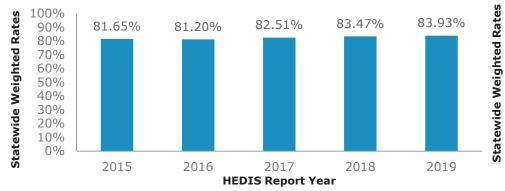


Medicaid HEDIS Trending-Effectiveness of Care Measures: Behavioral Health



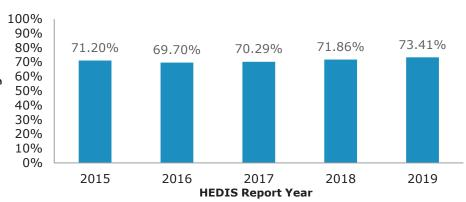
Footnote: First-year measure in 2017. NCQA indicated trending with caution due to changes in measure specifications in 2018.

Fig. 87. Diabetes Screening for People With Schizophrenia or Bipolar Disorder Who Are Using Antipsychotic Medication (SSD)

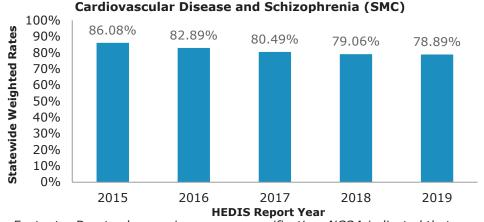


Footnote: Due to changes in measure specification, NCQA indicated trending between 2019 and previous years should be considered with caution.

Fig. 88. Diabetes Monitoring for People With Diabetes and Schizophrenia (SMD)



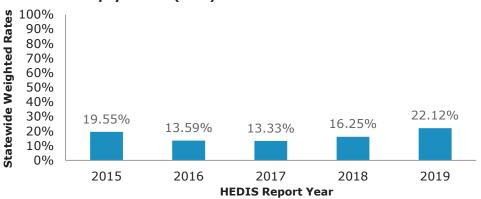
Medicaid HEDIS Trending—Effectiveness of Care Measures: Behavioral Health



Cardiovascular Monitoring for People With

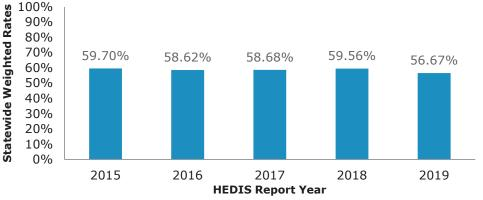
Footnote: Due to changes in measure specification, NCQA indicated that trending between 2019 and previous years should be considered with caution.

Fig. 91. Metabolic Monitoring for Children and Adolescents on Antipsychotics (APM): 1-5 Years



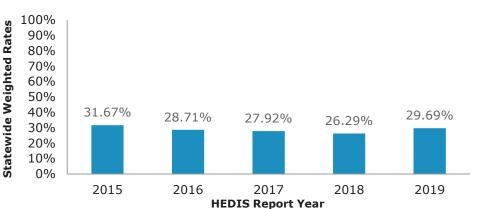
Footnote: Due to changes in measure specification, NCOA indicated trending between 2019 and previous years should be considered with caution.





Footnote: Due to changes in measure specification, NCQA indicated trending between 2019 and previous years should be considered with caution.

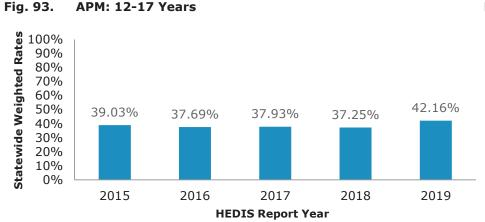




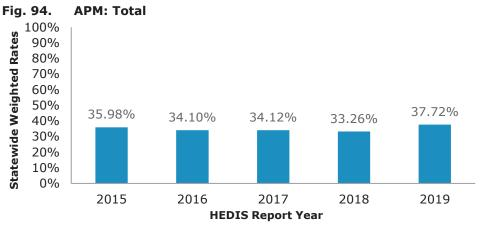
Footnote: Due to changes in measure specification, NCQA indicated trending between 2019 and previous years should be considered with caution.

Fig. 89.

2019 HEDIS/CAHPS REPORT-PNB



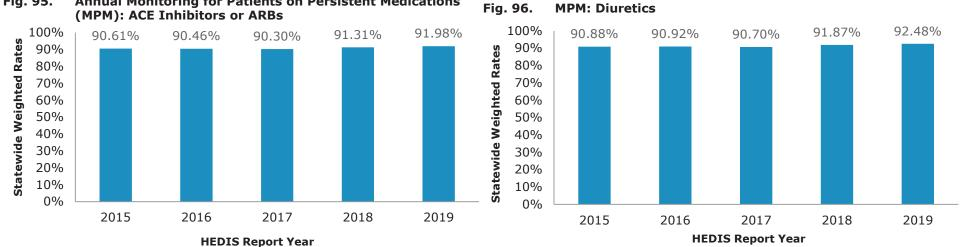
Medicaid HEDIS Trending-Effectiveness of Care Measures: Behavioral Health



Footnote: Due to changes in measure specification, NCQA indicated trending between 2019 and previous years should be considered with caution.

2019 HEDIS/CAHPS REPORT-PNB

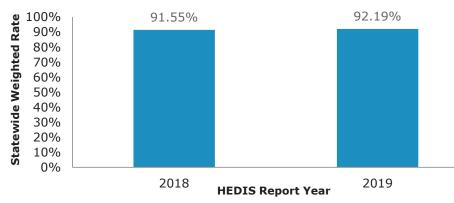
Medicaid HEDIS Trending



Effectiveness of Care Measures: Medication Management and Care Coordination

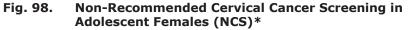
Annual Monitoring for Patients on Persistent Medications Fig. 95.

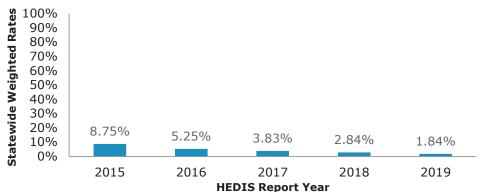




Footnote: NCQA indicated a break in trending to prior years due to significant changes in measure specifications in 2018.

Effectiveness of Care Measures: Overuse/Appropriateness

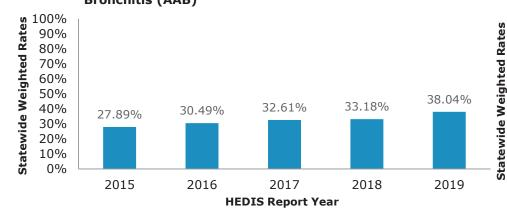




*Lower rates for this measure indicate better performance.

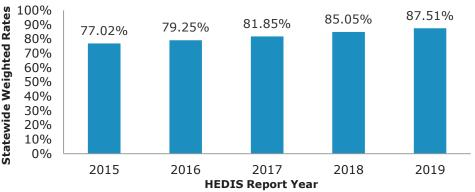
Footnote: In 2016, denied claims were no longer included when identifying the numerator of the measure. Trending between 2016 and prior years should be considered with caution.

Fig. 100. Avoidance of Antibiotic Treatment in Adults With Acute Bronchitis (AAB)



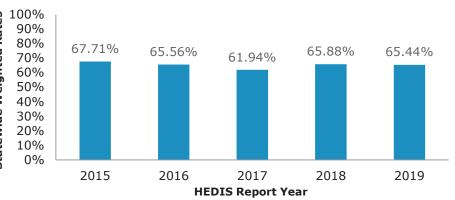
Footnote: Due to changes in measure specification, NCQA indicated trending between 2019 and previous years should be considered with caution.

Fig. 99. Appropriate Treatment for Children With Upper Respiratory Infection (URI)



Footnote: In 2017, denied claims were no longer included when identifying the numerator of the measure. Trending between 2017 and prior years should be considered with caution.





Footnote: NCQA *indicated trending with caution due to changes in measure specifications in* 2018.

Medicaid HEDIS Trending-Effectiveness of Care Measures: Overuse/Appropriateness

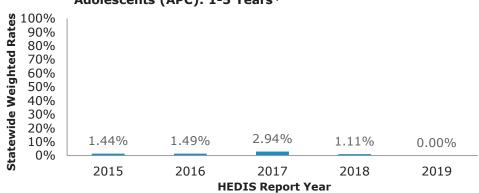
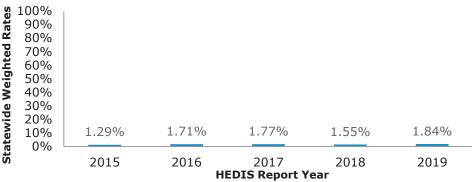


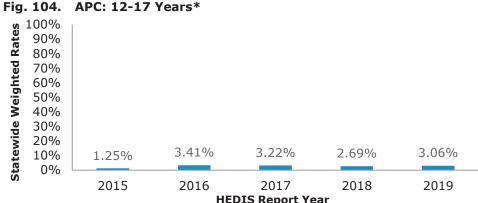
Fig. 102. Use of Multiple Concurrent Antipsychotics in Children and Fig. 103. APC: 6-11 Years* Adolescents (APC): 1-5 Years*

*Lower rates for this measure indicate better performance. Footnote: Due to changes in measure specification, NCQA indicated trending between 2019 and previous years should be considered with caution.



*Lower rates for this measure indicate better performance.

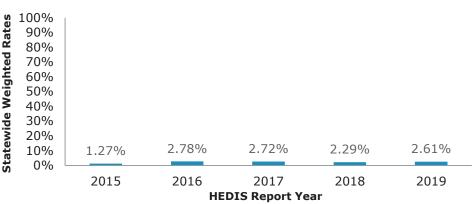
Footnote: Due to changes in measure specification, NCQA indicated trending between 2019 and previous years should be considered with caution.



HEDIS Report Year

*Lower rates for this measure indicate better performance. Footnote: Due to changes in measure specification, NCQA indicated trending between 2019 and previous years should be considered with caution.

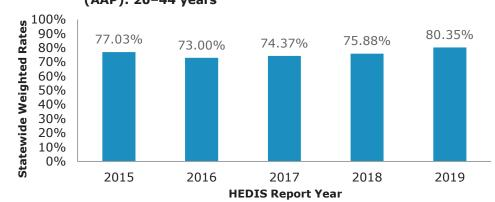
Fig. 105. APC: Total*



*Lower rates for this measure indicate better performance.

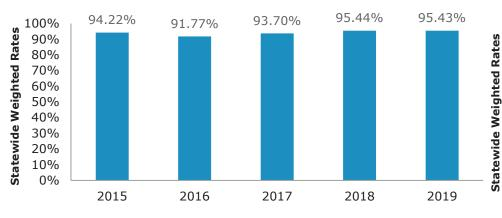
Access/Availability of Care Measures

Fig. 106. Adults' Access to Preventive/Ambulatory Health Services (AAP): 20–44 years



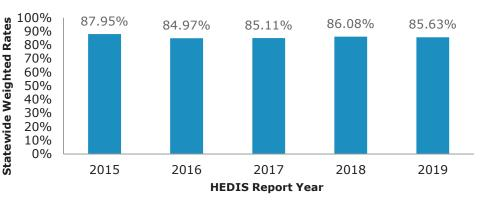
Footnote: Due to changes in measure specification, NCQA indicated trending between 2019 and previous years should be considered with caution.

Fig. 108. Children and Adolescents' Access to Primary Care Practitioners (CAP): 12–24 months

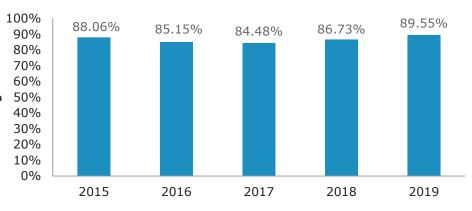


HEDIS Report Year

Fig. 107. AAP: 45–64 years

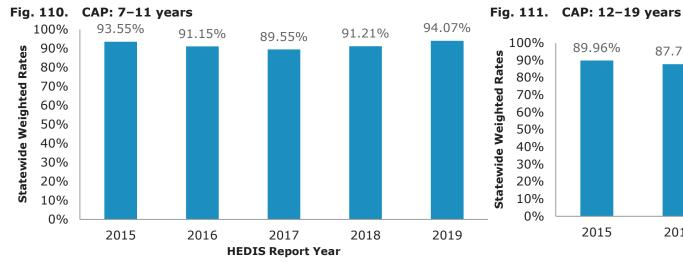






HEDIS Report Year

2019 HEDIS/CAHPS REPORT-PNB



Medicaid HEDIS Trending—Access/Availability of Care Measures

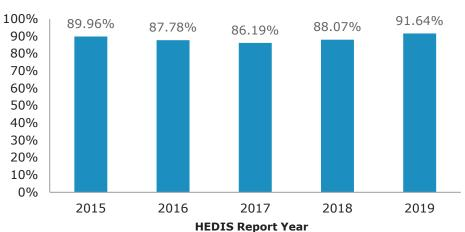


Fig. 112. Initiation and Engagement of Alcohol and Other Drug (AOD) Dependence Treatment (IET) —Initiation: 13-17 Years: Alcohol

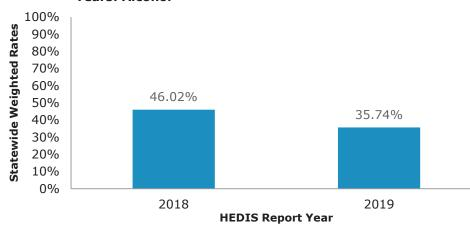
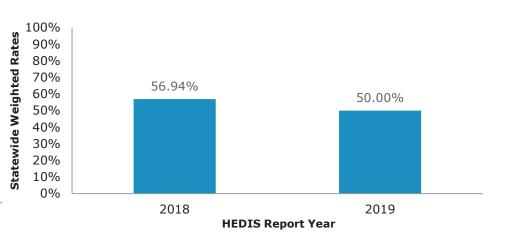
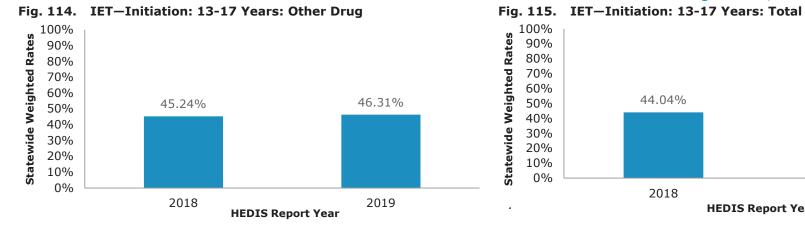


Fig. 113. IET—Initiation: 13-17 Years: Opioid





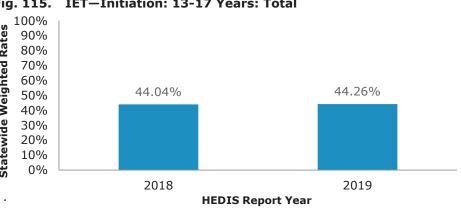


Fig. 116. IET—Initiation: 18+ Years: Alcohol

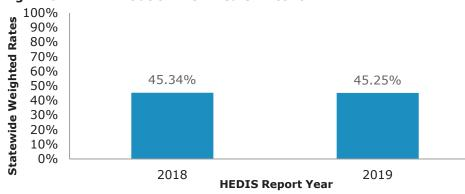
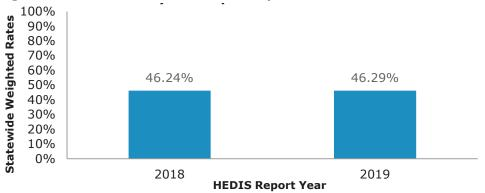
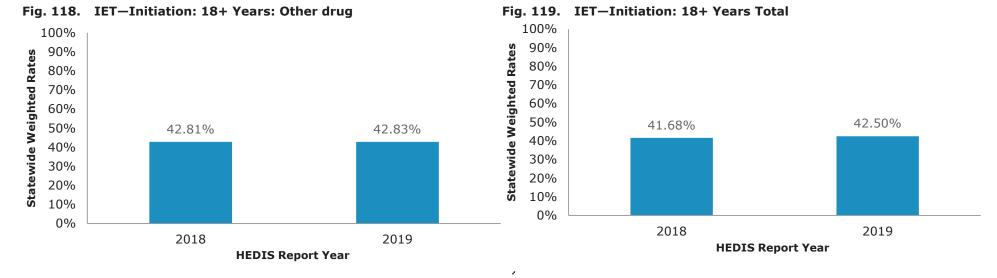


Fig. 117. IET—Initiation: 18+ Years: Opioid







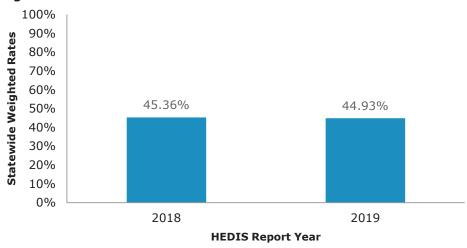
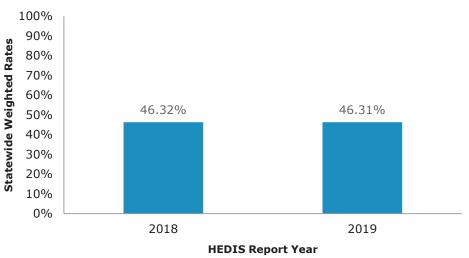


Fig. 121. IET—Initiation: Total: Opioid



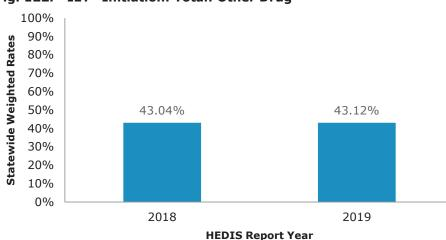
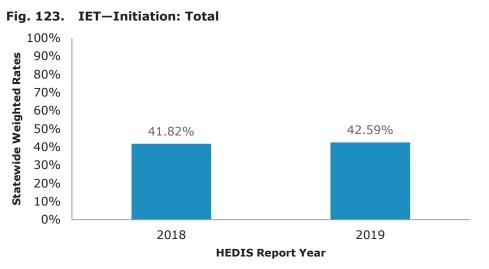
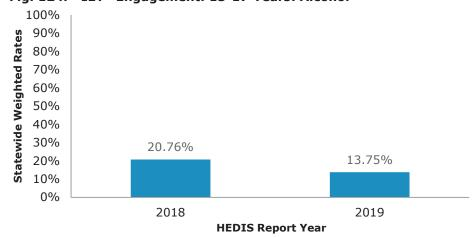


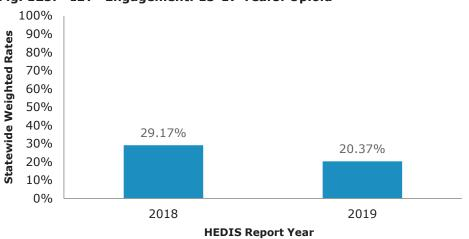
Fig. 122. IET—Initiation: Total: Other Drug

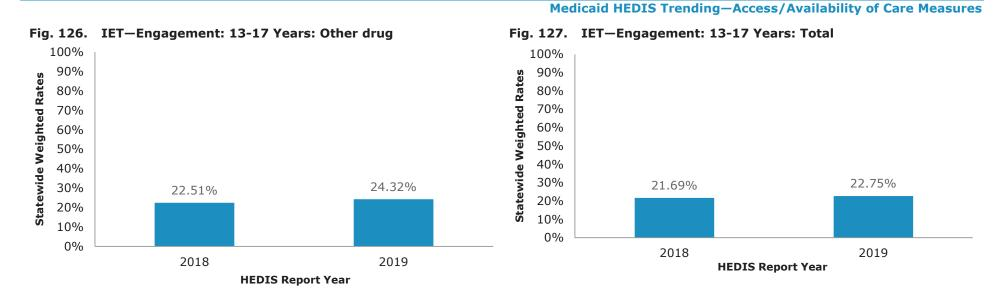


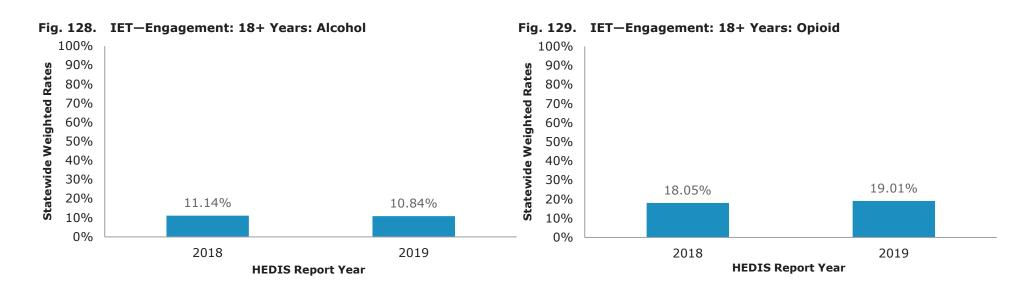






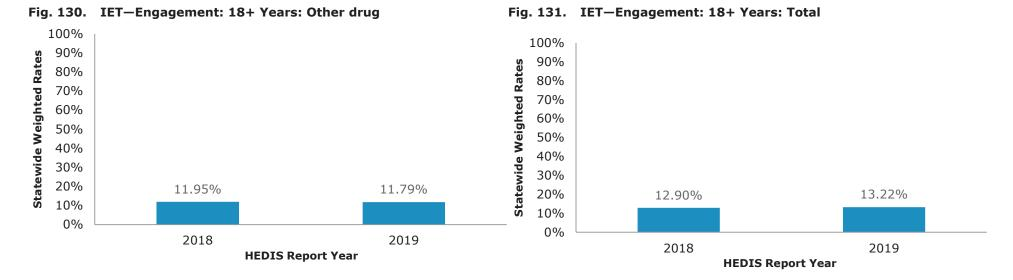


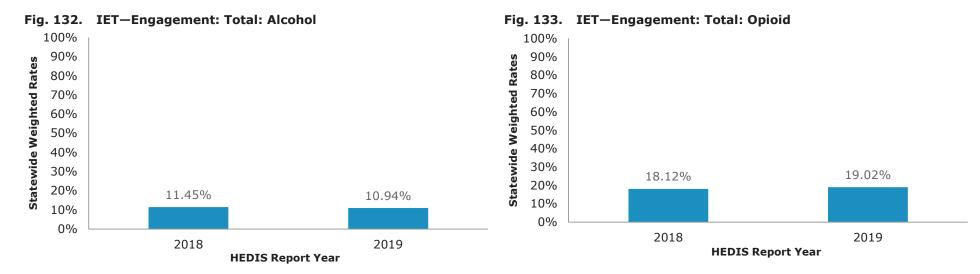




Tennessee Division of TennCare

page 85 19.EQRTN.05.020





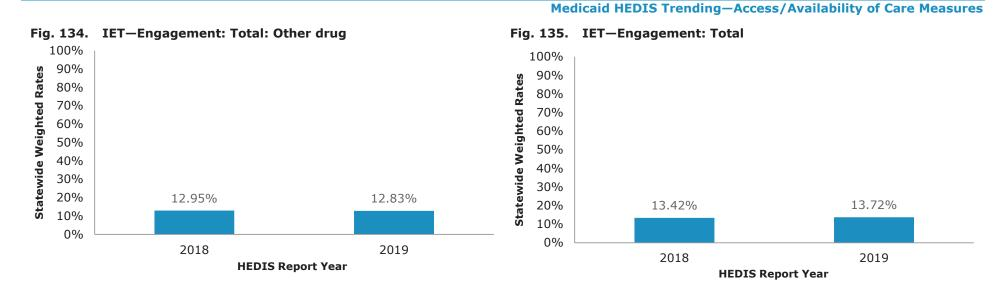


Fig. 136. Prenatal and Postpartum Care (PPC): Timeliness of Prenatal Care

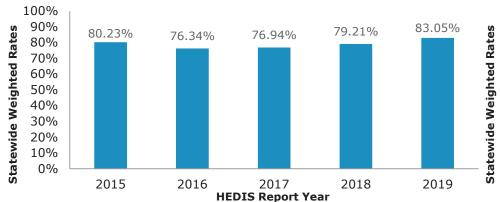
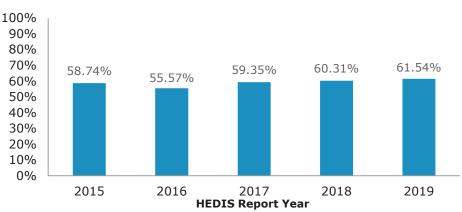


Fig. 137. PPC: Postpartum Care



Medicaid HEDIS Trending—Access/Availability of Care Measures

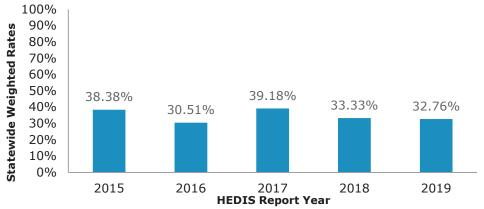
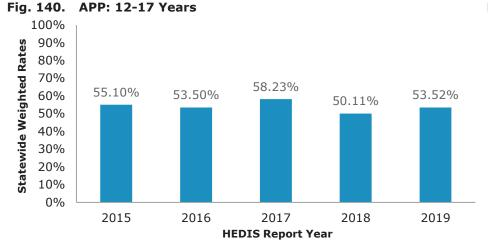


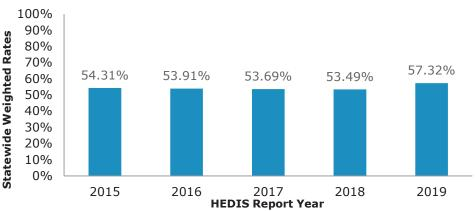
Fig. 138. Use of First-Line Psychosocial Care for Children and

Adolescents on Antipsychotics (APP): 1-5 Years

Footnote: NCQA *indicated trending with caution due to changes in measure specifications in 2018.*



Footnote: NCQA *indicated trending with caution due to changes in measure specifications in 2018.*



Footnote: NCQA *indicated trending with caution due to changes in measure specifications in 2018.*

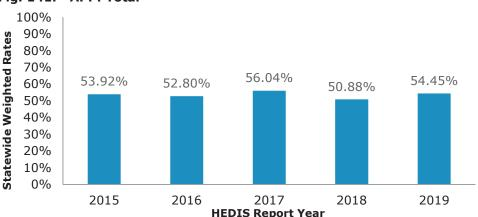


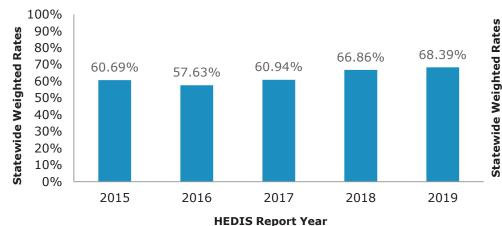
Fig. 141. APP: Total

Fig. 139. APP: 6-11 Years

Footnote: NCQA indicated trending with caution due to changes in measure specifications in 2018.

Utilization Measures

Fig. 142. Well-Child Visits in the First 15 Months of Life (W15): 6 or More Visits



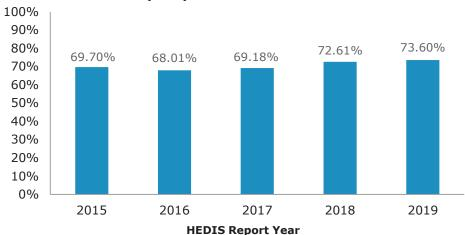
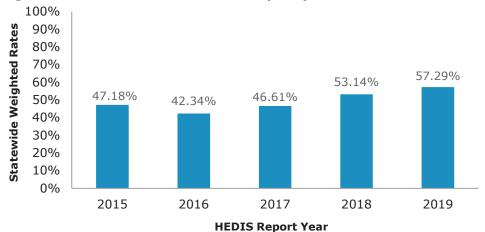


Fig. 143. Well-Child Visits in the Third, Fourth, Fifth, and Sixth Years of Life (W34)





CHIP HEDIS/CAHPS Results

At TennCare's request, HEDIS measure and CAHPS results for CoverKids, Tennessee's CHIP, were added to this annual HEDIS/CAHPS report in 2017. HEDIS definitions for measures apply to all lines of business. For CoverKids, BlueCare (**CKBC**) is the only health plan administrator (HPA) and the only plan reporting HEDIS/CAHPS measures, so no comparative statewide data are available. In **Table 12**, The column titled 'Change 2018 to 2019' indicates whether there was an improvement (\uparrow), a decline (\downarrow), or no change (\Longleftrightarrow) in performance for the measure from HEDIS 2018 to HEDIS 2019 when data is available for both years. Cells are shaded gray for those measures that were not calculated or for which data were not reported. NA was used for Not Applicable, indicating the denominator was too small (<30) to report a valid rate, hence results are not presented.

Table 12. HEDIS 2019 CHIP Rates				
Manager		Rate		Change 2018
Measure		2018	2019	to 2019
Effectiveness of Ca	re Measures			
Prevention and Screening				
Adult BMI Assessment (ABA)*		NA	95.92%	
Weight Assessment and Counseling for Nutrition and Physical Acti	vity for Children/Ad	olescents (W	CC):	
BMI Percentile*		71.78%	75.06%	1
Counseling for Nutrition		58.64%	61.61%	
Counseling for Physical Activity		54.99%	58.44%	1
Childhood Immunization Status (CIS):			·	
DTaP/DT		76.89%	81.27%	1
IPV		85.89%	87.35%	1
MMR*		84.43%	85.40%	1
HiB		84.67%	86.62%	1
НерВ		85.40%	86.37%	1
VZV*		84.91%	85.89%	1
PCV		81.02%	82.24%	
HepA*		82.48%	85.89%	1
RV		74.94%	76.64%	1

	Ra	Rate	
Measure	2018	2019	Change 2018 to 2019
Flu	52.55%	54.01%	1
Combination 2*	72.26%	77.37%	1
Combination 3*	71.29%	75.91%	1
Combination 4*	70.32%	75.91%	1
Combination 5*	64.23%	69.10%	1
Combination 6*	48.66%	48.18%	+
Combination 7*	63.26%	69.10%	1
Combination 8*	48.66%	48.18%	+
Combination 9*	44.53%	44.77%	1
Combination 10*	44.53%	44.77%	1
Immunizations for Adolescents (IMA):			
Meningococcal	64.96%	72.51%	
Tdap/Td	83.21%	85.16%	1
HPV*	15.09%	19.71%	1
Combination 1	64.96%	72.51%	•
Combination 2*	14.11%	19.71%	1
Lead Screening in Children (LSC)	58.15%	66.42%	1
Breast Cancer Screening (BCS)*	NA	NA	
Cervical Cancer Screening (CCS)	72.44%	75.22%	1
Chlamydia Screening in Women (CHL):			
16-20 Years	31.21%	39.90%	
21-24 Years	76.74%	86.00%	1
Total	31.86%	43.02%	1
Respiratory Conditions	•		•
Appropriate Testing for Children with Pharyngitis (CWP)	90.55%	91.34%	1
Use of Spirometry Testing in the Assessment and Diagnosis of COPD (SPR)*	NA	NA	

Table 12. HEDIS 2019 CHIP Rates			
Measure	Ra	ite	Change 2018
ricasure	2018	2019	to 2019
Pharmacotherapy Management of COPD Exacerbation (PCE):			
Systemic Corticosteroid	NA	NA	
Bronchodilator	NA	NA	
Medication Management for People With Asthma (MMA)*:			
Medication Compliance 50%: 5-11 Years	64.09%	65.43%	1
12-18 Years	64.07%	57.63%	+
19-50 Years	NA	NA	
51-64 Years	NA	NA	
Total	64.08%	61.85%	+
Medication Compliance 75%: 5-11 Years	37.57%	36.70%	+
12-18 Years	36.58%	35.59%	+
19-50 Years	NA	NA	
51-64 Years	NA	NA	
Total	37.11%	36.24%	+
Asthma Medication Ratio (AMR)*:			
5-11 Years	70.92%	88.89%	1
12-18 Years	65.62%	68.69%	1
19-50 Years	NA	NA	
51-64 Years	NA	NA	
Total	68.34%	78.89%	1
Cardiovascular Conditions			
Controlling High Blood Pressure (CBP)**		NA	
Persistence of Beta-Blocker Treatment After a Heart Attack (PBH)*	NA	NA	
Statin Therapy for Patients With Cardiovascular Disease (SPC)*:			
Received Statin Therapy: 21-75 Years (Male)	NA	NA	
40-75 Years (Female)	NA	NA	
Total	NA	NA	

Table 12. HEDIS 2019 CHIP Rates	Da	ite	
Measure	2018	2019	Change 2018 to 2019
Statin Adherence 80%: 21-75 Years (Male)	NA	NA	
40-75 Years (Female)	NA	NA	
Total	NA	NA	
Diabetes		<u> </u>	
Comprehensive Diabetes Care (CDC)*:			
Hemoglobin A1c (HbA1c) Testing	84.00%	82.93%	+
HbA1c Control (<8.0%)	40.00%	36.59%	+
HbA1c Control (<7.0%)	31.91%	26.32%	+
Eye Exam (Retinal) Performed	60.00%	63.41%	1
Medical Attention for Nephropathy	74.00%	85.37%	1
Blood Pressure Control (<140/90 mm Hg)	76.00%	80.49%	1
Statin Therapy for Patients With Diabetes (SPD)*:			
Received Statin Therapy	NA	NA	
Statin Adherence 80%	NA	NA	
Musculoskeletal Conditions			
Disease-Modifying Anti-Rheumatic Drug Therapy in Rheumatoid Arthritis (ART)*	NA	NA	
Behavioral Health			
Antidepressant Medication Management (AMM):			
Effective Acute Phase Treatment	56.32%	49.17%	+
Effective Continuation Phase Treatment	37.93%	24.17%	+
Follow-Up Care for Children Prescribed ADHD Medication (ADD):			
Initiation Phase	42.84%	42.03%	+
Continuation and Maintenance (C&M) Phase	56.00%	56.85%	†
Follow-Up After Hospitalization for Mental Illness (FUH)***:			
7-Day Follow-Up: 6-17 Years		51.08%	
18-64 Years		NA	

Table 12. HEDIS 2019 CHIP Rates			
Manaura	Ra	ite	Change 2018
Measure	2018	2019	to 2019
30-Day Follow-Up: 6-17 Years		77.42%	
18-64 Years		NA	
Follow-Up After Emergency Department Visit for Mental Illness (FUM)**:			
7-Day Follow-Up: 6-17 Years		38.75%	
18-64 Years		NA	
30-Day Follow-Up: 6-17 Years		61.25%	
18-64 Years		NA	
Follow-Up After Emergency Department Visit for Alcohol and Other Drug Abuse or De	pendence (FU	A):	
7-Day Follow-Up: 13-17 Years	NA	NA	
18+ Years	NA	NA	
Total	0.00%	3.03%	1
30-Day Follow-Up: 13-17 Years	NA	NA	
18+ Years	NA	NA	
Total	0.00%	9.09%	1
Diabetes Screening for People With Schizophrenia or Bipolar Disorder Who Are Using Antipsychotic Medication (SSD)*	78.05%	NA	
Diabetes Monitoring for People With Diabetes and Schizophrenia (SMD)*	NA	NA	
Cardiovascular Monitoring for People With Cardiovascular Disease and Schizophrenia (SMC)*	NA	NA	
Adherence to Antipsychotic Medications for Individuals With Schizophrenia (SAA)*	NA	NA	
Metabolic Monitoring for Children and Adolescents on Antipsychotics (APM)*:			
1-5 Years	NA	NA	
6-11 Years	23.38%	28.13%	1
12-17 Years	29.20%	37.59%	1
Total	27.83%	35.33%	1

	Ra	Rate	
Measure	2018	2019	Change 2018 to 2019
Medication Management			-
Annual Monitoring for Patients on Persistent Medications (MPM):			
ACE Inhibitors or ARBs	NA	NA	
Diuretics	NA	NA	
Total ⁺	74.19%	NA	
Overuse/Appropriateness			
Appropriate Treatment for Children With URI (URI)	82.99%	83.94%	†
Avoidance of Antibiotic Treatment in Adults with Acute Bronchitis (AAB)*	NA	NA	
Use of Imaging Studies for Low Back Pain (LBP)	74.24%	68.42%	+
Access/Availability of Care			
Adults' Access to Preventive/Ambulatory Health Services (AAP)*:			
20-44 Years	77.81%	76.81%	ŧ
45-64 Years	NA	NA	
65+ Years	NA	NA	
Total	77.81%	76.80%	+
Children and Adolescents' Access to Primary Care Practitioners (CAP):			
12-24 Months	91.80%	95.78%	1
25 Months-6 Years	84.51%	89.00%	1
7-11 Years	88.53%	95.66%	†
12-19 Years	85.06%	92.87%	†
Initiation and Engagement of AOD Abuse or Dependence Treatment (IET):			
IET: Initiation of AOD Treatment:			
13-17 Years: Alcohol	43.33%	NA	
Opioid	NA	NA	
Other Drug	41.94%	42.42%	•
Total	41.38%	43.59%	1

		Rate		Change 2018
Measure	20	18	2019	to 2019
18+ Years: Alcohol	Ν	IA	NA	
Opioid	Ν	IA	NA	
Other Drug	47.	73%	53.73%	
Total	48.5	57%	48.86%	
Initiation Total: Alcohol	48.9	94%	37.84%	+
Opioid	Ν	IA	NA	
Other Drug	44.3	34%	48.12%	
Total	44.4	10 %	46.39%	†
IET: Engagement of AOD Treatment:		· · · · · ·		-
13-17 Years: Alcohol	20.0	00%	NA	
Opioid	Ν	IA	NA	
Other Drug	18.	55%	24.24%	
Total	17.2	24%	24.36%	1
18+ Years: Alcohol	Ν	IA	NA	
Opioid	Ν	IA	NA	
Other Drug	11.3	36%	16.42%	
Total	11.4	43%	18.18%	1
Engagement Total: Alcohol	21.3	28%	16.22%	+
Opioid	Ν	IA	NA	
Other Drug	15.	57%	20.30%	
Total	14.8	30%	21.08%	1
Prenatal and Postpartum Care (PPC):				
Timeliness of Prenatal Care	81.6	66%	81.65%	+
Postpartum Care	65.	58%	69.95%	1
Use of First-Line Psychosocial Care for Children and Adolescent	ts on Antipsychotics (APP):			
1-5 Years		IA	NA	
6-11 Years	44.:	19%	NA	
12-17 Years	40.0	00%	40.96%	1
Total	40.6	59%	38.78%	+

Table 12. HEDIS 2019 CHIP Rates			
Measure		Rate	
	2018	2019	to 2019
Utilization			
Well-Child Visits in the First 15 Months of Life (W15): 6+ Visits	76.04%	76.39%	
Well-Child Visits in the Third, Fourth, Fifth, and Sixth Years of Life (W34)	59.57%	65.58%	↑
Adolescent Well-Care Visits (AWC)	40.39%	47.93%	†

* NCQA indicated trending with caution due to changes in measure specifications in 2019.

** NCQA indicated a break in trending to prior years due to significant changes in measure specifications in 2019

*** Since age stratification was added to this measure in 2019, trending with prior years is not possible.

† For this measure, the rate is not intended to indicate good or poor performance, but for informative purposes to monitor the population of current smokers.

For the Effectiveness of Care Measures presented in **Table 13**, a lower rate is an indication of better performance (**↑**). A decrease in rates from the prior year also indicates improvement.

Table 13. HEDIS 2019 CHIP Rates: Measures Where Lower Rates Indicate Better Performance				
Measure	Rate		Change 2018	
Measure	2018	2019	to 2019	
Effectiveness of Care Measures				
Diabetes				
Comprehensive Diabetes Care (CDC): HbA1c Poor Control (>9.0%)	80.00%	53.66%	†	
Overuse/Appropriateness				
Non-Recommended Cervical Cancer Screening in Adolescent Females (NCS)	0.92%	1.19%	+	
Use of Multiple Concurrent Antipsychotics in Children and Adolescents (APC):				
1–5 Years	NA	NA		
6–11 Years	5.00%	NA		
12–17 Years	1.18%	2.30%	+	
Total	2.17%	1.74%	1	
Use of Opioids at High Dosage (UOD) ⁺⁺		NA		

Table 13. HEDIS 2019 CHIP Rates: Measures Where Lower Rates Indicate Better Performance				
Manager	Rate		Change 2018	
Measure	2018	2019	to 2019	
Use of Opioids From Multiple Providers (UOP) ⁺⁺ :				
Multiple Prescribers		NA		
Multiple Pharmacies		NA		
Multiple Prescribers and Multiple Pharmacies		NA		
Risk of Continued Opioid Use (COU)*:				
≥15 days/30-day period		0.68%		
≥ 31 days/62-day period		0.12%		

†† In 2019 NCQA indicated break in trending due to measure results being displayed as percentage.

‡ First year measure in 2019

Table 14 and Table 15 show the CAHPS results for the CoverKids HPA. CAHPS definitions for measures apply to all lines of business.

Question	СКВС
1. Getting Needed Care (Always + Usually)	92.93%
2. Getting Care Quickly (Always + Usually)	95.21%
3. How Well Doctors Communicate (Always + Usually)	97.99%
4. Customer Service (Always + Usually)	88.99%
5. Shared Decision Making (Yes)	80.85%
6. Rating of All Health Care (9+10)	79.31%
7. Rating of Personal Doctor (9+10)	80.33%
8. Rating of Specialist Seen Most Often (9+10)	76.47%
9. Rating of Health Plan (9+10)	74.52%
10. Coordination of Care (Always + Usually)	85.62%
11. Access to Specialized Services (Always + Usually)	NA
12. Family-Centered Care: Personal Doctor Who Knows Child (Yes)	89.04%
13. Coordination of Care for Children With Chronic Conditions (Yes)	NA

Table 14. 2019 CAHPS 5.0H Child CHIP Survey Results (General Population)	
Question	СКВС
14. Family-Centered Care: Getting Needed Information (Always + Usually)	93.35%
15. Access to Prescription Medicines (Always + Usually)	96.00%

Table 15. 2019 CAHPS 5.0H Child CHIP Survey Results (Children with Chro	nic Conditions)
Question	СКВС
1. Getting Needed Care (Always + Usually)	89.57%
2. Getting Care Quickly (Always + Usually)	93.73%
3. How Well Doctors Communicate (Always + Usually)	96.46%
4. Customer Service (Always + Usually)	88.35%
5.Shared Decision Making (Yes)	85.97%
6. Rating of All Health Care (9+10)	74.53%
7. Rating of Personal Doctor (9+10)	80.06%
8.Rating of Specialist Seen Most Often (9+10)	75.68%
9. Rating of Health Plan (9+10)	73.06%
10. Coordination of Care (Always + Usually)	81.28%
11. Access to Specialized Services (Always + Usually)	NA
12. Family-Centered Care: Personal Doctor Who Knows Child (Yes)	92.37%
13. Coordination of Care for Children With Chronic Conditions (Yes)	77.90%
14. Family-Centered Care: Getting Needed Information (Always + Usually)	91.02%
15. Access to Prescription Medicines (Always + Usually)	95.24%

APPENDIX A | Medicaid Utilization Results and Benchmarks

Additional Utilization Measure Descriptions

Frequency of Selected Procedure (FSP)

FSP summarizes the utilization of frequently performed procedures that often show wide regional variation and have generated concern regarding potentially inappropriate utilization.

Ambulatory Care (AMB)

AMB summarizes utilization of ambulatory care in the following categories:

Outpatient Visits
 ED Visits

<u>Inpatient Utilization – General Hospital/Acute Care (IPU)</u> IPU summarizes utilization of acute IP care and services in the following categories:

- Total IP
 Surgery
- Medicine

Maternity

Identification of Alcohol and Other Drug Services (IAD)

IAD summarizes the number and percentage of members with an AOD claim who received the following chemical dependency services during the MY:

- Any services
- Outpatient or medication treatment
- IPTelehealth
- Intensive outpatient or partial hospitalization
- ♦ ED

Mental Health Utilization (MPT)

MPT summarizes the number and percentage of members receiving the following mental health services during the MY:

- Any services
 Outpatient
 - ♦ ED
- Telehealth

♦ IP

 Intensive outpatient or partial hospitalization

Antibiotic Utilization (ABX)

ABX summarizes the following data on outpatient utilization of antibiotic prescriptions during the MY, stratified by age and gender:

- Total number of and average (Avg.) number of antibiotic prescription per member per year (PMPY)
- Total and avg. days supplied for all antibiotic prescriptions
- Total number of prescriptions and avg. number of prescriptions PMPY for antibiotic of concern
- Percentage of antibiotic of concern for all antibiotic prescriptions
- Avg. number of antibiotics PMPY reported by drug class:
 - For selected 'antibiotics of concern'
 - For all other antibiotics

Standardized Healthcare-Associated Infection Ratio (HAI)

Measure was suspended and not collected for HEDIS 2019.

Utilization Measures: Medicaid Plan-Specific Rates

In **Table A**, cells are shaded gray for those measures that were not calculated or for which data were not reported.

Table A. H	IEDIS 2	019 Medi	caid Plan-	Specific R	ates: Utili	zation Mea	asures				
Measure by Age	Sex	AGE	AGM	AGW	BCE	ВСМ	BCW	TCS	UHCE	UHCM	UHCW
Well-Child	Visits in	the First 1	5 Months o	of Life (W1	5):	I	1			1	
0 Visits	NA	1.95%	0.97%	3.89%	1.11%	0.55%	2.23%	7.30%	1.70%	0.49%	2.19%
1 Visits	NA	2.43%	1.70%	2.68%	1.39%	1.09%	4.71%	1.70%	2.19%	0.73%	4.14%
2 Visits	NA	3.65%	2.19%	5.60%	1.94%	1.37%	2.23%	4.62%	1.95%	2.68%	3.65%
3 Visits	NA	4.14%	2.68%	4.38%	3.61%	5.46%	4.96%	5.84%	3.89%	3.16%	6.33%
4 Visits	NA	5.60%	3.65%	8.03%	6.11%	7.38%	13.65%	11.68%	6.81%	7.06%	10.46%
5 Visits	NA	9.49%	9.49%	15.82%	13.06%	15.30%	15.14%	16.30%	9.98%	14.36%	16.79%
6 or More Visits	NA	72.75%	79.32%	59.61%	72.78%	68.85%	57.07%	52.55%	73.48%	71.53%	56.45%
				Frequen	cy of Selec	ted Proced	ures (FSP)				
Bariatric w	eight lo	ss surgery:	Procedure	s/1,000 M	ember Yea	rs					
0-19		0.00	0.00	0.00	0.00	0.00	0.00	0.00	0.00	0.00	0.00
20-44	М	0.03	0.04	0.00	0.01	0.07	0.01	0.00	0.06	0.08	0.06
45-64		0.06	0.03	0.00	0.05	0.04	0.02	0.00	0.03	0.06	0.01
0-19		0.00	0.00	0.00	0.00	0.00	0.00	0.00	0.00	0.00	0.00
20-44	F	0.19	0.20	0.03	0.19	0.21	0.19	0.00	0.20	0.23	0.16
45-64		0.08	0.11	0.02	0.17	0.30	0.12	0.00	0.17	0.18	0.12
Tonsillecto	my: Pro	cedures/1	,000 Memb	er Years							
0-9	M&F	1.05	0.75	0.53	1.19	0.84	0.68	1.19	1.20	0.88	0.63
10-19	Mai	0.50	0.38	0.28	0.50	0.38	0.34	0.35	0.49	0.33	0.34
Hysterecto	my—Ab	dominal (A) and Vagir	nal (V): Pro	cedures/1	,000 Memb	er Years				
15–44 (A)	F	0.08	0.08	0.15	0.09	0.10	0.16	0.00	0.07	0.08	0.12
45-64 (A)		0.14	0.11	0.30	0.13	0.14	0.24	0.00	0.09	0.20	0.19
15-44 (V)	F	0.21	0.16	0.10	0.21	0.14	0.10	0.01	0.21	0.14	0.05

Table A. F	EDIS 2	2019 Medi	caid Plan-	Specific R	ates: Utili	zation Me	asures				
Measure by Age	Sex	AGE	AGM	AGW	BCE	всм	BCW	TCS	UHCE	UHCM	UHCW
45-64 (V)		0.18	0.13	0.09	0.13	0.18	0.10	0.22	0.15	0.09	0.07
Cholecyste	ctomy-	-Open (O) a	and Closed	(C)/Laparo	scopic: Pro	ocedures/1	,000 Memb	er Years			
30-64 (0)	М	0.02	0.06	0.02	0.02	0.04	0.04	0.10	0.04	0.02	0.04
15–44 (0)	F	0.00	0.01	0.01	0.01	0.01	0.02	0.02	0.01	0.02	0.00
45-64 (0)		0.04	0.01	0.05	0.02	0.06	0.02	0.00	0.02	0.03	0.04
30-64 (C)	М	0.40	0.29	0.21	0.41	0.33	0.20	0.50	0.46	0.29	0.19
15-44 (C)	F	0.79	0.65	0.45	0.99	0.70	0.60	0.42	0.88	0.71	0.51
45-64 (C)		0.67	0.44	0.45	0.55	0.49	0.52	0.45	0.83	0.66	0.42
Back Surge	ery: Pro	cedures/1,	000 Membe	er Years							
20 44	М	0.12	0.27	0.11	0.35	0.33	0.24	0.00	0.32	0.39	0.22
20-44	F	0.14	0.26	0.04	0.25	0.27	0.12	0.03	0.24	0.33	0.12
45-64	М	0.37	0.75	0.17	0.73	1.35	0.40	0.00	0.65	0.81	0.43
45-04	F	0.43	0.78	0.22	0.65	1.02	0.41	0.22	0.79	0.92	0.34
Mastectom	y: Proce	edures/1,0	00 Member	Years							
15-44	F	0.02	0.03	0.02	0.06	0.02	0.02	0.00	0.03	0.06	0.02
45-64	'	0.10	0.22	0.08	0.52	0.32	0.30	0.00	0.11	0.26	0.13
Lumpector	ny: Proc	edures/1,0	000 Membe	r Years							
15-44	F	0.08	0.07	0.12	0.13	0.13	0.16	0.05	0.09	0.09	0.11
45-64		0.18	0.29	0.23	0.41	0.37	0.51	0.22	0.23	0.33	0.30
				An	nbulatory C	are: Total (AMB)				
Total: Visit			1	074.00	10.0.00			246.26		270.00	222.44
Outpatient*		302.09	354.16	271.29	426.80	364.54	361.66	346.28	390.14	379.99	328.14
ED		68.19	56.95	60.80	77.22	68.80	73.40	58.29	69.30	60.65	64.58
Tabal	tion:		Inpatient	t Utilization	-General	Hospital/Ac	cute Care: 1	otal (IPU)	*		
Total Inpat		Monthe									
	member	4.94	5.20	5.22	8.10	7.12	7.64	6.57	6.72	5.67	5.67
Discharges		4.94	5.20	J.22	0.10	/.12	7.04	0.57	0.72	5.07	5.07

Table A. H	Table A. HEDIS 2019 Medicaid Plan-Specific Rates: Utilization Measures										
Measure by Age	Sex	AGE	AGM	AGW	BCE	ВСМ	BCW	TCS	UHCE	UHCM	UHCW
Days		22.45	22.68	24.66	33.55	28.59	32.97	39.25	32.29	26.80	29.03
Length of S	Stay (Lo	S): Averag	e # of Days	3							
Average LoS	5	4.55	4.36	4.72	4.14	4.02	4.32	5.98	4.81	4.72	5.12
Medicine											
Per 1,000 l	1 ember	Months									
Discharges		1.94	1.97	1.73	3.24	2.74	2.77	4.02	3.37	2.45	2.45
Days		9.04	9.08	7.73	14.06	11.86	11.30	19.41	17.22	12.86	14.14
LoS: Avera	ge # of	Days	I							1	I
Average LoS	5	4.65	4.60	4.46	4.34	4.32	4.08	4.82	5.11	5.25	5.77
Surgery											
Per 1,000 I	1embe r	Months	1							1	I
Discharges		1.16	1.00	1.13	1.69	1.31	1.58	1.83	1.55	1.13	1.19
Days		8.90	7.46	10.86	11.62	8.67	13.28	17.90	10.32	7.12	9.39
LoS: Avera	ge # of	Days									
Average LoS	5	7.64	7.46	9.61	6.89	6.60	8.41	9.77	6.66	6.29	7.90
Maternity											
Per 1,000 l	1ember	Months									
Discharges		2.71	3.59	3.74	4.90	4.82	5.15	1.14	2.73	3.36	3.22
Days		6.68	9.86	9.63	12.18	12.72	13.15	3.14	7.22	10.96	8.69
LoS: Avera	ge # of	Days									
Average LoS	5	2.47	2.75	2.57	2.48	2.64	2.55	2.74	2.64	3.26	2.70
			Identifica	ation of Alc	ohol and O	ther Drug S	Services: To	otal (IAD)*	*		
Any Service	es										
	м	5.06%	3.99%	3.41%	4.45%	3.95%	3.09%	3.64%	5.71%	4.49%	3.45%
Total	F	6.13%	5.28%	3.19%	6.68%	5.65%	3.77%	3.31%	6.58%	5.72%	3.26%
	M&F	5.66%	4.73%	3.28%	5.78%	4.95%	3.51%	3.50%	6.21%	5.21%	3.34%

Table A. H	EDIS 2	019 Medi	caid Plan-	Specific R	ates: Utili	zation Mea	asures				
Measure by Age	Sex	AGE	AGM	AGW	BCE	ВСМ	BCW	TCS	UHCE	UHCM	UHCW
Inpatient											
	м	1.59%	1.28%	1.34%	1.41%	1.49%	1.28%	0.85%	1.56%	1.28%	1.26%
Total	F	1.86%	1.63%	0.97%	2.21%	2.03%	1.19%	0.99%	1.75%	1.52%	0.99%
	M&F	1.74%	1.48%	1.13%	1.89%	1.81%	1.23%	0.91%	1.67%	1.42%	1.10%
Intensive											
	м	1.02%	0.54%	0.60%	0.35%	0.45%	0.28%	0.54%	0.83%	0.94%	0.45%
Total	F	1.41%	0.78%	0.62%	0.67%	0.67%	0.42%	0.55%	1.13%	1.35%	0.49%
	M&F	1.24%	0.68%	0.61%	0.54%	0.58%	0.37%	0.54%	1.00%	1.18%	0.47%
Outpatient/Medication											
	м	3.49%	2.76%	1.95%	2.97%	2.43%	1.73%	2.32%	4.07%	3.04%	1.81%
Total	F	4.43%	3.82%	1.91%	4.63%	3.70%	2.20%	2.05%	4.92%	4.13%	1.76%
	M&F	4.02%	3.37%	1.93%	3.96%	3.17%	2.02%	2.21%	4.56%	3.68%	1.78%
ED											
	м	1.87%	1.21%	1.46%	1.10%	1.21%	1.00%	0.88%	1.89%	1.73%	1.43%
Total	F	2.10%	1.40%	1.32%	1.38%	1.40%	1.19%	0.89%	1.99%	2.09%	1.23%
	M&F	2.00%	1.32%	1.38%	1.27%	1.32%	1.11%	0.89%	1.95%	1.94%	1.31%
Telehealth											
	М	0.12%	0.08%	0.05%	0.12%	0.09%	0.06%	0.26%	0.09%	0.10%	0.03%
Total	F	0.19%	0.15%	0.06%	0.15%	0.15%	0.10%	0.14%	0.12%	0.11%	0.03%
	M&F	0.16%	0.12%	0.05%	0.14%	0.13%	0.09%	0.21%	0.11%	0.11%	0.03%
				Mental	Health Utili	zation: Tota	al (MPT)**				
Any Service	s**										
	М	13.10%	11.83%	7.93%	13.28%	12.06%	8.88%	33.09%	13.32%	12.33%	8.89%
Total	F	13.32%	13.03%	7.78%	13.67%	12.17%	9.14%	27.26%	14.24%	13.34%	8.76%
	M&F	13.22%	12.52%	7.84%	13.51%	12.12%	9.04%	30.67%	13.85%	12.92%	8.82%

Table A. H	IEDIS 2	019 Medi	caid Plan-	Specific R	ates: Utili	zation Mea	asures				
Measure by Age	Sex	AGE	AGM	AGW	BCE	ВСМ	BCW	TCS	UHCE	UHCM	UHCW
Inpatient			1				1			I	
	М	0.96%	0.79%	1.15%	0.90%	0.96%	1.02%	2.57%	0.92%	0.89%	1.13%
Total	F	1.09%	0.98%	1.03%	1.15%	1.04%	1.13%	2.74%	1.09%	1.02%	1.04%
	M&F	1.03%	0.90%	1.08%	1.05%	1.01%	1.09%	2.64%	1.02%	0.96%	1.07%
Intensive											
	М	3.59%	1.91%	2.58%	0.09%	0.20%	0.25%	0.43%	3.69%	4.70%	3.11%
Total	F	3.94%	2.34%	2.70%	0.12%	0.30%	0.26%	0.65%	3.99%	5.53%	3.07%
	M&F	3.79%	2.16%	2.65%	0.11%	0.26%	0.25%	0.52%	3.86%	5.19%	3.09%
Outpatient	:		1	1		1	1			1	
Total	М	12.81%	11.60%	7.44%	13.00%	11.75%	8.58%	32.34%	12.96%	11.98%	8.16%
	F	13.01%	12.77%	7.33%	13.31%	11.77%	8.75%	26.67%	13.81%	12.95%	8.09%
	M&F	12.92%	12.28%	7.38%	13.18%	11.76%	8.68%	29.98%	13.46%	12.55%	8.12%
ED			1	1		1	1			1	
	М	3.51%	1.83%	2.36%	0.00%	0.03%	0.00%	0.03%	3.78%	4.67%	3.01%
Total	F	3.89%	2.25%	2.50%	0.01%	0.02%	0.01%	0.04%	4.12%	5.56%	3.04%
	M&F	3.72%	2.07%	2.44%	0.01%	0.03%	0.00%	0.03%	3.97%	5.19%	3.03%
Telehealth			1	1		1	1			1	
	М	0.22%	0.13%	0.13%	0.25%	0.19%	0.18%	1.14%	0.09%	0.15%	0.12%
Total	F	0.27%	0.18%	0.13%	0.30%	0.21%	0.26%	0.74%	0.16%	0.17%	0.10%
	M&F	0.25%	0.16%	0.13%	0.28%	0.20%	0.23%	0.98%	0.13%	0.16%	0.11%
				Anti	biotic Utiliz	ation: Tota	I (ABX)				
Antibiotic	Utilizatio	on									
Average Se	cripts PN	1PY for Ant	tibiotics								
	М	0.81	0.77	0.60	0.71	0.77	0.68	0.69	0.94	0.81	0.69
Total	F	1.15	1.11	1.02	0.77	1.12	1.12	0.91	1.34	1.13	1.07
	M&F	1.00	0.96	0.85	0.75	0.97	0.95	0.78	1.17	0.99	0.92

APPENDIX A	Utilization Measur	re Medicaid Results a	and Benchmarks
-------------------	--------------------	-----------------------	----------------

Table A. H	IEDIS 2	019 Medi	caid Plan-	Specific R	ates: Utili	zation Mea	asures				
Measure by Age	Sex	AGE	AGM	AGW	BCE	ВСМ	BCW	TCS	UHCE	UHCM	UHCW
Average Da	ays Sup	plied per A	ntibiotic Sc	ript					-		
	м	9.59	9.69	9.64	9.59	9.66	9.64	11.04	9.71	9.81	9.67
Total	F	8.93	8.87	8.46	9.10	8.82	8.59	10.54	9.12	8.92	8.61
	M&F	9.16	9.14	8.80	9.29	9.10	8.88	10.80	9.32	9.22	8.93
Average Scripts PMPY for Antibiotics of Concern											
	м	0.38	0.33	0.26	0.34	0.33	0.31	0.30	0.46	0.36	0.30
Total	F	0.51	0.46	0.39	0.35	0.46	0.46	0.36	0.63	0.48	0.44
	M&F	0.45	0.41	0.34	0.35	0.41	0.40	0.32	0.56	0.43	0.38
Percentage of Antibiotics of Concern of All Antibiotic Scripts											
	м	47.17%	42.91%	43.12%	47.75%	42.74%	45.32%	42.75%	49.00%	44.24%	43.92%
Total	F	44.18%	41.71%	38.49%	45.53%	41.41%	41.34%	39.36%	46.91%	42.64%	40.82%
	M&F	45.24%	42.11%	39.84%	46.39%	41.84%	42.46%	41.11%	47.61%	43.18%	41.76%
Antibiotics	of Conc	ern Utiliza	tion (Avera	ge Scripts	PMPY)						
Quinolones	5										
	м	0.03	0.03	0.02	0.02	0.02	0.02	0.01	0.04	0.03	0.03
Total	F	0.06	0.06	0.05	0.03	0.05	0.06	0.02	0.09	0.07	0.07
	M&F	0.04	0.04	0.04	0.02	0.04	0.04	0.02	0.07	0.05	0.05
Cephalosp	orins 2n	d–4th Gen	eration								
	м	0.09	0.09	0.06	0.11	0.10	0.08	0.09	0.11	0.09	0.07
Total	F	0.10	0.09	0.06	0.09	0.09	0.07	0.10	0.12	0.10	0.06
	M&F	0.10	0.09	0.06	0.10	0.09	0.08	0.09	0.12	0.10	0.06
Azithromy	cins and		nycins							1	
	м	0.13	0.10	0.08	0.11	0.10	0.10	0.09	0.15	0.11	0.09
Total	F	0.17	0.15	0.14	0.11	0.16	0.17	0.12	0.21	0.16	0.15
	M&F	0.15	0.13	0.11	0.11	0.14	0.14	0.10	0.18	0.14	0.13

APPENDIX A	Utilization	Measure	Medicaid	Results	and	Benchmarks
-------------------	-------------	---------	----------	----------------	-----	------------

Table A. HEDIS 2019 Medicaid Plan-Specific Rates: Utilization Measures											
Measure by Age	Sex	AGE	AGM	AGW	BCE	ВСМ	BCW	TCS	UHCE	UHCM	UHCW
Amoxicilli	n/Clavul	anates		·							·
	м	0.10	0.08	0.06	0.09	0.09	0.08	0.08	0.11	0.09	0.07
Total	F	0.13	0.11	0.09	0.09	0.11	0.11	0.08	0.15	0.11	0.10
	M&F	0.11	0.10	0.08	0.09	0.10	0.10	0.08	0.13	0.11	0.09
Ketolides										·	
	М	0.00	0.00	0.00	0.00	0.00	0.00	0.00	0.00	0.00	0.00
Total	F	0.00	0.00	0.00	0.00	0.00	0.00	0.00	0.00	0.00	0.00
	M&F	0.00	0.00	0.00	0.00	0.00	0.00	0.00	0.00	0.00	0.00
Clindamycins											
	М	0.03	0.03	0.03	0.02	0.02	0.03	0.03	0.04	0.03	0.03
Total	F	0.06	0.05	0.06	0.03	0.05	0.06	0.03	0.06	0.05	0.06
	M&F	0.05	0.04	0.05	0.03	0.04	0.05	0.03	0.05	0.04	0.05
Misc. Antil	biotics of	f Concern									
	М	0.00	0.00	0.00	0.00	0.00	0.00	0.00	0.00	0.00	0.00
Total	F	0.00	0.00	0.00	0.00	0.00	0.00	0.00	0.00	0.00	0.00
	M&F	0.00	0.00	0.00	0.00	0.00	0.00	0.00	0.00	0.00	0.00
All Other A	Antibiotio	s Utilizatio	on (Average	e Scripts Pl	MPY)						
Absorbabl	e Sulfon	amides		-						-	
	М	0.06	0.05	0.04	0.04	0.04	0.04	0.06	0.06	0.05	0.04
Total	F	0.10	0.09	0.08	0.06	0.09	0.08	0.09	0.11	0.09	0.08
	M&F	0.08	0.07	0.06	0.05	0.07	0.07	0.07	0.09	0.07	0.07
Aminoglyc	osides										
	М	0.00	0.00	0.00	0.00	0.00	0.00	0.00	0.00	0.00	0.00
Total	F	0.00	0.00	0.00	0.00	0.00	0.00	0.01	0.00	0.00	0.00
	M&F	0.00	0.00	0.00	0.00	0.00	0.00	0.01	0.00	0.00	0.00

Table A. H	HEDIS 2	019 Medi	caid Plan-	Specific R	ates: Utili	zation Mea	asures				
Measure by Age	Sex	AGE	AGM	AGW	BCE	ВСМ	BCW	TCS	UHCE	UHCM	UHCW
1st Genera	ation Cep	ohalosporir	าร	<u>.</u>		<u>'</u>	<u>.</u>			<u>.</u>	<u>.</u>
	м	0.05	0.06	0.04	0.04	0.06	0.04	0.04	0.06	0.06	0.05
Total	F	0.08	0.09	0.07	0.05	0.09	0.07	0.06	0.09	0.09	0.07
	M&F	0.07	0.08	0.05	0.04	0.08	0.06	0.05	0.08	0.08	0.06
Lincosamides											
	м	0.00	0.00	0.00	0.00	0.00	0.00	0.00	0.00	0.00	0.00
Total	F	0.00	0.00	0.00	0.00	0.00	0.00	0.00	0.00	0.00	0.00
	M&F	0.00	0.00	0.00	0.00	0.00	0.00	0.00	0.00	0.00	0.00
Macrolides	s (not az	ith. or clar	ith.)	-			-			-	-
	м	0.00	0.00	0.00	0.00	0.00	0.00	0.01	0.00	0.00	0.00
Total	F	0.00	0.00	0.00	0.00	0.00	0.00	0.02	0.00	0.00	0.00
	M&F	0.00	0.00	0.00	0.00	0.00	0.00	0.01	0.00	0.00	0.00
Penicillins											
	м	0.27	0.29	0.22	0.27	0.30	0.25	0.23	0.28	0.29	0.24
Total	F	0.28	0.28	0.24	0.22	0.29	0.26	0.26	0.28	0.28	0.25
	M&F	0.27	0.28	0.23	0.24	0.30	0.26	0.25	0.28	0.29	0.25
Tetracyclin	nes										
	м	0.04	0.03	0.03	0.02	0.03	0.03	0.03	0.06	0.04	0.04
Total	F	0.06	0.05	0.05	0.03	0.05	0.06	0.03	0.09	0.06	0.06
	M&F	0.05	0.04	0.04	0.03	0.04	0.05	0.03	0.08	0.05	0.05
Misc. Antil	piotics										
	М	0.01	0.01	0.01	0.01	0.01	0.01	0.01	0.02	0.01	0.01
Total	F	0.12	0.13	0.19	0.06	0.14	0.18	0.09	0.13	0.13	0.17
	M&F	0.07	0.08	0.12	0.04	0.08	0.11	0.04	0.08	0.08	0.10

* NCQA indicated trending with caution due to changes in measure specifications in 2019.

** NCQA indicated a break in trending to prior years due to significant changes in measure specifications in 2019.

Table B1. H	IEDIS 2019 M	CO Medicaid	Population	Reported	in Member	Months by A	Age and Se	ex—AG	
		AGE			AGM			AGW	
Age Group	Male	Female	Total	Male	Female	Total	Male	Female	Total
<1	18505	17733	36,238	35441	33646	69,087	19499	18857	38,356
1-4	81830	78572	160,402	130599	126674	257,273	85315	81493	166,808
5-9	101998	99803	201,801	146104	142995	289,099	112249	112416	224,665
10-14	105139	101444	206,583	119218	116871	236,089	92482	93119	185,601
15-17	51232	52316	103,548	57881	58182	116,063	43491	45260	88,751
18-19	19105	23485	42,590	34719	39978	74,697	18250	21539	39,789
0-19	377,809	373,353	751,162	523,962	518,346	1,042,308	371,286	372,684	743,970
Subtotal	68.78%	53.04%	59.94%	73.43%	52.96%	61.59%	75.25%	53.33%	62.40%
20-24	22417	50185	72,602	21117	62930	84,047	20501	55562	76,063
25-29	17979	64618	82,597	19578	84238	103,816	10855	71240	82,095
30-34	21716	57204	78,920	22262	82745	105,007	12860	62587	75,447
35-39	22920	47886	70,806	25511	73419	98,930	14036	40721	54,757
40-44	19103	33021	52,124	22288	49468	71,756	11602	25137	36,739
20-44	104,135	252,914	357,049	110,756	352,800	463,556	69,854	255,247	325,101
Subtotal	18.96%	35.93%	28.49%	15.52%	36.04%	27.39%	14.16%	36.52%	27.27%
45-49	16032	23289	39,321	19268	32732	52,000	9658	19130	28,788
50-54	16034	19908	35,942	17463	23251	40,714	10670	16755	27,425
55-59	18099	17661	35,760	19090	21142	40,232	15002	16446	31,448
60-64	13250	11231	24,481	14318	15791	30,109	12723	12064	24,787
45-64	63,415	72,089	135,504	70,139	92,916	163,055	48,053	64,395	112,448
Subtotal	11.54%	10.24%	10.81%	9.83%	9.49%	9.63%	9.74%	9.21%	9.43%

Table B1. H	IEDIS 2019 M	CO Medicaid	l Population	Reported	in Member	Months by A	Age and Se	ex—AG		
		AGE			AGM		AGW			
Age Group	Male	Female	Total	Male	Female	Total	Male	Female	Total	
65-69	2524	2655	5,179	4263	5996	10,259	2828	3452	6,280	
70-74	723	1150	1,873	2412	3643	6,055	587	1425	2,012	
75-79	399	731	1,130	1198	1996	3,194	483	758	1,241	
80-84	169	471	640	550	1770	2,320	138	395	533	
85-89	114	313	427	155	926	1,081	96	222	318	
≥90	13	219	232	102	397	499	67	258	325	
≥65	3,942	5,539	9,481	8,680	14,728	23,408	4,199	6,510	10,709	
Subtotal	0.72%	0.79%	0.76%	1.22%	1.50%	1.38%	0.85%	0.93%	0.90%	
Total	549,301	703,895	1,253,196	713,537	978,790	1,692,327	493,392	698,836	1,192,228	

Table B2	Table B2. HEDIS 2019 MCO Medicaid Population Reported in Member Months by Age and Sex—BC and TCS												
Age		BCE		ВСМ				BCW		TCS			
Group	Male	Female	Total	Male	Female	Total	Male	Female	Total	Male	Female	Total	
<1	47979	44802	92,781	36191	35276	71,467	38882	37446	76,328	5864	5354	11,218	
1-4	151936	146060	297,996	120061	116519	236,580	104461	101357	205,818	49331	41217	90,548	
5-9	154143	149628	303,771	131991	128922	260,913	116731	114216	230,947	81316	51107	132,423	
10-14	140012	136339	276,351	133370	131405	264,775	101340	102554	203,894	89473	54876	144,349	
15-17	69916	69495	139,411	60990	62424	123,414	49915	53398	103,313	65225	39484	104,709	
18-19	39277	46239	85,516	22697	27281	49,978	28587	36245	64,832	40533	25675	66,208	
0-19	603,263	592,563	1,195,826	505,300	501,827	1,007,127	439,916	445,216	885,132	331,742	217,713	549,455	
Subtotal	73.72%	49.24%	59.15%	78.05%	54.81%	64.44%	77.39%	50.26%	60.87%	91.67%	84.60%	88.73%	

Table B2	. HEDIS 2	019 MCO M	ledicaid Po	pulation	Reported	in Member	Months I	by Age and	Sex—BC a	nd TCS		
Age		BCE			BCM			BCW			TCS	
Group	Male	Female	Total	Male	Female	Total	Male	Female	Total	Male	Female	Total
20-24	26120	91901	118,021	20675	69566	90,241	20192	66769	86,961	17786	14422	32,208
25-29	16204	112242	128,446	13266	88868	102,134	10330	80048	90,378	2373	6342	8,715
30-34	24070	100652	124,722	18657	76777	95,434	14147	73814	87,961	2508	6568	9,076
35-39	28317	86368	114,685	20522	60924	81,446	15922	72251	88,173	2364	4789	7,153
40-44	26764	61383	88,147	15856	38155	54,011	13344	45702	59,046	1561	2881	4,442
20-44	121,475	452,546	574,021	88,976	334,290	423,266	73,935	338,584	412,519	26,592	35,002	61,594
Subtotal	14.84%	37.60%	28.39%	13.74%	36.51%	27.08%	13.01%	38.23%	28.37%	7.35%	13.60%	9.95%
45-49	24140	45141	69,281	14020	26600	40,620	11825	29050	40,875	1145	1708	2,853
50-54	22264	38701	60,965	13035	21727	34,762	12847	24273	37,120	973	1262	2,235
55-59	23113	34582	57,695	14101	17756	31,857	13767	22072	35,839	816	856	1,672
60-64	17800	26581	44,381	11090	11831	22,921	11954	17860	29,814	561	689	1,250
45-64	87,317	145,005	232,322	52,246	77,914	130,160	50,393	93,255	143,648	3,495	4,515	8,010
Subtotal	10.67%	12.05%	11.49%	8.07%	8.51%	8.33%	8.87%	10.53%	9.88%	0.97%	1.75%	1.29%
65-69	3329	6577	9,906	315	449	764	2605	3948	6,553	52	36	88
70-74	1658	3178	4,836	130	291	421	883	2087	2,970	0	65	65
75-79	806	1859	2,665	211	207	418	332	1147	1,479	2	24	26
80-84	370	948	1,318	102	265	367	235	831	1,066	16	3	19
85-89	98	583	681	39	182	221	122	421	543	0	0	0
≥90	45	182	227	77	119	196	23	276	299	1	0	1
≥65	6,306	13,327	19,633	874	1,513	2,387	4,200	8,710	12,910	71	128	199
Subtotal	0.77%	1.11%	0.97%	0.14%	0.17%	0.15%	0.74%	0.98%	0.89%	0.02%	0.05%	0.03%
Total	818,361	1,203,441	2,021,802	647,396	915,544	1,562,940	568,444	885,765	1,454,209	361,900	257,358	619,258

Table B3. H	EDIS 2019 M	CO Medicaic	Population	Reported	in Member	Months by A	ge and Se	ex—UHC	
		UHCE			UHCM			UHCW	
Age Group	Male	Female	Total	Male	Female	Total	Male	Female	Total
<1	26147	24710	50,857	37730	35436	73,166	24198	23371	47,569
1-4	98797	91880	190,677	138174	132993	271,167	93401	90243	183,644
5–9	127773	124413	252,186	149908	146801	296,709	112705	111008	223,713
10-14	116700	114551	231,251	129400	127628	257,028	97460	97977	195,437
15–17	60005	60199	120,204	61961	61664	123,625	47890	48141	96,031
18-19	34469	39284	73,753	37108	41315	78,423	27176	33000	60,176
0–19	463,891	455,037	918,928	554,281	545,837	1,100,118	402,830	403,740	806,570
Subtotal	61.78%	43.94%	51.44%	69.03%	47.88%	56.62%	68.13%	46.53%	55.29%
20-24	23661	61206	84,867	23118	71451	94,569	19723	55767	75,490
25-29	23195	76268	99,463	19388	93374	112,762	16383	77850	94,233
30-34	24452	71722	96,174	25230	90328	115,558	15415	61739	77,154
35-39	28707	71143	99,850	30015	83248	113,263	16404	60669	77,073
40-44	28728	56766	85,494	27009	54874	81,883	17806	45553	63,359
20-44	128,743	337,105	465,848	124,760	393,275	518,035	85,731	301,578	387,309
Subtotal	17.15%	32.55%	26.08%	15.54%	34.49%	26.66%	14.50%	34.76%	26.55%
45-49	29519	46923	76,442	25297	41909	67,206	16802	32268	49,070
50-54	29828	40941	70,769	24155	34451	58,606	18237	26535	44,772
55-59	31037	40524	71,561	24601	34017	58,618	21680	25891	47,571
60-64	27159	32621	59,780	19500	27113	46,613	18598	22300	40,898
45-64	117,543	161,009	278,552	93,553	137,490	231,043	75,317	106,994	182,311
Subtotal	15.65%	15.55%	15.59%	11.65%	12.06%	11.89%	12.74%	12.33%	12.50%
65-69	16957	24229	41,186	11194	18907	30,101	11982	15533	27,515
70-74	10322	17653	27,975	7880	13387	21,267	6656	11261	17,917
75-79	6692	13945	20,637	4856	10336	15,192	4352	9267	13,619
80-84	3684	11006	14,690	3654	8280	11,934	2208	7645	9,853
85-89	1877	8212	10,089	1926	6802	8,728	1364	6198	7,562
≥90	1161	7357	8,518	895	5786	6,681	815	5441	6,256
≥65	40,693	82,402	123,095	30,405	63,498	93,903	27,377	55,345	82,722
Subtotal	5.42%	7.96%	6.89%	3.79%	5.57%	4.83%	4.63%	6.38%	5.67%
Total	750,870	1,035,553	1,786,423	802,999	1,140,100	1,943,099	591,255	867,657	1,458,912

APPENDIX C | Measure Reporting Options

Table C presents the reporting options for each measure: administrative and/or hybrid. Currently, when the hybrid option is available, TennCare MCOs are required to use the hybrid method.

Table C. 2019 Measure Reporting Options: Administrative/Hybrid		
Measure	Administrative	Hybrid
HEDIS Effectiveness of Care		
Prevention and Screening		
Adult BMI Assessment (ABA)	\checkmark	✓
Weight Assessment and Counseling for Nutrition and Physical Activity for Children/Adolescents (WCC)	\checkmark	✓
Childhood Immunization Status (CIS)	\checkmark	✓
Immunizations for Adolescents (IMA)	✓	✓
Lead Screening in Children (LSC)	✓	1
Breast Cancer Screening (BCS)	✓	
Cervical Cancer Screening (CCS)	✓	1
Chlamydia Screening in Women (CHL)	✓	
Respiratory Conditions		
Appropriate Testing for Children With Pharyngitis (CWP)	✓	
Use of Spirometry Testing in the Assessment and Diagnosis of COPD (SPR)	✓	
Pharmacotherapy Management of COPD Exacerbation (PCE)	√	
Medication Management for People With Asthma (MMA)	√	
Asthma Medication Ratio (AMR)	✓	
Cardiovascular Conditions		
Controlling High Blood Pressure (CBP)		✓
Persistence of Beta-Blocker Treatment After a Heart Attack (PBH)	✓	
Statin Therapy for Patients with Cardiovascular Disease (SPC)	✓	
Diabetes		
Comprehensive Diabetes Care (CDC)	✓	1
Statin Therapy for Patients with Diabetes (SPD)	✓	

APPENDIX C | Measure Reporting Options

Table C. 2019 Measure Reporting Options: Administrative/Hybrid		
Measure	Administrative	Hybrid
Musculoskeletal Conditions		
Disease-Modifying Anti-Rheumatic Drug Therapy for Rheumatoid Arthritis (ART)	✓	
Behavioral Health		
Antidepressant Medication Management (AMM)	√	
Follow-Up Care for Children Prescribed ADHD Medication (ADD)	✓	
Follow-Up After Hospitalization for Mental Illness (FUH)	✓	
Follow-Up After Emergency Department Visit for Mental Illness (FUM)	✓	
Follow-Up After Emergency Department Visit for Alcohol and Other Drug Dependence (FUA)	✓	
Diabetes Screening for People With Schizophrenia or Bipolar Disorder Who Are Using Antipsychotic Medication (SSD)	1	
Diabetes Monitoring for People With Diabetes and Schizophrenia (SMD)	✓	
Cardiovascular Monitoring for People With Cardiovascular Disease and Schizophrenia (SMC)	✓	
Adherence to Antipsychotic Medications for Individuals With Schizophrenia (SAA)	✓	
Metabolic Monitoring for Children and Adolescents on Antipsychotics (APM)	√	
Medication Management		
Annual Monitoring for Patients on Persistent Medications (MPM)	✓	
Overuse/Appropriateness		
Non-Recommended Cervical Cancer Screening in Adolescent Females (NCS)	✓	
Appropriate Treatment for Children With Upper Respiratory Infection (URI)	✓	
Avoidance of Antibiotic Treatment in Adults With Acute Bronchitis (AAB)	√	
Use of Imaging Studies for Low Back Pain (LBP)	√	
Use of Multiple Concurrent Antipsychotics in Children and Adolescents (APC)	✓	
Use of Opioid at High Dosage (UOD)	√	
Use of Opioids From Multiple Providers (UOP)	√	
Risk of Continued Opioid Use (COU)	√	
Measures Collected Through CAHPS Health Plan Survey		
Flu vaccinations for adults ages 18 to 64 (FVA)		
Medical Assistance With Smoking Cessation (MSC)		

APPENDIX C | Measure Reporting Options

Table C. 2019 Measure Reporting Options: Administrative/Hybrid		
Measure	Administrative	Hybrid
HEDIS Access/Availability of Care Measures		
Adults' Access to Preventive/Ambulatory Health Services (AAP)	✓	
Children and Adolescents' Access to Primary Care Practitioners (CAP)	✓	
Initiation and Engagement of Alcohol and Other Drug (AOD) Dependence Treatment (IET)	✓	
Prenatal and Postpartum Care (PPC)	✓	✓
Use of First-Line Psychosocial Care for Children and Adolescents on Antipsychotics (APP)	✓	
HEDIS Utilization and Risk-Adjusted Utilization Measures		
Well-Child Visits in the First 15 Months of Life (W15)	✓	✓
Well-Child Visits in the Third, Fourth, Fifth, and Sixth Years of Life (W34)	✓	✓
Adolescent Well-Care Visits (AWC)	✓	✓

APPENDIX D | CHIP Utilization and HPA Descriptive Information

In the tables of this appendix, rates reported are for **CKBC**, the only HPA during HEDIS 2019. Cells are shaded gray for those measures that were not calculated or for which data were not reported. <u>HEDIS definitions</u> for measures apply to all lines of business.

Additional Utilization Measures: CHIP Plan-Specific (HPA) Rates

Table D1	. HEDIS	2019 Utilizatio	n Measures: CHIP	Plan-Sp	pecific Rat	es for the H	IPA			
			Well-Child Visits ir	n the Firs	st 15 Montl	ns of Life (W	15)			
0 Vis	its	1 Visit	2 Visits	3 V	'isits	4 Visits	5 Visits	6+ Visits		
4.26	%	1.31%	1.97%	1.9	97%	4.59%	9.51%	76.39%		
			Frequency o	of Selecte	ed Procedu	res (FSP)				
Age	Sex	Procedure	es/1,000 Member Me	onths	Age	Sex	Procedures/1,000	Member Months		
Bariatric \	Veight L	oss Surgery:					en (O) and Laparoscop	oic (L):		
0-19	М		0.00		30-64 (0)	М				
0-19 F			0.00		15-44 (0)	F	0.0	0		
20-44 M			0.00		45-64 (0)	I	0.00			
			0.00		30-64 (L)	М				
15 6 4	М				15-44 (L)	F	0.4	8		
45-64	F		0.00		45-64 (L)		0.0	0		
Tonsillect	omy:				Back Surg	jery:	·			
0-9			1.00		20.44	М	0.00			
10-19	M&F		0.36		20-44	F	0.00			
Hysterect	omy—Ab	dominal (A) and	Vaginal (V):		45.64	М				
15-44 (A)	-		0.07		45-64	F	0.00			
45-64 (A)	F		5.41		Mastecto	ny:				
15-44 (V)	F		0.01		15-44	М	0.0	0		
45-64 (V)	Г		0.00		45-64	F	0.0	0		
Lumpecto	my:									
15-44	F		0.02		45-64	F	0.0	0		

APPENDIX D | CHIP Utilization and Descriptive Information

Table D	Table D1. HEDIS 2019 Utilization Measures: CHIP Plan-Specific Rates for the HPA													
					Ambu	atory Car	e: T	otal (AME	3)					
Total: V	'isits/1,000	Member M	onths		Out	patient V	isits			ED Visits				
Total. V	131(3/ 1,000	Pieliber Pi	ontins	259.09							26.57			
			Inpat	ient U	tilization—C	General H	ospi			e: Total (IPL	-			
Per	1,000 Men	bers Mont	hs		erage # of	-				mbers Mont	:hs		-	# of Days:
	harges	Days		Aver	age Length	of Stay		Discharge	es	Days	;	Averag	e Le	ngth of Stay
Total In	-						Me	dicine		1				
9	.36	23.58	;		2.52			0.44		1.42			3.	22
Surgery							Ma	ternity		1				
0	.27	1.44			5.35			13.23		31.69			2.	40
Identification of Alcohol and Other Drug Services: Total (IAD)														
Sex		ervices		Inpati						patient/Med	cation	ED		Telehealth
M	0.6			0.18		0.09%		0.43%		0.16%		0.01%		
F		7%				.04%			0.25%		0.119		0.00%	
Total	0.5	6%		0.19			.06%	-	0.33%			0.139	/o	0.01%
Gass	1 m C			.	Mental He				МРТ,			50		Talahaalih
Sex	8.9	ervices		Inpatient			Intensive		Outpatient		ED 0.01%		Telehealth	
 F		9% 6%		0.40		-	.08%	08%		8.81%		0.01%	-	0.16%
Total	7.8			0.33	-	-	.10%	-	6.58%			0.019	-	0.11%
Total	7.0	0 70		0.47		ic Utilizat	-		RX)	7.02%		0.01	/0	0.14%
	Antibiotic	s			Fincipiee			Antibioti		Concern				
Sex		e Scripts P	МРҮ	Avera	ige Days Su	pplied Sc	ript			Scripts PMP	Y	% of All	Anti	biotic Scripts
М		0.72			10.19		-		-	0.33			45.6	-
F		0.86							0.34			39.6	52%	
Total									(0.33			42.1	7%
Antibiot	tics of Conc	ern Utilizat	ion (Av	erage	Scripts PMP	PY)								
Sex	Quinolon		alospor h Gener		Azithromyc Clarithron			oxicillin/ /ulanates		Ketolides	Clind	amycins		c. Antibiotics of Concern

APPENDIX D | CHIP Utilization and Descriptive Information

Table D1. HEDIS 2019 Utilization Measures: CHIP Plan-Specific Rates for the HPA										
М	0.00	0.10	0.12		0.08	0.00	0	.02		0.00
F	0.01	0.10	0.13		0.08	0.00	0	.02		0.00
Total	0.01	0.10	0.13		0.08	0.00	0	.02		0.00
All Other Antibiotics Utilization (Average Scripts PMPY)										
Sex	Absorbable Sulfonamides	Amino- glycosides	1st Generation Cephalosporins	Linco- samides		des (not r clarith.)	Penicillins	Tetra cyclin	-	Misc. Antibiotics
Μ	0.03	0.00	0.05	0.00	0	.00	0.27	0.04	ļ	0.00
F	0.05	0.00	0.07	0.00	0	.00	0.27	0.04	ł	0.08
Total	0.04	0.00	0.06	0.00	0	.00	0.27	0.04	1	0.05

HPA Descriptive Information

Table D2. Board Certification (BCR)				
Type of Physician	Board Certification Percent			
Family Medicine	74.19%			
Internal Medicine	70.78%			
Pediatricians	83.76%			
OB/GYN Physicians	79.59%			
Geriatricians	62.50%			
Other Physician Specialists	73.89%			

APPENDIX D | CHIP Utilization and Descriptive Information

Age	Male	Female	Total
<1	4834	4496	9,330
1-4	30888	28526	59,414
5-9	84024	80548	164,572
10-14	106936	102625	209,561
15-17	63346	61870	125,216
18-19	24624	27624	52,248
0-19 Subtotal	314,652	305,689	620,341
0-19 Subtotal: Percent	99.99%	85.05%	92.03%
20-24	17	12300	12,317
25-29	0	16109	16,109
30-34	0	14475	14,475
35-39	0	8366	8,366
40-44	0	2283	2,283
20-44 Subtotal	17	53,533	53,550
20-44 Subtotal: Percent	0.01%	14.89%	7.94%
45-49	0	182	182
50-54	0	2	2
55-59	0	1	1
60-64	0	0	0
45-64 Subtotal	0	185	185
45-64 Subtotal: Percent	0.00%	0.05%	0.03%
65-69	0	0	0
70-74	0	0	0
75-79	0	0	0
80-84	0	0	0
85-89	0	0	0
>=90	0	0	0
>=65 Subtotal	0	0	0
>=65 Subtotal: Percent	0.00%	0.00%	0.00%
Total	314,669	359,407	674,076

ATTACHMENT G

QUALITY IMPROVEMENT STRATEGY

Required by STCs 45 and 46



2019 UPDATE TO THE QUALITY ASSESSMENT AND PERFORMANCE IMPROVEMENT STRATEGY

TABLE OF CONTENTS

Acronyms	3
Section I: Introduction	8
Managed Care Goals, Objectives, and Overview	8
Strategy Goals and Objectives	23
Development and Review of Quality Strategy	35
Section II: Assessment	
Quality and Appropriateness of Care	
National Performance Measures	43
Monitoring and Compliance	46
External Quality Review	59
State Requirements Deemed Met by NCQA Accreditation Survey	61
Section III: Direct Payments	71
Overview of Directed Payments	
Directed Payment 1-7	
Payment Arrangement Provider Performance Measures	73
Section IV: State Standards	82
Access Standards	82
Structure and Operations Standards	
Measurement and Improvement Standards	
Section V: Improvement and Interventions	
Interventions with Goals	109
Other Interventions Affecting All Goals and Objectives	117
Intermediate Sanctions	
Health Information Technology	129
Section VI: Delivery System Reforms	
Section VII: Conclusions and Opportunities	138
Attachments:	
Attachment I: CRA Access Standards	145
Attachment II: Specialty Network Standards	148
Attachment III: Access and Availability for Behavioral Health Services	
Attachment IV: Covered Benefits	155
Attachment V: Bridging Life & Health Gaps	179
Attachment VI: COVID-19 Response	
Attachment VII: Public Comments	206

Acronyms

AAAD	Area Agency on Aging and Disability
AAP	American Academy of Pediatrics
ACE	Adverse Childhood Experiences
ACS	Affiliated Computer Services Inc.
ADHD	Attention Deficit Hyperactivity Disorder
ADT	Admission, Discharge, Transfer
AI	Audacious Inquiry
AIU	Adopt, Implement, Upgrade
ANA	Provider Network Adequacy Benefit Delivery Review
AQS	Annual Quality Survey
ASH	Abortion, Sterilization, Hysterectomy
ASO	Administrative Services Only
BA	Business Associate
BCBST	BlueCross BlueShield of Tennessee
BHO	Behavioral Health Organization
BMI	Body Mass Index
BSS	Beneficiary Support System
CAHPS	Consumer Assessment of Healthcare Providers and Systems
CAP	Corrective Action Plan
CCM	Chronic Care Management Group
ССТ	Care Coordination Tool
CD	Consumer Direction
CDC	Centers for Disease Control and Prevention
CFR	Code of Federal Regulations
CHAT	Children's Hospital Alliance of Tennessee
CHCS	Center for Health Care Strategies
CIR	Critical Incident Report
СКМ	Clinical Knowledge Management
CLS	Community Living Supports
CLS-FM	Community Living Supports-Family Model
CM	Case Management

CMS	Centers for Medicare & Medicaid Services
COPD	Chronic Obstructive Pulmonary Disease
CRA	Contractor Risk Agreement
DBM	Dental Benefits Manager
DD	Developmental Disabilities
DIDD	Department of Intellectual and Developmental Disabilities
D-SNPs	Dual Eligible Special Needs Plans
DHS	Department of Human Services
DM	Disease Management
DME	Durable Medical Equipment
ECF CHOICES	Employment and Community First CHOICES
ED	Emergency Department
EDI	Electronic Data Interchange
EHR	Electronic Health Record
EP	Eligible Professional
EPLS	Excluded Parties List System
EPSDT	Early and Periodic Screening, Diagnostic and Treatment
EQR	External Quality Review
EQRO	External Quality Review Organization
ERC	Enhanced Respiratory Care
EVV	Electronic Visit Verification
FEA	Fiscal Employer Agent
FHSC	First Health Services Corporation
FFM	Federally Facilitated Market
FFS	Fee-For-Service
HCBS	Home and Community-Based Services
HCFA	Health Care Finance and Administration
HEDIS	Healthcare Effectiveness Data and Information Set
HHA	Home Health Agency
HIE	Health Information Exchange
HIPAA	Health Insurance Portability and Accountability Act
HIT	Health Information Technology
HITECH	Health Information Technology for Economic and Clinical Health

HHS	Health and Human Services
НМО	Health Maintenance Organization
HPE	Hewlett Packard Enterprise
HRM	Health Risk Management
IAM	Identify Access Management
I/DD	Intellectual and/or Developmental Disabilities
ICF/IID	Immediate Care Facility for Individuals with Intellectual Disabilities
IDEA	Individuals with Disabilities Education Act
IEP	Individualized Education Plan
ISP	Initial Support Plan
IUD	Intrauterine Contraceptive Device
LARC	Long Acting Removable Contraceptives
LEIE	List of Excluded Individuals and Entities
LEP	Limited English Proficiency
LOC	Level of Care
LTC	Long Term Care
LTSS	Long Term Services and Supports
MCC	Managed Care Contractor
MCO	Managed Care Organization
MDM	Master Data Management
MDS	Minimum Data Set
MFP	Money Follows the Person
MH	Mental Health
MIPPA	Medicare Improvements for Patients and Providers Act
MLTSS	Medicaid Managed Long Term Services and Supports
MMIS	Medicaid Management Information System
MRR	Medical Record Review
MU	Meaningful Use
NAS	Neonatal Abstinence Syndrome
NASUAD	National Association of States United for Aging and Disabilities
NCI	National Core Indicators
NCI-AD	National Core Indicators – Aging and Disabilities
NCQA	National Committee for Quality Assurance

NDC	National Drug Code
NEMT	Non-Emergency Medical Transportation
NF	Nursing Facility
NPI	National Provider Identifier
OCR	Office for Civil Rights
OeHI	Office of eHealth Initiatives
OIG	Office of Inspector General
ONC	Office of the National Coordinator for Health Information Technology
ORR	On Request Report
PA	Performance Activity or Prior Authorization
PAE	Pre-Admission Evaluation
РАНР	Prepaid Ambulatory Health Plan
PASRR	Preadmission Screening and Resident Review
PBM	Pharmacy Benefits Manager
РСМН	Patient Centered Medical Home
РСР	Primary Care Provider
РСР	Person-Centered Planning
PCSP	Person-Centered Support Plan
PDV	Provider Data Validation
PERS	Personal Emergency Response Systems
PH	Population Health
PHI	Protected Health Information
PHIT	Pediatric Healthcare Improvement Initiative for Tennessee
PIHP	Prepaid Inpatient Health Plan
PIP	Performance Improvement Project
PIPP	Provider Incentive Payment Portal
PLHSO	Prepaid Limited Health Services Organization
PMV	Performance Measure Validation
POC	Plan of Care
QA	Quality Assurance
QI	Quality Improvement
QIA	Quality Improvement Activity
QI/UM	Quality Improvement/Utilization Management

QM/QI	Quality Management/Quality Improvement
QMP	Quality Management Program
QOC	Quality of Care Concern
QuILTSS	Quality Improvement in Long Term Services and Supports
RCI	Rapid Cycle Improvement
RFI	Request for Information
RFP	Request for Proposal
RRU	Relative Resource Use
SED	Serious Emotional Disturbance
SIM	State Innovation Model (grant)
SOS	System of Support
SPMI	Serious and Persistent Mental Illness
SPOE	Single Point of Entry
SSA	Social Security Administration
SSI	Supplemental Security Income
STLG	Systems Transformation Leadership Group
STORC	Standard Obstetric Record Charting System
STC	Special Terms and Conditions
STS	Short-Term Stay
ТАМНО	Tennessee Association of Mental Health Organizations
TCS	TennCare Select
TDCI	Tennessee Department of Commerce and Insurance
TDMHSAS	Tennessee Department of Mental Health and Substance Abuse Services
TEDS	Tennessee Eligibility Determination System
TNAAP	Tennessee Chapter of the American Academy of Pediatrics
TSPN	Tennessee Suicide Prevention Network
UM	Utilization Management
VLARC	Long Acting Removable Contraceptives
WCAG	Web Content Accessibility Guidelines
WCC	Weight Assessment and Counseling for Nutrition and Physical Activity for
	Children/Adolescents

SECTION I: INTRODUCTION

Managed Care Goals, Objectives, and Overview

CMS Requirement: Include a brief history of the State's Medicaid managed care programs.

On January 1, 1994, Tennessee launched TennCare, a new health care reform program. This original TennCare waiver, TennCare I, essentially replaced the Medicaid program in Tennessee; Tennessee moved almost its entire Medicaid program into a managed care model.

TennCare I was implemented as a five-year demonstration program and received several extensions after the initial waiver expiration date of December 30, 1999. The original TennCare design was extraordinarily ambitious. TennCare I extended coverage to large numbers of uninsured and uninsurable people, and almost all benefits were delivered by Managed Care Organizations (MCOs) of varying size, operating at full risk. Enrollees under the TennCare program are eligible to receive only those medical items and services that are within the scope of defined benefits for which the enrollee is eligible and determined by the TennCare program to be medically necessary.

TennCare II, the demonstration program that started on July 1, 2002, revised the structure of the original program in several important ways. The program was divided into "TennCare Medicaid" and "TennCare Standard." TennCare Medicaid served Medicaid eligibles, while TennCare Standard served the demonstration population.

When TennCare II began, several MCOs were either leaving the program or at risk of leaving the program due to their inability to maintain financial viability. A Stabilization Plan was introduced under TennCare II whereby the MCOs were temporarily removed from risk. Pharmacy benefits and dental benefits were carved out of the MCO scope of services, and new single benefit managers were selected for those services. Enrollment of demonstration eligibles was sharply curtailed, with new enrollment being open only to uninsurable persons with incomes below poverty and "Medicaid rollovers," persons losing Medicaid eligibility who met the criteria for the demonstration population.

In 2004, in the face of projections that TennCare's growth would soon make it impossible for the state to meet its obligations in other critical areas, Governor Phil Bredesen proposed a TennCare Reform package to accomplish goals such as "rightsizing" program enrollment and reducing the dramatic growth in pharmacy spending. With approval from the Centers for Medicare & Medicaid Services (CMS), the state began implementing these modifications in 2005.

On October 5, 2007, the waiver for the TennCare II extension was approved for three additional years. Subsequent extensions of the TennCare II managed care demonstration were approved in 2009 and 2013. The integration of behavioral health into the managed care model evolved from the TennCare I waiver. In 1996, behavioral health services were carved out and the Partner's program was established whereby Behavioral Health Organizations (BHOs) contracted directly with TennCare to manage behavioral health services. A primary focus of the carve-out was to provide services for the priority population, a group that included adults with serious and persistent mental illness (SPMI) and children with serious emotional disturbance (SED). TennCare began integrating behavioral and medical health care delivery for Middle Tennessee members in 2007 with the implementation of two expanded MCOs. TennCare continued the process with the implementation of new MCO contracts in West Tennessee in November 2008 and East Tennessee in January 2009. The transferring of behavioral health services to Volunteer State Health Plan of Tennessee for TennCare Select members completed TennCare's phased-in implementation of a fully integrated service delivery system that works with health care providers, including doctors and hospitals, to ensure that TennCare members receive all of their medical and behavioral services in a coordinated and cost-effective manner.

On July 22, 2009 TennCare received approval from CMS for a demonstration amendment to implement the CHOICES program outlined by the State's Long-term Care and Community Choices Act of 2008. Under the CHOICES program the State provides community-based alternatives to people who would otherwise require Medicaid-reimbursed care in a Nursing Facility (NF), and to those at risk of Nursing Facility (NF) placement. The CHOICES program utilizes the existing Medicaid MCOs to provide eligible individuals with nursing facility services or home and community-based services. Tennessee was one of the first states in the country to implement managed Medicaid long-term services and supports and in a manner that does not require enrollees to change their MCO.

The CHOICES program was implemented in stages over time in different geographic areas of the State. The first phase of the CHOICES program was successfully implemented in Middle Tennessee on March 1, 2010, with the East and West Grand Region MCOs' implementation occurring in August 2010. Also, in August 2010, the Statewide Home and Community Based Waiver for the Elderly and Disabled was terminated as it was no longer needed with full implementation of the CHOICES program.

With implementation of the CHOICES program, the MCOs became responsible for coordination of all covered medical, behavioral, and long-term services and supports provided to their members, age 65 and older and adults age 21 and older with physical disabilities enrolled in the program. Currently, the only remaining carveout services are for dental and pharmacy services, as well as Section 1915(c) waivers for individuals with intellectual disabilities.

Effective July 1, 2016, the Employment and Community First CHOICES program was added to the managed care demonstration. Employment and Community First CHOICES is an integrated managed long-term service and supports program that is specifically geared to align incentives toward promoting and supporting integrated, competitive employment and independent, integrated community living as the first and preferred option for individuals with intellectual and development disabilities (I/DD).

Employment and Community First CHOICES was initially implemented by Amerigroup and BlueCare on July 1, 2016, with UnitedHealthcare Community Plan joining on July 1, 2017. In Employment and Community First CHOICES, MCOs are responsible for coordination of all medical, behavioral, and LTSS provided to individuals with I/DD enrolled in the program. Additionally, unlike CHOICES, ECF CHOICES contains an adult dental benefit. The State's Dental Benefits Manager is responsible for developing a network of providers with I/DD experience to provide dental services to this population. Section 1915(c) waivers continue to be carved out of managed

care, although individuals enrolled in those waivers are enrolled in managed care for their physical and behavioral health services.

The most recent extension of the TennCare demonstration waiver was approved by CMS in 2016, extending the life of the demonstration for five additional years under essentially the same terms and conditions (with minor modifications). Today, TennCare is a mature, data-driven managed care program with well-functioning component parts and a stable, established infrastructure that delivers high-quality care to many of the state's most vulnerable citizens. In its current approval period, TennCare retains its commitment to the program's core values, including broad access to care, improved health status of program participants, and cost-effective use of resources.

MCO Contracting and Turnover Experience

Traditionally, MCOs, operating in the TennCare demonstration, have been "at risk." However, because of instability among some of the MCOs participating in TennCare, the "at risk" concept was replaced in July 2002 with an "administrative services only" arrangement. The state added its own MCO, TennCare Select, to serve as a backup if other plans failed or there was inadequate MCO capacity in any area of the state. TennCare Select also serves enrollees in specific populations such as foster children, children receiving Supplemental Security Income (SSI) benefits, and children receiving services in a nursing facility or an Intermediate Care Facility for Individuals with Intellectual Disabilities.

Maintaining MCO participation in Middle Tennessee has been a focus of the program over the years. During the 2006-2007 state fiscal year, one of the major TennCare priorities was recruiting well-run, well-capitalized MCOs to Middle Tennessee. In addition to bringing in new MCOs, TennCare wanted to establish a new service-delivery model – an integrated medical and behavioral health model. Another crucial factor in the implementation was structuring the MCOs' contracts to return the organizations to full financial risk. To meet these goals, the state conducted its first competitive procurement process for TennCare MCOs. TennCare secured contracts with two successful bidders. The two new MCOs "went live" on schedule on April 1, 2007. TennCare placed the managed care contracts for the East and West grand regions of the state up for competitive bid in January 2008. In April 2008, the state awarded the regional contracts to two companies in each region. The MCO contractors accepted full financial risk to participate in the program and the new contracts also established an integrated medical and behavioral health care system for members. The plans began serving West Tennessee members on November 1, 2008 and began serving East Tennessee members on January 1, 2009. In September 2009, behavioral health services for TennCare Select enrollees were transferred to BCBST.

For most of TennCare's history, managed care organizations (MCOs) delivered services on a regional basis (e.g., East Tennessee, Middle Tennessee, and West Tennessee). On October 2, 2013, TennCare issued a Request for Proposals (RFP) for three organizations to furnish managed care services statewide to the TennCare population. The RFP required the winning bidders to provide physical health services, behavioral health services, and Long-Term Services and Supports (LTSS) throughout the state, with actual service delivery to begin in Middle Tennessee on January 1, 2015, and in East and West Tennessee later that calendar year.

On December 16, 2013, TennCare announced that the winning proposals had been submitted by Amerigroup, BlueCare, and UnitedHealthcare Community Plan, the three companies that currently form TennCare's managed care network. New contracts with these entities will last from January 1, 2014 through December

31, 2016 and contain options for five (5) one (1) year extensions.

Between 1994 and 2002, dental services were part of physical health services delivered by TennCare's medical MCOs. Some MCOs chose to contract directly with dentists and operate their own dental networks, while others subcontracted their dental program to a Dental Benefits Manager (DBM). During this time, dentists did not participate in the TennCare program to the extent desired or anticipated by the State. Differences in the practice of dentistry versus medicine made participation in a managed care "medical" model a challenging business decision for dentists. Dentists complained of inefficiencies associated with participation in multiple MCOs relative to credentialing, authorization, billing, and reimbursement. Each MCO or its dental subcontractor negotiated dental reimbursement rates individually with dentists, and fees were a confidential, contractual matter. Most dentists only signed contracts with certain MCOs, which complicated efforts to ensure enrollee access. Effective October 2002, in an effort to strengthen dental provider networks and improve enrollee access to care, the State moved from a managed care medical model to a managed care dental model for administration of dental services. The dental benefit was removed (carved-out) from the MCOs. Definitive funding was allocated for the revamped dental program, and administration of the dental benefit was awarded to a single DBM following a competitive bid process. The dental contract was an Administrative Services Only (ASO) contract where the DBM was not financially "at risk" for delivery of dental care. The State paid the DBM an administrative fee for managing the dental benefit and covered expenditures associated with dental claims. In 2013, TennCare transitioned from an ASO contract to a partial risk bearing contract to reflect the maturation of the DBM model and to provide additional incentives for the DBM to improve quality of dental care while lowering costs.

The Dental carve-out model has proven to be beneficial for the State, enrollees, and providers. DBM administration has resulted in more streamlined administrative processes making the program more "dental" friendly for providers. Dentists sign one provider agreement, are subjected to one credentialing process, and are reimbursed on a fee-for-service basis using one approved maximum allowable dental fee schedule. A single DBM means there is one set of program policies, one provider agreement, one provider reference manual, one claims processor, and one organization responsible for all contract deliverables. State oversight of Medicaid dental services is simplified because TennCare is responsible for one DBM versus multiple MCOs delivering or subcontracting for dental care.

The DBM has also been responsible, among other things, for maintaining and managing an adequate statewide dental provider network, processing and paying claims, managing program data, conducting utilization management and utilization review, detecting fraud and abuse, as well as meeting utilization benchmarks or outreach efforts reasonably calculated to ensure participation of all children who have not received screenings. As noted above, with the implementation of Employment and Community First CHOICES, the DBM also administers an adult dental benefit to individuals with I/DD enrolled in the MLTSS program, maintaining a network of participating dental providers with experience providing dental services for this population.

As mentioned, the pharmacy program was carved out of the managed care plans in 2003 and transferred to a single Pharmacy Benefits Manager (PBM) payer system, which still remains in place today. The first PBM, Affiliated Computer Services (ACS), went into effect for the latter half of 2003 and established the preferred drug list. First Health Services Corporation (FHSC) became the PBM in 2004 and remained until 2008. SXC Health Solutions (which later became known as Catamaran) followed FHSC until 2013 at which time Magellan

Medicaid Administration became the current PBM.

The largest drivers of change in pharmacy utilization since the carve-out came with a change in a federal Consent Decree in 2005 and establishment of the Medicare Part D program in 2006. These changes allowed TennCare to more effectively manage the pharmacy program and shifted most dual eligible members to a Medicare drug plan.

Population Description/Changes

All Medicaid and demonstration eligibles are enrolled in TennCare, including those are dually eligible for TennCare and Medicare. There are approximately 1.46 million persons currently enrolled in TennCare as of December 2017. There are several mechanisms for TennCare eligibility.

TennCare Medicaid serves Tennesseans who are eligible for a Medicaid program. Some of the groups TennCare Medicaid covers include:

- Low income children under age 21
- Women who are pregnant
- Caretakers of a minor child
- Individuals who need treatment for breast or cervical cancer
- People who receive Supplemental Security Income (SSI).
- People who have received both an SSI check and a Social Security check for the same month at least once since April 1977 AND who still receive a Social Security check
- People who live in a nursing home and have income below \$2,250 per month (300% of SSI benefit) OR receive other long-term care services that TennCare pays for

TennCare Standard is available for children under age 19 who are losing their TennCare Medicaid <u>AND</u> lack access to group health insurance through their parents' employer.

There are two ways these children can qualify and be able to keep their healthcare benefits:

- The Uninsured category is only available to children under age 19 whose TennCare Medicaid eligibility is ending, who do not have access to insurance through a job or a family member's job, and whose family incomes are below 211% of the poverty level.
- The Medically Eligible category is only available to children under age 19 whose TennCare Medicaid eligibility is ending and whose family income equals or is greater than 211% of the poverty level. To be medically eligible, the child must have health conditions that make the child "uninsurable" from a pre-Affordable Care Act perspective.

Coinsurance for some services is required for members with TennCare Standard if the family income is over ninety-nine percent (99%) of the poverty level.

TennCare Standard also includes a number of demonstration eligibility categories for individuals enrolled in CHOICES and in Employment Community First CHOICES.

CHOICES in Long-Term Services and Supports

In July 2009, CMS approved an amendment to the TennCare waiver that allows MCOs to coordinate all of the

care a TennCare member needs, including medical, behavioral, and long-term services and supports for specified populations. Implementation of CHOICES for the Middle Grand Region MCOs occurred on March 1, 2010, and subsequently for the East and West Grand Region MCOs on August 1, 2010. Initial implementation included two CHOICES groups: CHOICES Group 1 and CHOICES Group 2, with CHOICES Group 3 beginning on July 1, 2012.

CHOICES Group 1 is for individuals receiving Medicaid-reimbursed services in a Nursing Facility (NF). These individuals are enrolled in TennCare Medicaid, except for individuals continuously enrolled in CHOICES Group 1 since before July 1, 2012 who do not meet the new nursing facility level of care criteria in effect as of July 1, 2012, but continue to meet the level of care criteria in effect prior to July 1, 2012, and are eligible in the demonstration CHOICES 1 and 2 Carryover Group.

CHOICES Group 2 is for individuals who meet the NF Level of Care (LOC) and are receiving Home and Community-Based Services (HCBS) as an alternative to NF care. Those in CHOICES 2 may be enrolled in either TennCare Medicaid, if they are SSI-eligible, or in the demonstration CHOICES 217-Like HCBS Group or CHOICES 1 and 2 Carryover Group. The CHOICES 217-Like HCBS Group is composed of adults age 65 and older, or age 21 and older with physical disabilities, who:

- Meet the NF level of care requirement;
- Are receiving HCBS; and

Would be eligible in the same manner as specified under 42 CFR § 435.217, 435.236, and 435.726 of the Federal regulations and Section 1902(a)(10)(A)(ii)(VI) of the Social Security Act, if the home and community-based services were provided under a 1915 (c) waiver, if the HCBS were provided under a section 1915(c) waiver. With the statewide implementation of CHOICES, TennCare no longer provides HCBS for older adults and adults with physical disabilities under a section 1915(c) waiver.

Individuals continuously enrolled in CHOICES Group 2 since before July 1, 2012 who do not meet the NF LOC criteria in effect as of July 1, 2012, but continue to meet the level of care criteria in effect prior to July 1, 2012, and who meet institutional income standards are eligible in the demonstration CHOICES 1 and 2 Carryover Group.

CHOICES Group 3 was implemented July 1, 2012. This group is for individuals age 65 and older, and adults age 21 and older with physical disabilities, who do not meet NF LOC, but who, in the absence of HCBS, are "atrisk" of nursing facility placement, as defined by the State.

Interim CHOICES Group 3 was open for new enrollment July 1, 2012 and was closed to new enrollment on June 30, 2015. Interim CHOICES Group 3 was open to persons age 65 and older and adults age 21 and older with physical disabilities who qualify for TennCare as SSI eligible or as members of CHOICES At-Risk Demonstration Group and who meet the NF LOC criteria in place as of June 30, 2012, but not the NF LOC criteria effective as of July 1, 2012. There is no enrollment target on Interim Group 3. Individuals who applied for the program before July 1, 2015 and are enrolled in Interim CHOICES Group 3 are permitted to remain in the group so long as they continue to meet financial and medical criteria and remain continuously enrolled in TennCare in Interim CHOICES Group 3. Effective July 1, 2015, only SSI eligible individuals are eligible to newly enroll into CHOICES Group 3.

In November 2010, Tennessee was recognized by the Center for Health Care Strategies (CHCS) for its statewide implementation of the new TennCare CHOICES Long Term Services and Supports program. In its report *Profiles of State Innovation: Roadmap for Managing Long-Term Supports and Services*, CHCS identified Tennessee as one of five innovative states with demonstrated expertise in managed care approaches to long-term services and supports. Tennessee, along with Arizona, Hawaii, Texas and Wisconsin, was noted as a "true pioneer" in designing innovative approaches to delivering care to the elderly and adults with disabilities. Tennessee in particular was recognized for its open communication and collaboration with the public and stakeholders in designing and implementing the new program.

The key component of the CHOICES program is person-centered care coordination. The "whole person" care coordination approach includes:

- Implementation of active transition and diversion programs for people who can be safely and effectively supported at home or in another integrated community setting outside the nursing home; and
- Use of an electronic visit verification system to monitor home care access, timeliness and quality through the use of GPS technology, and to immediately address potential gaps in care.
- Other components of CHOICES include:
- Consumer choice of service setting and providers
 - Consumer-directed care options, including the ability to hire non-traditional providers like family members, friends, and neighbors with accountability for taxpayer funds.
 - Broadening of residential care choices in the community beyond nursing facilities with options such as companion care, community living supports and adult "foster" family living arrangements called community living supports family model and improved access to assisted care living facilities.
- Simplified Process for Accessing Services
 - Streamlining the eligibility process for faster service delivery and the enrollment process for new providers.
 - Maintaining a single point of entry for people who are not on TennCare today and need access to long-term services and supports through Medicaid or other available programs.
 - Efficient use of Medicaid funds to serve more people in cost-effective home and community settings.

Employment and Community First CHOICES

In February 2016, CMS approved Amendment 27 to the TennCare demonstration that allows MCOs to coordinate HCBS (as well as medical and behavioral health services) for individuals with intellectual and other developmental disabilities. Dental benefits provided under the ECF CHOICES program are administered through the DBM. Statewide implementation of Employment and Community First CHOICES began on July 1, 2016. The program was implemented with a choice of only two MCOs: Amerigroup and BlueCare. A third MCO, UnitedHealthcare Community Plan, implemented ECF CHOICES on July 1, 2017.

Employment and Community First CHOICES is specifically designed to align financial incentives to support integrated competitive employment and independent, integrated community living as the first and preferred option for individuals with intellectual and other developmental disabilities. The comprehensive array of employment supports, designed with technical assistance from subject matter experts with the federal Office of Disability Employment Policy creates a pathway to employment, even for individuals with significant disabilities.

Outcome- and other value-based payment approaches align incentives to help ensure that individuals progress toward their employment goals. Pre-employment services (such as Discovery, Exploration, and Job Development Plan) are reimbursed on an outcome-basis once the deliverable for that service is completed, supporting the person to move forward to the next step along the employment journey. Job Development and Self-Employment Start-Up are also reimbursed on outcome-basis once the person is actually working in competitive, integrated employment. The payment is tiered based on the person's "acuity" level and paid in phases to support retention. Job Coaching is also tiered based on the person's acuity level, as well as on the length of time the person has been employed and the amount of paid support needed as a percentage of hours worked in order to build and incentivize expectations of fading over time.

Community Integration Support Services, Transportation, Independent Living Skills Training and other wraparound services that support employment are combined with Self-Advocacy and Family Support Services to help support and empower individuals to achieve their employment and other community living goals.

The Employment and Community First CHOICES program will demonstrate the following:

- A tiered benefit structure based on the needs of individuals enrolled in the program allows the State to provide HCBS and other Medicaid services more cost-effectively so that more people who need HCBS can receive them. This includes people with intellectual disabilities who would otherwise be on the waiting list for a section 1915(c) waiver and people with other developmental disabilities who are not eligible for Tennessee's current section 1915(c) waivers.
- The development of a benefit structure and the alignment of financial incentives specifically geared toward promoting integrated competitive employment and integrated community living will result in improved employment and quality of life outcomes.

The quality monitoring and continuous quality improvement structure for Employment and Community First CHOICES is unique in a number of ways. Certain services in the ECF CHOICES program are monitored by the Department of Intellectual and Developmental Disabilities (DIDD) through an Interagency Agreement between TennCare and DIDD. All other services are monitored by the MCOs, with the exception of Adult Dental, which is monitored by the DBM, and Benefits Counseling, which is monitored by the National Technical Assistance Center for Benefits Counseling, Virginia Commonwealth University. In addition, "invoice/reimbursement" type services (such as Individual or Family Education and Training) are monitored by TennCare's LTSS Audit & Compliance team.

While a Quality Monitoring survey process has long been in place for the State's Section 1915(c) waivers for individuals with ID, the Quality Monitoring survey process for Employment and Community First CHOICES has been uniquely designed to shift the focus from compliance monitoring to true quality monitoring and

continuous quality improvement. This has been done in part because MCOs have roles related to compliance monitoring, accomplished through both on-going re-credentialing and provider contract monitoring. This allows the opportunity for quality monitoring to focus on authentic measures of quality, distinct from compliance. As part of this critical shift, a new quality monitoring evaluation tool for Employment and Community First CHOICES has been developed to define quality indicators that represent provider performance above minimum compliance expectations. Providers are first given a consultative quality monitoring survey within their first year of providing Employment and Community First CHOICES services. The goal of the consultative survey process is to give providers an opportunity to become familiar with the quality monitoring process and the quality focus areas, outcomes, and indicators on the quality monitoring tool. It is intended to give providers an opportunity to ask questions about the tool and gain an understanding of expectations for future surveys. The consultative survey process also provided an opportunity for TennCare to evaluate the effectiveness of the tool and to obtain feedback to help improve the tool prior to launching the annual quality monitoring process. The annual quality monitoring tool and process was initiated March 2019. The approach to scoring quality monitoring surveys further emphasizes and reinforces the program's intentional focus on promoting employment and integrated community living by weighting domains focused on these outcomes. Finally, the results of the annual quality monitoring processes are used to establish each provider's preferred provider status, eventually allowing members in the process of selecting specific providers to distinguish providers achieving higher levels of quality. Where providers score below a certain threshold, a quality improvement plan is required, with approval and monitoring of implementation being done by the MCOs that contract with the provider. Adjustments in scoring are also planned as provider longevity with the program increases, setting increasingly higher bars for providers to achieve each of the preferred provider categories.

Employment and Community First CHOICES quality monitoring surveys are completed on site at provider agencies and include time spent with people receiving services, thereby obtaining invaluable information about the quality of services from the member's perspective as well as their satisfaction with services. This quality monitoring model includes establishing quality measures and processes for evaluating current provider performance, best practices that can be replicated, a focus on continued improvement, and opportunities for ongoing data analysis and identification of priority areas of focus for TennCare and MCO efforts aimed at developing the provider network as a whole. In addition to providing data specific to the quality of services offered in the Employment and Community First CHOICES program, the approach to quality monitoring ensures that TennCare has a comprehensive perspective of quality performance and strategies for quality improvement across the I/DD system as a whole, particularly as programs are aligned in support of employment and integrated community living. In addition to quality monitoring in Employment and Community First CHOICES, TennCare has also contracted with DIDD to perform quality monitoring surveys of providers who deliver Community Living Supports (CLS) and Community Living Supports – Family Model (CLS-FM) services (residential benefits) to individuals in the current CHOICES program. Tools for the CHOICES CLS/CLF-FM quality monitoring surveys are still being developed but will be completed by the end of 2019. The quality monitoring process for newly approved Employment and Community First CHOICES Groups 7 and 8 is also still in development and is planned to be completed and implemented prior to Groups 7 and 8 providers delivering services for a full calendar year.

Employment and Community First CHOICES has 5 groups:

- Essential Family Supports (Group 4) Children under age twenty one (21) with I/DD living at home with family who meet the NF LOC and need and are receiving HCBS as an alternative to NF Care, or who, in the absence of HCBS, are "At Risk of Nursing Facility placement" and adults age 21 and older with I/DD living at home with family caregivers who meet the NF LOC and are receiving HCBS as an alternative to NF care, or who, in the absence of HCBS, are "At Risk of HCBS, are "At risk of NF placement" and elect to be in this group. To qualify in this group, an individual must be SSI eligible or qualify in the ECF CHOICES At-Risk Demonstration Group or upon implementation of Phase 2, the ECF CHOICES At-Risk or ECF CHOICES Working Disabled Demonstration Groups.
- Essential Supports for Employment and Independent Living (Group 5) Adults age twenty-one (21) and older, unless otherwise specified by TennCare, with I/DD who do not meet nursing facility level of care, but who, in the absence of HCBS are "At Risk" of nursing facility placement. To qualify in this group, the adult must be SSI eligible or qualify in the Interim ECF CHOICES At-Risk Demonstration Group, or upon implementation of Phase 2, the ECF CHOICES At-Risk or ECF CHOICES Working Disabled Demonstration Groups. When the enrollment target for ECF CHOICES Group 6 has been reached, an adult age 21 and older who meets NF LOC may choose to enroll in ECF CHOICES Group 5, so long as the person's needs can be safely and appropriately met in the community and at a cost that does not exceed the Expenditure Cap. On a case-by-case basis, TENNCARE may grant an exception to permit adults ages eighteen (18) to twenty (20) with I/DD not living at home with family, including young adults with I/DD transitioning out of State custody, to enroll in Group 5, if they meet eligibility criteria.
- Comprehensive Support for Employment and Community Living (Group 6) Adults age twenty-one (21) and older, unless otherwise specified by TennCare, with I/DD who meet nursing facility level of care and need and are receiving specialized services for I/DD. To qualify in this group, an individual must be SSI eligible or qualify in the ECF CHOICES 217-Like Demonstration Group, or upon implementation of Phase 2, the ECF CHOICES Working Disabled Demonstration Group. On a case-by-case basis, TENNCARE may grant an exception to permit adults ages eighteen (18) to twenty (20) with I/DD not living at home with family, including young adults with I/DD transitioning out of State custody, to enroll in Group 6, if they meet eligibility criteria.
- Intensive Behavioral Family Supports (Group 7) –Children under age twenty one (21) who live at home with family caregivers and have I/DD and severe co-occurring behavioral health and/or psychiatric conditions that place the child or others at significant risk of harm, threaten the sustainability of the family living arrangement, and place the child at significant risk of placement outside the home (e.g., State custody, hospitalization, residential treatment, incarceration). The child must meet the NF LOC and need and receive HCBS as an alternative to NF Care. To qualify in this group, an individual must be SSI eligible or qualify in the ECF CHOICES 217-Like Demonstration Group, or upon implementation of Phase 2, the ECF CHOICES Working Disabled Demonstration Group.
- Comprehensive Behavioral Supports for Employment and Community Living (Group 8) Adults age twentyone (21) and older, unless otherwise specified by TennCare, with I/DD and severe behavioral and/or psychiatric conditions who are transitioning out of a highly structured and supervised environment, meet nursing facility level of care, and need and are receiving specialized services for I/DD. A person must be in one of the following target groups: 1) adults with severe psychiatric or behavioral symptoms whose

family is no longer capable of supporting the individual due to the severity and frequency of behaviors; 2) emerging young adults (age 18-21) with I/DD and severe psychiatric or behavioral symptoms aging out of the foster care system; and 3) adults with I/DD and severe psychiatric or behavioral symptoms following a crisis event and/or psychiatric inpatient stay and/or transitioning out of the criminal justice system or a long-term institutional placement (including residential psychiatric treatment facility). To qualify in this group, an individual must be SSI eligible or qualify in the ECF CHOICES 217-Like Demonstration Group, or upon implementation of Phase 2, the ECF CHOICES Working Disabled Demonstration Group. On a case-by-case basis, TennCare may grant an exception to permit adults ages eighteen (18) to twenty (20) with I/DD not living at home with family, including young adults with I/DD transitioning out of State custody, to enroll in Group 8, if they meet eligibility criteria.

Evolution of Health Information Technology

TennCare continues to work to enhance accurate and timely data collection, analysis, and distribution. TennCare's comprehensive information management strategy affects every aspect of Tennessee's "Medicaid Enterprise," from medical and eligibility policy to budget and financial accountability. The process of transforming from a traditional transaction-driven medical program to a health care monitoring and management organization recognizes the advantages of Tennessee's unique, fully managed care framework and builds on the TennCare's commitment to be a wise and efficient contractor of services, steward of public funds, and advocate for quality healthcare for all constituents. With guidance from TennCare's Health Care Informatics and Office of eHealth Initiatives groups, the State is revamping its data strategy to take into account changes in the Health Information Exchange (HIE) landscape. This includes taking steps to critically examine current data assets and design options to collect and analyze data, make better use of currently available encounter data via the State's Medicaid Management Information System (MMIS), and target methods to distribute the resulting information in ways that are most streamlined and effective for providers through enhanced dashboards, web portals, and outcomes based reporting. Examples of these efforts are outlined through the following ongoing projects:

- Admission, Discharge, and Transfer (ADT) feeds and the Care Coordination Tool (CCT): The TennCare HIE comprised of Edifecs developed a Clinical Knowledge Management (CKM) tool Module collects and standardizes the hospitals' ADT feeds using Health International Level Seven (HL7) contain emergency room visits, inpatient admissions, and discharge information that will allow providers value information for follow-up care. The CCT allows providers to coordinate their attributed patients' care across primary and behavioral health providers. Subsequently, claims data will be populated with the HIE data to allow for a common risk score, identify gaps in care and present to providers a patient register (history, medications, etc.).
- Quality Applications: These applications will allow TennCare to collect clinical quality data that
 cannot be acquired from processed medical billing claims. Ultimately, these Quality Apps will provide
 all payers, beginning with the State's Medicaid participating MCOs, with the necessary information to
 reimburse providers for high quality health outcomes. Initially, Quality Applications will be based on
 a contractor-provided service that will support two innovation strategies: Episodes of Care and LongTerm Services and Supports. As part of payment reform efforts within the Tennessee Health Care
 Innovation Initiative, these two strategies aim to increase the quality of care, reduce health care
 costs, and improve the health of Tennessee's population. Episodes of Care Quality Applications will

track certain quality measures for clinical encounters that are not included in medical billing claims data. The LTSS Enhanced Respiratory Care Initiative is supported by Quality Applications, including payment calculations, data aggregation, quality measures, and reporting.

- *Identify Access Management:* This project will implement enterprise-wide Identify Access Management (IAM) for TennCare. This functionally is needed to ensure the privacy and security of patient clinical data and will be the standard for future TennCare applications. This is a security tool that automates user's provisioning based upon roles-based access.
- *Master Patient Index and Master Provider Directory:* TennCare has contracted with Audacious Inquiry (AI) to implement a Master Data Management (MDM) module. This project will provide a data management tool that will enable TennCare to uniquely identify patients and providers through the use of MPI and Master Provider Directory.
- *Care Coordination Tool:* Tennessee has developed a shared Care Coordination Tool (CCT) that allows providers participating in the Patient Centered Medical Home (PCMH) and Tennessee Health Link (THL) programs to be more successful in improving quality outcomes of their attributed members. The tool identifies and tracks the closure of Gaps in Care linked to quality measures. It also allows providers to view their member panel and members' risk scores, which facilitates provider outreach to members with a higher likelihood of adverse health events. The tool also enables users to see when one of their attributed members has had an ADT from a hospital, such as a visit to the emergency room, and track follow-up actions. The Care Coordination Tool was piloted with nine (9) practices from across Tennessee in the summer of 2016. Based on feedback from providers, additional enhancements and customization were made to the tool prior to launch and additional enhancements have been scheduled for future releases. The Care Coordination Tool was rolled out to PCMH and Tennessee Health Link providers in February 2017 and will continue to be available to participating PCMH and THL providers.
- Integration of Behavioral Health Services with Primary Care Services: This project is designed to
 provide an electronic holistic view of an enrollee's care to providers and is currently in the
 developmental phase.

As an early leader in the work to develop digital health information capacity, Tennessee has built a comprehensive set of HIT and HIE assets. One of these is the collective level of experience and lessons learned among stakeholders about fostering HIT and HIE innovation amidst evolving health systems, technology environments, and data priorities.

Both TennCare and the OeHI within the TennCare Division play integral leadership roles in the promotion of statewide HIT/HIE. Given the interdependencies between Health Information Technology adoption and Health Information Exchange, efforts to administer the Health Information Technology for Economic and Clinical Health (HITECH) Act programs in Tennessee are a highly integrated collaboration. These programs include the State HIE Cooperative agreement Program and the CMS Medicaid EHR Provider Incentive Payment Program. Strategies and activities are guided with input and active participation by an array of other state partners and stakeholders such as state government agencies, TennCare MCOs, health information organizations throughout the state, and provider associations. For example, to disseminate information about specific EHR Provider Incentive Payment Program features and policies, TennCare has conducted dedicated outreach to entities such

as the Tennessee Medical Association, Tennessee Hospital Association, Tennessee Primary Care Association, the Children's Hospital Alliance of Tennessee, and TennCare's MCOs.

Additional examples of the evolution of Information Technology include the continued modularization of the MMIS and the Tennessee Eligibility Determination System (TEDS).

- Medicaid Management Information System: Tennessee currently has a contract with DXC Technology [formerly Hewlett Packard Enterprise (HPE)] to provide Facility Management services. Direction from the Centers for Medicare and Medicaid Services has encouraged states to pivot from large single vendor systems and contracts to a modular environment with multiple contracts. After careful consideration of the current environment in Tennessee and multiple ongoing projects, Tennessee has elected to continue the business relationship with HPE. Going forward, TennCare will determine functionality that can be uncoupled and modularized. Examples of future modules are Program Integrity, Fee-For-Service (FFS) Claims, and Electronic Data Interchange (EDI). This approach allows an already highly modular Medicaid Enterprise to meet the objectives of CMS with the lowest amount of risk and greatest potential for success.
- Tennessee Eligibility Determination System: The goal of the TEDS project is to modernize and enhance the State's Medicaid and CHIP program eligibility determination system and processes through updated technology, as well as the eligibility appeals functions that protect and support the interests of the State's citizens while complying with the requirements of federal law and regulations. TennCare envisions a client service model that is customer-centric, efficient, and effective and provides a customer friendly experience. Within this vision TennCare enrollees, excluding applicants for Supplement Security Income (SSI) benefits, who must continue to file applications through the Social Security Administration (SSA), will be able to file applications for services or benefits, as well as report changes through an online process. Most required materials and verification documents will be scanned and stored electronically within the electronic case record. Whenever possible, verification of required information will be captured electronically through a web-based service and updated automatically in the electronic case record. Workers or automated processes will review applications and send additional questions or request additional documentation electronically or through print media to communicate with customers.

CMS Requirement: Include an overview of the quality management structure that is in place at the state level.

TennCare's commitment to quality and continuous improvement in the lives of Tennesseans are reflected in its Vision and Mission Statements:

Vision Statement: "A healthier Tennessee"

Mission Statement: "Improving lives through high-quality cost-effective care."

Core Values:

- Commitment: Ensuring that Tennessee taxpayers receive value for their tax dollars
- Agility: Be nimble when situations require change
- Respect: Treat everyone as we would like to be treated
- Integrity: Be truthful and accurate
- New Approaches: Identify innovative solutions
- Great customer service: Exceed expectations

All quality improvement activities are consistent with the "three aims" outlined in the National Quality Strategy for better care, healthy people/healthy communities, and affordable care. Gabe Roberts, is the Deputy Commissioner and Director of TennCare for the State of Tennessee. The Chief Medical Officer for TennCare, Victor Wu, M.D., M.P.H, reports to Director Long and in turn provides supervision for the Quality Improvement, Pharmacy, Dental, Provider Services, TSU, and Medical Appeals Divisions of TennCare. The Division of Quality Improvement is led by Karly Campbell and is comprised of a staff of 22 individuals.

The Division of Quality Improvement (QI) is responsible for leading the quality strategy for TennCare working across the Division to coordinate and support quality measurement and reporting. Additionally, the QI Division monitors many of the activities of the MCOs and enforces quality requirements defined in the MCO and DBM Contractor Risk Agreements. This Division is also responsible for developing and monitoring the External Quality Review Organization (EQRO) contract as well as contracts with the Tennessee Department of Health.

CMS Requirement: Include general information about the state's decision to contract with MCOs/PIHPs (i.e., to address issues of cost, quality, and/or access). Include the reasons why the state believes the use of a managed care system will positively impact the quality of care delivered in Medicaid.

The State's decision to contract with MCOs and a Prepaid Inpatient Health Plan (PIHP) for most services, as well as two PAHPs for pharmacy and dental, is rooted in more than 20 years of experience with managed care in Tennessee. The use of these Managed Care Contractors (MCCs) has allowed the State to move from the role of being primarily a payer of claims to a role of orchestrating and coordinating an entire system of care. The use of MCCs without appropriate oversight and direction cannot guarantee a cost-effective system that delivers quality care. However, we have learned that when the state is willing and able to leverage meaningful oversight strategies, managed care offers the best chance of delivering the kind of system we want. Goals addressing cost, quality, and access can be built into the system, along with carrots and sticks to make sure these goals are reached. Such levers are largely unavailable in a fee-for-service system.

CMS Requirement: Include a description of the goals and objectives of the state's managed care program. This description should include priorities, strategic partnerships, and quantifiable performance driven objectives. These objectives should reflect the state's priorities and areas of concern for the population covered by the MCO/PIHP contracts.

Four primary goals for TennCare enrollees shape the Quality Strategy. Ensuring appropriate access to care, providing quality, cost-effective care, and assuring satisfaction with services are processes that ultimately contribute to the fourth goal of improving health care.



These four goals and their associated objectives align with the three aims of the National Quality Strategy:

- **Better Care** Improve the overall quality of care by making health care more patient-centered, reliable, accessible, and safe.
- *Healthy People/Healthy Communities* Improve the health of the United States population by supporting proven interventions to address behavioral, social, and environmental determinants of health in addition to delivering higher-quality care.
- *Affordable Care* Reduce the cost of quality health care for individuals, families, employers, and government.

Progress toward these four goals is gauged by physical health, behavioral health, long term services and support performance measures. The objectives are drawn from nationally recognized and respected measure sets. Many of the strategy objectives are statewide weighted Healthcare Effectiveness Data and Information Set (HEDIS) rates or statewide average Consumer Assessment of Healthcare Providers and Systems (CAHPS) rates. The MCOs annually complete and submit all applicable HEDIS measures designated by the National Committee for Quality Assurance (NCQA) as relevant to Medicaid. The MCOs are required to contract with an NCQA-certified HEDIS auditor that validates the processes of the health plan in accordance with NCQA requirements. In addition, they annually conduct CAHPS surveys (adult survey, child survey, and children with chronic conditions survey) using an NCQA-certified CAHPS survey vendor.

The tables below present the Quality Strategy goals and objectives established by the State for physical and behavioral health as well as Long Term Services and Supports.

Dhusical and Pahaviaral Health Coals	
Physical and Behavioral Health Goals Goal 1: Assure appropriate access to care for enrollees	
improvement through 2020 and beyond, bringing the statewide rate to the CMS standard of 80% in the coming years. 2019 Update: CMS-416 ESPDT screening rate increased from 74%	Data Sources: HEDIS/CAHPS Report: A Comparative Analysis of Audited Results from TennCare MCOs and CMC-416
	Data Source: TennCare Provider Services
for through a Patient Centered Medical Home (PCMH) model. 2019 Update: From 2016- 2018 PCMH organizations improved in	Data Source: TennCare Quality Improvement, PCMH quality data, PCMH NCQA reports

Goal 2: Provide quality care to enrollees			
Objective 2.1 : By 2019, statewide HEDIS rates for timeliness of prenatal care, frequency of ongoing prenatal care (≥81% of expected visits), and postpartum care will improve to the national medians:	Data Source: HEDIS/ CAHPS Report: A Comparative Analysis of Audited Results		
2017 Baseline and 2019 Update:	from TennCare MCOs.		
• Timeliness of prenatal care: from 76.94% to 83.05%			
• Postpartum care: from 59.35% to 61.54%			
<u>2019 Goal:</u>			
Timeliness of prenatal care: 83.76%			
Postpartum care: 63.59%			
Objective 2.2: By 2020, TennCare will have implemented 48 Episodes of Care into a performance period. Episodes of Care are acute or specialist-driven health care events or diagnoses with a specified duration to treat physical or behavioral health conditions. By 2020, every procedural Episode of Care will have an opioid related quality metric, and providers will be given quarterly updates on how their	Data Source: TennCare Strategic Planning and Innovation Group		
performance compares to their peers statewide.			
 <u>2019 Update:</u> In 2018, TennCare paused the design of new episodes to focus on assessing and refining its existing episodes of care. TennCare continued this assessment over 2019. By 2020, PCMH family practices, pediatric practices, and adult-only practices will be measured on 13, 8, and 5, quality metrics, respectively, and providers will be given quarterly updates on how their performance compares to their peers statewide. 			
Objective 2.3 : Through 2019, the number of TennCare members enrolled in the Tennessee Health Link program for members with the highest behavioral health needs will remain at least 60,000 members each month.	Data Source: TennCare Behavioral Health enrollment data		
2019 Update:			
 17 of the 21 Health Link providers met the Quality gate to become eligible to receive outcome payments 			

 From 2016-2018 Overall, 50% of the core quality Measures improved, with 77% of physical health measures and 22% of behavioral health measures improving 	
<u>2020 Goal:</u>	
Health Link practices will be measured on 10 quality metrics, and providers will be given quarterly updates on how their performance compares to their peers statewide.	
 Objective 2.4: By 2019, statewide HEDIS rates for the following child and adolescent immunization measures will improve to the national medians. 2017 Baseline and 2019 Update: Childhood MMR: 86.49% to 88.99% Adolescent Combo 1: 68.87% to 75.12% Childhood Influenza: 37.56% to 43.12% 2019 Goal: MMR: 90.1% Adolescent Combo 1: 79.19% Influenza: 46.91% 	Data Source: HEDIS/ CAHPS Report: A Comparative Analysis of Audited Results from TennCare MCOs.
Goal 3: Assure enrollees' satisfaction with services.	
 Objective 3.1: Through 2019, the number of TennCare enrollees who expressed satisfaction with TennCare will remain at least 95%. <u>2019 Update:</u> TennCare enrollee satisfaction with TennCare was 94% in the most recent survey of TennCare recipients. 	Data source: The Impact of TennCare: A Survey of Recipients.
Objective 3.2Through 2019, the statewide average for CAHPS measuresGetting Needed Care (responding "Always" or "Usually") will remain above the national benchmarks of 82.48% for the adult Medicaid population and 86.82% for the child Medicaid population.2019 Update: CAHPS measure for Getting Needed Care ("Always" and "Usually") in 2018 was 85.65% for the adult Medicaid population and 88.76% for the child Medicaid population.	Data Source: HEDIS/ CAHPS Report: A Comparative Analysis of Audited Results from TennCare MCOs.
Goal 4: Improve health care for program enrollees.	

-	By 2019, the statewide HEDIS rates related to child and	Data Source: HEDIS/ CAHPS
adolescent wei	ght management will improve as follows:	Report: A Comparative
<u>2017 Ba</u>	aseline and 2019 Update:	Analysis of Audited Results
•	BMI percentile documentation: 73.88% to 74.27%	from TennCare MCOs.
•	Counseling for nutrition: will improve from 64.66% to the national median of 67.32%	
•	Counseling for physical activity will improve from 56.89% to the national median of 62.39%.	
<u>2019 G</u>	oal:	
•	BMI percentile documentation: 74.27%	
•	Counseling for nutrition: 67.32%	
•	Counseling for physical activity: 62.39%	
following Popul	FennCare members will show improvement across the ation Health outcome measures: aseline and 2019 Update:	Data Source: TennCare Informatics Population Health Outcome Measures
•	Emergency department visits per 1000 members: 643.2 to 610	: 643.2
 Readmissions (within 30 days) per 100 members: 12.2 to 13 		
•	NICU babies: 8,877 to 8,193 average length of stay remains less than 14 days.	
•	End stage renal disease per 100 members with diabetes: 7.4 to 7.8	
<u>2020 G</u>	<u>oal:</u>	
•	Emergency department visits per 1000 members: improve from 643.2 in CY 2016 to 582	
•	Readmissions (within 30 days) per 100 members: improve from 12.2 to 10.7	
 NICU babies: improve from 8,877 to 8,250; average length of stay will remain less than 14 days 		
•	End stage renal disease per 100 members with diabetes: improve from 7.4 to 7.0	

Long-Term Services and Supports

While populations served through LTSS programs are included in the performance objectives listed above, TennCare has established additional performance measures specific to LTSS populations given the unique needs of those served. Performance measures in the Quality Strategy specific to CHOICES were initially established based on certain section 1915(c) waiver assurances and sub-assurances, including level of care, service plan, qualified providers, health and welfare, administrative authority, and participant rights—largely measures of compliance with federal and/or state requirements. Upon implementation of Employment and Community First CHOICES, these performance measures were expanded to encompass the new program.

As LTSS programs and the Quality Strategy have continued to evolve, we seek to refocus our quality improvement efforts on the core objectives for which each MLTSS program was established and for which annual performance is measured and reported to CMS. (Compliance monitoring will continue to occur through a variety of mechanisms, including required reporting, audits, and MCO credentialing and re-credentialing processes.) In addition, we will incorporate the new quality components of the Medicaid Managed Care Rule specified in 42 C.F.R. § 438.330, as well as specific requirements described in Special Terms and Conditions of the "TennCare II" Demonstration (Project Number I 1-W-00151/4), as amended on July 2, 2019. The following sections state the performance measurement goals and objectives for the State's two MLTSS programs – CHOICES and ECF CHOICES.

Long-Term Services and Support

Goal 1: CHOICES and Employment and Community First CHOICES members have a level of care determination indicating the need for institutional services or being "At-Risk" for institutional placement, as applicable, prior to enrollment in CHOICES or Employment and Community First CHOICES, as applicable, and receipt of Medicaid-reimbursed HCBS.

Domain	Performance Measure	Measurement Method	
Level of	Number and percent of CHOICES	Data Source: MMIS report	
Care	Employment and Community		
	First CHOICES members who had	Sampling Approach: 100% of all CHOICES and Employment	
	an approved CHOICES Pre-	and Community First CHOICES members enrolled	
	Admission Evaluation (i.e.,		
	nursing facility or At-Risk level of	Frequency: Quarterly	
	care eligibility, as applicable)		
	prior to enrollment in CHOICES	Remediation: TennCare is responsible for quarterly reports	
	or Employment and Community	and review/analysis of data, as well as remediation of	
	First CHOICES and receipt of	individual findings.	
	Medicaid-reimbursed HCBS.		
Goal 2: CHC	Goal 2: CHOICES members are offered a choice between institutional (NF) services and HCBS.		
Domain	Performance Measure	Measurement Method	

Service	Number and remark of CUOICES	Data Cauraa Marahar record review
	Number and percent of CHOICES	Data Source: Member record review
Plan	Group 2 member records	
	reviewed with an appropriately	Sampling Approach: Stratified, with strata comprised of
	completed and signed freedom	newly enrolled CHOICES Group 2 members enrolled in
	of choice form that specifies	each of the MCOs per region serving the CHOICES Group 2
	choice was offered between	population. The sample population for the New Member
	institutional services and HCBS.	Record Review is drawn based on the total number of
		newly enrolled CHOICES members for the review period.
		The audit examines members who are new to both
		TennCare and CHOICES, and existing TennCare members
		who are new to CHOICES. The sample size for the audit is
		based on a 10% margin of error, 90% confidence level and
		the response distribution of the previous audit.
		Frequency: Annually
		Remediation: TennCare is responsible foran annual
		member record review and review/analysis of data of
	newly enrolled members. Each MCO will be responsible for	
		remediation of individual findings with review/validation
		c
		by TennCare.

Goal 3: LTSS Assessment Composite		
Domain	Performance Measure	Measurement Method
Service Plan	Number and percent of CHOICES Group 2 and 3 and Employment and Community First CHOICES members reviewed for whom an assessment, including key elements specified in the CRA or by TennCare protocol, was completed within the timeframes specified in the Contractor Risk Agreement.	Data Source: Member Record Review <u>Sampling Approach</u> : Stratified, with strata comprised of newly enrolled and existing CHOICES Groups 2 and 3 and Employment and Community First CHOICES members enrolled in each of the MCOs per region serving the CHOICES and/or Employment and Community First CHOICES population. A 90% confidence level, based on a 10% margin of error, will be achieved. Any records used previously in a member record review will be excluded. <u>Frequency</u> : Annually
Goal 4: LTS	S Person Centered Support Pla	Remediation: TennCare is responsible for an annual member record review and review/analysis of data of both newly enrolled and existing members. Each MCO will be responsible for remediation of individual findings with review/validation by TennCare.
Domain	Performance Measure	Measurement Method

atified, with strata comprised of
•
Groups 2 and 3 and Employment
IOICES members enrolled in each of
rving the CHOICES and/or
unity First HCBS population. A 90%
on a 10% margin of error, will be
is responsible for an annual member
w/analysis of data of newly enrolled
Il be responsible for remediation of
2

Goal 5: Plans of Care are reviewed/updated at least annually.

Domain	Performance Measure	Measurement Method	
DomainPerformance MeasureServiceNumber and percent ofPlanCHOICES Groups 2 and 3 andEmployment and CommunityFirst CHOICES member recordsreviewed in which the PCSPswere reviewed and updatedprior to the member's annualreview data.	Data Source: Member record review Sampling Approach: Stratified, with strata comprised of existing CHOICES Group 2 and 3 and Employment and Community First members enrolled in each of the MCOs per region serving the CHOICES and/or Employment and Community First CHOICES HCBS population. A 90% confidence level, based on a 10% margin of error, will be achieved. Any records used previously in a member record review will be excluded.		
		<u>Frequency</u> : Annually <u>Remediation</u> : TennCare is responsible for an annual member record review and review/analysis of data of existing members. Each MCO will be responsible for remediation of individual findings with review/validation by TennCare.	
Goal 6: Pers	Goal 6: Person-Centered Support Plans reflect member goals, needs and preferences.		
Domain	Performance Measures	Measurement Method	

Service	Number and percent of	Data Source: Member record review
Plan	CHOICES Groups 2 and 3 and	
	Employment and Community	Sampling Approach: Stratified, with strata comprised of
	First CHOICES member records	newly enrolled and existing CHOICES Group 2 and 3 and
	reviewed whose PCSPs clearly	Employment and Community First CHOICES members
	identify the member's goals,	enrolled in each of the MCOs per region servicing the
	needs and preferences and	CHOICES and/or Employment and Community First CHOICES
	include services and supports	HCBS population. A 90% confidence level, based on a 10%
	that are consistent with the	margin of error, will be achieved. Any records used
	member's goals, needs and	previously in a member record review will be excluded. In
	preferences.	2019, TennCare implemented additional questions in the
		new member record review to evaluate person-
		centeredness and quality of goals developed. TennCare
		provided consultative, non-scored feedback to MCOs. In
		Fall 2019, TennCare will incorporate these questions into
		the existing member record review.
		Frequency: Annually
		Remediation: TennCare is responsible for an annual
		member record review and review/analysis of data of both
		newly enrolled and existing members. Each MCO will be
		responsible for remediation of individual findings with
		review/validation by TennCare.

Goal 7: Employment and Community First CHOICES members of working age participate in an employment informed choice process to help them understand and explore individual integrated employment and self-employment options.

Domain	Performance Measure	Measurement Method
Service Plan	Number and percent of Employment and Community First CHOICES member records reviewed in which there is signed documentation that indicates the employment informed choice process was completed for individuals needing community integrated supports and/or independent living skills training services, or that employment services were authorized and initiated concurrently with community integrated supports and/or independent living skills training services.	Data Source: Member record reviewSampling Approach: Employment and Community FirstCHOICES members newly enrolled in each of the MCOsper region serving the population. The samplepopulation for the Employment Informed Choiceportion of the audit is drawn based on the total numberof Employment and Community First CHOICES working-age members who are not currently working orreceiving employment supports and are eligible for,and want to receive, Community Integration SupportServices and/or Independent Living Skills Trainingservices. Sample size for the audit is based on a 10%margin of error, 90% confidence level and the responsedistribution of the previous audit.Frequency: Annually
		<u>Remediation</u> : TennCare is responsible for an annual member record review and review/analysis of data of newly enrolled members. Each MCO will be responsible for remediation of individual findings with review/validation by TennCare.
their fami	ly member/authorized represen	oyment and Community First CHOICES members (or ntative, as applicable) receive education/information at report instances of abuse, neglect, and exploitation.
Domain	Performance Measure	Measurement Method

Health and Welfare	Number and percent of CHOICES Group 2 and 3 and Employment and Community First member records reviewed which document that the member (or their family member/authorized representative, as applicable) received education/information at least annually about how to identify and report instances of abuse, neglect and exploitation.	Data Source: Member record review Sampling Approach: Stratified, with strata comprised of existing CHOICES Group 2 and Employment and Community First members enrolled in each of the MCOs per region serving the CHOICES and Employment and Community First population. Sample size will be based on the first auditing year's sampling error in order to achieve a 90% confidence level with a 10% margin of error. Any records used previously in a member record review will be excluded. <u>Frequency</u> : Annually <u>Remediation</u> : TennCare is responsible for an annual member record review and review/analysis of data of existing members. MCOs will be responsible for remediation of individual findings with review/validation by TennCare.		
	Goal 9: CHOICES critical incidents and Employment and Community First CHOICES reportable events are reported within timeframes specified in the Contractor Risk Agreement.			
Domain	Performance Measure	Measurement Method		
Health and Welfare	Number and percent of CHOICES critical incident records and Employment and Community First CHOICES reportable event records reviewed in which the incident/event was reported within timeframes specified in the Contractor Risk Agreement.	Data Source:Sample record reviewSampling Approach:Stratified, with strata comprised ofreported incidents for CHOICES Group 2 and 3 andEmployment and Community First CHOICES membersenrolled in each of the MCOs per region. For CHOICES,sample size will be based on the first auditing year'ssampling error in order to achieve a 90% confidence levelwith a 10% margin of error. In the first year of Employmentand Community First CHOICES, sample size will consist of allrecords, up to 25 per stratum. For following years, ofEmployment and Community First CHOICES, the sample sizewill be based on the first auditing year's sampling error inorder to achieve a 90% confidence level with a 10% marginof error.Frequency:AnnuallyRemediation:TennCare is responsible for an annual recordreview and review/analysis of data. Each MCO will beresponsible for remediation of individual findings withreview/validation by TennCare.		

Goal 10: CHOICES and Employment and Community First CHOICES members are informed of and afforded the right to request a Fair Hearing when services are denied, reduced, suspended, or terminated.

Domain	Performance Measure	Measurement Method
Participant Rights	Number and percent of CHOICES Group 2 and 3 and Employment and Community First member records reviewed in which HCBS were denied, reduced, suspended, or terminated as evidenced in the PCSP (as applicable) and, consequently, member was informed of and afforded the right to request a Fair Hearing as determined by the presence	<u>Data Source</u> : Member record review <u>Sampling Approach</u> : Stratified, with strata comprised of newly enrolled and existing CHOICES Group 2 and 3 and Employment and Community First CHOICES members enrolled in each of the MCOs per region servicing the CHOICES and/or Employment and Community First CHOICES HCBS population. A 90% confidence level, based on a 10% margin of error, will be achieved. Any records used previously in an existing member record review will be excluded.
of a notice of action.	of a notice of action.	<u>Frequency</u> : New – Annually in Spring Existing – Annually in Fall
		<u>Remediation</u> : TennCare is responsible for an annual member record review and review/analysis of data of both newly enrolled and existing members. Each MCO will be responsible for remediation of individual findings with review/validation by TennCare.

Data Sources

HEDIS/CAHPS Report: A Comparative Analysis of Audited Results from TennCare Managed Care Organizations (MCOs)

Using individual MCO results, the External Quality Review Organization (EQRO) calculates the statewide weighted HEDIS rates and the statewide CAHPS averages in this annual report.

The Impact of TennCare: A Survey of Recipients

TennCare contracts with the Boyd Center for Business and Economic Research at the University of Tennessee, Knoxville to conduct a survey of 5,000 Tennesseans to gather information on their insurance status, how they engage in the health care process and satisfaction with TennCare. The design for the survey is a household sample, and the interview is conducted with the head of the household. This report allows comparison between responses from all households and households receiving TennCare.

CMS-416 Report

The Statewide EPSDT Screening Rate is calculated by utilizing MCO encounter data submissions in accordance with specifications for the annual CMS-416 report.

CHOICES and ECF CHOICES Baseline Data and Annual CHOICES and ECF CHOICES Baseline Data Reports

The CHOICES and ECF CHOICES Baseline Data and Annual CHOICES and ECF CHOICES Baseline Data Reports are submitted to CMS in June and September of each year pursuant to STC 48.d.

Point in time CHOICES and ECF CHOICES enrollment data are derived from monthly *Medicaid Management Information Systems (MMIS) Enrollment Reports* for each program.

CHOICES and ECF CHOICES enrollment and expenditures across the baseline and each demonstration year are derived from an analysis of MCO encounter data submissions as reflected in the MMIS by the Health Care Informatics group in the TennCare Fiscal Division.

Enrollment of individuals with I/DD in other (i.e., non-MLTSS) LTSS programs and services and expenditures for other (i.e., non-MLTSS) LTSS programs and services for individuals with I/DD is derived from an analysis of MMIS fee-for-service claims by the Health Care Informatics group in the TennCare Fiscal Division.

Employment data is derived from TennCare's analysis of aggregated data collected through individual *Employment Data Surveys* conducted with each working age adult receiving LTSS on an annual basis by the entity responsible for support coordination in each LTSS program.

Quality of life data is derived from an analysis of data collected through the administration of the *National Core Indicators* (or a comparable survey tool).

Development and Review of Quality Strategy

CMS Requirement: Include a description of the formal process used to develop the quality strategy. This must include a description of how the state obtained the input of beneficiaries and other stakeholders in the development of the quality strategy. (42 CFR § 438.202(b))

CMS Requirement: Include a description of how the state made (or plans to make) the quality strategy available for public comment before adopting it in final. (42 CFR § 438.202(b))

Steps for revising the TennCare Quality Strategy include:

- Collaboration with appropriate divisions within TennCare, with the Division of Quality Improvement holding responsibility for creating the draft.
- Review of the draft by TennCare's Chief Medical Officer.
- After a final draft is completed, the Quality Strategy will be posted on TennCare's website for public review.
- After the designated time frame has elapsed, a final report will be developed including appropriate recommendations made during the public review period.

CMS Requirement: Include a timeline for assessing the effectiveness of the quality strategy (e.g., monthly, quarterly, annually). (CFR § 438.202 (d))

The effectiveness of the Quality Strategy is assessed annually.

CMS Requirement: Include a timeline for modifying or updating the quality strategy. If this is based on an assessment of "significant changes," include the state's definition of "significant changes." (42 CFR § 438.202(d))

TennCare will update its quality strategy annually and will include significant changes that have occurred as well as updated evaluation data. Significant changes are defined as changes that: 1) alter the structure of the TennCare Program; 2) change benefits; and 3) include changes in MCCs. Updated interventions/activities will also be provided. Every three years, TennCare will coordinate a comprehensive review and update.

SECTION II: ASSESSMENT

Quality and Appropriateness of Care

CMS Requirement: Summarize state procedures that assess the quality and appropriateness of care and services furnished to all Medicaid enrollees under the MCO and PIHP contracts, and to individuals with special health care needs. This must include the state's definition of special health care needs. (42 CFR § 438.204(b)(1)).

Since TennCare's inception, a continuous quality improvement (QI) process has been in place and has been refined over time. Assessment occurs in a variety of ways. Examples of these are listed below.

- TennCare requires all MCOs to be NCQA accredited. MCOs are required, by contract, to provide TennCare with the entire accreditation survey and associated results. They are also required to submit to TennCare their annual NCQA Accreditation update.
- All of the contracted MCOs are required to submit a full set of HEDIS and CAHPS data to TennCare annually. This information is also provided to Qsource, Tennessee's EQRO, for review and trending. Qsource then prepares an annual report of findings for TennCare.
- QSource conducts Performance Measure Validation (PMV) on an annual basis for two HEDIS metrics chosen by TennCare.

The MCOs are contractually required to submit a variety of reports to various divisions within TennCare. The reports include performance improvement projects (PIPs), Population Health, EPSDT, dental, CHOICES care coordination, annual quality improvement/utilization management (QI/UM) descriptions, evaluations and work plans, provider satisfaction surveys, dual eligible care coordination, etc. These reports are reviewed throughout the year by subject matter experts within TennCare.

- Tennessee's EQRO, Qsource conducts an Annual Quality Survey (AQS) for each MCO, the Dental Benefits Manager, and the Pharmacy Benefits Manager; that evaluates both contractual requirements related to guality and federal requirements.
- Annual audits are also conducted to monitor compliance with federal requirements for Abortions, Sterilizations, and Hysterectomies (ASH).
- Long-Term Services and Supports staff conduct MCO audits related to compliance with the federal Special Terms and Conditions for TennCare's CHOICES program and the Employment and Community First CHOICES programs.
- Collaborative workgroups with all MCOs are held periodically. These workgroups address issues related to Population Health, EPSDT outreach, Emergency Department diversion, and high-risk maternity.
- Periodic meetings are held collaboratively with both MCOs and Dual Eligible Special Needs Populations Plans (D-SNPs) to discuss improved opportunities for coordinating care.

CMS Requirement: Detail the methods or procedures the state uses to identify the age, race, ethnicity, sex, primary language, and disability statuses for each Medicaid enrollee. States must provide this information to the MCO and PIHP for each Medicaid enrollee at the time of enrollment. (42 CFR § 438.340(b)(6))

TennCare has taken steps to identify the age, race, ethnicity, sex, primary language, and disability statuses for each enrollee at the time of enrollment. Eligibility for TennCare and other Medicaid programs is determined by TennCare and the Federally Facilitated Marketplace (FFM). The application includes questions about age, race, ethnicity, sex, primary language, and disability statuses and instructs the applicant that responses to the race and ethnicity questions are voluntary.

Pursuant to the eligibility and enrollment data exchange requirements in CRA § A.2.23.5, the MCOs must receive, process, and update enrollment files that are sent daily by TennCare to the MCOs on a daily basis. Within twenty-four (24) hours of receipt of enrollment files, the MCOs must update the eligibility/enrollment databases.

The MCOs and their providers and subcontractors that provide services to members participate in TennCare's efforts to promote the delivery of services in a culturally competent manner to all enrollees, including those with Limited English Proficiency, disabilities, and diverse cultural and ethnic backgrounds regardless of a member's gender or sex status. This includes the MCOs emphasizing the importance of network providers to have the capabilities to ensure physical access, accommodations, and accessible equipment for the furnishing services to members with physical or mental disabilities.

CMS Requirement: Document any efforts or initiatives that the state or MCO/PIHP has engaged in to reduce disparities in health care.

TennCare addresses disparities through tracking the rates of illness and chronic conditions in relation to key demographic factors. TennCare contractually requires the MCOs to include QM/QI activities to address healthcare disparities identified through data collection and requires them to include the methodology utilized for collecting the data as well as interventions taken to enhance the accuracy of the data collected. Additionally, TennCare is directly working to reduce healthcare disparities through contractually requiring its MCOs to provide essential networks and services required to address disparity issues. These requirements include:

- Ensuring an adequate medical provider network of appropriately credentialed providers increasingly committed to evidence-based practices to improve access to care and higher quality outcomes.
- Requiring opt-out Population Health services to be available to all TennCare members while providing intensive case management to those high-risk members who choose to opt-in to certain aspects of the program.
- Proactively promoting health screenings and preventive healthcare services to all TennCare members.
- Providing care coordination and direct support services for CHOICES HCBS enrollees. CHOICES care coordination provides access to several important determinants of health often lacking for our long-term care population, including:
- Nutritious food delivered by local meals-on-wheels programs or prepared by homecare providers;
- Safer home environments by building ramps and installing safety equipment, providing Personal Emergency Response Systems (PERS) and pest control services, and providing light housekeeping support; and

- Personal care and other medical, behavioral, and long-term care services identified as needed through regular home visits by care coordinators.
- Collaborating with TennCare to develop and implement TennCare member and provider social and health needs surveys (CARE surveys).
- The federal Medicaid managed care regulations require TennCare to identify, evaluate, and reduce, to the extent practicable, health disparities (social and health needs) based on age, race, ethnicity, sex, primary language, and disability status. See 42 C.F.R. § 438.340(b)(6) To accomplish this obligation, in 2016, TennCare and its partners began conducting annual TennCare member and provider social and health needs surveys.

In 2018, TennCare and its partners moved forward with implementing its social and health needs goals are to help improve our communities by:

C= Connecting members with community resources (like food pantries and housing help);

A= Acting for better health by teaching members about their care needs;

R=Reducing stigma often felt by those that are in need of help; and

E= Empowering members to take the steps needed for better health.

The CARE Workgroup designed the 2018 on-line member and provider surveys to include information about community resources and how to overcome stigma. The social and health needs surveys were renamed the CARE surveys to reflect the goals of the project.

The CARE member surveys were conducted on-line in the English, Spanish, Arabic, Mandarin Chinese, and Vietnamese languages. The member and provider survey formats were accessible to individuals with disabilities and protected the privacy and health care data of survey responders.

1,938 members participated in the social and health needs survey. The survey results found that members who reported that they are food insecure are experiencing issues with utilities being cut off, accessing dependable transportation, being able to afford certain items, and do not have a steady place to live. For more results, please see the Care Action Plan located in Attachment V.

On July 11, 2018, the CARE Workgroup held a meet-and-greet with several state agencies and community resource organizations. This meeting helped further the Workgroup's goal for building connections between health and social resource organizations. To continue fostering the collaborative efforts, each participant received an attendee contact list and a community resource list was added to TennCare's Civil Rights and Provider Social and Health Needs webpages.

Additionally, the Workgroup explored an initiative with the United Way to help improve the 2-1-1 community resource finder database. The exploration resulted in helping the United Way hire interns to work on the 2-1-1 system.

In January of 2019, TennCare's Office of Civil Rights Compliance ("OCRC") was awarded a mentorship with the Illinois Public Health Institute ("IPHI") through its affiliate Data Across Sectors for Health ("DASH"). The DASH Mentor Program is a co-production between the DASH National Program Office and a set of highly-capable collaborative leaders, selected for their experience, capacity and interest in developing new leaders and the nationwide network for collaborative multi-sector data sharing to address social and health needs.

During this mentorship, OCRC participated in the following activities:

- Engaging in the All-In online community by joining the assigned DASH Mentor group page, creating individual member profiles and a project profile, and sharing of knowledge and resources through the Open Forum
- Attending a kick-off webinar for each group to establish a shared goal(s) and discuss what they collectively want to learn/accomplish
- Identifying and working towards an individual team/site goal for how to build capacity, knowledge, or advance some aspect of work in their local collaboration
- Participating in quarterly cohort group webinars led by Mentors
- Attending individual check-in calls with Mentors and/or completing activities during "Action Periods" (designated time for Mentees to move forward between group webinars)
- Completing two surveys (midpoint and end of project) to anonymously share feedback with the DASH about the Mentor Program; and some may be asked to participate in interviews or focus groups at the end of the program
- Completing the All-In capacity assessment at the beginning and end of the mentorship period
- Contributing to the development of resources/product for dissemination to the All-In network

For the Mentorship project, OCRC created a roadmap/ synopsis for leveraging Social and health needs data collection methods, analytics, and referral tools. To develop the synopsis, OCRC explored how TennCare and its partners are collecting and sharing person-centered health and social needs data; the accessibility, shareability, and usability of this data; and methods for assisting members with leveraging available community resources.

Coordination of Care for Dual Eligible Members

Since withdrawing from the Financial Alignment Demonstration in late 2012; Tennessee leverages Medicare Part C authority and the D-SNP platform, to help align members in the same health plan for Medicare and Medicaid benefits. TennCare utilizes the MIPPA agreement to require activities designed to support improved coordination of benefits across both programs—for aligned members as well as members enrolled in a nonaligned D-SNP.

To promote member alignment in MCO and D-SNP enrollment, TennCare has employed the following strategies:

- Procurement: during the last Medicaid procurement (for contract term beginning 2015), all plans were required to have a statewide companion D-SNP or to include in their proposals a plan for establishing a statewide companion D-SNP by 2016. All three MCOs now have fully operational statewide D-SNPs. Additionally; United HealthCare operates a Fully Integrated Dual Eligible Special Needs Plan (FIDE SNP) specific to the CHOICES population, which went live January 1, 2018. On January 1, 2019, United HealthCare implemented a D-SNP specific to ECF CHOICES. The contractual requirements for this D-SNP are equivalent to a FIDE SNP. However, because the ECF CHOICES program is not yet capitated, and because ECF CHOICES does not contain an institutional benefit, the plan will not technically be a FIDE SNP. On January 1, 2020 BlueCare will go live with their FIDE SNP plan specific to the CHOICES population.
- Member Reassignment: With the implementation of the new statewide Medicaid contracts, TennCare reassigned members to new MCOs in each grand region of the state to equalize membership

enrollment across all MCOs. A key priority in the statewide implementation was reassignment to a Medicaid MCO that would achieve alignment with the member's D-SNP enrollment. Reassignment notices included explanations to help selected members understand why they might want to proceed with reassignment to aligned enrollment, rather than opting to remain with their current Medicaid MCO.

- MIPPA Contracting: While TennCare will continue to maintain MIPPA agreements with current D-SNPs, TennCare will not contract with any new D-SNPs that are not contracted (through a competitive procurement process) to also provide Medicaid benefits.
- Member Education: A process has been implemented for sending educational letters to Medicaid members in advance of their attaining Medicare eligibility to encourage them to enroll in an aligned D-SNP.
- Hardship: Going forward, the hardship criteria will be modified to include requests that would result in alignment with the member's D-SNP.
- Default Enrollment: All of TennCare's aligned D-SNPs have been approved by CMS and are actively
 engaged in default enrollment. TennCare has been working with the contracted Medicaid plans that
 have companion D-SNPs to support them in default enrollment of Medicaid enrollees attaining
 Medicare eligibility pursuant to federal requirements. Prospective Medicare enrollment dates derived
 from the MMA file submission process are submitted to assist them in identifying their members
 attaining Medicare eligibility. Upon notification of a Medicaid member's prospective Medicare
 eligibility date, the State also sends a letter to the member informing them of their upcoming
 Medicare enrollment and the benefits of enrolling in an aligned D-SNP.

The State is engaging in a number of quality improvement efforts relative to default enrollment. First, the State is participating in a CMS pilot along with Arizona to test the efficacy of a new CMS Prospective Duals File. The purpose of the pilot is to assess whether the new file will provide more timely information on individuals under age 65 becoming eligible for Medicare on the basis of disability to ensure there is time to effectuate the required notice provisions for default enrollment. Second, the State continuously monitors and analyzes the D-SNP Alignment report to determine whether alignment is increasing among plans that have both D-SNP and Medicaid lines of business. Third, the State has built in continuity of care provisions into the MIPPA Agreement for D-SNPs relating to members enrolled through default enrollment. These requirements include a 30-day continuity of care period for all FBDEs seamlessly enrolled (regardless of providers' network participation), extended as necessary to allow time for completion of Health Risk Assessment, network contracting, or seamless transition to network providers. Additionally, D-SNPs are required to develop a provider network that specifically targets substantial overlap of D-SNP providers with its TennCare MCO to ensure seamless access to care for FBDE members who are enrolled through default enrollment into the D-SNP plan. Finally, the State requires, as part of its regular Default Enrollment Report from D-SNPs, information on continuity of care for Primary Care Providers and certain Specialists for members enrolled through default enrollment. The list of Specialists was developed through consultation with medical officers from the respective plans to include types of specialists where continuity would be of high concern. These Specialist types are: Cardiologists, Gastro-Intestinal Physicians, Pulmonologists, Endocrinologists, Nephrologists, Oncologists/Radiation, Infectious Disease, Rheumatologists, and Wound Care Specialists. Finally, TennCare is also participating in a study conducted by Vanderbilt University Medical Center with funding from ASPE to evaluate how participation in aligned arrangements impacted utilization of services across both the Medicaid

and Medicare programs.

 Coordination of Benefits: TennCare exchanges full Medicaid enrollment files with all D-SNPs to ensure they are aware of the member's Medicaid MCO assignment. Medicare enrollment data is also provided to Medicaid MCOs for the same purposes. MIPPA agreements specify strengthened coordination requirements for D-SNPs, including 1)Integrating the Medicare Health Risk Assessment and Plan of Care with the Medicaid Comprehensive Assessment and Person-Centered Support Plan for Medicaid recipients in the ECF CHOICES or CHOICES program; (2) Discharge planning, including education for caregivers upon discharge and medication reconciliation; (3)Care transitions; and (4) Use of long-term services and supports, including requirements for D-SNPs to identify candidates appropriate for Medicaid LTSS programs and make timely referrals to the appropriate MCO. Medicare data, including D-SNP encounter data required by the Medicaid Agency, is also provided to the MCOs for care coordination purposes. Additionally, D-SNPs are required to exchange daily inpatient admission and discharge reports, including observation stays, to help facilitate timely discharge planning. Finally, the MIPPA agreement requires the submission of a Quarterly Dual Coordination Report, a Quarterly Default Enrollment Report (for aligned D-SNPs), a Quarterly D-SNP Appeals and Grievances Report, and a clinical audit of a sample of individuals with multiple re-admissions during a quarterly period conducted by TennCare LTSS staff. The audit samples members identified in the Quarterly Dual Coordination Report having multiple readmissions during a quarter to determine whether adequate coordination occurred to reduce preventable readmissions.

Prescription for Success

In 2014, TennCare partnered with the Tennessee Department of Mental Health and Substance Abuse Services, in conjunction with the U.S. Drug Enforcement Administration, the Tennessee Bureau of Investigation, and the State Departments of Health, Safety and Homeland Security, Corrections, and Children's Services to develop a report entitled Prescription for Success: Statewide Strategies to Prevent and Treat the Prescription Drug Abuse Epidemic in Tennessee. This report outlines a comprehensive, multifaceted plan to combat prescription drug abuse in Tennessee and includes information on each partner's current strategies in addition to the partnership's future collaborative goals. TennCare's current strategies include:

- **Covered Treatment Services** TennCare covers a comprehensive continuum of substance abuse services for its beneficiaries, including outpatient, inpatient, and residential treatment/detoxification and medication-assisted treatment.
- **Formulary Regulations** The TennCare Formulary has regulations in place (i.e., five prescription limit per month, policy for tamper-resistant prescriptions, and formulation strategy on coverage of products containing buprenorphine) to prevent doctor shopping and prescription abuse.
- Pharmacy "Lock-In" Program TennCare possesses the authority to restrict or "lock-in" TennCare enrollees to a limited and specified number of pharmacy providers if it is determined that the enrollee has abused TennCare's Pharmacy Program. There are currently 3,326 active beneficiaries locked into a pharmacy and 951 ineligible persons still subject to the Lock-In (should they regain eligibility) due to being arrested or convicted of TennCare Fraud, Drug Sales or TennCare Doctor Shopping.
- **Prescriber Identification** TennCare has developed a unique and innovative algorithm to identify

prescribers who are potentially prescribing opioids and other controlled substances in a way that is very inconsistent with their peers. Identified providers are manually evaluated by TennCare's pharmacy staff, and appropriate interventions (e.g., targeted education, blocking of prescriptions by the TennCare Drug Utilization Review Board, etc.) are employed based on the results of the manual evaluation.

Opioid Utilization

The TennCare Pharmacy Advisory Committee adopted criteria to curb potential over utilization and/or misuse of psychotropic medications in enrollees diagnosed with I/DD. TennCare's pharmacy division is working closely with the Pharmacy Benefits Manager to address over prescribing and misuse of opioids by adopting portions of the Centers for Disease Control's opioid prescribing guidelines.

Voluntary Reversible Long Acting Contraceptives (VRLAC)

The TennCare Pharmacy Division implemented an outpatient clinic or medical practice VRLAC pilot project on August 1, 2016 with Bayer Pharmaceuticals and EnTrusRx (Fred's) Specialty Pharmacy. The project allows physicians to obtain VRLACs (IUD – intrauterine contraceptive devices) on a consignment basis to insert at a scheduled appointment thus avoiding a follow-up visit by the enrollee. By allowing same day access to VRLACs, the goal is to readily accommodate TennCare enrollees who desire long-acting contraceptives to prevent unintended or closely spaced pregnancies. Additionally, the pilot project could potentially reduce Neonatal Abstinence Syndrome (NAS) births, abortions, and unused IUD prescriptions because an enrollee was unable to return for a VRLAC placement office visit. The initial pilot included twenty-five (25) medical practices in the first month. At the one (1) year mark, thirty-seven (37) outpatient clinics and medical practices, representing seventy-nine (79) practitioners, are participating in the pilot project and a third IUD product was introduced. The ultimate goal of the project is to offer VRLAC products on a consignment basis to all interested practitioners state-wide.

Additionally, in Q4 of 2017, with full support from TennCare, each MCO launched an initiative to allow for increased access to post-partum VRLACs including both IUDs and implants. Each MCO now allows hospital billing for the VRLAC device and practitioner professional insertion fee billing to be added to the standard Diagnosis Related Group (DRG) bundled fee for labor and delivery.

CMS Requirement: Include a description of any required national performance measures and levels identified and developed by CMS in consultation with states and other stakeholders. (42 CFR § 438.204(c))

At this time, CMS has not identified any required national performance measures.

CMS Requirement: Indicate whether the state plans to voluntarily collect any of the CMS core performance measures for children and adults in Medicaid/CHIP. If so, identify state targets/goals for any of the core measures selected by the state for voluntary reporting.

Performance goals are based on improvement to or maintenance of the following national benchmarks: HEDIS 25th, 50th, and 75th percentiles, and CAHPS Quality Compass national benchmarks.

Child Health Quality Measures

	2016	2018	2019
Measure Name	Baseline	Update	Goal
Timeliness of Prenatal Care	76.34%	76.94%	85.19%
Childhood Immunization Status			
DTaP/DT	76.91%	75.28%	79.52%
IPV	91.23%	75.28%	94.70%
MMR	88.46%	87.78%	90.93%
НіВ	88.77%	87.90%	91.00%
Hepatitis B	92.14%	91.78%	93.67%
VZV	88.52%	87.57%	91.17%
Pneumococcal Conjugate	79.20%	77.49%	79.88%
Hepatitis A	87.18%	86.84%	89.29%
Rotavirus	69.62%	70.95%	69.91%
Influenza	42.86%	42.54%	51.34%
Combination 2	74.27%	73.13%	75.47%
Combination 3	71.88%	70.55%	76.50%
Combination 4	70.27%	70.24%	73.24%
Combination 5	57.87%	59.11%	58.36%
Combination 6	37.28%	37.63%	43.65%
Combination 7	57.32%	58.91%	62.04%
Combination 8	37.02%	37.54%	42.23%
Combination 9	31.78%	33.04%	36.68%
Combination 10	31.64%	32.94%	35.88%
Adolescent Immunization Status			
Meningococcal	67.84%	71.28%	75.69%
Tdap/Td	81.80%	84.08%	86.26%
Combination 1	67.13%	70.63%	73.15%
Weight Assessment and Counseling for Nutritional and Physical Activity for Children/Adolescents			cents
BMI Percentile (3 - 11 years)	71.33%	78.27%	77.48%
BMI Percentile (12 - 17 years)	65.74%	74.90%	67.47%
Counseling for Nutrition (3 - 11 years)	62.76%	69.94%	63.00%
Counseling for Nutrition (12 - 17 years)	54.98%	63.17%	58.33%
Counseling for Physical Activity (3 - 11 years)	53.08%	60.97%	53.36%
Counseling for Physical Activity (12 - 17 years)	54.47%	61.89%	56.34%
Chlamydia Screening	51.19%	53.41%	57.64%

Well-Child Visits in the First 15 Months of Life: Six or More Visits	57.63%	66.86%	59.76%
Well-Child Visits in the 3rd, 4th, 5th, and 6th Years of Life	68.01%	72.61%	72.02%
Adolescent Well-Care Visits	42.34%	53.14%	49.15%
Child and Adolescent Access to Primary Care Practitioners			
12-24 months	91.77%	95.44%	96.28%
25 months – 6 years	85.15%	86.73%	88.46%
7 – 11 years	91.15%	91.21%	91.42%
12 – 19 years	87.78%	88.07%	90.06%
Follow-up Care for Children Prescribed Attention Deficit Hyperactiv	vity Disorder	(ADHD) Med	ication
Initiation Phase	49.26%	45.98%	49.07%
Continuation and Follow-Up Phase	63.14%	57.89%	58.36%
Follow-Up After Hospitalization for Mental Illness			
7 day follow- up	55.95%	35.05%	56.78%
30 day follow-up	70.63%	57.24%	75.28%
Medication Management for People with Asthma – 75%			
Ages 5-11	26.87%	26.88%	32.80%
Ages 12-18	26.63%	29.57%	28.99%
Consumer Assessment of Health Plans – Child Medicaid Survey			
Getting Needed Care (Always + Usually)	86.60%	87.85%	88.70%
Getting Care Quickly (Always + Usually)	91.58%	91.74%	93.28%
How Well Doctors Communicate (Always + Usually)	93.79%	94.47%	95.26%
Customer Service (Always + Usually)	89.23%	90.01%	91.13%
Shared Decision Making (Yes)	80.49%	80.09%	82.94%
Rating of All Health Care (9+10)	70.94%	71.47%	73.75%
Rating of Personal Doctor (9+10)	76.89%	77.96%	79.50%
Rating of Specialist Seen Most Often (9+10)	75.96%	74.98%	78.60%
Rating of Health Plan (9+10)	73.62%	76.85%	76.35%
Consumer Assessment of Health Plans – Children With Chronic Cor	nditions		
Getting Needed Care (Always + Usually)	87.93%	90.10%	89.93%
Getting Care Quickly (Always + Usually)	93.57%	94.83%	95.07%
How Well Doctors Communicate (Always + Usually)	94.22%	94.62%	95.64%
Customer Service (Always + Usually)	89.79%	89.35%	91.65%
Shared Decision Marking (Yes)	85.83%	84.00%	87.98%
Rating of All Health Care (9+10)	69.52%	69.70%	72.37%
Rating of Personal Doctor (9+10)	75.45%	75.75%	78.11%
Rating of Specialist Seen Most Often (9+10)	72.87%	76.35%	75.62%
Rating of Health Plan (9+10)	69.18%	73.84%	72.04%
Access to Specialized Services (Always + Usually)	80.20%	77.81%	82.66%
FCC-Doctor or Nurse Who Knows Child (Yes)	90.95%	91.25%	92.71%
Coordination of Care (Yes)	77.58%	82.23%	80.16%
FCC – Getting Needed Information (Always + Usually)	91.11%	91.58%	92.85%
Access to Prescription Medicines (Always + Usually)	92.63%	94.05%	94.23%

Adult Quality Measures:

	2016	2018	2019
Measure Name	Baseline	Update	Goal
Adult BMI Assessment	82.46%	90.94%	83.45%
Breast Cancer Screening	54.47%	53.81%	58.34%
Cervical Cancer Screening	55.60%	62.15%	61.05%
Chlamydia Screening in Women Ages 21-24	54.61%	57.70%	61.21%
Follow-Up After Hospitalization for Mental Illness			
7 Day Follow-Up	55.95%	35.05%	56.78%
30 Day Follow-Up	70.63%	57.24%	75.28%
Controlling High Blood Pressure	55.10%	57.18%	57.53%
Comprehensive Diabetes Care: Hemoglobin A1c Testing	82.59%	85.39%	86.20%
Comprehensive Diabetes Care: HbA1c Poor Control (>9.0%)	43.23%	37.12%	42.22%
Initiation and Engagement of Alcohol and Other Drug Dependen	ce Treatment		
Initiation of AOD Treatment	33.36%	41.82%	37.61%
Engagement of AOD Treatment	8.70%	13.42%	9.83%
Prenatal and Postpartum Care: Postpartum Care Rate	-	ľ	
Timeliness of Prenatal Care	76.34%	79.21%	85.19%
Postpartum Care	55.57%	60.31%	62.77%
Antidepressant Medication Management	-	ľ	
Effective Acute Phase Treatment	47.75%	47.07%	50.51%
Effective Continuation Phase Treatment	32.19%	30.60%	34.02%
Flu Vaccinations for Adults Ages 18-64	36.92%	41.75%	39.04%
Annual Monitoring of Patients on Persistent Medications			
Ace Inhibitors or ARBs	90.46%	91.31%	92.01%
Diuretics	90.92%	91.87%	91.78%
Medical Assistance with Smoking and Tobacco Use Cessation			
Advising Smokers and Tobacco Users to Quit	77.05%	78.72%	79.41%
Discussing Cessation Medications	43.01%	45.14%	46.70%
Discussing Cessation Strategies	38.28%	40.82%	42.50%
% Current Smokers	37.28%	36.73%	39.60%
Consumer Assessment of Health Plans Survey – Adult			
Getting Needed care (Always + Usually)	82.45%	83.90%	84.80%
Getting Care Quickly (Always + Usually)	82.14%	83.01%	84.50%
How Well Doctors Communicate (Always + Usually)	90.13%	91.22%	91.96%
Customer Service (Always + Usually)	88.88%	89.47%	87.11%
Shared Decision Making (Yes)	77.06%	78.48%	79.66%
Rating of All Health (9+10)	52.70%	55.20%	55.81%
Rating of Personal Doctor (9+10)	64.24%	67.03%	67.22%
Rating of Specialist Seen Most Often (9+10)	67.25%	67.91%	70.16%
Rating of Health Plan (9 + 10)	58.71%	62.52%	61.77%

Monitoring and Compliance

CMS Requirement: Detail procedures that account for the regular monitoring and evaluation of MCO and PIHP compliance with the standards of subpart D (access, structure and operations, and measurement and improvement standards). Some examples of mechanisms that may be used for monitoring include, but are not limited to: Member or provider surveys; HEDIS results; Report cards or profiles; Required MCO/PIHP reporting of performance measures; Required MCO/PIHP reporting on performance improvement projects; Grievance/Appeal logs, etc. (CFR § 438.204(b)(3))

NCQA Accreditation

Each MCO must obtain and maintain NCQA accreditation, and failure to obtain and/or maintain accreditation is considered to be a breach of the Contractor Risk Agreement (CRA) and will result in termination of the Agreement. Achievement of provisional accreditation status requires a Corrective Action Plan within 30 days of receipt of notification from NCQA and may result in termination of the Agreement. Each MCO is required to submit every accreditation report immediately upon receipt of the written report from NCQA, at which point it is reviewed by staff to determine areas of deficiency. If the reviewer deems necessary, a Corrective Action Plan may be required.

LTSS Distinction

Effective January 1, 2019. MCOs are required to achieve LTSS Distinction as part of their NCQA Accreditation process. NCQA's LTSS Distinction designates that an MCO meets certain evidence-based standards in the coordination of LTSS in areas such as conducting comprehensive assessments, managing care transitions, performing person-centered assessments and planning and managing critical incidents. Two of TennCare's MCOs—Blue Care and Amerigroup—were the first in the country to achieve this distinction; United HealthCare completed the process and was awarded the distinction in 2019.

Quarterly and Annual Reports from Managed Care Contractors

All MCCs are required to submit a variety of reports to TennCare throughout the year. When received through a secure tracking system, each report is reviewed by staff and a Corrective Action Plan is required for any report deemed deficient. Liquidated damages may be applied for deficient reports. Information from the reports is used by program staff to help monitor compliance with program requirements. Examples of reports include Population Health, EPSDT Outreach, Behavioral Health, Nursing Facility Diversion Activities, CHOICES Care Coordination, CHOICES and Employment and Community First CHOICES Member Complaints, and Provider Satisfaction.

HEDIS results

Annually each MCO is required to submit all HEDIS measures designated by NCQA as relevant to Medicaid, with an exception for dental measures. The results must be reported separately for each Grand Region in which the MCO operates. The MCO must contract with an NCQA certified HEDIS auditor to validate the processes in accordance with NCQA requirement. HEDIS data is then submitted to both TennCare and the EQRO, which provides analyses of the data as well as a written comparative report.

Beginning in 2019, each MCO must also report the HEDIS 2019 Technical Specifications for LTSS Measures, including (1) Long term Services and Supports Comprehensive Assessment and Update; (2) Long Term Services and Supports Comprehensive Care Plan and Update; (3) Long Term Services and Supports Shared Care Plan

with Primary Care Provider; and (4) Long Term Services and Supports Re-Assessment/Care Plan Update After Inpatient Discharge. MCOs are encouraged to participate in the NCQA learning collaborative opportunity in order to receive support in reporting the new HEDIS 2019 Technical Specifications for LTSS Measures.

Performance Improvement Projects (PIPs)

All MCOs are required to submit at least two clinical and three non-clinical PIPs annually, as well as a PIP in the area of EPSDT. The two clinical PIPs must include one in the area of behavioral health that is relevant to one of the Population Health programs for bipolar disorder, major depression, or schizophrenia, and one in the area of either child health or perinatal (prenatal/postpartum) health. One of the three non-clinical PIPs must be in the area of long-term services and supports. All PIPs must be in accordance with CMS Protocols for Performance Improvement Projects. After three years, a decision is made jointly between the MCO and TennCare on the continuation of the PIP.

Annual Quality Survey

The EQRO is contractually required to conduct an Annual Quality Survey of each MCC to assure compliance with contractual requirements. As part of the preparation for the survey, the EQRO, in conjunction with TennCare, reviews all contractual standards for changes that have occurred during the previous year and develops the criteria for review. EQRO staff conducts the survey and provides a detailed written report of findings for each MCO. If an MCO scores less than 100% on any element, a Corrective Action Plan must be submitted within two weeks of receipt of the findings. Both the EQRO and TennCare staff review the Corrective Action Plans to ensure the MCCs take appropriate action. Follow-up on the plans is conducted by the TennCare Division of Quality Improvement.

Site visits/collaborative work groups

Both the Division of Quality Improvement and the Behavioral Health Operations Unit conduct periodic site visits to learn about and monitor various aspects of MCC activities. On a semi-annual basis, or more frequently if needed, TennCare staff meet with each MCO to receive updates on different initiatives and special projects. The Division of Quality Improvement meets with the Quality Directors on a monthly basis to discuss issues, projects, etc. and participates on multiple workgroups facilitated by the Tennessee Department of Health. Other workgroups that TennCare Behavioral Health staff participates in include TDMHSAS Planning and Policy Council, State Epidemiological Outcomes Workgroup, Tennessee Interagency Council on Homelessness, Tennessee Suicide Prevention Network (TSPN), Children's Cabinet state-wide, multi-agency Collaboration Pilot, Department of Children's Services/TennCare Select Coordination of Care Meeting, and Tennessee Association of Mental Health (TAMHO) Finance and Administration meetings.

Audits/Medical Record Reviews

Either annually or semi-annually the following Medical Record Reviews (MRRs) are conducted by the EQRO, the Division of Quality Improvement or the Division of Long-Term Services and Supports:

- A sample of provider records is reviewed to determine compliance with Abortion, Sterilization, and Hysterectomy (ASH) federal regulations.
- An annual New Member Record Review (NMRR) is conducted by LTSS for both the CHOICES (Groups 2 and 3 only) and Employment and Community First CHOICES programs. The NMRR reviews compliance with CRA requirements related to specific elements for newly enrolled members.

• An annual Existing Member Record Review (MRR) is conducted by LTSS for both the CHOICES (Groups 2 and 3 only) and Employment and Community First CHOICES programs. The MRR reviews compliance with CRA requirements related to specific elements for members who have been actively and continuously enrolled in either program for at least one year.

Provider Validation Surveys

TennCare's EQRO is required to conduct a quarterly provider data validation (PDV) survey. The purpose of this activity is to determine the accuracy of the provider data files submitted by the TennCare MCCs and to use the results as a proxy to determine the extent to which providers are available and accessible to TennCare members. Liquidated damages are recommended each quarter if data for more than 10% of providers is incorrect for each data element.

Provider Satisfaction Surveys

Each MCO is required to submit an annual Provider Satisfaction Survey Report that encompasses physical, behavioral health and LTSS. The report must summarize the provider survey methods and findings and must provide an analysis of opportunities for improvement. An additional CHOICES and Employment and Community First CHOICES survey of providers is also required. This report must address results for CHOICES and employment and Community First CHOICES long term services and supports providers. It also must include a summary of survey methods and findings as well as an analysis of opportunities for improvement.

Customer Satisfaction Surveys

Annually each MCO must conduct a CAHPS survey utilizing a vendor that is certified by NCQA. The surveys conducted are the CAHPS Adult Survey, the CAHPS Child Survey, and the CAHPS Children with Chronic Conditions Survey. The data is then submitted to both TennCare and the EQRO, which provides analyses of the data as well as a written report.

TennCare contracts with The University of Tennessee Boyd Center for Business and Economic Research to conduct an annual survey of 5,000 Tennesseans to gather information on their insurance status, how they engage in the health care process and satisfaction with TennCare. The design for the survey is a "household sample," and the interview is conducted with the head of the household. The report, The Impact of TennCare: A Survey of Recipients allows comparison between responses from all households and households receiving TennCare.

In 2015, TennCare began contracting with NASUAD to participate in the National Core Indicators – Aging and Disability (NCI-AD) consumer satisfaction survey for older adults and adults with disabilities. TennCare contracts with the nine Area Agencies on Aging and Disability to conduct the face-to-face interviews that inform the NCI-AD results. Human Services Research Institute completes the data analysis as a component of the contract with NASUAD. This NCI-AD survey measures CHOICES members' satisfaction with services, their ability to access services, their understanding of their rights, and their ability to live the life they intend with the necessary supports in place to help them achieve their desired health and psycho-social outcomes. TennCare oversamples in order to be able to compare performance between MCOs and shares the results with its MCOs, with results separated by MCO and overall, to inform MCO quality improvement strategies. TennCare includes all CHOICES groups in the sample to evaluate experiences across setting. In 2019, we will include those being served through the PACE program and Dual Eligible Special Needs Plans (D-SNPs).

Currently, TennCare requires the MCOs to present on negative and positive trends, and to create action plans for improvement, the efficacy of which are evaluated the following year when new NCI-AD results are received.

For Employment and Community First CHOICES, TennCare plans to utilize the original NCI survey (developed for persons with I/DD) to assess the quality of life of each person with I/DD enrolled in ECF CHOICES. Implementation of this survey in ECF CHOICES was delayed because NASDDDS (the National Association of State Directors of Developmental Disabilities Services) had been unwilling to contract with TennCare (a State Medicaid Agency) to allow participation in the NCI. This issue was resolved in 2019 by working with the State Department of Intellectual and Developmental Disabilities to perform the survey under their agreement with NASDDDS. The annual survey process is expected to commence in 2019. Once fully implemented (with oversampling to compare health plan performance), as with the NCI-AD, MCOs will be required to present on negative and positive trends, and to create action plans for improvement, the efficacy of which will be evaluated the following year when new NCI results are received.

As a component of the QuILTSS Value-Based Payment initiative with nursing facilities, an annual satisfaction and culture change/quality of life survey will be conducted for residents, families, and staff. Scores are used to help to inform nursing facility payments based on person-centered aspects of care, including choice, satisfaction, and quality of life.

Prior approval of all member materials

The Division of Quality Improvement, in conjunction with Managed Care Operations staff and Member Communications, reviews all member materials that have clinical information included. Staff reviews information for clinical accuracy, culturally appropriate information, and appropriateness of clinical references. LTSS staff in conjunction with MCO staff reviews all member materials related to the CHOICES and the Employment and Community First CHOICES program as well as all materials submitted by the D-SNPs. All member materials must be approved by TennCare before distribution can occur. Through a variety of feedback platforms, including advisory boards and surveys, TennCare LTSS continuously seeks opportunities to improve materials for LTSS programs given the complexity of the programs and potential vulnerabilities of those served. In addition, the newly implemented Beneficiary Support System (BSS) will provide insight into additional education topics or needed modifications to member materials to improve clarity and understanding of benefits and services for those served in LTSS programs.

Tennessee Department of Commerce and Insurance

The TDCI TennCare Quality Oversight Division is considered to be a Health Oversight Authority under the guidelines of the Health Insurance Portability and Accountability Act. As such the release of protected health information without authorization is permitted under 45 CFR § 164.512 for the purposes of regulation. The TennCare Oversight Division is required to:

- Act upon licensure applications;
- Examine HMOs at least once every five years (examinations are currently conducted once every two years);
- Review and analyze quarterly and annual financial reports filed by the TennCare HMOs;

- Process eligible requests for independent review of denied TennCare provider claims;
- Review and either approve or disapprove material modifications to organization documents, including but not limited to, provider agreements, subcontracts, evidences of coverage, marketing materials, and any other item that would materially change the operations of the HMO;
- Administer and enforce the TennCare Prompt Pay Act found at TCA § 56-32-126; and
- Provide support services to the Selection Panel for TennCare Reviewers, pursuant to the TennCare Prompt Pay Act.

Policies and Procedures

Policies and Procedures are developed by the MCOs and are reviewed by TennCare staff upon readiness review for new contracts or programs and as needed throughout the life of their contracts.

LTSS Quality Monitoring

TennCare's LTSS Division has an established quality monitoring system, including reports and audits; to monitor the quality and appropriateness of care delivered to members in the CHOICES and Employment and Community First CHOICES programs. The quality monitoring system aligns with the quality components of the Medicaid Managed Care Rule specified in 42 C.F.R. § 438.330. Specifically, TennCare's LTSS Division monitors MCO performance through: (1) assessing care between settings; (2) comparing services and supports with those in the member's plan; (3) incorporating MCOs into efforts to prevent, detect, and remediate critical incidents; and (4) assessing member quality of life, rebalancing, and community integration activities. The following sections detail reports and audits TennCare's LTSS Division employs to help monitor these four quality components.

Assessing Care between Settings

LTSS monitors member care between settings – meaning members transitioning from institutional to community settings, transitioning to specific types of community-based residential alternatives regardless of whether the member is coming from an institutional or community setting, or transitioning from the community to an institutional setting –through a variety of reports and audits. This section walks through methods related to assessing care between settings and how TennCare LTSS uses this information to address quality concerns with care transitions and improve care transition outcomes.

Transitioning from an Institutional Setting to the Community

TennCare LTSS maintains multiple reports and tracking systems to monitor quality outcomes for individuals transitioning from an institutional setting to the community for the CHOICES and ECF CHOICES programs.

For CHOICES, TennCare LTSS receives the **Nursing Facility to Community Transition Report**, which tracks CHOICES members who transition from a nursing facility to the community, and also tracks members who could potentially move from a nursing facility to a community setting. For ECF CHOICES, TennCare LTSS receives the **Nursing Facility and Intermediate Care Facility for Individuals with Intellectual Disabilities (ICF/IID) to Community Transition Report**, which tracks the members who transition from a nursing facility or from an ICF/IID to the community. This report also tracks members who could potentially be moved from one of these institutions to a community setting. Upon receipt of these reports, TennCare LTSS staff review transitions or potential transitions identified during the reporting period including the settings to which care has transitioned, community tenure and readmissions, and use the reports to help identify potential barriers or delays to successful transition, and actions that may be taken by the MCOs or by TennCare to improve transitions of care from the institution to the community.

For Both CHOICES and ECF CHOICES, TennCare LTSS receives **the Housing Profile Assessment Report**, which includes the housing needs of members waiting to transition from an institutional setting or members who are post-transition from an institutional setting and includes wait times, transition barriers, monthly income, housing options, and locations chosen. Additionally, this report includes members receiving housing supplements, and members participating in the State's (MFP) Non-Profit Affordable Housing Development Grant Initiative.

Finally, for ECF CHOICES, each MCO reports data on their members in the subacute or IDD population who are in Regional Mental Health Institutes and are appropriate for community transition on the **Regional Mental Health Institute to Community Transition Grid** so that consistent data points can be collected in terms of the number of individuals who are discharged, the type of LTSS or Behavioral health program utilized, any readmissions, and the summary information for the transition process for a particular individual. TennCare works closely with MCOs and with the RMHIs to identify potential barriers and opportunities for improvements with transitional rates of reimbursement for Community Living Supports, and an amendment to the TennCare demonstration to implement a new benefit group entitled, "Comprehensive Behavioral Supports for Employment and Community Living" and a new service entitled "Intensive Behavioral Community Transition and Stabilization Services" targeted to helping adults with intellectual and developmental disabilities who have co-occurring psychiatric conditions or extremely challenging behavior support needs transition safely out of highly structured and supervised environments and achieve and maintain stable, integrated lives in their communities.

Importantly, the approved amendment also includes a second benefit group entitled, "Intensive Behavioral Family Supports" and a new benefit entitled, "Intensive Behavioral Family-Centered Treatment, Stabilization and Support" for individuals under age 21 who live at home with their families and who have I/DD and severe co-occurring behavioral health or psychiatric conditions that place the child or others at imminent and significant risk of serious physical harm, and threaten the sustainability of the family living arrangement. These children are at imminent and significant risk of placement outside the home (for example, in state custody, hospitalization, in a residential treatment facility, or incarceration). Benefits in these groups are designed to increase the capacity of family caregivers and lessen the risk for placement outside the home, and the cost of care and life disruptions associated with crisis events and out-of-home placement (e.g., emergency department visits, hospitalization, residential treatment facility, State custody).

With the implementation in 2019 of these new benefit groups, we will operationalize additional quality monitoring and measurement processes to evaluate individual and family experience and outcomes, as well as provider, health plan, and program performance. Each MCO will report data including member enrollment and service initiation, service utilization, provider information, provider staffing, support coordination, crisis events, outcomes, transitions, and group re-entry on members enrolled in these new groups. The reporting will also collect and track data on program goals (employment, independence, community integration) targeted to people with complex behavior support challenges.

Beginning in June 2019, all three MCOs will begin using a new reporting format for the Behavioral Health Crisis Prevention, Intervention and Stabilization Services ("Systems of Support") which is the Behavioral health service/model for individuals with I/DD not served in these groups who experience challenging behaviors. As with the new ECF Group 7, the goal is to help support paid and/or family caregivers (including HCBS providers) in order to support and sustain integrated community living and prevent institutional placement for children and adults with I/DD and co-occurring behavior support needs. The data collection tool for SoS non-claims based measures has been finalized and reporting processes have commenced. This reporting will be used in the future, along with claims-based measures, to establish additional value-based rate components for the service based on performance benchmarks.

Transitioning to Community Living Supports or Community Living Supports-Family Model Benefits

The State maintains two community-based residential alternative benefits called Community Living Supports (CLS) and Community Living Supports-Family Model (CLS-FM). CLS allows up to 4 older adults and adults with disabilities to receive residential services that encompass a continuum of support options that supports each resident's independence and full integration into the community, ensures each resident's choice and rights. CLS-FM is similar but operates through an adult foster care model. Both of these settings predominantly house individuals who have transitioned from an institutional setting or would otherwise be in an institutional setting. To ensure the quality of services in these residences, the State has several reports, audits, and strategic partnerships in place.

A CHOICES and ECF CHOICES CLS and CLS-FM Placement Report tracks members from each MCO who are receiving CLS and CLS-FM and contains detailed information about members who are new to CLS services.

The State contracts with the Area Agencies on Aging and Disability (AAAD) to provide Ombudsman services in CLS and CLS-FM residences. An Ombudsman meets face-to-face with each member to offer advocacy and support, provide education regarding their rights (including choice) and the identification and prevention of abuse, neglect, and/or financial exploitation, and assist members in the resolution of complaints relating to CLS or CLS-FM. Additionally, the AAAD provide TennCare with a **CHOICES and ECF CHOICES CLS and CLS-FM Ombudsman Report** and **CLS and CLS-FM Pre and Post-Transition Survey**, which track AAAD CLS Ombudsman activities to ensure they are being conducted as required by TennCare and collect member data on choice of setting and roommate selection, if applicable, member needs, preferences, and goals, person-centered planning, member rights, respect, and dignity, and safety and security, respectively. Finally, TennCare contracts with the Department of Intellectual and Developmental Disabilities to conduct a **Quality Monitoring Survey of CLS and CLS-FM Providers** to assess provider performance in several quality areas including, choice and decision-making, opportunities for integrated work, relationships and community membership, and rights, respect, and dignity.

Transitioning from the Community to an Institutional Setting

TennCare maintains reports and a related audit to monitor individuals living in the community who have shortterm institutional stays (STS). The CHOICES and ECF CHOICES Nursing Facility (NF) and Intermediate Care Facility for Individuals with Intellectual Disabilities (ICF/IID) Short-Term Stay Report provides information on members who have utilized the STS benefit. The report tracks the length of stay, the NF or ICF/IID at which the stay occurred, anticipated discharge date, and provides details if the member will stay longer than 90 days.

In addition, for CHOICES, TennCare LTSS receives a **Nursing Facility Diversion Report** that describes MCO efforts and successes at delaying or preventing nursing facility placement for members wishing to remain in the community. MCOs also identify systematic barriers so the State can continue to increase community living opportunities for members in choosing this option.

Comparing Services and Supports with Those in the Member's Plan

TennCare requires that MCOs develop a Person-Centered Support Plan (PCSP) for each CHOICES and ECF CHOICES member that reflects the member's individual needs, preferences, interests, strengths, risk areas, supports, services, health status, background, and goals. To ensure that services and supports are provided consistent with the member's PCSP TennCare employs several reports, surveys, and audits.

For ECF CHOICES, TennCare receives a **Service Initiation Report** that details services that have not been initiated and the reasons for the delays. Additionally, this report tracks services that are being received, timeliness of initiation, and services that have yet to be authorized. The MCOs participate in monthly calls with TennCare LTSS to discuss the report data and identify opportunities for improvement.

For CHOICES and ECF CHOICES, a **Late and Missed Visit Report** tracks late and missed visits for personal care, attendant care, and home-delivered meals in CHOICES, and personal assistance and supportive home care in ECF CHOICES to determine when workers are not providing services pursuant to a member's PCSP. TennCare uses these reports to identify and address potential network adequacy concerns, and to ensure that members are receiving services in accordance with the PCSP.

For CHOICES and ECF CHOICES, a **Utilization Report** tracks members who have been without long-term services for periods of longer than 30-59 days, 60-89 days, and more than 90 days. This report also details why a member has not received services and when services are expected to begin.

Finally, TennCare conducts **CHOICES and ECF CHOICES New and Existing Member Record Review Audits**, which address identification of services in the PCSP, MCO authorization of services, and timely initiation of services. Additionally, this audit addresses the referral, intake and enrollment processes, MCO response time and documentation and for ECF CHOICES, MCO performance related to completion of required processes to help members understand and explore individual integrated employment and self-employment options. The audit takes a deep dive into a sample of PCSPs to determine whether MCOs are delivering all services in each individual's PCSP.

Incorporating MCOs into Efforts to Prevent, Detect, and Remediate Critical Incidents

TennCare maintains two distinct systems for preventing, detecting, and remediating adverse occurrences to its members – the Critical Incident system in CHOICES and the Reportable Event Management system in ECF CHOICES. In CHOICES, providers investigate critical incidents and MCOs are responsible for remediation based on the findings of those investigations. In ECF CHOICES, TennCare contracts with the Department of Intellectual and Developmental Disabilities (DIDD) for investigations of abuse, neglect, and exploitation, and providers assume investigative responsibility for lesser allegations. In both systems, TennCare maintains three reports and two audits to receive notification of these occurrences and any identified trends to assist MCOs and DIDD with prevention strategies. The Audit and Compliance team within LTSS reviews the quarterly reports and audits related to critical incidents and reportable events and uses that data to identify trends and patterns, opportunities for improvement, and work with program leads to develop and implement strategies to reduce the occurrence of incidents and improve the quality of CHOICES and Employment and Community First CHOICES service provision and for assurance of health and safety of the members.

Additionally, TennCare continues its efforts to evolve the systems in both programs to ensure a personcentered approach to services, including risk identification and mitigation, i.e., dignity of choice. In 2018 and 2019, TennCare sought feedback from the stakeholder community on a draft protocol formalizing the philosophies and expectations for dignity of choice. (The stakeholders recommended we adopt "choice" rather than "risk" to better capture the opportunities afforded those served as a result of forward-thinking approaches.) In 2019 and through 2020, TennCare and the Department of Intellectual and Developmental Disabilities (DIDD) are collaborating to align the Critical Incident and Reportable Event Management systems across Medicaid LTSS programs, populations and authorities in order to better align expectations for those taking part in LTSS programs and providers and to provide a fully comprehensive perspective and approach to provider, health plan and system performance and improvement. The finalized Dignity of Choice protocol will be a cornerstone of the implementation of the aligned system.

For CHOICES, in addition to report of individual events TennCare receives a **CHOICES Critical Incident Report** that tracks all critical incidents by incident type, setting, and the provider/staff accused of being responsible for the incident. The report includes a narrative describing the MCO's analysis of critical incidents for the reporting period, including trends and patterns; opportunities for improvement; and strategies implemented by the MCO to reduce the occurrence of incidents and improve the quality of CHOICES HCBS.

Similarly, in addition to report of individual events for ECF CHOICES, TennCare receives an **ECF CHOICES Reportable Event Report** that tracks all reportable events, and reportable events determined to be critical incidents, reported by incident type and tier, setting, and the provider/staff accused of being responsible for the incident. It also includes details on the trends and findings of reportable events, opportunities for improvement, and the development and implementation of strategies and actions taken to reduce the occurrence of and prevent future events/incidents for ECF CHOICES members.

For CHOICES and ECF CHOICES, TennCare receives a **Fiscal Employer Agent Report** that tracks critical incidents, reportable events, and reportable events determined to be critical incidents that involved CHOICES, ECF CHOICES, and DIDD members who are consumer-directing or self-directing their services.

Finally, TennCare conducts three audits related to these occurrences – a **CHOICES Critical Incident Audit, ECF CHOICES Reportable Event Audit**, and **DIDD Reportable Event Audit** – to address MCO and DIDD determinations, documentation, responsiveness, and investigations of critical incidents/reportable events within specified timeframes. The audits also assess MCO and DIDD activities to identify trends and patterns and opportunities for improvement, and their progress on development and implementation of strategies to reduce the occurrence of events/incidents to improve the quality of CHOICES and ECF CHOICES services.

Assessing Member Quality of Life, Rebalancing, and Community Integration Activities

TennCare has been engaged in a statewide LTSS system transformation effort across Medicaid programs, including Section 1915(c) and 1115 waiver service delivery systems, that serve over 40,000 people in institutional and home and community based service settings, with the goal of transforming the entire LTSS system to one that is person-centered and that aligns policies, practices, and payments with system values and outcomes. TennCare, in collaboration with a statewide System Transformation Leadership Group comprised of LTSS stakeholders, has identified key drivers of systems transformation that impact the collective populations served by Tennessee's LTSS programs. The system transformation efforts take into account that transformation occurs at the person or individual level, the interpersonal level, and at the system or program level. Tennessee recognizes that the advancement made at the system level will impact a broader culture transformation where older adults and people with disabilities enjoy the rights, valued roles, and quality of life that other citizens strive to realize.

A consistent theme of these system transformation drivers is the opportunity to align program policies and practices with quality efforts that improve quality of life and satisfaction for individuals served. Key tools

leveraged by system transformation to inform strategies include National Core Indicators Survey, National Core Indicators - Aging and Disability Survey, LTSS quality monitoring tools, Individual Experience Assessment survey results, and reports and audits.

In 2018, the Statewide Transformation Leadership Group (STLG) identified key components of a personcentered delivery system, and through 2019 and 2020, TennCare will work with the STLG to identify key measures or successes related to these components. Additionally, the STLG will be tasked with identifying each stakeholder's unique contribution to a shared vision of system transformation and innovation. These deliverables are part of an ongoing initiative to better align programs elements and policies with personcentered practices, improved quality of life, and a focus on quality rather than compliance approach.

Assessing Member Quality of Life

There are two reports and three surveys that TennCare uses to assess member quality of life in CHOICES and ECF CHOICES.

For CHOICES and ECF CHOICES, TennCare receives a **Point of Service Satisfaction Report**, which provides data on member satisfaction with MCO and provider supports, entered and recorded directly by members into the electronic visit verification system. Additionally, TennCare receives a **CHOICES and ECF CHOICES Member Complaint Report**, which tracks the total number of member complaints overall and by specified categories (Quality of Care, Attitude and Service, Billing and Financial Issues, and other) and the number and percentage of complaints with/without timely notification and resolution.

In addition to the preceding reports, TennCare engages in robust survey processes to assess member quality of life. The first survey process TennCare uses specific to CHOICES members is the **National Core Indicators** – **Aging and Disability Survey.** TennCare contracts with the State's nine Area Agencies on Aging and Disability to conduct the NCI-AD survey for its CHOICES members and provides MCO-specific feedback on member quality of life to MCOs based on the results of the survey. TennCare LTSS reviews survey results with the MCOs and requires that each MCO develop and submit a plan detailing strategy for addressing opportunities for improvement identified by survey results. MCO plans also include an update on implementation of the previous year's plan. In 2019, TennCare plans to share survey results with the STLG to inform forward-direction of system transformation strategies. Beginning in 2019, the National Core Indicators Survey will be launched for individuals enrolled in Employment and Community First CHOICES, ultimately leading to comparable quality improvement efforts for the I/DD population.

The second survey, which applies to CHOICES, ECF CHOICES, and the State's three 1915(c) HCBS Waivers, is the **Individual Experience Assessment (IEA) Survey**. At each member's annual visit, a Care or Support Coordinator or Case Manager or Independent Support Coordinator, as applicable to the particular program, conducts an IEA Survey, which is a tool developed by TennCare using the HCBS Settings Rule Exploratory Questions from CMS. The survey is intended to measure each individual's level of awareness of and access to rights provided in the HCBS Settings Rule, freedom to make informed decisions, community integration, privacy requirements, and other member experience expectations. This data is entered into an electronic system that TennCare uses to aggregate and analyze data by MCO and by provider. A related report, the **CHOICES and ECF CHOICES HCBS Regulatory Report**, tracks IEA survey results collected by the MCOs. The MCOs are required to review IEA survey responses for all Medicaid recipients receiving HCBS and investigate each "No" response that indicates a rights restriction. MCOs must then investigate these responses to determine if the restriction indicated has gone through the HCBS Settings Rule modifications procedure, and the restriction is appropriately included in the member's Person-Centered Support Plan. If the restriction has not gone through the individual concerns by

working with the provider and the person supported and his or her representative, if applicable. In addition, as part of ongoing monitoring of compliance with the HCBS Settings Rule, the MCOs are required to identify trends relating to member concerns with particular providers or provider settings and report those issues to TennCare along with steps for remediation to address those concerns. TennCare's review and analysis of this data informs targeted technical assistance as well as overall ongoing systems transformation efforts.

The final survey relating to member quality of life for CHOICES and ECF CHOICES members is the **Quality Monitoring Survey.** TennCare, through its contractor the Department of Intellectual and Developmental Disabilities (DIDD), conducts Quality Monitoring Surveys of certain ECF CHOICES providers. The survey assesses providers in several quality areas including, choice and decision-making, opportunities for integrated work, relationships and community membership, and rights, respect, and dignity. TennCare will begin conducting Quality Monitoring Surveys of CHOICES CLS /CLS-FM and ECF CHOICES Groups 7 & 8 providers by 2020.

In 2019, TennCare implemented a quality of life and satisfaction survey for residents of nursing homes, family members, and nursing home staff to inform QuILTSS value-based initiatives, including prospective nursing home payments based on outcomes, satisfaction, and improved quality of life. These efforts seek to improve overall quality and experience in nursing facilities

Rebalancing

To assess rebalancing efforts in the State, TennCare maintains the CHOICES and ECF CHOICES **Baseline Data Reports**, which include clear performance measures pertaining to rebalancing LTSS expenditures that are tracked from program implementation and on an ongoing basis.

Employment and Community Integration Activities

TennCare assesses employment – meaning desire for employment, services relating to employment, and outcomes – as well as community integration activities in a number of ways.

One of those methods is the previously mentioned **Quality Monitoring Survey**. This survey contains a portion that assesses whether and to what extent the provider ensures the services being delivered encourage and support members to pursue and work in integrated individualized employment or self-employment making at least minimum wage. Additionally, another portion of the survey assesses whether and to what extent the provider ensures the individuals they support have opportunities for developing and maintaining meaningful relationships with others who do not have disabilities, who are not also receiving HCBS, and who are not paid to provide supports. This includes ensuring individuals have opportunities to be valued members of their communities and to fill valued social roles in their communities. Finally, the survey measures whether and to what extent the provider's service delivery model promotes the development and maintenance of natural supports that can enable individuals to be less dependent on paid services and supports.

For ECF CHOICES, TennCare receives an **Employment Report** that tracks the number of ECF CHOICES members who are actively engaged in integrated, competitive employment, as well as member wages and job types. The report also identifies members who have completed the Employment Informed Choice process. Additionally, the report was revised in 2018 to capture the following information for members who are not currently engaged in competitive, integrated, employment: members entering ECF CHOICES through an employment priority group, members with an employment goal in their PCSP, and members with at least one pre-employment service authorization.

TennCare LTSS uses this data to monitor the quality of the MCO person-centered planning process and appropriate implementation of the ECF CHOICES program. TennCare LTSS staff discuss this data with MCO Employment Specialists during regular meetings.

For CHOICES and ECF CHOICES, each member's Care or Support Coordinator will conduct an **Individual Employment Data Survey** at routine intervals. The survey measures the number of TennCare members currently working in competitive, integrated employment, and the number of members who are not currently working who have an interest in working or volunteering. The survey is also used as a care and support coordination tool for discussing employment during the person-centered planning process. This data is entered into an electronic system that TennCare can use to aggregate and analyze data by MCO and by provider.

Finally, TennCare conducts a review of the **Employment Informed Choice Process** during the **New Member Record Review.** This portion of the audit addresses MCO performance related to completion of required processes to help members understand and explore individual integrated employment and self-employment options. Compliance with this standard is also monitored through the quarterly MCO submission of the Employment and Community First CHOICES Employment Report specified above.

Dental Benefits Manager (DBM) Reports and Other Deliverables

The DBM is responsible for submitting a variety of monthly, quarterly, and annual reports and other deliverables through Team Track, TennCare's secure tracking system. These reports are reviewed by the appropriate business owner at TennCare and a Corrective Action Plan is issued for reports or other deliverables deemed deficient. Liquidated damages may be applied for deficiencies. Examples of DBM reports included in the current DBM contract include but are not limited to Fraud and Abuse activities, QMP Committee Meeting minutes, Outreach Activities, Case Referral and Corrective Action Assistance, Enrollee Cost Sharing, Quarterly Non-discrimination Compliance, Annual Member Satisfaction Surveys, Annual Provider Satisfaction Surveys, Annual Outreach Plan, and Annual QMP Report.

- The DBM is required to submit two PIPs related to children's clinical dental care or administrative process annually. After three years, a decision will be made jointly between the DBM and TennCare on the continuation of the PIP.
- Qsource conducts an Annual Quality Survey of the DBM to assure compliance with contractual requirements. A detailed written report of findings is provided by the EQRO. If the DBM scores less than 100% on any element, a Corrective Action Plan must be submitted and is reviewed by both Qsource and TennCare to assure the DBM takes appropriate action.
- The DBM is required to conduct both a Customer Satisfaction Survey and a Provider Satisfaction Survey and report on the findings annually.
- The DBM is responsible for maintaining and managing an adequate statewide dental provider network, processing and paying claims, managing program data, conducting utilization management and utilization review, and detecting fraud and abuse, as well as meeting utilization benchmarks for annual dental screening percentages, annual dental participation ratios, or outreach efforts calculated to ensure participation of all children who have not received screenings.

Patient Centered Dental Home

DentaQuest, TennCare's contracted Dental Benefits Manager (DBM), has established a patient-centered dental home (PCDH) for all TennCare members. A PCDH is defined as a place where a child's oral health care is delivered in a comprehensive, continuously accessible, coordinated and family centered way by a dentist participating in the TennCare program. TennCare members can either choose their dental home dentist or be assigned a dentist. Individual primary care dentists must be able to access their roster of dental home assignments through their provider web portal established by the DBM. One of the primary reasons for establishing a PCDH is to ensure that all enrollees truly have access to a participating primary care dentist who is identified through member assignment. Provider acceptance and engagement of member assignments is essential to the success of the program for TennCare beneficiaries. Key to evaluating success is the development of reports that track patient engagement, quality of care and provider performance. The Provider Performance Report (PPR) is an individual confidential report card sent to participating primary care dentists on a quarterly basis. The PPR is a provider educational tool to afford providers in the network the opportunity to see how their practice compares with their peers and the overall network average in cost, access, and preventive care. Confidential feedback has been shared with providers through the PPR with the goal of encouraging those performing under the network benchmark or mean to modify their practice pattern to meet or exceed network benchmarks. It has further encouraged movement of the needle in a positive direction on quality and cost. Additional member assignments to a dental home will be based upon the PPR as well as other provider utilization reports. Going forward, members will be assigned or reassigned to participating dentists providing high quality care (grounded in performance metrics from data, Dental Home scoring, and PPR) that are accessible (e.g. close to home) and promote the provision of preventive care, including sealants and fluoride treatments and utilize innovative treatments like Silver Diamine Fluoride to arrest dental caries. This will ensure that TennCare members have access to dental home providers demonstrating a commitment to providing the highest quality care. The dental home model is key component of TennCare's overall vision to transform the TennCare dental program from a surgical/dental restorative program to a more balanced program that emphasizes prevention and control of oral diseases through minimally-invasive treatment resulting in improved oral health and quality of life for members.

External Quality Review

CMS Requirement: Include a description of the state's arrangements for an annual, external, independent quality review of the quality, access, and timeliness of the services covered under each MCO and PIHP contract. Identify what entity will perform the EQR and for what period of time. (42 CFR § 438.204(d))

Tennessee contracts with Qsource to provide External Quality Review (EQR) activities. The services to be provided under this contract include multiple tasks and deliverables that are consistent with applicable federal EQR regulations and protocols for Medicaid Managed Care Organizations and state-specific requirements related to federal court orders. This contract allows the State to be compliant with Federal EQR regulations and to measure MCC-specific compliance with the TennCare Section 1115 Waiver.

The Annual Quality Survey must include, but not be limited to, review of enrollee rights and protections, quality assessment and performance improvement, structure and operation standards, measurement and improvement standards, and compliance with the appeal process. The survey process includes document review, interviews with key MCC personnel, and an assessment of the adequacy of information management systems. In addition to this survey, QSource conducts Performance Improvement Project validations and Performance Measure Validations in accordance with federal requirements. Qsource also conducts an Annual Network Adequacy Survey to determine the extent to which the MCCs' networks are compliant with contractual requirements.

CMS Requirement: Identify what, if any optional EQR activities the state has contracted with the External Quality Review Organization (EQRO) to perform. The five optional activities include: validation of encounter data reported by an MCO or PIHP; administration or validation of consumer or provider surveys of quality of care; calculation of performance measures in addition to those reported by an MCO or PIHP and validated by an EQRO; conduct of performance improvement projects (PIPs) in addition to those conducted by an MCO or PIHP and conduct of studies on quality and focus on a particular aspect of clinical or nonclinical services at a point in time.

While Tennessee has not required the EQRO to conduct any of the specified optional activities, Qsource has assisted TennCare with a number of other activities that are not required by CMS. These activities are as follows:

- Participation in MCO collaborative workgroups.
- Training of MCO staff on conducting Performance Improvement Projects.
- Quarterly validation of the accuracy of provider information reported by the MCOs.
- Preparation of an annual comparative analysis of HEDIS measures, Relative Resource Use Measures, and CAHPS measures provided to TennCare by D-SNPS who have signed a MIPPA Agreement. Because the health plans are required to submit the measures listed above and because of improved statistical capability within TennCare, the measures that QSource might otherwise calculate are limited.
- Preparation of an Annual Impact Analysis Report outlining national initiatives/changes that have potential to impact managed care in Tennessee.
- Planning and execution of an educational meeting three times a year for TennCare's Quality Improvement staff as well as all MCOs and the DBM.

- Analysis of the National Core Indicators Aging and Disabilities Survey.
- Assisting the Division of Quality Improvement with its strategic planning sessions and Quality Strategy development.
- Providing technical assistance to MCCs on a variety of topics including HEDIS and CAHPS reporting.

CMS requirement: If applicable, identify the standards for which the EQRO will use information from Medicare or private accreditation reviews. This must include an explanation of the rationale for why the Medicare or private accreditation standards are duplicative to those in 42 CFR § 438.204(g). (42 CFR § 438.360(b))

Below is a table reflecting those contractual standards that are deemed met by the NCQA Accreditation Survey. Annually all contractual requirements are compared with the most current NCQA standards. Those contractual requirements that are greater than the comparable NCQA standard remain a part of the TennCare Annual Quality Survey. If any contractual standards are equal to or lesser than the NCQA standards they will be deemed met by the NCQA survey.

	State Requirements Dee	emed Met by NCQA Accreditation Survey
	TennCare CRA Amendment 11	2020 NCQA Accreditation Standards
1	CRA § 2.11.1.5 - 2.11.1.5.1-4 (E/W, Middle, & TCS)	Policies & Procedures- Section 2: Accreditation Scoring and Status Requirements
	 The contractor may not prohibit or otherwise restrict, a health care professional acting within the lawful scope of practice, from advising or advocating on behalf of a member who is his or her patient for the following: The member's health status, medical, behavioral health, or long-term care, or treatment options, including any alternative treatment that may be self-administered; Any information the member needs in order to decide among all relevant treatment options; The risks, benefits, and consequences of treatment or non-treatment; or The member's right to participate in decisions regarding his or her health care, including the right to refuse treatment, and to express preferences about future treatment decisions. 	To support informed and shared decision making between practitioners and patients, NCQA expects the organization to have affirmative statements in practitioner contracts or other documents that practitioners may freely communicate with patients about all treatment options, regardless of benefit coverage limitations.
2	CRA § 2.18.3 (E/W, Middle, & TCS)	NET 1: Availability of Practitioners MED 12: Information Services for Members QI 1 Program Structure and Operations

	meets or exceeds the NCQA standard PHM 1:	PHM 1: PHM Strategy The organization has a cohesive plan of action for addressing member needs across the continuum of care.
	requests an annual analysis of your PHM activities and any edits to your strategy, based on the data that was collected for the reporting year. At each MCOs discretion, the analysis required by NCQA may be submitted to TennCare to fulfill this requirement.	 PHM 1, Element A: Strategy Description The strategy describes: Goals and population targeted for each of the four areas of focus Programs or services offered to members Activities that are not direct member interventions How member programs are coordinated How members are informed about available PHM programs PHM 1, Element B: Informing Members The organization informs members eligible for programs that include interactive contact: How members become eligible to participate How to use program services How to opt in or opt out of the program
5	CRA § 2.8.4.1 – 2.8.4.1.2 (E/W, Middle, & TCS)	PHM 4: Wellness and Prevention, Element B

 For all eligible Level 0 members the CONTRACTOR shall provider program with the objective of members healthy. The Wellines utilize educational materials that emphasize primary and sprevention. The CONTRACTOR shall provide ligible for the Wellness Program anagement tools per PHM aprevention, as well as the following revention. One non-interactive education to uch to address the following year: A. How to be proactive B. How to access a prime C. Preconception and in health, to include data becoming pregnant with the in	de a Wellness f keeping available av	 <i>Idement B: Topics of Self-Management Tools</i>, derived from evidence, that provide members with information on he following wellness and health promotion areas: Healthy weight (BMI) maintenance. Smoking and tobacco use cessation. Encouraging physical activity. Healthy eating. Managing stress. Avoiding at-risk drinking. Identifying depressive symptoms.
6 CRA § 2.8.4.7 (E/W, Middle, &		PHM 5: Complex Case Management

The CONTRACTOR shall develop and operate	PHM 5, Element A: Access to Case Management
the Complex Case Management per NCQA	 The organization has multiple avenues for members to be considered for complex case management services, including: 1. Medical management program referral. 2. Discharge planner referral. 3. Member of caregiver referral 4. Practitioner referral
	PHM 5, Element B: Case Management Systems
	 The organization uses CM systems that support: Evidence-based clinical guidelines or algorithms to conduct assessment and management Automatic documentation of staff ID, and the date and time of action on the case or when interaction with the member occurred Automated prompts for follow-up, as required by the
	case management plan.
	 PHM 5, Element C: Case Management Process The organization's complex case management procedures address the following: Initial assessment of member health status, including
	 Initial assessment of member health status, including condition-specific issues Documentation of clinical history, including medications
	 Initial assessment of the activities of daily living Initial assessment of behavioral health status, including cognitive functions
	 5. Initial assessment of social determinants of health 6. Initial assessment of life-planning activities 7. Evaluation of cultural and linguistic needs,
	 preferences, or limitations 8. Evaluation of visual and hearing needs, preferences, or limitations
	 Evaluation of caregiver resources and involvement Evaluation of available benefits
	 11. Evaluation of community resources 12. Development of an individualized case management plan, including prioritized goals and considers members and caregivers goals, preferences and desired level of involvement in the CM plan
	 13. Identification of barriers to the member meeting goals or complying with the CM plan
	14. Facilitation of member referrals to resources and a follow-up process to determine whether members ac on referrals
	15. Development of a schedule for follow-up and communication with members16. Development and communication of a member self-
	16. Development and communication of a member ser- management plan 17. A process to assess member progress against the case

PHM 5, Element D: Initial Assessment An NCQA review of a sample of the organization's complex

An NCQA review of a sample of the organization's complex case management files demonstrates that the organization follows its documented processes for:

- 1. Initial assessment of member health status, including condition-specific issues
- 2. Documentation of clinical history, including medications
- 3. Initial assessment of activities of daily living
- 4. Initial assessment of behavioral health status, including cognitive functions
- 5. Initial assessment of social determinants of health
- 6. Evaluation of cultural and linguistic needs, preferences or limitations
- 7. Evaluation of visual and hearing needs, preferences or limitations
- 8. Evaluation of caregiver resources and involvement
- 9. Evaluation of available benefits
- 10. Evaluation of available community resources
- 11. Assessment of life-planning activities

PHM 5, Element E: Case Management-Ongoing Management

NCQA's review of a sample of the organization's complex case management files demonstrates that the organization follows its documented processes for:

- Development of case management plans, including prioritized goals, that take into account member and caregiver goals, preferences and desired level of involvement in the complex case management program
- 2. Identification of barriers to meeting goals and complying with the case management plan
- 3. Development of schedules for follow-up and communication with members.
- 4. Development and communication of member selfmanagement plans
- 5. Assessment of progress against case management plans and goals, and modification as needed.

7	CRA § 2.14.1.6 - 2.14.1.6.4 (E/W, Middle and TCS)	UM 2: Clinical Criteria for UM Decisions, Element A: UM Criteria
	 The UM program shall have criteria that: Are objective and based on medical, behavioral health and/or long-term care evidence, to the extent possible; Are applied based on individual needs; Are applied based on an assessment of the local delivery system; Involve appropriate practitioners in developing, adopting, and reviewing them 	 The organization uses written criteria based on sound clinical evidence to make utilization decisions and specifies procedures for appropriately applying criteria. The organization: Has written UM decision-making criteria that are objective and based on medical evidence Has written policies for applying the criteria based on individual needs Has written policies for applying the criteria based on an assessment of the local delivery system Involves appropriate practitioners in developing, adopting and reviewing criteria Annually reviews the UM criteria and the procedures for applying them, and updates the criteria when appropriate
8	CRA § 2.14.1.8 (E/W, Middle and TCS)	UM 4: Appropriate Professionals MED 9: UM Decisions About Payment and Services

CRA § 2.14.1.10 - 2.14.1.11	 necessity. UM 4, Element E: Practitioner Review of Pharmacy Denials The organization uses a physician or a pharmacist to review pharmacy denials based on medical necessity. UM 4, Element F: Use of Board-Certified Consultants The organization: Has written procedures for using board-certified consultants to assist in making medical necessity determinations Provides evidence that it uses board-certified consultants for medical necessity determinations. MED 9, Element B: LTSS Requests for Initial and Continuing Authorization of Services The organization requires that decisions to deny LTSS services be made by an individual with expertise in LTSS.
condition or disease or, in the case of long- term care services, a long-term care professional who has appropriate expertise in providing long-term care services.	UM 4, Element D: Practitioner Review of Behavioral Healthcare Denials The organization uses a physician or appropriate behavioral health care practitioner, as appropriate, to review any behavioral healthcare denial of care based on medical
term care services, a long-term care professional who has appropriate expertise in	UM 4, Element C: Practitioner Review of Nonbehavioral Healthcare Denials The organization uses a physician or other health care professional, as appropriate, t o review any non- behavioral healthcare denial based on medical necessity. UM 4, Element D: Practitioner Review of Behavioral Healthcare Denials The organization uses a physician or appropriate behavioral health care practitioner, as appropriate, to review any

	place to ensure that required services are not arbitrarily denied or reduced in amount,	<i>Element D: Affirmative Statement About Incentives</i> The organization distributes a statement to all members and to all practitioners, providers, and employees who
	duration, or scope solely because of the diagnosis, type of illness or condition. The CONTRACTOR shall assure, consistent with 42 CFR 438.3, 42 CFR 422.208 and 422.210, that compensation to individuals or entities that conduct UM activities is not structured so as to provide incentives for the individual or entity to deny, limit, or discontinue medically necessary covered services to any member. CRA § 2.15.1.2 (E/W, Middle and TCS)	 Make UM decisions, affirming the following: UM decision making is based only on appropriateness of care and service and existence of coverage. The organization does not specifically reward practitioners or other individuals for issuing denials of coverage. Financial incentives for UM decision makers do not encourage decisions that result in underutilization. MED 8: Informing Members of Services, Element D
	about its QM/QI program available to	<u>Element D: Informing Members About the QI Program</u> The organization annually makes information about its QI program available to members.
11	CRA § 2.27.5 & 2.27.5.7 (E/W, Middle, & TCS)	MED 4: Privacy and Confidentiality
	regulations, the CONTRACTOR shall, at a minimum: Make available to TENNCARE enrollees the right to amend their PHI in accordance with the federal HIPAA regulations. The CON- TRACTOR shall also send information to enrollees educating them of their rights and necessary steps in this regard.	 Element A: Adopting Written Policies for Privacy and Confidentiality, Factor 4 The process for members to request amendments to PHI. Element B: Authorization The organization has policies and procedures that address members' right to authorize or deny the release of PHI beyond uses for treatment, payment or health care operations. Element C: Communication of PHI Use and Disclosure Upon member enrollment and annually thereafter, the organization distributes a notice of privacy practices to members that includes: The organization's routine use and disclosure of PHI. Use of authorizations. Access to PHI Internal protection of oral, written and electronic PHI across the organization.
12	CRA § 2.26.1; 2.26.1.1 - 2.26.1.6 (E/W, Middle and TCS)	CR 8: Delegation of CR, Elements A and D

		1	
	ne CONTRACTOR delegates responsibilities		ment A: Delegation Agreement
to	a subcontractor, the CONTRACTOR shall	The	written delegation agreement:
ens	sure that the subcontracting relationship	1.	Is mutually agreed upon
and	d subcontracting document(s) comply	2.	Describes the delegated activities and the
wit	h federal requirements, including, but		responsibilities of the organization and the delegated
not	: limited to, compliance with the		entity
арр	blicable provisions of 42 CFR 438.230(b)	3.	Requires at least semiannual reporting of the
and	42 CFR 434.6 as described below and as		delegated entity to the organization
spe	cified in Contract Section D.5:	4.	Describes the process by which the organization
•	The CONTRACTOR shall evaluate the		evaluates the delegated entity's performance
	prospective subcontractor's ability to	5.	Specifies that the organization retains the right to
	perform the activities to be delegated;		approve, suspend, and terminate individual
•	The CONTRACTOR shall require that the		practitioners, providers and sites, even if the
	agreement be in writing and specify the		organization delegates decision making.
	activities and report responsibilities	6.	Describes the remedies available to the organization if
	delegated to the subcontractor and		the delegated entity does not fulfill its obligations,
	provide for revoking delegation or		including revocation of the delegation agreement.
	imposing other sanctions if the sub-		
	contractor's performance is inadequate;	Flor	ment D: Opportunities for Improvement
	Effective with any new subcontracts or		
-	upon the next amendment to existing		delegation arrangements that have been in effect for
	subcontracts, the CONTRACTOR shall		re than 12 months, at least once in each of the past 2
	include a requirement that the	-	rs, the organization identified and followed up on
	subcontract may be terminated by the	ohh	portunities for improvement, if applicable.
	CONTRACTOR for convenience and	0	delegation Forduction and Deview
	without cause upon a specified number		delegation Evaluation and Review
	of days written notice;		5, Element B and C
	The CONTRACTOR shall monitor the		M 7, Element B and C
	subcontractor's performance on an		F 6, Element B and C
	ongoing basis and subject it to formal		13, Element B and C
	review, on at least an annual basis,		8, Element B and C
	consistent with NCQA standards and		8, Element B and C
	state MCO laws and regulations;		S 4, Element B and C
	The CONTRACTOR shall identify	IVIE	D 25, Element B and C
	deficiencies or areas for improvement,		
	and the CONTRACTOR and the		
	subcontractor shall take corrective action		
	as necessary; and		
	If the subcontract is for purposes of		
	providing or securing the provision of		
	covered services to enrollees, the CONTRACTOR shall ensure that all		
		1	
	requirements described in Section A.2.12	1	
	of this Contract are included in the	1	
	subcontract and/or a separate provider		
	agreement executed by the appropriate	1	
	parties.		

Section III: Directed Payments

Overview of Directed Payments

Since the implementation of the managed care rule, TennCare has pursued approval on a variety of directed payments. In accordance with §438.6(c)(2)(i)(C) of the managed care rule, TennCare has designed its directed payment programs so that they advance at least one goal or objective in the quality strategy. This section outlines the goals that are being advanced by each directed payment.

Directed Payment 1: Fee Schedules

Goal: Assure appropriate access to care Objective: Ensure that time and distance standards for access to care for each MCO are maintained

TennCare established various fee schedules in order to control costs and achieve and end result of maintaining exemplary access to care. The goal of the directed payments in the fee schedules submission is to ensure that for various provider types, each MCO maintains standards related to time and distance for access to care. TennCare ensures the appropriateness of these fee schedules by monitoring changes in MCO network capacity. This is part of the state's ongoing monitoring of network adequacy. In addition, the state's contracted External Quality Review Organization also monitors network adequacy on an ongoing basis and produces reports to the state. If any deficiencies in network adequacy are uncovered through this work, MCOs are required to submit corrective action plans to bring network adequacy back to an acceptable level.

Directed Payment 2: Hospital Uniform Percentage Increase

Goal: Assure appropriate access to care Objective: Ensure that time and distance standards for access to care for each MCO are maintained

TennCare has implemented a uniform percentage increase in hospital payments in order to maintain exemplary access to care. The goal of the directed payments in the hospital uniform percentage increase submission is to ensure that each MCO maintains standards related to time and distance for access to care at hospitals. The requirements are that all members must be within 30 miles and 45 minutes of a hospital. Limited exceptions occur for rural/frontier areas. TennCare ensures the appropriateness of these fee schedules by monitoring changes in MCO network capacity. This is part of the state's ongoing monitoring of network adequacy. In addition, the state's contracted External Quality Review Organization also monitors network adequacy on an ongoing basis and produces reports to the state. If any deficiencies in network adequacy are uncovered through this work, MCOs are required to submit corrective action plans to bring network adequacy back to an acceptable level.

Directed Payment 3: Hospital Rate Variation

Goal: Assure appropriate access to care Objective: Ensure that time and distance standards for access to care for each MCO are maintained

TennCare has implemented a specified corridor for hospital payments in order to maintain exemplary access to care. MCOs must contract within the corridors. The goal of the directed payments in the hospital rate variation submission is to ensure that each MCO maintains standards related to time and distance for access to care at

hospitals. The requirements are that all members must be within 30 miles and 45 minutes of a hospital. Limited exceptions occur for rural/frontier areas. TennCare ensures the appropriateness of these fee schedules by monitoring changes in MCO network capacity. This is part of the state's ongoing monitoring of network adequacy. In addition, the state's contracted External Quality Review Organization also monitors network adequacy on an ongoing basis and produces reports to the state. If any deficiencies in network adequacy are uncovered through this work, MCOs are required to submit corrective action plans to bring network adequacy back to an acceptable level.

Directed Payment 4: Emergency Medical Services (ground ambulance) Uniform Dollar Increase

Goal: Assure appropriate access to care

Objective: Ensure that access to care is maintained by measuring ground ambulance fleet size and age, and usage of 12-lead technology.

TennCare has implemented a uniform dollar increase on ground ambulance transportations in order to maintain exemplary access to care. The goal of the directed payments in the EMS uniform dollar increase submission is to ensure that access to care is maintained by measuring ground ambulance fleet size and age, and usage of 12-lead technology. On an annual basis, TennCare uses a survey instrument to collect data on the size and age of the statewide ambulance fleet, as well as the usage of 12-lead technology within the fleet. The goal of this directed payment is to expand the number of vehicles in service over time, as well as to help prevent decay of the fleet by allowing replacements to be purchased when vehicles age too much. Another goal is to see expanded use of 12-lead technology in the ground fleet. This lifesaving technology should result in better quality of care for TennCare recipients.

Directed Payment 5: Patient Centered Medical Homes

For more information on the quality objectives of the PCMH directed payment, please see pg 131-135 of the quality strategy.

Directed Payment 6: Academic Physicians' Upper Payment Limit

Goals:

- Assure Appropriate Access to care
- Provide quality care to enrollees
- Improve health care for program enrollees

Objectives:

- The two academic physician practices in this payment will:
 - leverage population health strategies to support increased care coordination and care management for attributed TennCare members across primary care, specialty care, and behavioral health care.
 - be key partners with TennCare in addressing the opioid crisis by integrating early detection, prevention, and treatment of opioid addition into their primary and specialty care services. They will take a leading role in supporting models of care to address the different clinical pathways of patients who use opioids.
 - be key partners with TennCare in addressing early prevention and screening for the pediatric and maternity populations. They will take a lead in developing clinical pathways and engagement opportunities to increase use of preventive services for the attributed maternity and pediatric populations. Additionally, they will identify opportunities for collaboration to

focus on high-risk clinical conditions such as neonatal abstinence syndrome and high-risk OB patients to provide early engagement and treatment to minimize the poor health outcomes associated with these conditions.

TennCare has implemented a value based directed payment arrangement with two academic physician groups in order to pay them potentially up to the UPL depending on their ability to achieve certain outcomes. TennCare will engage in an initiative with academic medical centers multispecialty medical groups UCH and ETSU. This upper payment limit initiative will leverage the combination of primary and specialist physicians in the groups and their academic affiliations to improve the effectiveness and quality of care for TennCare members especially in population health and care coordination, prevention, misuse and treatment for opioid addiction, and focused engagement for maternity and pediatric care.

The provider groups will be engaged in activities aimed at achieving the objectives above.

In consideration of the need to retain and train additional staff, the level of coordination of care necessary to achieve the underlying goals, and the multi-faceted approach required to make quality improvements, a multi-year payment arrangement is required. The first year 12 months of the arrangement (January 2019 – December 2019) will focus on implementation of quality initiatives, baseline evaluation, and necessary data reporting. Years 2-5 will introduce additional quality initiatives and requisite data reporting, with baseline evaluation and year over year incremental improvement.

While the specific quality objectives for scoring years 2-5 are still being developed, the table below outlines measures that will be used as part of the methodology.

	Table: Payment Arrangement Provider Performance Measures								
Provider Performance Measure Number	Measure Name and NQF # (if applicable)	Steward/ Developer (if State- developed measure, list State name)	State Baseline (if available)	VBP Reporting Years*	Notes**				
1a.	The number of members with a shared plan of care across primary care and medical specialties	TennCare		CY 2019- CY 2023	Year 1; applicable Years 2-5				
1b.	TennCare PCMH quality metric performance 1. EPSDT composite for older kids	TennCare	1. ≥55% - EPSDT Well- child visits 7 -11 years ≥45% - EPSDT	CY 2019- CY 2023	Year 1; applicable Years 2-5				
	2. EPSDT composite for		Adolescent well- care visits ages						

	Table: Payment Arrang	ement Provide	er Performance Me	easures	
Provider Performance Measure Number	Measure Name and NQF # (if applicable)	Steward/ Developer (if State- developed measure, list State name)	State Baseline (if available)	VBP Reporting Years*	Notes**
	younger kids		12-21years		
	3. EPSDT well-child visits age 3-6 years				
	 Immunization composite metric (children, adolescents only) 		2. ≥45% - EPSDT Well- child visits first 15 months – 6 or more visits ≥34% - EPSDT Well-child visits		
	5. Asthma medication management		at 18, 24, & 30 months		
	6. Adult BMI assessment		3. ≥65% - EPSDT Well-		
	7. Weight assessment and counseling for nutrition for children/adolescents		child visits ages 3-6 years		
	 Antidepressant medication management (adults only) 		4. ≥45% - Childhood immunizations- Combination 3		
	9. Comprehensive diabetes care composite number 1		≥16% - Immunizations for adolescents - Combination		
	10. Comprehensive diabetes care				

	Table: Payment Arrang	gement Provide	er Performance Me	easures	
Provider Performance Measure Number	Measure Name and NQF # (if applicable)	Steward/ Developer (if State- developed measure, list State name)	State Baseline (if available)	VBP Reporting Years*	Notes**
	composite number 2				
			5. ≥30% - Asthma medication management		
			6. ≥ 60% Adult BMI		
			7. ≥30% - BMI percentile		
			≥30% - Counseling for nutrition		
			8. ≥55% - Acute phase		
			≥40% - Continuation phase		
			9. ≥40% - Comprehensive		

	Table: Payment Arrangement Provider Performance Measures							
Provider Performance Measure Number	Measure Name and NQF # (if applicable)	Steward/ Developer (if State- developed measure, list State name)	State Baseline (if available)	VBP Reporting Years*	Notes**			
			Diabetes Care: Eye exam (retinal) performed ≥50% - Comprehensive Diabetes Care: BP control (<140/90 mm Hg)					
			≥85% - Comprehensive Diabetes Care: Medical attention for nephropathy					
			10. ≥85% - Comprehensive Diabetes Care: Hemoglobin A1c (HbA1c) testing					
			≤50% - Comprehensive Diabetes Care: HbA1c poor control (>9.0%)					
1c.	CAHPs scores	CMS, AHRQ		CY 2020- CY 2023	Year 2; applicable Years 3-5			

Provider	Table: Payment Arrang Measure Name and NQF # (if	Steward/	State Baseline	VBP	Notes**
Performance Measure Number	applicable)	Developer (if State- developed measure, list State name)	(if available)	Reporting Years*	
5a.	Emergency room utilization	NCQA		CY 2019- CY 2023	Year 1; applicable Years 2-5
5b.	Readmissions to the inpatient hospital setting within fifteen (15) and thirty (30) days	United Health Group		CY 2019- CY 2023	Year 1; applicable Years 2-5
5c.	Appropriate screening and preventative services for at- risk populations (e.g., Hep B/C screening for HIV patients, immunizations)	TennCare		CY 2019- CY 2023	Year 1; applicable Years 2-5
5d.	Medication adherence ratio for attributed patient	CMS		CY 2019- CY 2023	Year 1; applicabl Years 2-3
8a.	Percent of patients who received an opiate	TennCare		CY 2019- CY 2023	Year 1; applicabl Years 2-:
8b.	Percent of patients screened for mental health and addition in primary care encounters, specialty care encounters, and in encounters where an opiate is prescribed, or a prescription is continued	TennCare		CY 2019- CY 2023	Year 1; applicabl Years 2-5
8c.	The number of healthcare providers who receive training from the medical	TennCare		CY 2019- CY 2023	Year 1; applicabl

Provider Performance Measure Number	Measure Name and NQF # (if applicable)	Steward/ Developer (if State- developed measure, list State name)	State Baseline (if available)	VBP Reporting Years*	Notes**
	practice on the prevention, detection, and treatment of opioid additions				Years 2-5
10a.	Percent of TennCare patients identified as receiving chronic opioids who have a decrease in the average dose of opioids received over a six-month period	TennCare		CY 2020- CY 2023	Year 2; applicable Years 3-5
13a.	Percentage of attributed/ women of childbearing age receiving chronic opioid therapy who are using effective contraception	TennCare		CY 2019- CY 2023	Year 1; applicable Years 2-5
13b.	The percent of women of childbearing age receiving chronic opioid therapy and are using long-acting reversible contraceptives	TennCare		CY 2019- CY 2023	Year 1; applicable Years 2-5
14a.	The number of physicians who have complete training on how to effectively taper opioid therapy or provide Medication Assisted Therapy	TennCare		CY 2020- CY 2023	Year 2; applicable Years 3-5
15a.	Patients with an overdose who have a follow-up with primary care within seven	TennCare		CY 2019- CY 2023	Year 1; applicable Years 2-5

	Table: Payment Arrangement Provider Performance Measures							
Provider Performance Measure Number	Measure Name and NQF # (if applicable)	Steward/ Developer (if State- developed measure, list State name)	State Baseline (if available)	VBP Reporting Years*	Notes**			
	days							
15b.	Percent of members with OUD who are engaged in MAT or evidence-based treatment	TennCare		CY 2021- CY 2023	Year 3; applicable Years 4-5			
15c.	Percent of members receiving MAT who are also receiving care coordination and behavioral health counseling service	TennCare		CY 2020- CY 2023	Year 2; applicable Years 3-5			
16a.	Achieving 40% screening rate for EPSDT of attributed pediatric members	TennCare		CY 2019- CY 2023	Year 1; applicable Years 2-5			
18a.	The number of providers who undergo ACES training	TennCare		CY 2019- CY 2023	Year 1; applicable Years 2-5			
18b.	The percent of screened members with an identified issue who are offered treatment or referred to a resource or partner	TennCare		CY 2020- CY 2023	Year 2; applicable Years 3-5			
18c.	The rate of successful referrals that result in the patient making use of the resource	TennCare		CY 2020- CY 2023	Year 2; applicable Years 3-5			

Table: Payment Arrangement Provider Performance Measures Provider Measure Name and NOF # (if Steward/ State Baseline VBP Notes**							
Provider Performance Measure Number	Measure Name and NQF # (if applicable)	Steward/ Developer (if State- developed measure, list State name)	State Baseline (if available)	VBP Reporting Years*	INOTES**		
23a.	Percent of pregnant patients using opiates receiving early intervention	TennCare		CY 2019- CY 2023	Year 1; applicable Years 2-5		
25a.	The number of providers who have been trained on appropriate placement of VRLAC options	TennCare		CY 2020- CY 2023	Year 2; applicable Years 3-5		
25b.	Percentage of patients with opioid use disorder using VRLAC8 at 3 months postpartum	TennCare		CY 2020- CY 2023	Year 2; applicable Years 3-5		
25c.	The percentage of women who followed up for their first postpartum visit	NCQA		CY 2020- CY 2023	Year 2; applicable Years 3-5		
25d.	Percentage of patients who were appropriately counseled or offered contraception immediately postpartum or in the first postpartum visit	NCQA		CY 2020- CY 2023	Year 2; applicable Years 3-5		
26a.	The number of women receiving postpartum care for opioid use disorder	TennCare		CY 2019- CY 2023	Year 1; applicable Years 2-5		

Directed Payment 7: Medication Management Therapy

Goals:

- Assure Appropriate Access to Care
- Provide Quality Care to Enrollees
- Improve Health Care for Program Enrollees

Objectives:

- Objective 1.3: By 2019, at least 35% of TennCare members will be cared for through a Patient Centered Medical Home (PCMH) model. By 2019, PCMH family practices, pediatric practices, and adult-only practices will be measured on 17, 10, and 8, quality metrics, respectively, and providers will be given quarterly updates on how their performance compares to their peers statewide.
- Objective 1.3: By 2019, at least 35% of TennCare members will be cared for through a Patient Centered Medical Home (PCMH) model. By 2019, PCMH family practices, pediatric practices, and adult-only practices will be measured on 17, 10, and 8, quality metrics, respectively, and providers will be given quarterly updates on how their performance compares to their peers statewide.
- Objective 2.4: By 2019, statewide HEDIS rates for the following child and adolescent immunization measures will improve to the national medians:

 MMR: from 88.46% to 90.93%
 Combo 1 (Meningococcal and Tdap/Td): from 67.13% to 73.15%
 Influenza: from 42.86% to 51.34%
- Objective 4.2: TennCare members will show improvement across the following Population Health outcome measures:

 Emergency department visits per 1000 members: improve from 770 in CY 2015 to 600 in CY 2018.
 Readmissions (within 30 days) per 100 members: improve from 13.1 in CY 2015 to 11.6 in CY 2018
 End stage renal disease per 100 members with diabetes: improve from 7.7 in CY 2015 to 7.3 in CY 2018.

TennCare has implemented a minimum fee schedule for medication therapy management (MTM) payments in order to maintain exemplary access to care and improve patient outcomes for patients associated with PCMHs and the Tennessee Health Link program. The goal of the directed payments in the MTM submission is to meet the objectives listed above. TennCare tracks metrics for the above criteria on a routine basis in order to determine whether the MTM program is effective in achieving its goals.

SECTION IV: STATE STANDARDS

Access Standards

CMS Requirement: This section should include a discussion of the standards that the state has established in the MCO/PIHP contracts for access to care, as required by 42 CFR, Part 438, subpart D. These standards should relate to the overall goals and objectives listed in the quality strategy's introduction. States may either reference the access to care provisions from the state's managed care contracts or provide a summary description of the contract provisions. CMS recommends states minimize reference to contract language in the quality strategy. However, if the state chooses the latter option, the summary description must be sufficiently detailed to offer a clear picture of the specific contract provisions and be written in language that may be understood by stakeholders who are interested in providing input as part of the public comment process.

STATE ACCESS STANDARDS AS REQUIRED BY 42 CFR, PART 438, SUBPART D 42 CFR § 438.206 AVAILABILITY OF SERVICES

42 CFR § 438.206(b)(1) Maintains and monitors a network of appropriate providers

The Contractor Risk Agreement (CRA) between TennCare and the MCOs addresses provider networks in section 2.11 including primary care providers, specialty service providers, prenatal care providers, behavioral health services, long-term services & supports providers, and safety net providers; credentialing and other certification; and network notice requirements.

CRA § 2.12 addresses provider agreements.

CRA § 2.18 addresses customer service for members, including member services toll-free phone line, interpreter/translation services, cultural competency, and member involvement with behavioral health services.

CRA Attachment III addresses general access standards and CRA Attachment IV addresses specialty network standards. CRA Attachment V addresses access and availability for behavioral health services.

42 CFR § 438.206(b)(2) Female enrollees have direct access to a women's health specialist

CRA § 2.11.5.1 States that a sufficient number of providers must be enrolled in the TennCare program so that prenatal or other medically necessary covered services are not delayed or denied to pregnant women at any time, including during their presumptive eligibility period. Additionally, the CONTRACTOR shall make services available from non-contract providers, if necessary, to provide medically necessary covered services to a woman enrolled in the CONTRACTOR's MCO.

42 CFR § 438.206(b)(3) Provides for a second opinion from a qualified health care professional

CRA Section 2.6.4 Provides for a second opinion in any situation where there is a question concerning a diagnosis or the options for surgery or other treatment of a health condition when requested by a member, parent, and/or legally appointed representative. The second opinion must be provided by a contracted qualified health care professional or the MCO shall arrange for a member to obtain one from a non-contract provider. The second opinion shall be provided at no cost to the member.

42 CFR § 438.206(b)(4) Adequate and timely coverage of services not available in network

CRA § 2.11.1.9 States if the MCO is unable to provide medically necessary covered services to a particular member using contract providers, it must adequately and timely cover these services for that member using non-contract providers, for as long as the provider network is unable to provide them. At such time that the required services become available within the CONTRACTOR's network and the member can be safely transferred, the CONTRACTOR may transfer the member to an appropriate contract provider as specified in § A.2.9.4.

42 CFR § 438.206 (b)(5) Out of network providers coordinate with the MCO or PIHP with respect to

CRA § 2.13.12-15 Address circumstances under which out-of-network providers may seek payment from the MCO. It states the following:

- The MCO shall pay for any medically necessary covered services provided to a member by a noncontract provider at the request of a contract provider;
- The payment shall not be less than 80% of the rate that would have been paid by the MCO if the member had received the services from a contract provider; and
- The MCO shall only pay for covered long-term care services for which the member was eligible and that were authorized by the MCO in accordance with the requirements of this contract.

42 CFR § 438.206(b)(6) Credential all providers as required by 438.214

CRA § 2.11.10 Addresses credentialing of both contract and non-contract providers.

CRA § 2.11.10.1.1 States the MCCs shall utilize the current NCQA Standards and Guidelines for the Accreditation of MCOs for the credentialing and recredentialing of licensed independent providers and provider groups with whom it contracts or employs and who fall within its scope of authority and action.

CRA § 2.11.10.2.1 States the MCCs must utilize the current NCQA standards for credentialing and recredentialing of licensed independent providers with whom it does not contract but with whom it has an independent relationship. An independent relationship exists when the CONTRACTOR selects and directs its members to see a specific provider or group of providers.

CRA § 2.11.10.2.2 States that all credentialing applications shall be completely processed within 30 calendar days of receipt of a completed credentialing application, including all necessary documentation and attachments, and a signed contract/agreement if applicable. Completely process shall mean that the CONTRACTOR shall review, approve and load approved applicants to its provider files in its claims processing system or deny the application and assure that the provider is not used by the CONTRACTOR.

42 CFR § 438.206(c)(1)(i) Providers meet state standards for timely access to care and services

CRA Attachment III states that, in general, MCOs shall provide available, accessible, and adequate numbers of institutional facilities, service locations, service sites, and professional, allied, and paramedical personnel for the provision of covered services, including all emergency services, on a 24 hour a day, seven day a week basis. At a minimum, this shall include:

Primary Care Physician or Extender

- Suburban/Rural/Frontier 30 miles/45 minutes.
- Urban 20 miles/30 minutes.
- Patient Load 2,500 or less for physician; one-half this for a physician extender.
- Appointment/Waiting times Not to exceed 3 weeks from date of a patient's request for regular appointments and 48 hours for urgent care. Waiting times shall not exceed 45 minutes.
- Documentation/Tracking requirements:
- Documentation Plans must have a system in place to document appointment scheduling times.
- Tracking Plans must have a system in place to document the exchange of member information if a provider, other than the primary care provider, (i.e., school-based clinic or health department clinic), provides health care.

Specialty Care and Emergency Care

Referral appointments to specialists (e.g., specialty physician services, hospice care, home health care, substance abuse treatment, rehabilitation services, etc.) shall not exceed 30 days for routine care or 48 hours for urgent care. All emergency care is immediate, at the nearest facility available, regardless of contract. Waiting times shall not exceed 45 minutes.

Hospitals

Transport access will be the usual and customary, not to exceed 30 miles/45 minutes, except in rural areas where access distance may be greater. If greater, the standard needs to be the community standard for accessing care, and exceptions must be justified and documented to the State on the basis of community standards.

Long-Term Care Services

Long-Term Care Services: Transport access to licensed Adult Day Care providers, ≤ 20 miles travel distance and ≤ 30 minutes travel time for TennCare enrollees in urban areas, ≤ 30 miles travel distance and ≤ 45 minutes travel time for TennCare enrollees in suburban areas ≤ 60 miles travel distance and ≤ 90 minutes travel time for TennCare enrollees in rural/frontier areas, except where community standards and documentation shall apply.

General Optometry Services:

- Transport access will be the usual and customary, not to exceed 30 miles/45 minutes, except in rural areas where community standards and documentation shall apply.
- Appointment/Waiting Times: Usual and customary, not to exceed 3 weeks for regular appointments and 48 hours for urgent care. Waiting times shall not exceed 45 minutes.

All Other Services

• Usual and customary as defined by TennCare.

Access to Specialty Care (CRA Attachment IV)

- The MCO shall have provider agreements with providers practicing the following specialties: Allergy, Cardiology, Dermatology, Endocrinology, Otolaryngology, Gastroenterology, General Surgery, Nephrology, Neurology, Neurosurgery, Oncology/Hematology, Ophthalmology, Orthopedics, Psychiatry (adult, child, and adolescent), and Urology.
- Travel access must not exceed 60 miles/90 minutes for at least 75% of non-dual members.
- Travel access must not exceed 90 miles/120 minutes for all non-dual members.

Access to Opioid Use Disorder (OUD) treatment providers

- The MCO shall have provider agreements with OUD treatment providers.
- Travel access must not exceed 45 miles/45 minutes for at least 75% of non-dual members.
- Travel access must not exceed 60 miles/60minutes for all non-dual member

Access for Behavioral Health Services (CRA Attachment V)

- Psychiatric Inpatient Hospital Services Travel does not exceed 90 miles/120 minutes for all Child and Adult members. Maximum time for admission/appointment is 4 hours (emergency involuntary), 24 hours (involuntary), and 24 hours (voluntary).
- 24 Hour Psychiatric Residential Treatment Not subject to geographic access standards. Maximum time for admission/appointment is within 30 calendar days.
- Outpatient Non-MD Services Travel access not exceed 30 miles/45 minutes for at least 75% of Child and Adult members, and 60 miles/60 minutes for all Child and Adult members. Maximum time for admission/appointment is within 10 business days; if urgent, within 48 hours.
- Intensive Outpatient [may include day treatment (adult), intensive day treatment (children/adolescents), or Partial Hospitalization] – Travel access does not exceed 90 miles/90 minutes for at least 75% of Child and Adult members, and 120 miles/120 minutes for all Child and Adult members. Maximum time for admission/appointment is within 10 business days; if urgent, within 48 hours.
- Inpatient Facility Services (Substance Abuse) Travel access does not exceed 90 miles/120 minutes for all Child and Adult members. Maximum time for admission/appointment is within 2 calendar days; for detoxification-within 4 hours in an emergency and 24 hours for non-emergency.
- 24 Hour Residential Treatment Services (Substance Abuse) Not subject to geographic access standards. Timeframe: within 10 business days.
- Outpatient Treatment Services (Substance Abuse) Travel access does not exceed 30 miles/30 minutes for 75% of Child and Adult members, and 45 miles/45 minutes for all Child and Adult members. Timeframe: within 10 business days; within 24 hours for detoxification.
- Intensive Community Based Treatment Services- Not subject to geographic access standards. Timeframe: within seven calendar days.
- *Tennessee Healthlink Services* Not subject to geographic access standards. Timeframe: within 30 calendar days.
- Psychosocial Rehabilitation (may include Supported Employment, Illness Management & Recovery, Peer Recovery services, or Family Support service) – Not subject to geographic access standards. Timeframe: within ten business days.
- Supported Housing Not subject to geographic access standards. Timeframe: within 30 calendar days.
- *Crisis Services (Mobile)* Not subject to geographic access standards. Timeframe: face-to-face contact within 2 hours for emergency situations and 4 hours for urgent situations.
- Crisis Stabilization Not subject to geographic access standards. Timeframe: within 4 hours of referral.

42 CFR § 438.206(c)(1)(ii) Network providers offer hours of operation that are no less than the hours of operation offered to commercial enrollees or comparable to Medicaid Fee For Service

CRA section 2.12.9.64 require that providers offer hours of operation that are no less than the hours of operation offered to commercial enrollees.

42 CFR § 438.206(c)(1)(iii) Services included in the contract are available 24 hours a day, 7 days a week

CRA Section 2.7.1.1 requires that emergency services be available 24 hours a day, seven days a week.

42 CFR § 438.206(c)(1)(iv-v) Mechanisms/monitoring to ensure compliance by providers. Monitor network providers regularly to determine compliance.

Each MCO has a provider services unit that monitors the network for compliance with certain standards. TennCare has contracted with Qsource, TennCare's EQRO, to conduct a quarterly provider data validation (PDV) survey. The purpose of this activity is to determine the accuracy of the provider data files submitted by the TennCare MCCs and to use the results as a proxy to determine the extent to which providers are available and accessible to TennCare members. The survey is conducted using a hybrid methodology developed to maximize response rates. The survey consists of telephone calls and facsimile follow-up protocol as necessary. The validation tool was programmed into a Microsoft Access database and pre-populated with data elements from the MCC provider files. Qsource attempts to contact providers up to three times by telephone.

Providers were also notified of a toll-free number to allow the provider to call back if the time was not convenient. The following standards are monitored through this survey.

- Valid Telephone Number
- Contract Status with MCC
- Provider Address
- MCC Data Accuracy Provider Credentialed Specialty/Behavioral Health Service Code.
- Provider Panel Status (Open/Closed)
- Routine and Urgent Care Services Provider offices were questioned regarding whether they offered routine and/or urgent care during the time reported for validation. Accuracy was determined by comparing the responses to the thresholds specific to each provider.
- Services for Patients Two questions were asked of the providers: 1) Do you provide services to patients less than 21 years of age? And 2) Do you provide services to patients 21 years of age and older?
- Primary Care Services
- Prenatal Care Services

42 CFR § 438.206(c)(2) Culturally competent services to all enrollees

MCCs are contractually required in CRA 2.18.3 to participate in the State's efforts to promote the delivery of services in a culturally competent manner to all enrollees, including those with Limited English Proficiency, disabilities and diverse cultural and ethnic backgrounds regardless of an enrollee's gender, sexual orientation, or gender identity. Additionally, the CRA 2.8.4.3.1 states that health coaching or other interventions for health risk management shall emphasize self-management strategies addressing healthy behaviors (i.e., weight management and tobacco cessation), self-monitoring, co-morbidities, cultural beliefs, depression screening, and appropriate communication with providers.

42 CFR § 438.207 ASSURANCES OF ADEQUATE CAPACITY AND SERVICES

42 CFR § 438.207(b)(1) Offer an appropriate range of preventive, primary care, and specialty services

CRA § 2.7.5.1 states, "The Contractor shall provide preventive services which include, but are not limited to, initial and periodic evaluations, family planning services, prenatal care, laboratory services, and immunizations in accordance with TennCare Rules and Regulations."

CRA § 2.7.5.2.1 states, "The Contractor shall provide or arrange for the provision of medically necessary prenatal care to members beginning on the date of their enrollment in the MCO. This requirement includes pregnant women who are presumptively eligible for TennCare, enrollees who become pregnant, as well as enrollees who are pregnant on the effective date of enrollment in the MCO. The requirement to provide or arrange for the provision of medically necessary prenatal care shall include assistance in making a timely appointment for a woman who is presumptively eligible and shall be provided as soon as the Contractor becomes aware of the enrollment." For a woman in her second or third trimester, the appointment shall occur as required in Section A.2.11.5.2. In the event a member enrolling in the CONTRACTOR's MCO is receiving medically necessary prenatal care services the day before enrollment, the CONTRACTOR shall comply with the requirements in Sections A.2.9.2.2 and A.2.9.2.3 regarding prior authorization of prenatal care.

CRA § 2.7.6.1.1 requires that the MCOs provide EPSDT services (TennCare Kids) to members under age 21. CRA § 2.7.6.3.1-2 further requires that the MCO provide periodic comprehensive child health assessments, meaning, "regularly scheduled examinations and evaluations of the general physical and mental health, growth, development, and nutritional status of infants, children, and youth." At a minimum, these screens must include periodic and interperiodic screens and be provided at intervals which meet reasonable standards set forth in the American Academy of Pediatrics Recommendations for Preventive Pediatric Health Care for medical practice and American Academy of Pediatric Dentistry (AAPD) guidelines for dental practice. See the response for 42 CFR § 438.207(b)(2) (below) for further standards of care.

42 CFR § 438.207(b)(2) Maintain network of providers sufficient in number, mix, and geographic distribution

CRA Attachments III, IV and V outline standards that the MCOs have to meet. (See Attachments I, II and III of this document to see the full set of standards.)

42 CFR § 438.208 COORDINATION AND CONTINUITY OF CARE

42 CFR § 438.208(b)(1) Each enrollee has an ongoing source of primary care appropriate to his or her needs

CRA Attachment III outlines standards for primary care providers that each MCO has to meet. The requirements for Primary Care Physicians or Extenders are as follows:

- Access Suburban/Rural/ Frontier: 30 miles/45 minutes
- Access Urban: 20 miles/30 minutes
- Patient Load: 2,500 or less for physician; one-half this for a physician extender
- Appointment/Waiting Times: Usual and customary practice, not to exceed three weeks from date of a patient's request for regular appointments and 48 hours for urgent care. Waiting times shall not exceed 45 minutes.
 - Documentation/Tracking requirements:
 - Health plans must have a system in place to document appointment scheduling times.
 - Tracking Plans must have a system in place to document the exchange of member information if a provider other than the primary care provider (i.e., school-based clinic or health department clinic) provides health care.

42 CFR § 438.208(b)(2) All services that the enrollee receives are coordinated with the services the enrollee receives from any other MCO/PIHP

The MCOs are responsible for the management, coordination, and continuity of care for all their TennCare members and shall develop and maintain policies and procedures to address this responsibility. For CHOICES and ECF CHOICES members, these policies and procedures shall specify the role of the Care Coordinator/are coordination or Support Coordinator/support coordination team, as applicable, in conducting these functions (CRA § 2.9.1). Additionally, MCOs coordinate with other state and local departments and agencies to ensure that coordinated care is provided to members (CRA § 2.9.16).

42 CFR § 438.208(b)(3) Share with other MCOs, PIPHPs, and PAHPs serving the enrollee with special health care needs the results of its identification and assessment to prevent duplication of services

MCOs shall use their Population Health and CHOICES care coordination and Employment and Community First CHOICES support coordination programs to support the continuity and coordination of covered physical health, behavioral health, and long-term services and supports, and to support collaboration between providers (CRA § 2.9.9.8).

42 CFR § 438.208(b)(4) Protect enrollee privacy when providing care

The MCOs shall comply with all applicable HIPAA and HITECH requirements including, but not limited to, the following (CRA § 2.27.2.1-4):

- Compliance with the Privacy Rule, Security Rule, and Notification Rule
- The creation of and adherence to sufficient Privacy and Security Safeguards and Policies
- Timely reporting of violations in the access, use, and disclosure of PHI
- Timely reporting of privacy and/or security incidents

42 CFR § 438.208(c)(1) State mechanisms to identify persons with special health care needs

CRA § 2.9.16.1-7 requires MCOs to coordinate with other state and local departments and agencies to ensure that coordinated care is provided to members. This includes, but is not limited to, coordination with:

- Tennessee Department of Mental Health & Substance Abuse Services (TDMHSAS) and Tennessee Department of Intellectual & Developmental Disabilities (DIDD) for the purpose of interfacing with and assuring continuity of care and for coordination of specialized services in accordance with federal PASRR requirements;
- Tennessee Department of Children's Services (DCS) for the purpose of interfacing with and assuring continuity of care;
- *Tennessee Department of Health (DOH)* for the purposes of establishing and maintaining relationships with member groups and health service providers;
- Tennessee Department of Human Services (DHS) and DCS Protective Services Section, for the purposes of reporting and cooperating in the investigation of abuse and neglect;
- Tennessee Department of Intellectual Disabilities Services (DIDD), for the purposes of coordinating physical and behavioral health services with HCBS available for members who are also enrolled in a Section 1915(c) HCBS waiver for persons with intellectual disabilities, and for purposes of ECF CHOICES, including intake, Reportable Event Management, and quality monitoring;
- Area Agencies on Aging and Disability (AAADs) regarding intake of members new to both TennCare and CHOICES, and assisting CHOICES members in Groups 2 and 3 with the TennCare eligibility redetermination process;
- Tennessee Department of Education (DOE) and local education agencies for the purposes of coordinating educational services in compliance with the requirements of Individuals with Disabilities Education Act (IDEA) and to ensure school-based services for students with special needs are provided;

MCOs are responsible for the delivery of medically necessary covered services to school-aged children. MCOs are encouraged to work with school-based providers to manage the care of students with special needs. The State has implemented a process, referred to as TennCare Kids Connection, to facilitate notification of MCOs when a school-aged child enrolled in TennCare has an Individualized Education Plan (IEP) that identifies a need for medical services. In such cases, the school is responsible for obtaining parental consent to share the IEP with the MCO and for subsequently sending a copy of the parental consent and IEP to the MCO. The school is also responsible for clearly delineating the services on the IEP that the MCOs are to consider for payment. If a school-aged member, needing medical services, is identified by the CONTRACTOR by another means, the CONTRACTOR shall request the IEP from the appropriate school system. (CRA § 2.9.16.7.1)

42 CFR § 438.208(c)(2) Mechanisms to assess enrollees with special health care needs by appropriate health care professionals

For members determined to need a course of treatment or regular care monitoring, the MCO shall have a mechanism in place to allow members to directly access a specialist as appropriate for the members' condition and identified needs (CRA § 2.14.3.3).

42 CFR § 438.208(c)(3) If applicable, treatment plans developed by the enrollee's primary care provider with enrollee participation, and in consultation with any specialists caring for the enrollee; approved in a timely manner; and in accord with applicable state standards

Not Applicable

42 CFR § 438.208(c)(4) Direct Access to specialists for enrollees with special health care needs

The MCOs shall establish and maintain a network of physician specialists that is adequate and reasonable in number, in specialty type, and in geographic distribution to meet the medical and behavioral health needs of its members (adults and children) without excessive travel requirements. (CRA § 2.11.3.2.1) TENNCARE will monitor CONTRACTOR compliance with specialty network standards on an ongoing basis. TENNCARE will use data from the monthly Provider Enrollment File required in CRA § A.2.30.8.1), to verify compliance with the specialty network requirements. TENNCARE will use these files to confirm the CONTRACTOR has a sufficient number and distribution of physician specialists and in conjunction with MCO enrollment data to calculate member to provider ratios. TENNCARE will also periodically phone providers listed on these reports to confirm that the provider is a contract provider as reported by the CONTRACTOR. TENNCARE shall also monitor appeals data for indications that problems exist with access to specialty providers. (CRA § 2.11.3.3.1)

42 CFR § 438.210 COVERAGE AND AUTHORIZATION OF SERVICES

42 CFR § 438.210(a)(1) Identify, define, and specify the amount, duration, and scope of each service. See Attachment IV for covered benefits.

42 CFR § 438.210(a)(2) Services are furnished in an amount, duration, and scope that is no less than those furnished to beneficiaries under fee-for-service Medicaid.

All covered benefits are provided if medically necessary through a capitated arrangement with the MCCs.

42 CFR § 438.210(a)(3)(i) Services are sufficient in amount, duration, or scope to reasonably be expected to achieve the purpose for which the services are furnished.

CRA § 2.6.3.1 relates to Medical Necessity Determinations. It states that the MCCs may establish procedures for the determination of medical necessity and for the use of medically appropriate costeffective alternative benefits. The CONTRACTOR may also limit benefits for the purpose of utilization control in accordance with NCQA standards, as long as (1) the furnished benefits can reasonably achieve the purpose for which they are furnished, and as long as (2) the benefits furnished for enrollees with chronic conditions (or who require LTSS) are authorized in a manner that reflects the enrollee's ongoing need for such benefits. See 42 CFR § 438.3(e)(2) and 42 CFR § 438.210(a)(4).

42 CFR § 438.210(a)(3)(ii) No arbitrary denial or reduction in service solely because of diagnosis, type of illness or condition

CRA § 2.6.3.2 shall use written criteria based on sound clinical evidence to make utilization decisions. The written criteria shall specify procedures for appropriately applying the criteria. The criteria must satisfy NCQA standards. The CONTRACTOR shall apply objective and evidence-based criteria and take individual circumstances and the local delivery into account when determining the medical appropriateness of health care services and § 2.6.3.3 The CONTRACTOR shall ensure that the services are sufficient in amount, duration, or scope to reasonably achieve the purpose for which the services are furnished. The CONTRACTOR shall not arbitrarily deny or reduce the amount, duration, or scope of a required service solely because of the diagnosis, type of illness, or condition.

42 CFR § 438.210(a)(3)(iii) Each MCO/PIHP may place appropriate limits on a service, such as medical necessity.

CRA § 2.6.3.1 through 2.6.3.3 state the MCCs may not employ and shall not permit others acting on their behalf to employ, utilization control guidelines or other quantitative coverage limits, whether explicit or de facto, unless supported by an individualized determination of medical necessity based upon the needs of each TennCare enrollee and his/her medical history. The MCCs must not arbitrarily deny or reduce the amount, duration, or scope of a required service solely because of the diagnosis, type of illness, or condition.

42 CFR § 438.210(a)(5) Specify what constitutes "medically necessary services".

CRA § 2.6.3 relates to Medical Necessity Determinations. It states that the MCCs may establish procedures for the determination of medical necessity with the determination being made on a case- bycase basis and in accordance with the definition of medical necessity defined in TCA 71-5-1944 and TennCare rules and regulations governing medical necessity, which are delineated at 1200-13-16. Specifically, to be medically necessary, the benefit must meet each of the following criteria:

- It must be recommended by a licensed physician who is treating the enrollee or other licensed healthcare provider practicing within the scope of his or her license who is treating the enrollee;
- It must be required in order to diagnose or treat an enrollee's medical condition;
- It must be safe and effective;
- It must not be experimental or investigational; and
- It must be the least costly alternative course of diagnosis or treatment that is adequate for the enrollee's medical condition.

42 CFR § 438.210(b)(1) Each MCO/PIHP and its subcontractors must have written policies and procedures for authorization of services.

42 CFR § CFR § 438.210(b)(2)(i) Each MCO/PIHP must have mechanisms to ensure consistent application of review criteria for authorization decisions.

CRA § 2.14.1.8 states that MCOs shall use appropriately licensed professionals to supervise all medical necessity decisions and specify the type of personnel responsible for each level of UM, including prior authorization and decision making. They must also have written procedures documenting access to Board Certified Consultants to assist in making medical necessity determinations. Any amount, duration, or scope that is less than requested shall be made by a physical health or behavioral health care professional that has appropriate clinical expertise in treating the member's condition or disease or, in the case of long-term care services, a long-term care professional that has appropriate expertise in providing long-term care services.

CRA § 2.14.2.1 states that MCOs shall have in place, and follow, written policies and procedures for processing requests for initial and continuing prior authorizations of services and have in effect mechanisms to ensure consistent application of review criteria for prior authorization decisions. The policies and procedures shall provide for consultation with the requesting provider when appropriate. If prior authorization of a service is granted by the MCO and the service is provided, payment for the prior authorized service shall not be denied based on the lack of medical necessity, assuming that the member is eligible on the date of service, unless it is determined that the facts at the time of the denial of payment are significantly different than the circumstances which were described at the time the prior authorization was granted.

CRA § 2.14.5.1 states that MCOs shall have in place an authorization process for covered long-term services and cost-effective alternative services that is separate from but integrated with the prior authorization process for covered physical and behavioral health services.

42 CFR § 438.210(b)(3) Any decision to deny or reduce services is made by an appropriate health care professional.

CRA § 2.14.1.8states that MCOs shall use appropriately licensed professionals to supervise all medical necessity decisions and specify the type of personnel responsible for each level of UM, including prior authorizations and decision making. They shall also have written procedures documenting access to Board Certified Consultants to assist in making medical necessity determinations. Any decision to deny a service authorization request or to authorize a service in an amount, duration, or scope that is less than requested shall be made by a physical health or behavioral health care professional who has appropriate clinical expertise in treating the member's condition or disease or, in the case of long-term care services, a long-term care professional who has appropriate expertise in providing long-term care services.

42 CFR § 438.210(c) Each MCO/PIHP must notify the requesting provider, and give the enrollee written notice of any decision to deny or reduce a service authorization request, or to authorize a service in an amount, duration, or scope that is less than requested.

42 CFR § 438.210(d) Provide for the authorization decisions and notices as set forth in CFR § 438.210(d).

42 CFR § 438.210(e) Compensation to individuals or entities that conduct utilization management activities does not provide incentives to deny, limit, or discontinue medically necessary services.

CRA § 2.14.7, Notice of Adverse Benefit Determination Requirements, require MCOs to: CRA § 2.14.7.1 In accordance with 42 CFR § 438.210(c), the CONTRACTOR must notify the requesting provider, and give the enrollee written notice of any decision to deny a service authorization request, or to authorize a service in an amount, duration, or scope that is less than requested. The Notice of Adverse Benefit Determination must meet the requirements set forth in CRA § A.2.19.2.

CRA § 2.14.7.2 The CONTRACTOR shall comply with all member notice provisions in TennCare rules and regulations.

CRA § 2.14.7.3 The CONTRACTOR shall issue appropriate notice prior to any CONTRACTOR-initiated decision to reduce or terminate CHOICES or non-CHOICES nursing facility services and shall comply with all federal court orders, and federal and state laws and regulations regarding members' transfer or discharge from nursing facilities.

- Clearly document and communicate the reasons for each denial of a prior authorization request in a manner sufficient for the enrollee to understand the denial basis and decide about requesting reconsideration of or appealing the decision;
- Comply with all member notice provisions in TennCare rules and regulations; and
- Issue appropriate notice prior to any contractor-initiated decision to reduce or terminate CHOICES or non-CHOICES nursing facility services and shall comply with all federal court orders, and federal and state laws and regulations, regarding members' transfer or discharge from nursing facilities.

Structure and Operations Standards

CMS Requirement: This section should include a discussion of the standards that the state has established in the MCO/PIHP contracts for structure and operations, as required by 42 CFR, § 438(D)D. These standards should relate to the overall goals and objectives listed in the quality strategy's introduction. States may either reference the structure and operations provisions from the state's managed care contracts, or provide a summary description of such provisions. CMS recommends states minimize reference to contract language in the quality strategy. However, if the state chooses the latter option, the summary description must be sufficiently detailed to offer a clear picture of the specific contract provisions and be written in language that may be understood by stakeholders who are interested in providing input as part of the public comment process.

STATE STRUCTURE & OPERATIONS STANDARDS AS REQUIRED BY 42 CFR, PART 438, SUBPART D 42 CFR § 438.214 Provider Selection

42 CFR § 438.214(a) Written Policies and procedures for Selection and Retention of Providers.

CRA § 2.11.1.3.3 states the MCO must have in place written policies and procedures for the selection and retention of providers. These policies and procedures must not discriminate against particular providers that service high risk populations or specialize in conditions that require costly treatment.

42 CFR § 438.214(b)(1) Uniform credentialing and recredentialing policy that each MCO/PIHP must follow.

CRA § 2.11.9.1 - Credentialing of Contract Providers:

- The MCO must utilize the current NCQA Standards and Guidelines for the Accreditation of MCOs for the credentialing and recredentialing of licensed independent providers and provider groups with whom it contracts or employs and who fall within its scope of authority and action.
- The MCO must completely process credentialing applications from all types of providers (physical health, behavioral health, and long-term care providers) within 30 calendar days of receipt of a completed credentialing application, including all necessary documentation and attachments, and a signed provider agreement. "Completely process" means that the MCO shall approve and load approved applicants to its provider files in its claims processing system or deny the application and assure that the provider is not used by the MCO.
- The MCO must ensure all providers submitted to it by the delegated credentialing agent are loaded to its provider files and into its claims processing system within 30 days of receipt.

CRA § 2.11.10.2 - Credentialing of Non-Contract Providers

- The MCO must utilize the current NCQA Standards and Guidelines for the Accreditation of MCOs for the credentialing of licensed independent providers with whom it does not contract but with whom it has an independent relationship. An independent relationship exists when the MCO selects and directs its members to see a specific provider or group of providers.
- The MCO must completely process credentialing applications within 30 calendar days of receipt of a completed credentialing application, including all necessary documentation and attachments, and a signed contract/agreement if applicable. "Completely process" means that the MCO shall review, approve, and load approved applicants to its provider files in its claims processing system or deny the application and assure that the provider is not used by the MCO.
- The MCO must notify TennCare when it denies a provider credentialing application for program integrity-related reasons or otherwise limits the ability of providers to participate in the program for program integrity reasons.

CRA § 2.11.10.3 - Credentialing of Behavioral Health Entities

- The MCO must ensure each behavioral health provider's service delivery site meets all applicable requirements of law and has the necessary and current license/certification/accreditation/designation approval per state requirements.
- When individuals providing behavioral health treatment services are not required to be licensed or certified, it is the responsibility of the MCO to ensure, based on applicable state licensure rules and/or program standards, that they are appropriately educated, trained, qualified, and competent to perform their job responsibilities.

42 CFR § 438.214(d) MCOs/PIHPs may not employ or contract with providers excluded from Federal Health Care Programs.

CRA § 2.20.1.8 states, "The contractor, as well as its subcontractors and providers, whether contract or non-contract, shall comply with all federal requirements (42 CFR § 1002) on exclusion and debarment screening. All tax-reporting provider entities that bill and/or receive TennCare funds.....shall screen their owners and employees against the federal exclusion databases."

CRA § 2.20.3.6 states, "The contractor shall have provisions in its Compliance Plan regarding conducting monthly comparison of their provider files, including atypical providers, against the Social Security Master Death File, the General Services Administration (GSA) System for Award Management (SAM and the HHS-OIG List of Excluded Individuals/Entities (LEIE) and provide a report of the result of comparison to TENNCARE each month. The contractor shall establish an electronic database to capture identifiable information on the owners, agents and managing employees listed on providers' Disclosure forms."

CRA § 2.20.3.7 states, "The contractor shall have provisions in its Compliance Plan regarding performing a monthly check for exclusions of their owners, agents and managing employees. The contractor shall establish an electronic database to capture identifiable information on its owners, agents and managing employees and perform monthly exclusion checking. The contractor shall provide the State Agency with such database and a monthly report of the exclusion check."

42 CFR § 438.218 Enrollee Information

42 CFR § 438.218 Incorporate the requirements of 438.10

CRA § 2.17 incorporates the responses to 42 CFR § 438.10. Primary language is identified by the enrollment contractor at the time of each person's application for TennCare services. If the primary language is omitted from the enrollment files received by the MCO, the MCO staff then collects the information during new member calls. Requirements for the MCOs are as follows:

- Must submit all materials that will be distributed to members to TennCare for prior approval. This
 includes, but is not limited to member handbooks, provider directories, member newsletters,
 identification cards, fact sheets, notices, brochures, form letters, mass mailings, and system
 generated letters. Modifications to existing materials must also receive prior approval.
- All member materials must be worded at a sixth-grade reading level and must be clearly legible. They must also be available in alternative formats for persons with special needs at no expense to the member. Formats may include Braille, large print, and audio, depending on the needs of the member.
- All vital documents must be translated and available in Spanish. Within 90 calendar days of
 notification from TennCare, all vital documents must be translated and available to each Limited
 English Proficiency (LEP) group identified by TennCare that constitutes 5% of the TennCare
 population or 1,000 enrollees, whichever is less.
- All written member materials contain language and communication taglines and civil rights notices, which inform members that free oral interpretation is available for any language, free written translation and auxiliary aids or services are available upon request, and how to ask for help with their services. The language taglines are printed in the top 17 prevalent non-English languages in Tennessee. The taglines also comply with the 18-point font requirements.
- Electronic information and services are readily accessible and incorporate the Section 508 guidelines and Web Content Accessibility Guidelines (WCAG) 2.0 AA. The MCOs may provide member materials electronically or on their websites as long as it meets the following requirements: (1) the material/information must be placed on the MCO's website in a location that is prominent and readily accessible for applicants and members to link to from the MCO's home page; (2) the material/information must be provided in a format that can be electronically saved and printed; and (3) if a member or applicant requests that the MCO mail them a copy of the material/information, the MCO must mail free of charge the material/information to them within five (5) days of that request.
- The MCO must provide written notice to members of any changes in policies or procedures described in written materials previously sent to members. They must provide written notice at least 30 days before the effective date of a request.
- The contractor must use the approved Glossary of Required Spanish Terms in the Spanish translation of all member materials.
- All educational materials must be reviewed and updated concurrently with the update of the Clinical Practice Guidelines to assure the materials reflect current evidence-based information.

• The MCO must develop a member handbook based on a template provided by TennCare and update it periodically (at least annually). It must be distributed within 30 calendar days of receipt of notice of enrollment in the MCO or prior to enrollees' enrollment effective date and at least annually thereafter. Members must receive a revised member handbook whenever material changes are made.

CRA § 2.17.4.6 requires that each member handbook include the following:

- Table of Contents.
- Explanation of how members will be notified of member-specific information such as effective date of enrollment, PCP assignment, and care coordinator assignment for CHOICES members or support coordinator assignment for ECF CHOICES members.
- Explanation of how members can request to change PCPs.
- Description of services provided including benefit limits, the consequences of reaching a benefit limit, non-covered services, and use of non-contract providers, including that members are not entitled to a fair hearing about non-covered services and that members shall use contract providers except in specified circumstances.
- Explanation that prior authorization is required for some services, including non-emergency services provided by a non-contract provider, and that service authorization is required for all long-term care services; that such services will be covered and reimbursed only if such prior authorization/service authorization is received before the service is provided; that all prior authorizations/service authorizations are null and void upon expiration of a member's TennCare eligibility; and that the member shall be responsible for payment for any services provided after the member's eligibility has expired.
- Descriptions of the Medicaid Benefits, Standard Benefits, and the covered long-term care services for CHOICES and ECF CHOICES members, by CHOICES group and ECF CHOICES group.
- Provide information regarding ECF CHOICES as specified in a template provided by TennCare.
- Description of TennCare cost sharing or patient liability responsibilities including an explanation that providers and/or the CONTRACTOR may utilize whatever legal actions are available to collect these amounts. Further, the information shall specify the instances in which a member may be billed for services, and shall indicate that the member may not be billed for covered services except for the amounts of the specified TennCare cost sharing or patient liability responsibilities and explain the member's right to appeal in the event that they are billed for amounts other than their TennCare cost sharing or patient liability responsibilities. The information shall also identify the potential consequences if the member does not pay his/her patient liability, including loss of the member's current nursing facility provider, disenrollment from CHOICES or ECF CHOICES, and, to the extent the member's eligibility depends on receipt of long-term care services, loss of eligibility for TennCare.
- Information about preventive services for adults and children, including TennCare Kids; a listing of covered preventive services; and notice that preventive services are at no cost and without cost sharing responsibilities.
- Procedures for obtaining required services, including procedures for obtaining referrals to specialists as well as procedures for obtaining referrals to non-contract providers. The handbook shall advise members that if they need a service that is not available from a contract provider or MCO, for certain reasons, including, moral or religious reasons, they will be referred to a noncontract provider and any copayment requirements would be the same as if this provider were a contract provider.

- Information on the CHOICES program, including a description of the CHOICES groups; eligibility for CHOICES; enrollment in CHOICES, including whom to contact at the MCO regarding enrollment in CHOICES; enrollment targets for Group 2 and Group 3 (excluding Interim Group 3), including reserve capacity and administration of waiting lists; and CHOICES benefits, including benefit limits, the individual cost neutrality cap for Group 2, and the expenditure cap for Group 3.
- Information on the ECF CHOICES program including a description of the ECF CHOICES groups, eligibility for ECF CHOICES, enrollment in ECF CHOICES including who to contact at the MCO regarding enrollment in ECF CHOICES, and ECF CHOICES benefits including benefit limits and the individual expenditure caps for ECF CHOICES.
- Information on care coordination for CHOICES members, including but not limited to the role of the care coordinator, level of care assessment and reassessment, comprehensive assessment and reassessment, and care planning, including the development of a plan of care for members in CHOICES Groups 2 and 3.
- Information on support coordination for ECF CHOICES members, including but not limited to the role of the support coordinator, level of care assessment and reassessment, needs assessment and reassessment, and care planning, including the development of a person-centered support plan.
- Information on the right of CHOICES and ECF CHOICES members to request an objective review by the State of their need's assessment and/or care planning processes and how to request such a review.
- Information regarding consumer direction of eligible CHOICES and ECF CHOICES HCBS, including but not limited to the roles and responsibilities of the member or the member's representative, the services that can be directed, the member's right to participate in or voluntarily withdraw from consumer direction at any time, the role of and services provided by the FEA, and a statement that voluntary or involuntary withdrawal from consumer direction will not affect a member's eligibility for CHOICES and ECF CHOICES.
- Explanation of emergency services and procedures on how to obtain emergency services both in and out of the contractor's service area, including but not limited to an explanation of post-stabilization services, the use of 911, locations of emergency settings, and locations for post-stabilization services.
- Information on how to access the primary care provider on a 24-hour basis as well as the 24-hour nurse line. The handbook may encourage members to contact the PCP or 24-hour nurse line when they have questions as to whether they should go to the emergency room.
- Information on how to access a care coordinator, including the ability to access a care coordinator after regular business hours through the 24-hour nurse triage/advice line. Notice of the right to file a discrimination complaint as provided for by applicable federal and state civil rights laws, including but not limited to Title VI of the Civil Rights Act of 1964, the Age Discrimination Act of 1975, Title IX of the Education Amendments of 1972, Section 504 of the Rehabilitation Act of 1973, and Titles II and III of the Americans with Disabilities Act of 1990, as well as a complaint form on which to do so. The notice must be considered a Vital Document and shall be available at a minimum in the English and Spanish languages. Also included are the language and communication taglines, which inform members that free oral interpretation is available for any language, free written translation and auxiliary aids or services are available upon request, and how to ask for help with their services. The language taglines are printed in the top 17 prevalent non-English languages in Tennessee. In accordance with the regulations, the taglines comply with the 18-point font requirements.
- Information about the Long-Term Care Ombudsman Program

- Information about the CHOICES and ECF CHOICES consumer advocate, including but not limited to the role of the consumer advocate in the CHOICES and Employment and Community First CHOICES program and how to contact the consumer advocate for assistance.
- Information about how to report suspected abuse, neglect, and exploitation of members who are adults (see TCA 71-6-101 et seq.) and suspected brutality, abuse, or neglect of members who are children (see TCA 37-1-401 et seq. and TCA 37-1-601 et seq.), including the phone numbers to call to report suspected abuse/neglect.
- Complaint and appeal procedures.
- Notice that in addition to the member's right to file an appeal directly to TennCare for adverse actions taken by the MCO, the member shall have the right to request reassessment of eligibility related decisions directly to TennCare.
- Written policies on member rights and responsibilities, pursuant to 42 CFR § 438.100 and NCQA's Standards and Guidelines for the Accreditation of MCOs.
- Written information concerning advance directives as described in 42 CFR § 489 Subpart I and in accordance with 42 CFR § 422.128.
- Notice that enrollment in the contractor's MCO invalidates any prior authorization for services granted by another MCO but not utilized by the member prior to the member's enrollment into the contractor's MCO and notice of continuation of care when entering the contractor's MCO as described in § 2.9.2 of this Agreement.
- Notice to the member that it is his or her responsibility to notify the MCO, TennCare, and Department of Human Services (DHS) (or for SSI eligibles, SSA) each and every time the member moves to a new address and that failure to notify DHS (or for SSI eligibles, SSA) could result in the member not receiving important eligibility and/or benefit information.
- Notice that a new member may request to change MCOs at any time during the 45-calendar day period immediately following their initial enrollment in an MCO, subject to the capacity of the selected MCO to accept additional members and any restrictions limiting enrollment levels established by TennCare. This notice must include instructions on how to contact TennCare to request a change.
- Notice that the member may change MCOs at the next choice period and shall have a 45-calendar day period immediately following the enrollment, as requested during said choice period, in a new MCO to request to change MCOs, subject to the capacity of the selected MCO to accept additional enrollees and any restrictions limiting enrollment levels established by TennCare. This notice shall include instructions on how to contact TennCare to request a change.
- Notice that the member has the right to ask TennCare to change MCOs based on hardship, the circumstances which constitute hardship, explanation of the member's right to file an appeal if such request is not granted, and how to do so.
- Notice of the enrollee's right to terminate participation in the TennCare program at any time with instructions to contact TennCare for termination forms and additional information on termination.
- TennCare and MCO member services toll-free telephone numbers, including the TennCare hotline, the MCO's member services information line, and the MCO's 24/7 nurse triage/advice line with a statement that the member may contact the MCO or TennCare regarding questions about the TennCare program, including CHOICES and ECF CHOICES, as well as the service/information that may be obtained from each line.
- Information educating members of their rights and necessary steps to amend their data in accordance with HIPAA regulations and state law.
- Directions on how to request and obtain information regarding the "structure and operation of the MCO" and "physician incentive plans."
- Information that the member has the right to receive information on available treatment options

and alternatives, presented in a manner appropriate to the member's condition and ability to understand.

- Information that the member has the right to be free from any form of restraint or seclusion used as a means of coercion, discipline, convenience, or retaliation.
- Information on appropriate prescription drug usage.
- Any additional information required in accordance with NCQA's Standards and Guidelines for the Accreditation of MCOs.

Provider Directory requirements, listed in CRA § 2.17.8, are as follows:

- The MCO must distribute information regarding general provider directories to new members within 30 calendar days of receipt of notification of enrollment in the MCO or prior to the member's enrollment effective date. Such information must include how to access the provider directory, including the right to request a hard copy and to contact the member services line to inquire regarding a provider's participation in the network. Members receiving a hard copy of the provider directory must be advised that the network may have changed since the directory was printed and told how to access current information regarding participating providers.
- The MCO must provide information regarding the CHOICES or ECF CHOICES provider directory to each CHOICES or ECF CHOICES member as part of the face-to-face visit (for members enrolled through the SPOE) or face-to-face intake visit (for current members) as applicable, but not more than 30 days from notice of CHOICES enrollment. Such information shall include how to access the CHOICES or ECF CHOICES provider directory, including the right to request a hard copy and to contact the member services line to inquire regarding a provider's participation in the network. Members receiving a hard copy of the CHOICES or ECF CHOICES provider directory shall be advised that the network may have changed since the directory was printed, and how to access current information regarding the MCO's participating providers.
- The MCO is also responsible for maintaining updated provider information in an online searchable electronic general provider directory and an online searchable electronic CHOICES and ECF CHOICES provider directory. A PDF copy of the hard copy version will not meet this requirement. The online searchable version of the general provider directory and the CHOICES or ECF CHOICES provider directory shall be updated on a daily basis during the business week. In addition, the MCO must make available upon request, in hard copy format, a complete and updated general provider directory to all members and an updated CHOICES or ECF CHOICES provider directory to CHOICES or ECF CHOICES members. The hard copy of the general provider directory and the CHOICES or ECF CHOICES provider directory shall be updated at least on an annual basis. Members receiving a hard copy and/or accessing a PDF version of the hard copy on the MCO's website of the general provider directory or the CHOICES provider directory was printed and told how to access current information regarding participating providers, including the searchable electronic version of the general provider directory and the CHOICES or ECF CHOICES provider directory was printed and told how to access well as the member services line.
- Provider directories (including the general provider directory, the CHOICES provider directory and the Employment and Community First CHOICES provider directory) and any revisions thereto, must be submitted to TennCare for written approval prior to distribution to enrollees. The text of the directory must be in the format prescribed by TennCare. In addition, the provider information used to populate the provider directory must be submitted as a TXT file or such format as otherwise approved in writing by TennCare and be produced using the same extract process as the actual provider directory.

- The MCO must develop and maintain a general provider directory, which shall be made available to all members. The provider directory must be posted on the MCC website and provided in hard copy upon request of the member. Members must be advised in writing regarding how to access the provider directory, including the right to request a hard copy and to contact the member services line to inquire regarding a provider's participation in the network. Members receiving a hard copy of the provider directory must be advised that the network may have changed since the directory was printed and told how to access current information regarding participating providers. The online version of the provider directory shall be updated on a daily basis. The general provider directory must include the following: names, locations, telephone numbers, web site; office hours, and non-English languages spoken and cultural capabilities by contract PCPs and specialists; whether the provider's office/facility has accommodations for people with physical disabilities, including offices, exam room(s) and equipment; identification of providers accepting new patients; identification of whether or not a provider performs TennCare Kids screens; Specialty, as appropriate; hospital listings, including locations of emergency settings and post-stabilization services, with the name, location, and telephone number of each facility/setting; and a prominent notice that CHOICES or ECF CHOICES members should refer to the CHOICES or ECF CHOICES provider directory for information on long-term services and supports providers.
- The MCO shall develop and maintain a CHOICES and ECF CHOICES provider directory that includes • long-term care providers. The CHOICES and ECF CHOICES provider directory, shall be made available to all CHOICES or ECF CHOICES members and applicants, as applicable, shall include the following: nursing facility listings with the name, location, and telephone number of each facility; community-based residential alternatives, by type, with the name, location, and telephone number of each facility; and a listing of other (non-residential) CHOICES and ECF CHOICES HCBS providers with the name, location, telephone number, and type of services by county of each provider. The CHOICES and ECF CHOICES provider directory shall be posted on the MCO's website and provided in hard copy upon request of the member. Members shall be advised in writing regarding how to access the CHOICES and ECF CHOICES provider directory, including the right to request a hard copy and to contact the MCO's member services line to inquire regarding a provider's participation in the MCO's network. Members receiving a hard copy of the CHOICES or ECF CHOICES provider directory shall be advised that the MCO's network may have changed since the directory was printed, and how to access current information regarding the MCO's participating providers. The online version of the CHOICES and ECF CHOICES provider directory shall be updated a minimum of three (3) days a week.

42 CFR § 438.224 Confidentiality

42 CFR § 438.224 Individually identifiable health information is closed in accordance with Federal privacy requirements.

Individually identifiable health information is used and disclosed in accordance with HIPAA privacy requirements (CRA § 2.23.2.1).

42 CFR § 438. 226 Enrollment and Disenrollment

42 CFR § 438.226 Each MCO/PIHP complies with the enrollment and disenrollment requirements and limitations in § 438.56

CRA § 2.5.3 states that the MCO must not request disenrollment of an enrollee for any reason, and TennCare shall not disenroll members for any of the following reasons:

- Adverse changes in the enrollee's health;
- Pre-existing medical or behavioral health conditions;
- High cost medical or behavioral health bills;
- Failure or refusal to pay applicable TennCare cost sharing responsibilities, except when this results in loss of eligibility for TennCare;
- Enrollee's utilization of medical or behavioral health services;
- Enrollee's diminished mental capacity; or
- Enrollee's uncooperative or disruptive behavior resulting from his or her special needs (except when his or her continued enrollment in the MCO seriously impairs the entity's ability to furnish services to either this particular enrollee or other enrollees).

42 CFR § 438.228 Grievance Systems

42 CFR § 438.228(a) Grievance system meets the requirements of § 438 (F)

42 CFR § 438.228(b) If applicable, random State reviews of notice of action designation to ensure notification of enrollees in a timely manner

CRA § 2.19.3 outlines all requirements related to appeals as stated below:

- The MCO must have a contact person who is knowledgeable of appeal procedures and shall direct all appeals, whether the appeal is verbal, or the member chooses to file in writing, to TennCare. Should a member choose to appeal in writing, the member shall be instructed to file via mail or fax to the designated TennCare P.O. Box or fax number for medical appeals.
- The MCO must have sufficient support staff (clerical and professional) available to process appeals in accordance with TennCare requirements related to the appeal of adverse actions affecting a TennCare member. The MCO must notify TennCare of the names of appointed staff members and their phone numbers. Staff must be knowledgeable about applicable state and federal law, TennCare rules and regulations, and all court orders and consent decrees governing appeal procedures, as they become effective.
- The MCO must educate its staff concerning the importance of the appeals procedure, the rights of the member, and the time frames in which action must be taken by the MCO regarding the handling and disposition of an appeal.
- The MCO must identify the appropriate internal individual or body having decision-making authority as part of the appeal procedure.
- The MCO must have the ability to take telephone appeals and accommodate persons with disabilities during the appeals process. Appeal forms shall be available at each service site and by contacting the MCO. However, members shall not be required to use a TennCare-approved appeal form in order to file an appeal.
- Upon request, the MCO must provide members a TennCare approved appeal form(s).
- The MCO must provide reasonable assistance to all appellants during the appeal process.
- At any point in the appeal process, TennCare has the authority to remove a member from the MCO when it is determined that such removal is in the best interest of the member and TennCare.
- The MCO must require providers to display notices of members' right to appeal adverse actions affecting services in public areas of each facility in accordance with TennCare rules and regulations. The MCO must ensure that providers have correct and adequate supply of public notices.
- Neither the MCO nor TennCare shall prohibit or discourage any individual from testifying on behalf of a member.
- The MCO must ensure compliance with all notice requirements and notice content requirements specified in applicable state and federal law, TennCare rules and regulations, and all court orders and consent decrees governing notice and appeal procedures, as they become effective.
- TennCare may develop additional appeal process guidelines or rules, including requirements as to content and timing of notices to members, which must be followed by the MCO. However, the MCO must not be precluded from challenging any judicial requirements, and to the extent judicial requirements that are the basis of such additional guidelines or rules are stayed, reversed, or otherwise rendered inapplicable, the MCO must not be required to comply with such guidelines or rules during any period of such inapplicability.
- The MCO must provide general and targeted education to providers regarding expedited appeals (described in TennCare rules and regulations), including when an expedited appeal is appropriate, and procedures for providing written certification thereof.

- The MCO must require providers to provide written certification regarding whether a member's appeal is an emergency upon request by a member prior to filing such appeal, or upon reconsideration of such appeal by the MCO when requested by TennCare.
- The MCO must provide notice to contract providers regarding provider responsibility in the appeal process, including but not limited to, the provision of medical records and/or documentation.
- The MCO must urge providers who feel they cannot order a drug on the TennCare Preferred Drug List to seek prior authorization in advance, as well as to take the initiative to seek prior authorization or change or cancel the prescription when contacted by a member or pharmacy regarding denial of a pharmacy service due to system edits (e.g., therapeutic duplication, etc.).
- Member eligibility and eligibility-related grievances and appeals (including but not limited to longterm care eligibility and enrollment), including termination of eligibility, effective dates of coverage, and the determination of premium, copayment, and patient liability responsibilities shall be directed to TennCare.

42 CFR § 438.230 Subcontractual Relationships and Delegation

42 CFR § 438.230(c)(1i) Each MCO/PIHP must oversee and be accountable for any delegated functions and responsibilities

In accordance with contractual requirements, MCOs must monitor all delegated functions to ensure that they are in compliance with all regulations (CRA 2.26.1).

42 CFR § 438.230(b)(1) Before any delegation, each MCO/PIHP must evaluate prospective subcontractor's ability to perform.

All MCOs must evaluate prospective subcontractors' ability to perform the activities to be delegated in accordance with contractual requirements (CRA 2.26.1.1).

42 CFR § 438.230(b)(2)(i)(ii) Written agreement that specifies the activities and report responsibilities delegated to the subcontractor; and provides for revoking delegation or imposing other sanctions if the subcontractor's performance is inadequate.

MCOs must require that all delegated agreements be in writing and specify the activities and report responsibilities delegated to the subcontractor. Contracts require that delegation may be revoked, or sanctions applied if the subcontractor's performance is inadequate (CRA § 2.26.1.2).

42 CFR § 438.230(b)(3) Monitoring of subcontractor performance on an ongoing basis

MCOs must monitor all subcontractors on an ongoing basis and subject them to formal review, on at least an annual basis, consistent with NCQA standards and state MCO laws and regulations (CRA § 2.26.1.4).

42 CFR § 438.230(b)(4) Corrective action for identified deficiencies or areas for improvement

MCOs must identify deficiencies or areas for improvement and require subcontractors to take corrective action as necessary (CRA § 2.26.1.5).

Measurement and Improvement Standards

CMS requirement: This section should include a discussion of the standards that the state has established in the MCO/PIHP contracts for measurement and improvement, as required by 42 CFR § 438(D). These standards should relate to the overall objectives listed in the quality strategy's introduction. States may either reference the measurement and improvement provisions from the state's managed care contracts or provide a summary description of such provisions. CMS recommends states minimize reference to contract language in the quality strategy. However, if the state chooses the latter option, the summary description must be sufficiently detailed to offer a clear picture of the specific contract provisions and be written in language that may be understood by stakeholders who are interested in providing input as part of the public comment process.

STATE MEASUREMENT & IMPROVEMENT STANDARDS AS REQUIRED BY 42 CFR, PART 438, SUBPART D

42 CFR § 438.236 Practice Guidelines

438.236(b) Practice guidelines: 1) are based on valid and reliable clinical evidence or a consensus of health care professionals in the particular field; 2) consider the needs of enrollees; 3) are adopted in consultation with contracting health care professionals; and 4) are reviewed and updated periodically, as appropriate.

CRA § 2.15.4 states that the MCO must utilize evidence-based clinical practice guidelines in its Population Health Programs. Wherever possible, MCOs utilize nationally recognized clinical practice guidelines. On occasion, tools for standardized specifications for care to assist practitioners and patient decisions about appropriate care for specific clinical circumstances are developed through a formal process and are based on authoritative sources that include clinical literature and expert consensus. The guidelines must be reviewed and revised whenever the guidelines change and at least every two years. The MCO is required to maintain an archive of its clinical practice guidelines for a period of five years. Such archive must contain each clinical guideline as originally issued so that the actual guidelines for prior years are retained for program integrity purposes. All MCOs are required to be NCQA accredited. As part of the accreditation survey, files are reviewed to assure that the NCQA requirements for clinical practice guidelines are met.

It should be noted that TennCare defines evidenced-based practice as a clinical intervention that has demonstrated positive outcomes in several research studies to assist consumers in achieving their desired goals of health and wellness. Implied in that definition is that the evidence-based guidelines will incorporate the enrollee's needs and interests as part of the development of evidence-based guidelines.

438.236(c) Dissemination of practice guidelines to all providers, and upon request, to enrollees

All MCOs are required to be NCQA accredited. As part of the accreditation survey, files are reviewed to assure that the NCQA requirements for clinical practice guidelines are met.

42 CFR 438.240 Quality Assessment and Performance Improvement Program

438.240(a) Each MCO and PIHP must have an ongoing quality assessment and performance improvement program.

CRA Section 2.15 addresses the Quality Assessment and Performance Improvement standards for the MCOs. They must:

- Receive and maintain accreditation from NCQA.
- Have a written program that clearly defines its quality structures and processes and assigns responsibility to appropriate individuals.
- Use NCQA standards as a guide and include a plan for improving patient safety.
- Address physical health, behavioral health, and long-term care services.
- Be accountable to the MCC Board of Directors and executive management team.
- Have substantial involvement of a designated physician and designated behavioral health practitioner.
- Have a Quality Improvement (QI) Committee that oversees the QI functions.
- Have an annual work plan.
- Have dedicated staff as well as data and analytical resources.
- Evaluate the program annually and update as appropriate.
- Make all information available to providers and members.
- Make performance data available to providers and members.
- Use results of activities to improve the quality of physical health, behavioral health, and long-term care service delivery with appropriate input from providers and members.
- Take appropriate action to address service delivery, provider, and other QI issues as they are identified.
- Participate in workgroups hosted by TennCare and agree to establish and implement policies and procedures, including billing and reimbursement, in order to address specific quality concerns.
 Collect data on race and otherisity.
- Collect data on race and ethnicity.
- Include QM/QI activities to improve healthcare disparities identified through data collection.
- Have a QM/QI committee which must include medical, behavioral health, and long-term care staff as well as contract providers, including medical, behavioral, and long-term care. This committee analyzes and evaluates results, recommends policy decisions, and ensures participation of providers. It must also review and approve the QM/QI program description, annual evaluation, and associated work plan prior to submission to TennCare.

438.240(b)(1) and 438.240(d) Each MCO and PIHP must conduct PIPs and measure and report to the state its performance. List out PIPs in the quality strategy.

CRA 2.15.3 – Performance Improvement Projects (PIPs) – requires that each MCO must perform at least two clinical and three non-clinical PIPs. The two clinical PIPs must include one in the area of behavioral health that is relevant to bipolar disorder, major depression, or schizophrenia and one in the area of either child health or perinatal (prenatal/postpartum) health.

One of the three non-clinical PIPs must be in the area of long-term care. The MCOs must use existing processes, methodologies, and protocols, including the CMS protocols. Beginning in 2017, a PIP in the area of EPSDT is also required. CMS protocols must be followed for all PIPs.

438.240(b)(2) and 438.240(c) Each MCO and PIHP must measure and report performance measurement data as specified by the State. List out performance measures in the quality strategy.

CRA 2.15.6 states that MCOs must complete all HEDIS measures designated by NCQA as relevant to Medicaid. Due to a Dental carve-out, the dental measures are excluded. Measure results are reported separately for each Grand Region of the state. MCOs must use the Hybrid methodology (i.e., gathered from administrative and medical record data) as the data collection method for any Medicaid HEDIS measure containing Hybrid specifications as identified by NCQA. The MCOs must contract with an NCQA certified HEDIS auditor to validate the processes of the MCO in accordance with NCQA requirements. Audited HEDIS results are submitted both to TennCare and to the EQRO, who then provides a written report to TennCare. See Attachment V for a list of all HEDIS measures.

438.240(b)(3) Each MCO and PIHP must have mechanisms to detect both underutilization and overutilization of services.

CRA Section 2.14, Utilization Management (UM), requires MCOs to provide for methods of assuring the appropriateness of inpatient care. Such methodologies must be based on individualized determinations of medical necessity in accordance with UM policies and procedures and, at a minimum, must include:

- Pre-admission certification process for non-emergency admissions;
- A concurrent review program to monitor and review continued inpatient hospitalization, length of stay, or diagnostic ancillary services regarding their appropriateness and medical necessity.
- Admission review for urgent and/or emergency admissions, on a retroactive basis when necessary, in
 order to determine if the admission is medically necessary and if the requested length of stay for the
 admission is reasonable based upon an individualized determination of medical necessity. Such
 reviews must not result in delays in the provision of medically necessary urgent or emergency care.
- Restrictions against requiring pre-admission certification for admissions for the normal delivery of children; and
- Prospective review of same day surgery procedures.
- The UM Program, including the UM Program description, associated work plan and annual evaluation shall address Emergency Department (ED) utilization and ED diversion efforts. (CRA 2.14.1.3).

MCOs must have in place, and follow, written policies and procedures for processing requests for initial and continuing prior authorizations of services and have in effect mechanisms to ensure consistent application of review criteria for prior authorization decisions (CRA 2.14.2.1).

Any decision to deny a service authorization request or to authorize a service in an amount, duration, or scope that is less than requested shall be made by a physical health or behavioral health care professional who has appropriate clinical expertise in treating the member's condition or disease or, in the case of long-term care services, a long-term care professional who has appropriate expertise in providing long-term care services (CRA 2.14.1.8).

MCOs must not place maximum limits on the length of stay for members requiring hospitalization and/or surgery. MCOs may not employ and shall not permit others acting on their behalf to employ, utilization control guidelines or other quantitative coverage limits, unless supported by an individualized determination of medical necessity based upon the needs of each member and his/her medical history (CRA 2.14.1).

MCOs must have mechanisms in place to ensure that required services are not arbitrarily denied or reduced in amount, duration, or scope solely because of the diagnosis, type of illness, or condition (CRA 2.14.1.10).

438.240(b) (4) Each MCO and PIHP must have mechanisms to assess the quality and appropriateness of care furnished to enrollees with special health care needs.

MCOs are contractually required to have in place a written Quality Management/Quality Improvement program that describes all of the mechanisms that they have in place for assessing the quality and appropriateness of care for all enrollees, including those with special health care needs (CRA 2.15).

438.240(e) Annual review by the State of each quality assessment and improvement program. If the state requires that an MCO or PIHP have in effect a process for its own evaluation of the impact and effectiveness of its quality assessment and performance improvement program, indicate this in the quality strategy.

The MCO quality assessment and improvement programs are reviewed in multiple ways. The first is the NCQA Accreditation Review that occurs for all health plans every three years. The second review is done annually by the EQRO and includes the following:

- Policies and procedures ensuring coordination between physical, behavioral health, and long-term care (LTC) services by including the following key elements:
 - Screening for behavioral health needs
 - o Referral to physical health, behavioral health, and LTC providers
 - Screening for LTC needs
 - o Confidentiality
 - Exchange of information
 - o Assessment
 - o Treatment plan development
 - \circ Collaboration
 - Case management (CM) and Population Health (PH)
 - o Provider training
 - o Monitoring implementation and outcomes
 - Encourages PCPs and other providers to use state-approved behavioral health screening tool
 - Processes in place to assure that members discharged from psychiatric inpatient hospitals and psychiatric residential treatment facilities are evaluated for mental health CM services and provided with appropriate behavioral health follow-up services.
- Process in place to identify and enroll eligible members in each PH program including CHOICES and Employment and Community First CHOICES members, through the same process used or identification of non-CHOICES and Employment and Community First CHOICES members and the CHOICES non-Employment and Community First CHOICES care coordination process or Employment and Community First CHOICES support coordination process.
- Processes to assure that each Population Health program includes the development of program descriptions that serve as the outline for all activities and interventions in the program. Condition monitoring, patient adherence to the program, consideration of other co-morbidities and condition related lifestyle issues are addressed.

- Processes to assure that PH program descriptions address how the CHOICES care-coordinator or Employment and Community First support coordinator will receive notification of the member's participation, information collected about the member, and educational materials given to the member.
- Processes to identify CHOICES and Employment and Community First CHOICES member needs when they are in transition between MCOs. Must ensure that a comprehensive assessment is immediately conducted, the plan of care is updated, and the changes in services are implemented within 10 days of the MCO becoming aware of the change in needs.
- Processes for ensuring that members transitioning from a nursing facility to a community based residential alternative or to live with a relative or other caretaker, the care coordinator or support coordinator, as applicable, makes contact with the member within the first 24 hours of transition and visits the member in his/her new residence within seven days of transition.
- Processes to assure the MCO conducts a CHOICES or Employment and Community First CHOICES level of care assessment at least annually and within five business days of awareness of a change in a member's functional or medical status that could potentially affect eligibility.

Quality Improvement staff receives many different reports from the health plans that are due at various times of the year. These include, but are not limited to:

- EPSDT Annual Community Outreach Plan and subsequent quarterly reports.
- Annual Quality Report that outlines major initiatives conducted by the health plan.
- Population Health Program reports both quarterly and annually.

Additionally, there are collaborative workgroups that address specific topics and includes individuals from all health plans; monthly meetings with the MCO Quality Director's; and site visits with the health plans at least annually.

42 CFR 438.242 Health Information Systems

438.242(a) Each MCO and PIHP must maintain a health information system that can collect, analyze, integrate, and report data and provide information on areas including, but not limited to, utilization, claims, grievances and appeals, and disenrollments for other than loss of Medicaid eligibility.

By contract, each MCO must maintain all information related to interactions with enrollees and providers, including complaints and appeals. Each MCO is also required by contract to maintain all information and/or encounter information for providers with whom the MCO has a capitated arrangement both current and historical. Each MCO is also required to maintain all records and information related to member health status and outcomes.

438.242(b) (1) Each MCO and PIHP must collect data on enrollee and provider characteristics and on services furnished to enrollees.

By contract, each MCO is required to maintain all member enrollment and other information, both current and historical. By contract, each MCO is required to maintain all claims information and/or encounter information and all authorization and care coordination both current and historical.

438.242(b) (2) Each MCO and PIHP must ensure data received is accurate and complete.

By contract, each MCO is responsible for ensuring that the level of care is accurate and complete and reflects the member's current medical and functional status based on information gathered and/or claims and encounters submitted.

SECTION V: IMPROVEMENT AND PARTICIPATION IN PCMH

Interventions with Goals

CMS Requirement: Describe, based on the results of assessment activities, how the state will attempt to improve the quality of care delivered by MCOs and PIHPs through interventions such as, but not limited to:

- Cross state agency collaborative
- Pay-for-performance or value-based purchasing initiatives
- Accreditation requirements
- Grants
- Disease management programs
- Changes in benefits for enrollees
- Provider network expansion, etc.

Describe how the state's planned interventions tie to each specific goal and objective of the quality strategy.

PLANNED INTERVENTIONS' ALIGNMENT WITH QUALITY STRATEGY GOALS AND OBJECTIVES		
GOAL: ACCESS TO CARE		
OBJECTIVE	INTERVENTION	
Adult's access to preventive/ ambulatory health services	Distribution of Member Materials: MCOs distribute a large number of educational and informational materials to their membership, including but not limited to member handbooks, newsletters, fact sheets, and brochures. Each MCO is required to receive prior written approval from TennCare of all materials that are distributed to members, whether developed by the MCOs or their contractors. TennCare staff reviews the submitted materials for both clinical and programmatic content and either approves or denies them within 15 calendar days from the date of submission. QI staff works closely with the MCOs regarding continual quality improvement of materials developed.	
Children & adolescents' access to primary care	MCC EPSDT (TennCare Kids) Collaborative: The Division of Quality Improvement will continue to host ad hoc MCC EPSDT (TennCare Kids) collaborative meetings that include representatives from all MCOs, the Dental Benefits Manager, the Department of Health, and the TN Chapter of the AAP. This group addresses ways of reaching out to TennCare enrollees who are under the age of 21 as well as to their families.	
Children and adults visit doctor/clinic when first seeking care as opposed to hospital/ED	Strategic Planning: Annually, the Division of Quality Improvement staff, in collaboration with Qsource and the Division of Healthcare Informatics, reviews and analyzes all data coming into the Division of Quality Improvement through MCC reporting and other areas. At that time, and in subsequent meetings, decisions are made about areas of performance that need additional emphasis. In 2017, staff expanded strategies to address excessive Emergency Department utilization and continued these through 2019. The strategies included:	

 Identified opportunities for improvement that eliminated the MCO self-report in lieu of an automated ED claims report along with individual medical record reviews for the top 5 ED utilizers by health plan and region;
 Changed medical record reviews from semi-annually to quarterly for timelier results;
 Added additional fields to the ED database in order to trend the data by member and to compare member utilization rankings from quarter to quarter;
 Placed a strong focus on members who appear in multiple quarterly reports as high utilizers and those that did not receive outreach attempts from the MCOs;
 Enhanced the sampling methodology;
 Established a target population of the top five ED utilizers for each MCO by region and began auditing MCO records for these individuals; and
 Continued conducting medical record reviews and determining if appropriate interventions were conducted by the MCOs.
 In 2019, QI continued medical record reviews of the top five ED utilizers for each MCO by region on a quarterly basis with a focus on case management outreach to members. A MCO ED Diversion Collaborative and Operational Workgroup was established in late 2017 to allow the MCO's to collaborate and share best practices to encourage appropriate utilization of the Emergency Department

GOAL: QUALITY OF CARE		
Diabetes	TennCare has included the HEDIS Comprehensive Diabetes Care Measures for Retinal Eye Exams, Nephropathy, and Blood Pressure <140/90 in the list of measures for which the MCOs can receive a pay for performance incentive. Likewise, the MCOs have included this measure in their Provider Pay for Performance program.	
Timeliness of Prenatal Care	TennCare has included the HEDIS Timeliness of Prenatal Care Measure in the list of measures with which the MCOs can receive a pay for performance incentive. Likewise, the MCOs have included this measure in their Provider Pay for Performance program. <u>Department of Health Perinatal Advisory Committee</u> : The Quality Improvement TennCare Kids Quality Unit participates on the Department of Health's Perinatal Advisory Committee. The committee continues to meet on a semi-annual basis to address Neonatal Abstinence Syndrome, Post-neonatal Follow-up, Baby and Me Tobacco Free, Safe Sleep, Breastfeeding, the Tennessee Infant Mortality Reduction Strategic Plan, Certificate of Need Changes, Mothers' Milk Bank of Tennessee, and issues identified by the Regional Perinatal Centers. A new workgroup is reviewing and revising the Educational Objectives for Nurses.	
Breast and Cervical Cancer Screening	Breast and Cervical Cancer Screening Program: This program provides breast and cervical cancer screening to eligible women and diagnostic follow-up tests for those with suspicious results. Women diagnosed with breast or cervical cancer or pre-cancerous conditions for these cancers are enrolled for treatment coverage through TennCare. The mission of the program is to reach and serve lower income uninsured or underinsured women for these basic preventive health screening exams.	
Quality of Care Concerns	Quality of Care Concerns and Critical Incident Process: The Division of Quality Improvement receives notification of quality of care concerns regarding enrollees that are sent directly to TennCare. These concerns are addressed in a variety of ways – through calls to the person submitting the concern, correspondence with the MCOs, or referrals to other agencies. Quality of care concerns may also be received from other Divisions within TennCare. Home Health Agency (HHA) critical incidents are also sent directly to TennCare from the MCOs. These incidents are investigated and addressed through action taken by the agency involved or through other State agencies, action taken by the MCOs, corrective action as indicated, and follow-up actions. Quality of Care Concerns and Critical incidents related to the LTSS population are forwarded to the TennCare LTSS Division, for notification purposes.	

	Asthma Medication Management Project: TennCare staff participates in a statewide asthma workgroup. The goal of the workgroup is to reduce the number of Emergency Department (ED) visits for children that are due to asthma related complications. The workgroup is convened by the Department of Health and is composed of TennCare staff as well as staff from MCOs, hospitals, pharmacy and the Department of Health. Subcommittees work on various issues such as enhanced care coordination and enhanced asthmas education. The data extraction unit is the Children's Hospital Alliance of Tennessee (CHAT) and is focusing on data extractions for acute asthma repeat encounters at 30 days and 6 months. The goal for this unit is to develop evidence- based clinical pathway guidelines for asthma encounters. Another group involved in this project is the Pediatric Healthcare Improvement Initiative for Tennessee (PHIT) and is focused on education. This group has completed a series of training videos for providers dealing with identification and diagnosing asthma, determination of severity and control, developing a partnership and action plan for asthma treatment, both acute and maintenance. All subgroups are working to coordinate and educate providers and develop stakeholder care coordination for children with asthma. The ultimate goal is to develop a statewide asthma plan that includes stakeholders from both the medical community and school communities.
Child Health	School communities.
	Episodes of Care Strategy: The Tennessee Health Care Innovation Initiative Episodes of Care strategy includes an Attention Deficit and Hyperactivity Disorder (ADHD) episode. The ADHD episode revolves around patients who are diagnosed with ADHD. The trigger event is either a professional claim with a primary diagnosis of ADHD, or a professional claim with a primary diagnosis for ADHD specific symptoms and a secondary diagnosis code for ADHD, along with a procedure code that is for assessments and testing, case management, evaluation and management code, or therapy visits. Only care with a primary diagnosis of ADHD, or a primary diagnosis of ADHD specific symptoms and a secondary diagnosis from among the ADHD trigger codes, as well as a specific list of medications, are included in the episode spend. The Quarterback of the episode is the specific health care provider deemed
	to have the greatest accountability for the quality and cost of care for the patient. The ADHD episode begins on the day of the triggering visit and extends or an additional 79 days. TennCare has included a measure for increasing the ratio for EPSDT screenings to 80% in the list of measures for which the MCOs can receive a pay for performance incentive.

	 Activities Related to Child Health Conducted by Individual MCOs: The HEDIS Compliance Impact Report uses claims data to show non- compliant measures at a member level. As a result, a monthly report is created to identify members who were missing required immunizations two months prior to their 13th birthday. A brochure entitled <i>"Protecting Teens and Young Adults"</i> is then sent to both male and female members who were on this report. The Pregnancy Identification List compiles all pregnant members based on claims data, pharmacy data and obstetric authorizations. The <i>"Taking Care of Baby and Me"</i> program provides pregnant members prenatal packets offering healthcare information, MCO contact information for assistance in scheduling appointments or transportation, and an incentive (gift card) to members when their doctor sends written verification to the 	
	MCOs indicating the member has been seen.	
	GOAL: SATISFACTION	
CAHPS Survey:Annually, each MCO must conduct a CAHPS survey by entering into a contract with a vendor that is certified by NCQA to perform CAHPS surveys. The vendor must conduct the adult survey, the child survey, and the survey for children with chronic conditions. Survey results must be reported to TennCare separately for each required CAHPS survey and must be reported by grand region.		
GOAL: IMPROVE HEALTHCARE		

Comprehensive Diabetes Care	 As part of TennCare's Population Health Program all members are stratified, according to associated risks, into levels of care that have specific interventions associated with them. Diabetes is one of the diagnoses that are categorized into either the Health Risk Management (HRM) group or the Chronic Care Management Group (CCM). Pregnant women who have diabetes are placed into a High-Risk Maternity Program. If the member is in the HRM group they will receive one to four non-interactive contacts, offer of individual support for self-management, 24/7 nurse line, offer of health coaching, and offer of weight management and/or tobacco cessation assistance. If the member is in the CCM group, they receive monthly coaching calls with a face to face visit as appropriate, clinical reminders, development of a plan of care, and after hours' assistance if needed. The following are other interventions conducted by TennCare Managed Care Organizations. Diabetic self-management care plans for topics such as foot care, signs and symptoms of hyper/hypoglycemia, management of co-morbidities, management of diabetes when they are ill. Members who are identified with health risk behaviors are directed to local community resources. Members identified with psychosocial issues receive education on their condition and treatment plan. They are provided access to transportation and receive assistance with any identified barriers. Depression screening. Education on types of questions to ask their Primary Care Physician (PCP) Interactive web-based health tools that members may use to track, chart, and respond to clinical and wellness parameters, such as blood glucose. Availability of home monitoring services. Member outreach calls to diabetic members that are noncompliant to discuss and encourage recommended screenings. Member incentives. Member incentives. Member mailings. Member incentives. Medical Record
1	

F/U after hospitalization for mental illness	MCO Monitoring: The contracted MCOs are required to submit a <i>Post-Discharge</i> <i>Services</i> quarterly report that shows the length of time between psychiatric hospital discharge and first subsequent mental health service that qualifies as a post-discharge service. These services may include MD services, non-MD services, substance abuse outpatient services, psychosocial rehabilitation services, and mental health case management services. TennCare reviews the reports and determines if the MCO meets the performance measure benchmark listed in the Contractor Risk Agreement. A service that qualifies as a post-discharge service must be received by a member within seven calendar days of discharge. For the reporting period of calendar year 2014, 59% of a MCO's post-discharge services must meet the standard in order to be considered compliant with the performance measure. When an MCO falls under the performance measure, TennCare first issues a Corrective Action Plan (CAP) to alert the MCO to address the issue with contracted providers. The response to the CAP also helps TennCare learn more about MCO initiatives to improve compliance. At this time, no MCOs are under a CAP for the <i>Post-Discharge Services</i> report.
EPSDT (TennCare Kids) screening	 <u>Community Outreach</u>: All federal requirements will continue to be met. Each MCO must submit to TennCare a comprehensive EPSDT outreach plan annually by August 15 for the Federal Fiscal Year. The following information must be included in each plan: Methodology for developing the plan to include data assessments conducted, policy and procedure reviews, and any other research that may have been conducted; Outreach efforts that include both written and oral communications as well as both rural and urban areas of the state; Outreach efforts to teens; Interim evaluation criteria; Annual evaluation criteria. Each plan must be resubmitted quarterly with updates on their progress. A Year-End Update of the Plan shall be due no later than 60 days following the federal fiscal year. While the MCOs are expected to develop a comprehensive outreach plan, other outreach criteria also remain as contractual requirements. They are as follows: Ability to conduct EPSDT outreach in formats appropriate to members who are blind, deaf, illiterate or have Limited English Proficiency (LEP). New member calls if screening rate is below 90%; Minimum of six (6) outreach contacts per member per calendar year; Method for notifying families when screenings are due

	 Follow-up for members who do not receive their screenings timely; Two attempts to re-notify families if no services were used within a year; Must have outreach activities informing pregnant women, prior to their expected delivery date, about the availability of EPSDT services for their children and to offer these services for the children when they are borne. Currently, all of the MCOs hire Spanish-speaking bilingual outreach staff, if available, for community outreach events targeting the Hispanic TennCare population. These events promote the importance of preventive health care and educate members about how to access their benefits and improve their health outcomes by properly utilizing available health care resources.
	Collaborative Workgroup with TennCare Select for Children in State Custody:
Collaborative Workgroup	The TennCare Division of Behavioral Health Operations leads quarterly workgroup meetings with the Department of Children's Services addressing the issues and initiatives affecting children in foster care. This workgroup includes representatives from the Division of TennCare and TennCare Select/ BlueCare. These meetings focus on issues such as immediate eligibility, using out of state providers, safety admissions to hospitals, and the Resource Parent Mailing List. The group also discusses initiatives such as behavioral health training for pediatricians; Adverse Childhood experiences (ACEs) trainings, new intensive in-home services for children in state custody and programs to help close gaps in care.

Pay-for-performance or value-based purchasing initiatives

TennCare has been providing performance incentives, based on improvement to specific HEDIS measures, to the MCOs for several years. The Quality Incentive performance measures were re-evaluated. The following measures were included in the July 2017 Contractor Risk Agreement (CRA) for payment year 2018 and will continue for at least another year. These measures were selected because all three (3) MCOs scored below the 25th percentile of the National Medicaid Average. The MCOs intend to use the same incentive measures, as appropriate, in provider contracts. The EPSDT measure was selected because of performance as reflected in the CMS 416 report. The measures are:

- Timeliness of Prenatal Care;
- Postpartum Care;
- Medication Management for People with Asthma 75% measure;
- Diabetes Nephropathy, Retinal Exam, and BP <140/90;
- Follow-up Care for Children Prescribed ADHD medication-initiation phase;
- Follow-up Care for Children Prescribed ADHD medication continuation phase. Both initiation and continuation measures have to be calculated in order to receive the quality incentive payment;
- Adolescent Well-Care Visits;
- Immunizations for Adolescents Combo 1;
- Antidepressant Medication Management acute and continuation;
- EPSDT screening ratio 80% or above.

Quality Improvement Collaborative Meetings

Qsource facilitates three meetings per year that are attended by TennCare and MCCs. Each meeting is organized around several quality improvement topics and features keynote presentations, panel discussion, and breakout session. TennCare works with Qsource to bring in local and regional providers and public health experts to inform attendees about innovations in healthcare and healthcare delivery. Qsource also arranges for continuing education opportunities to be offered at all of the health plan meetings.

LTSS Initiatives

Quality Improvement in Long Term Services and Supports (QuILTSS)

TennCare's LTSS division believes that one of the most effective tools to drive quality improvement lies in value-based purchasing approaches.

TennCare LTSS value-based purchasing initiative is called **Quality Improvement in Long-Term Services and Supports (QuILTSS).**

QuILTSS is a value-based purchasing initiative to promote the delivery of high-quality long-term services and supports, focusing on the performance measures that are most important to people who receive these services and their families—that most directly impact the member's experience of care. This initiative rewards

providers that improve member experience of care and promote a person-centered care delivery model.

The State was awarded a State Quality and Value Strategies grant from the Robert Wood Johnson Foundation that helped to provide technical assistance to the initiative through a contract between Princeton University and Lipscomb University's School of TransformAging.


With respect to QuILTSS for nursing facilities, legislation brought by the nursing facility industry during the 2013-2014 legislative sessions and passed by the General Assembly modified a longstanding nursing home bed tax into a nursing home assessment fee, effective July 1, 2014, generating additional revenues to support changes to the nursing facility reimbursement structure. The new law included provisions for acuity- and quality-based based payments, with 20% of the new monies generated by the fee designated for quality-based adjustments to facilities cost-based per diem rates during the initial bridge payment year.

Implementation of QuILTSS for nursing facilities occurred in two phases: phase one - the "bridge" payment process, with quarterly retroactive adjustments to facilities' per diem rates based largely on facilities' quality improvement activities (i.e. process measures); and phase two - the full VBP model with a transition to quality as a component of the prospective per diem rate based on nursing facility performance on specified quality measures compared against state and national benchmarks. The rule signaling the end of phase 1 (retrospective payments) and the beginning of the new prospective quality – and acuity- adjusted reimbursement system was implemented August 1, 2018 with an effective date of July 1, 2018. In addition to quality informed aspects of the nursing reimbursement methodology, a specified amount of the funding for nursing facility services will be set aside during each fiscal year for purposes of calculating a quality-based component of each nursing facility provider's per diem payment (i.e., a quality incentive component). At implementation, the amount of funding set aside for the quality-based component will be no less than forty million dollars (\$40 million) or four percent (4%) of the total projected fiscal year expenditures for nursing facility services, whichever is greater. In each subsequent year, the amount of funding set aside for the qualitybased component will increase at two (2) times the rate of inflation and will then increase or decrease at a rate necessary to ensure that the quality-based component of the reimbursement methodology remains at ten percent (10%). The quality-based component of each nursing provider's per diem payment will be calculated based on the facility's volume of Medicaid resident days and the percentage of total quality points earned for each measurement period.

To date, submissions have been completed utilizing a web-based tool, redundant review process, and a reconsideration committee composed of external stakeholders. The quality metrics set forth in the QuILTSS <u>Quality Framework</u> have remained consistent since the inception of the initiative.

In 2019, as part of NF QuILTSS, <u>TennCare implemented a satisfaction and</u> culture change/quality of life survey for nursing home residents, family members, and nursing facility staff. In addition to aligning nursing home payments with outcome-based approaches and a shared vision for quality based on the member's experience, survey responses will inform workforce strategies and provide insight into direct service worker satisfaction and barriers to retention, which will impact overall quality and experience for those served.

Figure1: Nursing Facility QuILTSS Quality Framework



Value-Based Purchasing Initiative for Enhanced Respiratory Care (ERC)

Effective July 1, 2016, TennCare revised its reimbursement structure for ERC services in a nursing facility, using a point system to adjust rates based on the facility's performance on key quality outcome performance indicators (e.g., rates of liberation, decannulation, infection, unplanned hospitalization and death); and the use of advanced technology to improve quality of care and quality of life. An analysis of quality outcome and technology performance measurement data is conducted bi-annually on audited data submitted by each facility. This analysis serves two purposes: (1) it allows TennCare to monitor and improve the quality of ERC services in Tennessee; and (2) it allows TennCare to establish the rates of reimbursement that will be provided as an add-on payment to the established per diem rate for a nursing facility contracted by one or more TennCare MCOs to receive ERC reimbursement. Facilities demonstrating better performance (i.e., high overall quality outcome and technology scores) are placed into higher quality tiers, which in turn offer higher rates of ERC reimbursement. Facilities are therefore incentivized to undertake activities which will enhance resident outcomes in order to receive higher reimbursement rates. In the first year, TennCare experienced a 25% reduction in expenditures for these services while yielding significant improvements in quality outcomes for members.

TennCare has contracted with Vanderbilt University Medical Center to conduct an evaluation of the ERC Quality Improvement Initiative. The evaluation will determine at a minimum the impact of the ERC program on: (1) Medicaid utilization and expenditures for ERC services and for related hospitalizations and nursing home use; (2) ERC care processes and care deliver, including, but not limited to, the use of equipment and technology; and (3) patient outcomes related to ERC services.

Quality and Acuity-Based Payments for HCBS:

HCBS payments will also be adjusted to incorporate the same quality metrics when they apply across service delivery settings, along with modified and additional quality metrics specific to HCBS. These changes will reward providers that improve the member's experience of care and promote a person-centered care delivery model.

The Employment and Community First CHOICES MLTSS program is designed to promote integrated employment and community living as the first and preferred outcome for individuals with intellectual and developmental disabilities (I/DD). Employment benefits designed in consultation with experts from the federal Office of Disability Employment Policy create a pathway to employment, even for people with severe disabilities. Reimbursement for employment benefits reflects a variety of value-based approaches including outcome-based reimbursement for up-front services leading to employment, tiered outcome-based reimbursement for Job Development and Self-Employment Start-Up based on the member's "acuity" level and paid in phases to support tenure, and tiered reimbursement for Job Coaching also based on the member's acuity, but taking into account the length of time the person has held the job and the amount of paid support required as a percentage of hours worked (which helps to incentivize greater independence in the workplace, the development of natural supports, and the fading of paid supports over time).

As these approaches have been successful, TennCare began planning to crosswalk many of these lessons learned into proposed amendments to each of the Section 1915(c) waivers that will introduce preemployment services with outcome-based reimbursement approaches and incentivize and reward best practice job coaching through tiered and phased payment structure. The goal is to realign existing waiver funds with desired outcomes by investing substantially more resources in higher rates for services that achieve competitive, integrated employment and reducing reimbursement for services that do not support desired outcomes, including facility-based programs. Ultimately, these changes were designed to help move individuals towards employment and increased community integration and provide more flexibility for individuals served. The amendments were posted for public comment May 2018, submitted to CMS July 2018, approved by CMS in September 2018, and will be implemented in 2019, upon readiness of the Department of Intellectual and Developmental Disabilities (the operating agency for these waivers) to implement these changes in their new information system.

Workforce Development

TennCare LTSS has identified that one of the most critical elements of LTSS quality involves developing a comprehensive strategy to address the workforce crisis - recruiting, training, and retaining professionals to deliver LTSS direct care services. TennCare LTSS has engaged in a multi-year initiative, retaining subject matter experts and leaders at the national and state levels to inform a comprehensive approach. In addition, TennCare LTSS has actively engaged the stakeholder community, including members and providers, to better understand barriers and challenges related to the direct support workforce.

First, as part of our federal SIM grant, TennCare is investing in the development and launch of a comprehensive competency-based workforce training and development program for deployment through secondary and post-secondary vocational technical, trade schools, and community colleges.

By offering college credit and a specialized certificate embedded in multiple degree paths, the program will provide an education path for direct support professionals, with opportunity to both learn and earn by acquiring shorter term, stackable credentials with clear labor market value that are recognized and portable across service settings. It will also provide a career path for direct support professionals, as they continue to build competencies to access more advanced jobs and higher wages. A registry for search by individuals, families, providers and matching based on needs/interests of a person needing support will help to align competencies with member needs and interests, improving the overall member experience.

TennCare has partnered with the Tennessee higher education system to implement the Workforce Development training program through Tennessee's Colleges of Applied Technology and Community Colleges, awarding 18 hours of post-secondary credit and a post-secondary credential, and to leverage State last-dollar funding scholarship programs to cover the cost of the training for direct service workers. The training was piloted through the end of 2018 and beginning of 2019, with plans to implement statewide by the fall of 2020, once funding for workforce incentives is in place.

The direct support professional training programs consist of competency-based training programs to support direct support workers with experience in the field as well as a pre and early training program to support workers who are new to the field. In addition, TennCare LTSS is developing programs to support self-direction of routine health care tasks, such as diabetes management and medication administration, with additional trainings focusing on additional conditions or areas of expertise, such as dementia and specialized behavior support needs.

In 2019, the QuILTSS Institute was founded and received 501(c)(3) status. The QuILTSS Institute's mission will be to build a more competent workforce, leading to an increase in the quality of care and quality of life for those receiving long-tern services and supports. Among the many important goals of the Institute are to:

- Design and implement the statewide, consistent competency-based training program, offered online through a robust learning management system;
- Enter into contracts with the Tennessee Board of Regents, Tennessee's Community Colleges, and Tennessee Colleges of Applied Technology whereby each interested institution would be granted a license to teach the content according to the Institute's standards;
- Train faculty delivering the content and assessors determining the competencies of the DSW learners;
- Maintain the technology needed to implement the WFD program, pre- and early-service program, and self-directed healthcare tasks program;
- Oversee assessment center operations in Tennessee, requiring providers to demonstrate competence before earning LTSS credentials;
- Conduct and publish research on QuILTSS outcomes to help improve LTSS in Tennessee and throughout the U.S.;
- Provide customized training services to providers, states and other organizations;
- Visit providers on-site to verify QuILTSS outcome progress and to deliver coaching support for the leadership team;
- Manage a statewide training registry, including making this information available to ensure the competencies of the care provider matches the need of the consumers;
- Maintain the rigor and relevance of QuILTSS training by continually assessing, adjusting, adding, and enhancing training offerings to meet emerging workforce challenges;
- Develop and implement additional training, education, and capacity-building support that align with value- based approaches for program sustainability; and
- Perform other services that TennCare might contract for to assist with the broader WFD initiative and in improving the quality of LTSS.

In addition to the QuILTSS workforce development efforts, escalating workforce challenges across HCBS programs led to the development of a more comprehensive strategy, including alternative VBP approaches, to directly address the direct service workforce crisis. TennCare is using a combination of SIM and Money Follows the Person (MFP) state rebalancing funds to enhance and facilitate access to home and community-based services (HCBS) programs for people with intellectual and developmental disabilities by addressing the direct service workforce shortage through data-driven and evidence-based strategies.

The new comprehensive approach to workforce development encompasses an array of provider capacitybuilding investments and workforce development incentives. Investments include engaging national Subject Matter Experts (SMEs) at the University of Minnesota's Institute on Community Integration to assist in establishing processes for the collection and use of workforce-related data at provider and system levels to target and measure improvement efforts over time, and to provide training and technical assistance to providers to support adoption of evidence-based and best practices that have been shown to result in more effective recruitment, increased retention, and better outcomes for people served.

Value-based payment strategies will then be implemented to incentivize the provider adoption of *practices* that will lead to desired *outcomes*, including data collection, reporting, and use at the provider level and adoption of evidence-based and best practice approaches to workforce recruitment/retention as well as organization culture/business model changes. Incentives will also be aligned at the worker level by implementing pass-through incentive payments to ensure wages are increased as DSWs increase their level of training and competency and upon completing the certification program. VBP approaches will transition to financial incentives for specific workforce and quality of life *outcomes* once practices expected to result in the outcomes have been effectively adopted. Certain components of the strategy (i.e., workforce data collection and provider capacity-building investments) will initially be implemented in Employment and Community First CHOICES; however, many providers participate across programs, thus spreading the impact of this work. We hope to implement workforce incentives across LTSS programs, services, populations and settings, and ultimately, expand the comprehensive approach across HCBS programs and authorities.

Figure 2: Phases to Address Workforce Crisis

Phase One: **Build Provider Capacity** to Achieve Desired Outcomes

NON-RECURRING INVESTMENT IN CAPACITY-BUILDING SUPPORTS



- Technical Assistance
- Training/Train the Trainer
- Expert Consultation
- Community of Practice
- Peer Mentoring
- Verifying Adoption of Required Practices

FINANCIAL INCENTIVES FOR ADOPTING SPECIFIC PRACTICES

- One-time payment to establish ongoing provider workforce data collection and reporting processes
- QuILTSS: Financial incentives for adopting evidence-based and bestpractices

Phase Two: Move to incentives for specific outcomes once practices that result in these outcomes have been effectively adopted

Tennessee Asthma Coalition

TennCare's Managed Care Organizations are working in collaboration with the Tennessee Department of Health, the American Lung Association, Vanderbilt University, numerous physicians, and educators around the state and TennCare Population Health staff. The first meeting for the initiative was in May 2015 with a goal of putting together a coalition for asthma prevention in each county of the state. Goals for the initiative include:

- Enhanced data availability, sharing; •
- Improved quality of care for children with asthma; .
- Improved coordination of care for children with asthma, and; •
- Enhanced knowledge/understanding of asthma among key populations (general public, parents, • children, providers).

In 2018, TennCare staff continues to participate in a statewide asthma coalition with the goal of reducing ER visits for children due to asthma related complications. The group includes medical professionals from across the state, Managed Care Organizations, hospitals, pharmacists, and health department personnel. The group has formed subcommittees dealing with enhancing care coordination and enhancing asthma education. The ultimate goal is to develop a statewide asthma plan that includes stakeholders from both the medical and school communities. The asthma coalition is recognized as a non-profit organization, enabling the coalition to have an online presence.

Clinical Practice Guidelines

MCOs are contractually required to utilize evidence-based clinical practice guidelines in their Population Health Programs. These guidelines must be formally adopted by the MCO's QM/QI committee or other clinical committees. The guidelines must include a requirement to conduct a mental health and substance abuse screening and must be reviewed and revised whenever the guidelines change and at least every two years. The MCOs are required to maintain an archive of their clinical practice guidelines for a period of five years.

HEDIS Measures

Annually, each MCO must submit all HEDIS measures designated by NCQA as relevant to Medicaid, excluding dental measures. The MCOs must use the hybrid methodology for any measure containing Hybrid Specifications as identified by NCQA. The results must be reported annually for each grand region in which the Contractor operates. They must contract with an NCQA-certified HEDIS auditor to validate their processes in accordance with NCQA requirements.

Each D-SNP that has signed a MIPPA agreement with TennCare also submits HEDIS and CAHPS measures designated for D-SNPs to both TennCare and Qsource, who then aggregates the data and provides a written report.

Performance Improvement Projects

Requirements for the MCOs to conduct Performance Improvement Projects relevant to the enrollee population will be continued. The two clinical PIPs must include one in the area of behavioral health that is relevant to one of the Population Health programs for bipolar disorder, major depression, or schizophrenia and one in the area of either child health or perinatal (prenatal/postpartum) health. Two of the three non-clinical PIPs must be in the area of long-term services and supports. Beginning in 2017, a PIP in the area of EPSDT is also required. CMS protocols must be followed for all PIPs.

Population Health

In December 2011, Quality Improvement staff began leading discussions with the MCOs about moving from a disease management model to a more comprehensive Population Health model. Discussion continued throughout 2012. Up until this point a traditional disease management model was utilized, addressing only those members who already have a distinct disease process. Beginning in January 2013, a phased in implementation of the new model began with full implementation occurring in July 2013. The newly designed model was a collaborative effort across all MCOs and reflects a consensus of all participants.

Advantages of the Population Health model include:

- Targeting all members' needs across the continuum, with all eligible populations being included;
- Providing both proactive and reactive interventions;
- Targeting interventions based on risk and lifestyle, not just disease;
- Addressing multiple risks and co-morbidities in a whole-person approach; and
- Addressing upstream causes of poor health (e.g., nutrition, physical inactivity, substance abuse, social determinants of health).

Under the Population Health model, the entire TennCare population for each MCO is identified/stratified into the following seven programs, with specific minimum interventions:

- 1. Wellness To include behavioral and physical Health Promotion, and Preventive services.
- 2. Low to Moderate risk Maternity Formerly opt out low to moderate DM maternity program.
- 3. Health Risk Management Includes members in the low or moderate risk categories with one of the current DM conditions; members in high risk category with multiple conditions who "opt out" of the

high risk Chronic Care management program; and members who may not have a chronic disease but need help with any health risk they might have, such as tobacco use or weight management. This must include, at a minimum, obesity and tobacco cessation programs.

- 4. Care Coordination Helps Level 1 members navigate and coordinate health care services available to them. A care plan may or may not be developed.
- 5. Chronic Care Management Includes members with complex chronic conditions that fall within the top 3% of the population. Formerly opt out high risk DM plus other chronic conditions
- 6. High Risk Maternity Includes members having high risk pregnancy needs.
- 7. Complex Case Management Includes members that fall within the top 1% of the population but have complex needs outside of chronic conditions. Members may also be identified as potentials for CM by trigger lists or referrals.

As part of the evaluation process, all MCOs are required to conduct Rapid Cycle Improvement (RCI) projects. Some of the RCI's that were successful included changing or improving member behavior with a focus on decreasing OB ER utilization for Urinary Tract Infections (UTIs); and ensuring newly diagnosed diabetic members receive needed supplies in a timely manner. There were also, some RCIs that were attempted and were not successful. These include telephonically outreaching to members with asthma who have a pattern of not consistently taking their asthma medication controller; and incentivizing provider office staff directly in an effort to drive improved performance with adolescent well care visit gap closure.

MCO Provider Agreements

The Tennessee Department of Commerce and Insurance (TDCI) operates under an inter-agency agreement with TennCare to review all MCOs' provider agreements to ensure the provider agreements meet the uniform requirements set forth in the CRA. When TDCI receives a provider agreement that contains clinical information or other information outside their area of expertise, a copy is sent to TennCare for review and comments. As a means of quality assurance, the Tennessee Comptroller's office is responsible for auditing the activities of TDCI.

<u>Grants</u>

Money Follows the Person – The State will conclude its successful participation in the MFP demonstration program effective December 31, 2018. The State is ending the program because once the State draws down the remaining administrative funds and program match owed to the State, there will be no funds remaining. The State will exhaust its approved funding by the end of this calendar year. Importantly, Tennessee has exceeded its stated target of transitioning 2,225 individuals under the demonstration. As of June 30, 2018, Tennessee has successfully transitioned 2,381 individuals out of institutions under the demonstration. (Note that these are individuals who have been institutionalized at least 90 days, and do not encompass the entirety of nursing facility-to-community transitions under the State's LTSS programs.)

Despite the program ending, one notable project funded by the MFP project occurring during 2018 and into 2019 concerns TennCare contracting with five non-profit home developers that are members of the Neighborworks America Alliance. Neighborworks is a congressionally chartered corporation that consists of over 200 nonprofit housing development agencies charged with furthering affordable housing and community development across the country. In Tennessee, there are five nonprofit home developers who are Neighborworks members. The State contracted with these nonprofit developers to support the development

of accessible and affordable homes in the five largest metropolitan areas in the State to assist in the transition of individuals who receive LTSS to the community.

As a result of this contract with the Neighborworks developers, 10 homes in total, will be completed in 2019. The homes will be located in Memphis, Nashville, Knoxville, Johnson City, and Chattanooga. Upon completion of all the homes, 25 CHOICES and ECF CHOICES members, who would either be placed in an institutional setting or would be at risk of placement in an institutional setting, will have the opportunity to live and be supported in an accessible and affordable home in the community.

State Innovations Models Initiative: Model Test Award

In 2015, TennCare was awarded a State Innovations Model (SIM) Model Test grant by the Centers for Medicare and Medicaid Innovation (CMMI). This grant supports the Tennessee Health Care Innovation Initiative which includes three strategies: Primary Care Transformation, Episodes of Care, and Long-Term Services and Supports. The State's Primary Care Transformation strategy includes an aligned TennCare Patient Centered Medical Home (PCMH) model, a Tennessee Health Link program for TennCare members with the highest behavioral health needs, as well as a shared Care Coordination Tool that allows providers to identify and track the closure of gaps in care linked to quality measures. Episodes of Care focuses on improving the quality and cost of health care delivered in association with acute or specialist-driven health care events such as a surgical procedure or an inpatient hospitalization. TennCare's LTSS strategy focuses on improving quality and shifting payment to outcomes-based measures for NF (including Enhanced Respiratory Care) services and HCBS. It also supports the development and implementation of a comprehensive, competency-based workforce development program and credentialing registry for direct service workers in NF and HCBS settings. The Tennessee Health Care Innovation Initiative will further advance the vision of improved quality of services from the perspective of the member. The Tennessee Health Care Innovation Initiative continues to be a strong priority for TennCare. SIM funding will conclude January 31, 2020.

Intermediate Sanctions

CFR 438.204(e) For MCOs, detail how the state will appropriately use intermediate sanctions that meet the requirements of 42 C.F.R. Part 428, Subpart I.

CRA E.29.1 Addresses Intermediate Sanctions:

- TennCare may impose any or all sanctions upon reasonable determination that the contractor failed to comply with any Corrective Action Plan (CAP) or is otherwise deficient in the performance of its obligations under the Agreement, which shall include, but may not be limited to the following:
 - o Fails substantially to provide medically necessary covered services;
 - Imposes on members cost sharing responsibilities that are in excess of the cost sharing permitted by TennCare;
 - Acts to discriminate among enrollees on the basis of health status or need for health care services;
 - Misrepresents or falsifies information that it furnishes to CMS or to the State;
 - Misrepresents or falsifies information furnished to a member, potential member, or provider;
 - Fails to comply with the requirements for physician incentive plans as listed in 42 CFR 438.6(h);
 - Has distributed directly, or indirectly through any agent or independent contractor, marketing or member materials that have not been approved by the State or that contain false or materially misleading information; and
 - Has violated any of the other applicable requirements of Sections 1903(m) or 1932 of the Social Security Act and any implementing regulations.
- TennCare shall only impose those sanctions it determines to be appropriate for the deficiencies identified. However, TennCare may impose intermediate sanctions on the contractor simultaneously with the development and implementation of a Corrective Action Plan if the deficiencies are severe and/or numerous. Intermediate sanctions may include:
 - Liquidated damages;
 - Suspension of enrollment in the contractor's MCO;
 - Disenrollment of members;
 - Limitation of contractor's service area;
 - Civil money penalties as described in 42 CFR 438.704;
 - Appointment of temporary management for an MCO as provided 42 CFR 438.706
 - Suspension of all new enrollment, including default enrollment, after the sanction's effective date;
 - Suspension of payment for members enrolled after the sanction's effective date and until CMS or the State is satisfied that the reason for the sanction no longer exists and is not likely to recur; or
 - Additional sanctions allowed under federal law or state statue or regulation that address areas of non-compliance;
 - Suspension of payment for members enrolled after the effective date of the sanction and until CMS or the State is satisfied that the reason for the sanction no longer exists and is not likely to recur; or
 - Additional sanctions under federal law or state statute or regulation that address areas of noncompliance.

Specify the state's methodology for using intermediate sanctions as a vehicle for addressing identified quality of care problems.

Each Division of TennCare is responsible for recommending sanctions on an MCO if any of the following are identified. The Division of Managed Care Operations reviews all recommendations for sanctions and has the final responsibility for either approving or disapproving them. Once sanctions are approved, the MCO involved is notified that the sanctions will be imposed. Liquidated damages may be assessed for a variety of quality of care issues, including:

- Failure to perform specific responsibilities or requirements that result in a significant threat to patient care or to the continued viability of the TennCare program;
- Failure to perform specific responsibilities or requirements that pose threats to TennCare integrity, but which do not necessarily imperil patient care;
- Failure to perform specific responsibilities or requirements that result in threats to the smooth and efficient operation of the TennCare Program
- Failure to meet performance standards

Deficiencies may be identified through review of MCO reports, audits, or failure to meet other contractual obligations.

42 CFR 438.204(f) Detail how the state's information system supports initial and ongoing operation and review of the state's quality strategy. Describe any innovative health information technology (HIT) initiatives that will support the objectives of the state's quality strategy and ensure the state is progressing toward its stated goals.

Tennessee's Quality Strategy represents a different route for meeting the goals and priorities outlined by ONC for expanding statewide e-Prescribing, sharing electronic structured lab results from labs, and supporting patient care transitions with electronic care summaries. These basic HIE building blocks will support numerous care improvements for patients, including better treatment and diagnosis, improved chronic care coordination, and reductions in medication errors and unnecessary repeat testing, as well as protecting enrollee privacy by utilizing electronic health records.

In addition to promoting Electronic Health Records, and in accordance with the HITECH Act of 2009, a Business Associate's (BA) disclosure, handling, and use of PHI must comply with HIPAA Security Rule and HIPAA Privacy Rule mandates. Under the HITECH Act, any HIPAA business associate that serves a health care provider or institution is now subject to audits by the Office for Civil Rights (OCR) within the Department of Health and Human Services and can be held accountable for a data breach and penalized for noncompliance.

With these new regulations in mind, TennCare's HIPAA business associate agreement explicitly spells out how a BA will report and respond to a data breach, including data breaches that are caused by a business associate's subcontractors. In addition, TennCare's HIPAA business associate agreement requires a BA to demonstrate how it will respond to an OCR investigation. CRA Section 2.12.9.55 requires that the provider safeguard enrollee information according to applicable state and federal laws and regulations including, but not limited, to HIPAA and Medicaid laws, rules and regulations.

SECTION VI: Delivery System Reforms

CMS requirement: This section should be completed by states that have recently implemented or are planning to implement delivery system reforms. Examples of such delivery system reforms include, but are not limited to, the incorporation of the following services and/or populations into a managed care delivery system: aged, blind, and disabled population; long-term services and supports; dental services, behavioral health; substance abuse services; children with special health care needs; foster care children; or dual eligibles.

Describe the reasons for incorporating this population/service into managed care. Include a definition of this population and methods of identifying enrollees in this population.
N/A
List any performance measures applicable to this population/service, as well as the reasons for
collecting these performance measures.
N/A
List any performance improvement projects that are tailored to this population/service. This should
include a description of the interventions associated with the performance improvement projects.
N/A
Address any assurances required in the state's Special Terms and Conditions (STCs), if applicable.
N/A

LTSS Service Delivery Initiatives

TennCare's LTSS Division has several current and future-facing service delivery quality initiatives, which are expanded upon below. These include, amending the State's 1915(c) HCBS Waiver to focus on and incentivize the expansion of employment services and day services that promote community integration; to implement improved, community-facing HCBS definitions and payment approaches in the CHOICES program; and the launching of a statewide System Transformation Initiative for LTSS and the convening of a System Transformation Leadership Group composed of members, MCOs, providers, TennCare and DIDD staff, and other stakeholders, for the purposes of transforming the LTSS delivery system to be more person-centered.

Regarding improvements to the State's 1915(c) HCBS Waivers, the State received CMS approval of amendments encompassing series of improvements to employment and day services, which will be implemented in 2019. At a high level, these changes include: establishing separate service categories, with unique service definitions and provider qualifications, for each type of employment and day service currently provided; re-organizing the reimbursement rates to better align services with outcomes; adding Supported Employment-Individual Services that support providers to assist more waiver participants to obtain individualized, competitive integrated employment; establishing quality incentive payments for providers of Supported Employment-Individual Employment Support where waiver participants are engaged in certain levels of competitive integrated employment; and encouraging lower waiver participant to staff ratios through the reimbursement structure. The goal is to realign existing waiver funds with desired outcomes by investing substantially more resources in higher rates for services that achieve competitive, integrated employment and reducing reimbursement for services that do not support desired outcomes, including facility-based programs. Ultimately, these changes were designed to help move individuals towards employment and increased community integration and provide more flexibility for individuals served. While the Section 1915(c) HCBS Waivers are carved out of the TennCare II Demonstration, members enrolled in those waivers are part of the TennCare II Demonstration. Further, continued transformation of the I/DD service delivery system is critical to continued efforts to align and improve programs and services for individuals with I/DD across Medicaid HCBS programs and authorities.

In 2020, TennCare LTSS intends to explore amendments to its 1115 Waiver regarding its CHOICES program to further enhance employment and community integration. Primarily, through modifications to Personal Care and Attendant Care services definitions and reimbursement, TennCare LTSS intends to reinforce flexibility regarding where these services are performed, so that providers are incentivized to transport and/or accompany members into the community to support them at places of work or at community activities based on member needs and preferences, ensuring their full access to employment and community participation.

To examine the service delivery structure as a whole across its MLTSS and fee-for-service LTSS programs, TennCare has initiated a System Transformation Leadership Group (STLG). The STLG is composed of members, MCOs, providers, TennCare and DIDD staff, and other stakeholders, who routinely meet to advance crucial areas of quality improvement in the areas of policy and regulation, quality service array, workforce development, value-based payment reform, and the use of data to drive system improvements and gauge the effectiveness of the group's work. A sample of some of the main initiatives of the group are: engaging with advocacy groups to further supported decision-making in place of more restrictive legal options, examining and amending critical incidents systems through the lens of dignity of risk to remove restrictive and burdensome requirements; exploring the expansion of consumer-directed services; and identifying expanded options for community transportation.

In 2019 through 2020, TennCare is implementing a new person-centered support plan (PCSP) template and planning process to evolve our person-centered approaches and better capture person-driven goals. In addition, the new template will provide a more user-friendly format for providers and caregivers, which we anticipate will better align all members of the circle of support or natural supports in supporting the person's vision for his or her life. Additionally, we have implemented new focus areas to review the quality of PCSPs, specifically the development of person-centered goals with specific objectives, referrals to community resources or other resources to aid the person in achieving his or her goal, and baseline approaches to community engagement and inclusion or employment, depending on the person's interests.

In 2019, TennCare implemented a Beneficiary Support System (BSS) as required for the Medicaid Managed Care Rules. The Beneficiary Support System will provide choice counseling for Medicaid enrollees and applicants and will provide Ombudsman support for those served though LTSS programs, applicants of LTSS programs and family members. Additionally, these components of the BSS will include (1) acting as an access point for complaints and concerns about enrollment, access to covered services, and other related matters; (2) education on enrollees' grievance and appeal rights, the state fair hearing process, enrollee rights and responsibilities, and additional resources; (3) assistance (without representation), upon request, in navigating the grievance and appeal process and appealing adverse benefit determinations made by a plan to a state fair hearing; and (4) review and oversight of LTSS program data to assist the state Medicaid Agency on identification and resolution of systemic issues. We anticipate that trends and systemic or population insights from these resources will inform future LTSS reform activities.

TennCare Patient Centered Medical Homes (PCMH)

PCMH is a comprehensive care delivery model designed to improve the quality of primary care services for TennCare members, the capabilities of and practice standards of primary care providers, and the overall value

of health care delivered to the TennCare population.

Tennessee has built on the existing PCMH efforts by providers and payers in the State to create a robust PCMH program that features alignment across payers on critical elements. TennCare's three health plans launched a statewide aligned PCMH program with 29 organizations on January 1, 2017. As of May 1, 2019 the PCMH program includes 85 primary care organizations caring for over 550,000 TennCare members at nearly 500 sites throughout the State.

PCMH providers commit to member centered access, team-based care, Population Health management, care management support, care coordination, performance measurement and quality improvement. Participating providers receive training and technical assistance, quarterly reports with actionable data, and access to the Care Coordination Tool. To date, 100% of hospitals and licensed hospital beds statewide are submitting admissions, discharge, and transfer data. PCMH providers are compensated with ongoing financial support and an opportunity for an annual outcome payment based on quality and efficiency performance.

Core Metric	Description	Threshold
1. Antidepressant medication management (adults only)- Effective continuation phase	Percentage of members 18 and older who were treated with antidepressant medication, had a diagnosis of major depression, and who remained on an antidepressant medication for at least 180 days (6 months)	≥40%
2. Asthma medication ratio	The percentage of members 5–64 years of age who were identified as having persistent asthma and had a ratio of controller medications to total asthma medications of 0.50 or greater during the measurement year	≥81%
3. BMI composite	-	-
Adult BMI assessment	Percentage of members 18-74 years of age who had an outpatient visit and whose body mass index (BMI) was documented during the measurement year or the year prior to the measurement year	≥83%
 Weight assessment and counseling for nutrition for children/adolescents- BMI percentile 	Weight assessment and counseling for children/adolescents ages 3-17, defined as: percentage of members who had an outpatient visit with a PCP or OB/GYN and whose body mass index (BMI) was documented during the measurement year	≥66%
4. Childhood immunizations- Combination 10	Percentage of children 2 years of age who had four diphtheria, tetanus and acellular pertussis (DTaP); three polio (IPV); one measles, mumps and rubella (MMR); three Hemophilus influenza type B (HiB); three hepatitis B (HepB), one chicken pox (VZV); four pneumococcal conjugate (PCV);	≥42%

2019 Patient Centered Medical Home Quality Metrics for Family Practices

	one hepatitis A (HepA); two or three rotavirus (RV); and two influenza (flu) vaccines by their second birthday.	
5. Comprehensive Diabetes Care: BP control (<140/90 mmHg)	Percentage of members 18-75 years of age with diabetes (type 1 and type 2) whose most recent blood pressure reading is less than 140/90 mm Hg (controlled)	≥56%
6. Comprehensive Diabetes Care: eye exam (retinal) performed	Percentage of members 18-75 years of age with diabetes (type 1 and type 2) who had an eye exam (retinal) performed	≥51%
7. Comprehensive Diabetes Care: HbA1c poor control (>9.0%)	Percentage of members 18-75 years of age with diabetes (type 1 and type 2) with most recent HbA1c level during the measurement year greater than 9.0%	≤47%
8. EPSDT (composite for older kids)	-	-
 EPSDT: Well-child visits ages 7-11 years 	Percentage of members 7-11 years of age who had one or more well-child visits with a PCP during the measurement year	≥55%
 EPSDT: Adolescent well-care visits age 12-21 	Percentage of members 12-21 years of age who had at least one comprehensive well-care visit with a PCP or OB/GYN during the measurement year	≥47%
9. EPSDT (Composite for younger kids)	-	-
• EPSDT: Well-child visits first 15 months – 6 or more visits	Percentage of members who turned 15 months of age during the measurement year and who had 6+ well-child visits with a PCP during their first 15 months of life	≥61%
• EPSDT: Well-child visits at 18, 24, & 30 months	 The percentage of members who turned 35 months old during the measurement timeframe who had at least one well-child visit within each of the following intervals: 2 weeks before 18 months up to 2 weeks before 24 months 2 weeks before 24 months up to 2 weeks before 30 months 2 weeks before 30 months up to 35 months Total: at least one visit during each of the three intervals above 	≥34%
 EPSDT: Well-child visits ages 3-6 years 	Percentage of members 3-6 years of age who had one or more well-child visits with a PCP during the measurement year	≥69%
10. Immunizations for adolescents- Combination 2	Percentage of adolescents 13 years of age who had one dose of meningococcal conjugate vaccine, one tetanus, diphtheria toxoids and acellular pertussis (Tdap) vaccine, and have completed the human papillomavirus (HPV) vaccine by their 13th birthday	≥26%

2019 Patient Centered Medical Home Quality Metrics for Pediatric Practices

Core Metric	Quality Metrics for Pediatric Practices Description	Threshold
1. Asthma medication ratio	The percentage of members 5–64 years of age who were identified as having persistent asthma and had a ratio of controller medications to total asthma medications of 0.50 or greater during the measurement year	≥81%
2. Childhood immunizations- Combination 10	Percentage of children 2 years of age who had four diphtheria, tetanus and acellular pertussis (DTaP); three polio (IPV); one measles, mumps and rubella (MMR); three Hemophilus influenza type B (HiB); three hepatitis B (HepB), one chicken pox (VZV); four pneumococcal conjugate (PCV); one hepatitis A (HepA); two or three rotavirus (RV); and two influenza (flu) vaccines by their second birthday.	≥42%
3. EPSDT (composite for older kids)	-	-
• EPSDT: Well-child visits ages 7-11 years	Percentage of members 7-11 years of age who had one or more well-child visits with a PCP during the measurement year	≥55%
EPSDT: Adolescent well- care visits age 12-21	Percentage of members 12-21 years of age who had at least one comprehensive well-care visit with a PCP or OB/GYN during the measurement year	≥47%
4. EPSDT (composite for younger kids)	-	-
• EPSDT: Well-child visits first 15 months – 6 or more visits	Percentage of members who turned 15 months of age during the measurement year and who had 6+ well-child visits with a PCP during their first 15 months of life	≥61%
• EPSDT: Well-child visits at 18, 24, & 30 months	 The percentage of members who turned 35 months old during the measurement timeframe who had at least one well-child visit within each of the following intervals: 2 weeks before 18 months up to 2 weeks before 24 months 2 weeks before 24 months up to 2 weeks before 30 months 2 weeks before 30 months up to 35 months 	≥34%
	• Total: at least one visit during each of the three intervals	

• EPSDT: Well-child visits ages 3-6 years	above Percentage of members 3-6 years of age who had one or more well-child visits with a PCP during the measurement year	≥69%
5. Immunizations for adolescents- Combination 2	Percentage of adolescents 13 years of age who had one dose of meningococcal conjugate vaccine, one tetanus, diphtheria toxoids and acellular pertussis (Tdap) vaccine, and have completed the human papillomavirus (HPV) vaccine by their 13th birthday	≥26%

2019 Patient Centered Medical Home Quality Metrics for Adult Practices

Core Metric	Description	Threshold
1. Antidepressant medication management (adults only)- Effective continuation phase	Percentage of members 18 and older who were treated with antidepressant medication, had a diagnosis of major depression, and who remained on an antidepressant medication for at least 180 days (6 months)	≥40%
2. Comprehensive Diabetes Care: BP control (<140/90 mmHg)	Percentage of members 18-75 years of age with diabetes (type 1 and type 2) whose most recent blood pressure reading is less than 140/90 mm Hg (controlled)	≥56%
3. Comprehensive Diabetes Care: eye exam (retinal) performed	Percentage of members 18-75 years of age with diabetes (type 1 and type 2) who had an eye exam (retinal) performed	≥51%
4. Comprehensive Diabetes Care: HbA1c poor control (>9.0%)	Percentage of members 18-75 years of age with diabetes (type 1 and type 2) with most recent HbA1c level during the measurement year greater than 9.0%	≤47%
5. EPSDT: Adolescent well-care visits age 12-21	Percentage of members 12-21 years of age who had at least one comprehensive well-care visit with a PCP or OB/GYN during the measurement year	≥47%

Efficiency measures for TennCare's PCMH program are as follows:

- Ambulatory care ED visits
- Inpatient admissions

Tennessee Health Link

The primary objective of Tennessee Health Link is to coordinate health care services for TennCare members with the highest behavioral health needs.

TennCare has worked closely with providers and TennCare's three health plans to create a program to address the diverse needs of these members. A Health Link Technical Advisory Group of Tennessee clinicians and practice administrators was convened in 2015 to develop recommendations in several areas of program design including, quality measures, sources of value, and provider activity requirements. The design of Health

Link was also influenced by federal Health Home requirements.

Through better coordinated behavioral and physical health services, the Health Link program is meant to produce improved member outcomes, greater provider accountability and flexibility when it comes to the delivery of appropriate care for each individual and improved cost control for the state. Health Link providers are encouraged to ensure the best care setting for each member, offer expanded access to care, improve treatment adherence, and reduce hospital admissions. In addition, the program is built to encourage the integration of physical and behavioral health, as well as, mental health recovery, giving every member a chance to reach his or her full potential for living a rewarding and increasingly independent life in the community.

Health Link providers commit to providing comprehensive care management, care coordination, referrals to social supports, member and family support, transitional care, health promotion, and Population Health management. Participating providers receive training and technical assistance, quarterly reports with actionable data, and access to the Care Coordination Tool. These providers are compensated with financial support in the form of activity payments and an opportunity for an annual outcome payment based on quality and efficiency performance.

The Health Link program began statewide on December 1, 2016.

17- and 30-day psychiatric hospital / RTF readmission rate 7-day 30-day	I
(2) Antidepressant medication management Acute phase treatment Continuation phase treatment	
Follow-up after hospitalization for mental illness within 7 and 30 days 7-days 30-days	
Initiation/engagement of alcohol and drug dependence treatment Initiation Engagement	
(5) Use of multiple concurrent antipsychotics in children/adolescents	
6 BMI and weight composite metric Adult BMI screening BMI percentile (children and adolescents only) Counseling for nutrition (children and adolescents only)	
Comprehensive diabetes care (Composite 1) Diabetes eye exam Diabetes BP < 140/90 Diabetes nephropathy	
8 Comprehensive diabetes care (Composite 2) Diabetes HbA1c testing Diabetes HbA1c poor control (> 9%)	
9 EPSDT: Well-child visits ages 7-11 years	
10 EPSDT: Adolescent well-care visits age 12-21	

Health Link Quality Metrics

Efficiency measures for Tennessee Health Link are as follows:

- Ambulatory care ED visits
- Inpatient admissions total inpatient

SECTION VII: CONCLUSIONS AND OPPORTUNITIES

Identify any successes that the state considers to be best or promising practices:

The TennCare MCOs successfully transitioned from Disease Management to Population Health (PH). All TennCare enrollees are now stratified into three PH levels across the care continuum based on their health risk rather than disease. This approach allows for both proactive and reactive interventions and supports staying healthy as well as managing a chronic illness. 2018 and 2019 evaluation data showed positive results for a number of the measures. These are listed in a previous section of this document.

TennCare's Behavioral Health Crisis Prevention, Intervention and Stabilization Services: "Systems of Support" (SOS) was designed in collaboration with and delivered by contracted MCOs to provide a model of service delivery intended to build the capacity of the system to better support individuals with I/DD who experience challenging behavior, which creates more effective Systems of Support. The primary goal is to assist the person in achieving greater independence, community participation and improved quality of life, and a higher degree of stability and community tenure. The model includes: person-centered assessments; development of person-centered Crisis Prevention and Intervention Plans (CPIP); training of paid and unpaid caregivers to equip them to provide positive behavior supports and identify, address, and prevent potential crisis events; development of community linkages and crosssystem supports based on the individualized needs of each member and the member's CPIP; 24/7 crisis intervention/stabilization response; referral to therapeutic respite or inpatient services, only when necessary, engagement/coordination with therapeutic respite or inpatient providers to plan and prepare for transition back to community living arrangement as soon as appropriate.

SOS was designed with a value-based reimbursement approach that aligns the monthly case rate to support improvement and increased independence over time as the provider is successful in helping paid or unpaid caregivers increase their capacity to provide needed support in order to prevent and/or manage crises.

Claims-based performance measures include ED visits for behavioral health crises, inpatient psychiatric hospitalization, behavioral respite utilization, total service expenditures, and intensity/cost of HCBS. Non-claims based performance measures include use of psychotropic medications, number of crisis events requiring intervention by SOS provider, in-person assistance by the SOS provider, out-of-home placement (including length of out-of-home placement), community tenue – days/periods without institutionalization or out-of-home placement, stability in living arrangements, participation in community activities, integrated competitive employment, perceived quality of life, and satisfaction with services.

Two analyses of claims-based performance measurement data found substantial reductions in three broad categories: Crisis Respite (CR), Emergency Department (ER) and Psychiatric In-Patient (PI). The second examination was conducted on SOS participants form January 1, 2105 – April 30, 2018 examining their claims across three periods: prior to admission to the SOS model, during participation in the SOS model, and after discharged from the SOS model. Results of this analysis will be used to establish an additional VBP component for reimbursement structure around claims-based measures.

The MCOs were commended for demonstrating strength in their dedication to Early and Periodic Screening, Diagnostic, and Treatment standard. MCOs were praised for their innovative ways to outreach members.

In addition, each MCO continued to participate in the statewide collaborative work groups with TennCare and other MCOs. These collaborations remain important strengths for 2018 and have improved how the MCOs educate and conduct outreach to members and providers by presenting a unified message on topics such as adolescent outreach and increasing the number of adolescent well-child visits.

Innovation has always been a priority throughout TennCare. Consistent with its mission "to continuously improve the health and satisfaction of TennCare enrollees," the Division of Quality Improvement works closely with health plan representatives to foster such innovation and encourage adoption of evidencebased practices statewide. In 2018, each MCC demonstrated a strong commitment to quality improvement and best practices across a range of programs. During the various activities monitored by the EQRO, the following activities were identified as promising practices:

Performance Measure Validations

- Continual use of standard and nonstandard supplemental data sources for HEDIS 2018 reporting.
- Ongoing efforts to increase electronic claims submissions from providers
- Excellent processes for tracking and trending all sources of HEDIS data
- Commitment to achieving a more sophisticated internal body of knowledge of the HEDIS reporting process
- Robust audit procedures in place to ensure accuracy

Performance Improvement Projects

- Dedication to ensuring compliance across all PIPs
- Detailed analyses of PIPs maturing to subsequent re-measurement years
- Ongoing multidisciplinary barrier analyses to determine the effectiveness of implemented interventions
- Thorough, comprehensive results covering all required criteria
- Complete measurement descriptions & corresponding documentation of results and significance of findings
- Extensive interpretation of results that illustrated the effectiveness of the improvement activities

Annual Network Adequacy and Benefit Delivery Review

- Improvements to the overall credentialing and re-credentialing process
- Staff training to improve knowledge of documentation requirements
- High compliance with provider to member ratios and geographical-across standards
- Ongoing provider education to improve member outcomes
- Excellent scores related to provider & member benefit notification
- Implementation of the Employment and Community First CHOICES program using the same network of providers and standardized forms and procedures

Annual Quality Survey

- Continued commitment to participating in the statewide collaborative workgroups with TennCare and other MCCs
- Continued commitment to monitoring EPSDT services
- High ratings on Quality Performance standards and Performance Activity Standards
- Ongoing and improved outreach to members and providers

Include a discussion of the ongoing challenges the state faces in improving the quality of care for beneficiaries.

Lack of member engagement in chronic condition programs, wellness programs, and even complex case management programs continues to be a barrier to positive outcomes, both nationally and the TennCare population. Proven programs can be implemented but fail if members cannot be engaged. TennCare MCOs, as well as national research, have identified several reasons for lack of engagement by the Medicaid population. Lack of correct or current phone numbers is always the first barrier listed. Medicaid members are very mobile; they change phone numbers and discontinue use of cell phones frequently. Health plans have found this to be true even when the attempt is made one day after receiving the number. When using traditional identification methodologies, there is often a significant lag time between diagnosis and engagement attempts. Members are much more receptive to help at the time of diagnosis. Psychosocial issues also affect engagement rates. If a member has a behavioral health problem, lack of housing and food, or low self-worth, engaging them in health issues is difficult. Another concern for those attempting to engage Medicaid members, is the fact that many want their immediate needs met and are not receptive to addressing long-term issues. Often initial engagement occurs but retention in a program does not. The last barrier identified is discovering the right message for the targeted audience. This is extremely difficult and varies tremendously among subpopulations. All TennCare health plans use motivational interviewing techniques in an attempt to engage their members. They are also testing engagement techniques such as social media, face-to-face engagement, focus group approaches, and telephonic strategies.

For dual eligible beneficiaries, one of the greatest challenges lies in the coordination of benefits across two complex health insurance programs (Medicare and Medicaid) for individuals who are more likely to have multiple chronic health conditions as well as functional limitations requiring the provision of LTSS. Hospital ADT feeds now allow TennCare to at least be informed when a dual eligible beneficiary is admitted to or leaves a hospital, but the current care coordination tool provides the information only to PCMH or HealthLink providers, and not to health plans, who for individuals receiving LTSS perform critical care coordination functions that can help to facilitiate transition to the most integrated setting appropriate, and with the right post discharge care and supports to help sustain community tenure and avoid readmission.

With respect to individuals receiving LTSS more broadly, the greatest challenge lies in addressing what has become a national workforce shortage in direct care staff to provided needed care—especially in home and community based settings. Without an adequate supply of well-trained staff, it is impossible to deliver high quality LTSS to individuals who need them to ensure their health and safety and their quality of life on a day-to-day basis. Escalating workforce challenges across HCBS programs led to the development of an alternative value-based payment approach in HCBS to directly address the direct service workforce crisis (in addition to the development and implementation of a comprehensive, competency-based workforce development program). The new comprehensive approach to workforce development encompasses an array of provider capacity-building investments and workforce been

development incentives. Investments include engaging national Subject Matter Experts (SMEs) at the University of Minnesota's Institute on Community Integration to assist in establishing processes for the collection and use of workforce-related data at provider and system levels to target and measure improvement efforts over time, and to provide training and technical assistance to providers to support adoption of evidence-based and best practices that have been shown to result in more effective recruitment, increased retention, and better outcomes for people served. Value-based payment strategies will then be implemented to incentivize the provider adoption of *practices* that will lead to desired outcomes, including data collection, reporting, and use at the provider level and adoption of evidence-based and best practice approaches to workforce recruitment/retention as well as organization culture/business model changes. Incentives will also be aligned at the worker level by implementing pass-through incentive payments to ensure wages are increased as DSWs increase their level of training and competency and upon completing the certification program. VBP approaches will transition to financial incentives for specific workforce and quality of life outcomes once practices expected to result in the outcomes have been effectively adopted. Certain components of the strategy will initially be implemented in Employment and Community First CHOICES (i.e., workforce data collection and provider capacity-building investments; however, many providers participate across programs, thus spreading the impact of this work. We hope to implement workforce incentives across LTSS programs, services, populations and settings, and ultimately, to expand the comprehensive approach across HCBS programs and authorities.

Include a discussion of challenges or opportunities with data collection systems, such as registries, claims or enrollment reporting systems, pay-for-performance tracking or profiling systems, electronic health record (EHR) information exchange, regional health information technology collaborative, telemedicine initiatives, grants that support state HIT/EHR development or enhancement, etc.

Although some information systems present challenges to data collection for Quality Improvement and analysis, the State of Tennessee has multiple opportunities for the collection of data to track a variety of quality metrics. Tennessee is constantly seeking ways to upgrade data analytic capabilities across state systems as well as its Medicaid Management Information System (MMIS)-related investments.

With the implementation of the Care Coordination Tool, Tennessee is able to provide the ability for health care providers, case managers, and care coordinators to coordinate patients' care across multiple payers and plan types (i.e., Medicaid, Medicare and Commercial plans). The solution, produces risk scores; prioritize patients and activities based on their risk scores; track gaps in care; allow for view of prescription fill information; produce care plans; allow users to track completion of tasks attributed to the care plans and the patient's needs; utilize eCommunication to foster greater coordination across the Care Team; and support the work of both Patient Centered Medical Home (PCMH) and Health Link care models. Opportunities also include the ability to provide a greater quality of care to patients in a more timely manner.

The implementation of a Clinical Knowledge Module, that includes hospital admission, discharge information and transfer information (ADT), standardizes the clinical information loaded from the ADT feeds. Once hospitals are on-boarded, Tennessee collects and co-locates ADT feeds to begin building a clinical database for the TennCare (HIE) that assists in identifying gaps in care and reducing hospital admissions.

Through the Quality Apps project, the state will have the ability to collect clinical quality data that cannot be acquired from processed medical billing claims. Ultimately, these Quality Apps will provide payers, beginning with the State's Medicaid participating MCOs, with the necessary information to reimburse providers for high quality health outcomes.

EHR Information Exchange and Regional Health Information Collaborative

In Tennessee, HIE development/use has experienced many challenges. Taking advantage of a national initiative, the State has launched Direct Project to create the set of standards and services that, with a policy framework, can enable simple, directed, routed and scalable transport over the Internet to be used for secure and meaningful exchange between known participants in support of meaningful use. Direct technology offers providers a simple and secure way to communicate protected health information (e.g., clinical summaries, continuity of care documents, and laboratory results) between care settings, as well as directly with the patient who also owns a Direct address. Patients are able to communicate via Direct in a secure fashion by using personal health records that are Direct-enabled. The most basic implementation of the Direct Project is secure email via an email client or web portal, which works just like regular email but with an added level of security required for point-to point exchange of sensitive health information. Direct is advantageous for those with an EHR because it helps in meeting the meaningful use requirements for electronic exchange/transport/transfer of electronic health information. As many as six Meaningful Use Modified Stage 2 measures could be met with various implementations of Direct. The state currently has nearly 5,000 DIRECT secure messaging users.

Over the past three years, EHR system adoption measured by the number of providers participating in the EHR Provider Incentive Program, through either Medicare or Medicaid has grown by almost 20%, to 10,951 at the end of August 2016. Combined with Medicare EHR registrations, this means that approximately 39% of the eligible provider types in Tennessee (including hospitals) have registered for the EHR Incentive Program. Since the inception of the program, TennCare has made 4,843 payments to unique providers, totaling a little more than \$253.5 million.

EHR and Meaningful Use

TennCare's Quality Improvement Division is responsible for the meaningful use aspect of the EHR Incentive Program. As such, the Division has four responsibilities:

- Evaluating meaningful use attestations (pre-payment verification)
- Facilitating successful meaningful use
- Collecting MU data
- Analysis and reporting

The prepayment verification procedures have been structured to encourage and enable providers' continued participation in the program even if an attestation is at first incorrect or incomplete. The robust verification procedures also contribute to the success of that participation by correcting mistakes when they are first available for note and identifying areas of common challenge. A key administrative tool in the prepayment verification process is the TennCare attestation portal: The Provider Incentive Payment Program (PIPP) portal. This portal receives attestations, stores the most recent attestation in a given payment year, and allows TennCare staff to approve or return the attestations as they progress through various stages of the portal. Additional functionality in the portal to support administration of the program is constantly being planned and implemented, and such improvements will continue to affect the process, though not the content, of verification procedures. The goal of these improvements is to support electronic submission of Clinical Quality Measures and other measures as technology advances. These improvements will result in greater reliability of submissions, reducing clerical errors.

The Quality Improvement Meaningful Use Unit is in their fifth year of prepayment verification of

meaningful use. The first year of meaningful use in Tennessee was 2012. Data is complete for payment years 2012-2017. We are in the process of closing out the attestation period for payment year 2018.

On August 2, 2018, the Centers for Medicare and Medicaid Services (CMS) finalized the final rule for the FY 2019 Inpatient Prospective Payment System (IPPS) and Long-Term Care Hospital (LTCH) Prospective Payment System that includes policies that rebrand the meaningful use programs as the Promoting Interoperability (PI) program, and changes to the program with a core emphasis on reducing burden and placing a strong emphasis on measures that require advancing health data exchange among providers.

The rule finalizes an EHR reporting period of a minimum of any continuous 90-day period in each of calendar years 2019 and 2020 for new and returning participants attesting to CMS or their state Medicaid agency. Importantly, the final rule reiterates the mandates that require providers to use 2015 edition certified EHR technology (CEHRT) starting in 2019. Requiring providers to use the most updated version of certified EHR technology aligns with the federal agency's mission to promote the use of application programming interfaces (APIs), which can help to streamline the flow of clinical information between providers, patients, and healthcare facilities. Additional changes to the program include more closely aligning the eCQMs reported for MU with those reported for under the Merit-based Incentive Payment System.

Though the MU Unit is still in the process of reviewing attestations for PY 2018, 656 Eligible Professionals (EPs) have already successfully attested to MU. To date no providers have attested to Stage 3. In order to provide more technical aid and education resources to Eligible Professionals reporting public health measures and specialized registries, MU staff has strengthened their partnership with the Tennessee Department of Health. The MU staff has reduced return rates on attestations by providing additional technical assistance on attestation issues that do not require a return for correction but a simple verification of the issue.

Grants that support State HIT/EHR development or enhancement

The state of Tennessee has received grants from the Office of the National Coordinator (ONC), CMS, and SAMSHSA/MITRE to further HIT and HIE across the state. ONC granted \$11.7 million for HIE advancement over a four-year period (February 2010 to February 2014). These funds have assisted in upgrading the state's immunization system, electronic lab reporting, a state DIRECT HISP implementation, the statewide roll-out to providers of DIRECT technology, and ePrescribing adoption, as well as operations and improvement of the program. CMS has granted the state a HIT/HIE IAPD grant of \$25,551,041. \$12,184,496 of these funds is intended to fund administration of the CMS Provider Incentive Program and HIE program in Tennessee as well as updates to the State's incentive program registration system. \$13,366,543 of these funds is intended to fund HIE projects, including providing State HIE Core services, allowing access to clinical data contained in Medicaid claims to both providers and Medicaid recipients, development of regional HIE organizations, and assisting provider practices in attainment of meaningful use.

Include recommendations that the State has for ongoing Medicaid and CHIP quality improvement activities in the state. Highlight any grants received that support improvement of the quality of care received by managed care enrollees, if applicable.

State Innovation Model (SIM) Grants

Tennessee received a SIM Design grant from the Centers for Medicare and Medicaid Innovation in 2013 that was used to develop payment and delivery system reform models (such as episodes of care and Patient Centered Medical Homes) to enhance the quality of care, improve the patient experience of care for members, and reduce costs.

In 2015, TennCare was awarded a State Innovations Model (SIM) Model Test grant by the Centers for Medicare and Medicaid Innovation (CMMI). This grant supports the Tennessee Health Care Innovation Initiative which includes three strategies: Primary Care Transformation, Episodes of Care, and Long-Term Services and Supports. The State's Primary Care Transformation strategy includes an aligned TennCare Patient Centered Medical Home (PCMH) model, a Tennessee Health Link program for TennCare members with the highest behavioral health needs, as well as a shared Care Coordination Tool that allows providers to identify and track the closure of gaps in care linked to quality measures. Episodes of Care focuses on improving the quality and cost of health care delivered in association with acute or specialist-driven health care events such as a surgical procedure or an inpatient hospitalization. TennCare's LTSS strategy focuses on improving quality and shifting payment to outcomes-based measures for NF (including Enhanced Respiratory Care services) and HCBS. It also supports the development and implementation of a comprehensive, competency-based workforce development program and credentialing registry for direct service workers in NF and HCBS settings. The Tennessee Health Care Innovation Initiative will further advance the vision of improved quality of services from the perspective of the member.

GENERAL ACCESS STANDARDS

In general, contractors shall provide available, accessible, and adequate numbers of institutional facilities, service locations, service sites, professional, allied, and paramedical personnel for the provision of covered services, including all emergency services, on a 24-hour-a-day, 7-day-a-week basis. At a minimum, this shall include:

- Primary Care Physician or Extender:
 - (a) Distance/Time Suburban/ Rural/Frontier: < 30 miles/<45 minutes
 - (b) Distance/Time Urban: <a>20 miles/<a>30 minutes
 - (c) Patient Load: 2,500 or less for physician; one-half this for a physician extender.
 - (d) Appointment/Waiting Times: Usual and customary practice (see definition below), not to exceed
 3 weeks from date of a patient's request for regular appointments and 48 hours for urgent care.
 Waiting times shall not exceed 45 minutes.
 - (e) Documentation/Tracking requirements:
 - + Documentation Plans must have a system in place to document appointment scheduling times.
 - + Tracking Plans must have a system in place to document the exchange of member information if a provider, other than the primary care provider (i.e., school-based clinic or health department clinic), provides health care.
- Specialty Care and Emergency Care: Referral appointments to specialists (e.g., specialty physician services, hospice care, home health care, substance abuse treatment, rehabilitation services, etc.) shall not exceed 30 days for routine care or 48 hours for urgent care. All emergency care is immediate, at the nearest facility available, regardless of contract. Waiting times shall not exceed 45 minutes.
- Hospitals
 - (a) Transport time will be the usual and customary, not to exceed 30 miles/45 minutes, except in rural areas where distance may be greater. If greater, the standard needs to be the community standard for accessing care, and exceptions must be justified and documented to the State on the basis of community standards.

In addition, pursuant to 42 CFR 438.68(2), TennCare has established the following standards regarding network adequacy for MLTSS providers:

- Time and distance standards for LTSS provider types in which an enrollee must travel to the provider to receive services
- Adult Day Care: Transport access to licensed Adult Day Care providers, ≤ 20 miles travel distance and ≤ 30 minutes travel time for TennCare enrollees in urban areas, ≤ 30 miles travel distance and ≤ 45 minutes travel time for TennCare enrollees in suburban areas ≤ 60 miles travel distance and ≤ 90

minutes travel time for TennCare enrollees in rural/frontier areas, except where community standards and documentation shall apply.

Network adequacy standards other than time and distance standards for LTSS provider types that travel to the enrollee to deliver services

For services provided in the member's home, MCOs must ensure the following:

- Choice of providers for every HCBS. In general, this means a minimum of 2 contracted providers for each HCBS in every county. MCO provider files must identify MLTSS providers separately by the service(s) they are contracted to provide, and the counties in which they are contracted to provide the service. For services provided in the member's home, it does not mean that the provider has to be located in the county, but rather, have staff to serve people who live in the county, providing those services to members in their homes.
- A sufficient number of providers to initiate services as specified in the person-centered support plan in accordance with the timeframes specified in A.2.9.6 and to ensure continuity of such services without gaps in care. In general, the contract prescribes the specific number of days that an MCO has from the date a member is enrolled in MLTSS to complete an initial assessment, develop an initial plan of care, and initiate HCBS (in the case of ECF CHOICES, "immediately needed HCBS"). For most services, this is 10 business days. This is monitored through ongoing reporting and audit processes to ensure that each MCOs' network is adequate. In addition, TennCare monitors gaps in care through the mandated use of an electronic visit verification system and monthly appeals data.
- For special populations--specifically individuals with I/DD, a network of providers with appropriate experience and expertise in serving people with I/DD and in achieving important program outcomes, such as employment. Quality assurance is accomplished through monitoring of preferred contracting standards which are tracked on the provider file in order for us to ensure that the MCO's network is adequate in terms of the experience and expertise of its providers.

In the future, we also intend to incorporate quality performance as part of the network adequacy structure for LTSS. At this juncture, we are implementing quality monitoring and quality measurement processes that will allow us to identify high performing providers and to prepare us to be able to establish a process for taking quality performance into consideration as part of the review of network adequacy for LTSS providers.

General Optometry Services:

- (a) Transport time will be the usual and customary, not to exceed 30 minutes, except in rural areas where community standards and documentation shall apply.
- (b) Appointment/Waiting Times: Usual and customary not to exceed 3 weeks for regular appointments and 48 hours for urgent care. Waiting times shall not exceed 45 minutes.
- All other services not specified here shall meet the usual and customary standards for the community as determined by TENNCARE.

TENNCARE will evaluate the need for further action when the above standards are not met. At its sole discretion TENNCARE may elect one of three options: (1) TENNCARE may request a Corrective Action Plan

(CAP), (2) a Request for Information (RFI), (3) or an On-Request Report (ORR) depending on the severity of the deficiency.

The requested CAP, RFI or ORR response shall detail the CONTRACTOR's network adequacy considering any alternate measures, documentation of unique market conditions and/or its plan for correction. If TENNCARE determines the CONTRACTOR's response demonstrates existence of alternate measures or unique market conditions, TENNCARE may elect to request periodic updates from the CONTRACTOR regarding efforts to address such conditions.

SPECIALTY NETWORK STANDARDS

The CONTRACTOR shall adhere to the following specialty network requirements to ensure access and availability to specialists for all members (adults and children) who are not dually eligible for Medicare and TennCare (non-dual members). For the purpose of assessing specialty provider network adequacy, TENNCARE will evaluate the CONTRACTOR's provider network relative to the requirements described below. A provider is considered a "specialist" if he/she has a provider agreement with the CONTRACTOR to provide specialty services to members.

Access to Specialty Care

The CONTRACTOR shall ensure access to specialty providers (specialists) for the provision of covered services. At a minimum, this means that:

- The CONTRACTOR shall have provider agreements with providers practicing the following specialties: Allergy, Cardiology, Dermatology, Endocrinology, Otolaryngology, Gastroenterology, General Surgery, Nephrology, Neurology, Neurosurgery, Oncology/Hematology, Ophthalmology, Orthopedics, Psychiatry (adult), Psychiatry (child and adolescent), and Urology; and
- The following access standards are met:
 - Travel distance does not exceed 60/90 minutes miles for at least 75% of non-dual members and
 - o Travel distance does not exceed 90/120 minutes miles for ALL non-dual members

Availability of Specialty Care

The CONTRACTOR shall provide adequate numbers of specialists for the provision of covered services to ensure adequate provider availability for its non-dual members. To account for variances in MCO enrollment size, the guidelines described in this Attachment have been established for determining the number of specialists with whom the CONTRACTOR must have a provider agreement. These are aggregate guidelines and are not age specific. To determine these guidelines the number of providers within each Grand Region was compared to the size of the population in each Grand Region. The CONTRACTOR shall have a sufficient number of provider agreements with each type of specialist in each Grand Region served to ensure that the number of non-dual members per provider does not exceed the following:

Specialty	Number of Non-Dual Members
Allergy & Immunology	100,000
Cardiology	20,000
Dermatology	40,000
Endocrinology	25,000

Gastroenterology	30,000
General Surgery	15,000
Nephrology	50,000
Neurology	35,000
Neurosurgery	45,000
Oncology/Hematology	80,000
Ophthalmology	20,000
Orthopedic Surgery	15,000
Otolaryngology	30,000
Psychiatry (adult)	25,000
Psychiatry (child & adolescent)	150,000
Urology	30,000

Access to Opioid Use Disorder (OUD) treatment providers

The CONTRACTOR shall ensure access to OUD treatment providers for the provision of covered services. At a minimum, this means that:

- (1) The CONTRACTOR shall have provider agreements with OUD treatment providers and
- (2) The following access standards are met:
 - Transport access ≤ 45 miles travel distance and ≤ 45 minutes travel time for at least 75% of nondual members and
 - Transport access ≤ 60 miles travel distance and ≤ 60 minutes travel time for ALL nondual members

Availability of OUD Treatment Care

The CONTRACTOR shall provide adequate numbers of OUD treatment providers for the provision of covered services to ensure adequate provider availability for its non-dual members. To account for variances in MCO enrollment size, the guidelines described in this Attachment have been established for determining the number of OUD treatment providers with whom the CONTRACTOR must have a provider agreement. These are aggregate guidelines and are not age specific. The CONTRACTOR shall have a sufficient number of provider agreements with each type of specialist in each Grand Region served to ensure that the number of non-dual members per provider does not exceed the following:

Specialty	Number of Non-Dual Members
OUD Treatment Provider	10,000

(Provider Enrollment File service type coding options for OUD treatment providers are identified in Attachment V.)

TENNCARE will evaluate the need for further action when the above standards are not met. At its sole discretion TENNCARE may elect one of three options: (1) TENNCARE may request a Corrective Action Plan (CAP), (2) a Request for Information (RFI), (3) or an On-Request Report (ORR) depending on the severity of the deficiency.

The requested CAP, RFI or ORR response shall detail the CONTRACTOR's network adequacy considering any alternate measures, documentation of unique market conditions and/or its plan for correction. If TENNCARE determines the CONTRACTOR's response demonstrates existence of alternate measures or unique market conditions, TENNCARE may elect to request periodic updates from the CONTRACTOR regarding efforts to address such conditions.

ACCESS & AVAILABILITY FOR BEHAVIORAL HEALTH SERVICES

The CONTRACTOR shall adhere to the following behavioral health network requirements to ensure access and availability to behavioral health services for all members (adults and children). For the purpose of assessing behavioral health provider network adequacy, TENNCARE will evaluate the CONTRACTOR's provider network relative to the requirements described below. Providers serving adults will be evaluated separately from those serving children.

Access to Behavioral Health Services

The CONTRACTOR shall ensure access to behavioral health providers for the provision of covered services. At a minimum, this means that:

The CONTRACTOR shall have provider agreements with providers of the services listed in the table below and meet the geographic and time for admission/appointment requirements.

Geographic Access Pequirement	Maximum Time for
Geographic Access Requirement	Admission/Appointment
Transport access <90 miles travel	4 hours (emergency
—	involuntary)/24 hours
for all Child and Adult members.	(involuntary)/ 24
	hours (voluntary)
Not subject to geographic access	Within 30 calendar days
standards	
Transport access ≤ 30 miles travel	Within 10 business days;
distance and ≤ 45 minutes travel time	if urgent, within 48 hours
for at least 75% of CHILD and ADULT	
members and ≤ 60 miles travel	
distance and ≤ 60 minutes travel time	
for all CHILD and ADULT members	
	distance and ≤120 minutes travel time for all Child and Adult members. Not subject to geographic access standards Transport access ≤ 30 miles travel distance and ≤ 45 minutes travel time for at least 75% of CHILD and ADULT members and ≤ 60 miles travel distance and ≤ 60 minutes travel time

include Day Treatment (adult), Intensive Day Treatment (Children & Adolescent) or Partial Hospitalization distance and ≤ 90 minutes travel time for 75% of CHILD and ADULT members and ≤ 120 minutes travel distance and ≤ 120 minutes travel time for all CHILD and ADULT members Within 2 calendar days; for detoxification - withi 4 hours for non- emergency and 24 hours for non- emergency 24 Hour Residential Treatment Services (Substance Abuse) Not subject to geographic access standards Within 10 business days Outpatient Treatment Services (Substance Abuse) Transport access ≤ 30 miles travel distance and ≤ 30 minutes travel time for 75% of CHILD and ADULT members and ≤ 45 miles travel distance and ≤ 45 minutes travel distance and ≤ 45 minutes travel distance and ≤ 45 minutes travel time for all CHILD and ADULT members Within 10 business days			
Intensive Day Treatment (Children & Adolescent) or Partial Hospitalization for 75% of CHILD and ADULT members and ≤ 120 minutes travel distance and ≤ 120 minutes travel time for all CHILD and ADULT members Within 2 calendar days; for detoxification - withi 4 hours in an emergency and 24 hours for non- emergency 24 Hour Residential Treatment Services (Substance Abuse) Not subject to geographic access standards Within 10 business days for detoxification - withi 4 hours in an emergency and 24 hours for non- emergency Outpatient Treatment Services (Substance Abuse) Transport access ≤ 30 miles travel distance and ≤ 30 minutes travel time for 75% of CHILD and ADULT members Within 10 business days for detoxification - withi 4 hours for non- emergency Outpatient Treatment Services (Substance Abuse) Transport access ≤ 30 miles travel distance and ≤ 30 minutes travel time for 75% of CHILD and ADULT members and ≤ 45 miles travel distance and ≤ 45 minutes travel time for all CHILD and ADULT members Within 10 business days for detoxification - with 24 hours Tennessee Health Link Not subject to geographic access Within 30 calendar days	Intensive Outpatient (may	-	Within 10 business days;
(Children & Adolescent) or Partial Hospitalization and ≤ 120 miles travel distance and ≤ 120 minutes travel time for all CHILD and ADULT members Within 2 calendar days; for detoxification - withi 4 hours in an emergency and 24 hours for non- emergency 124 Hour Residential Treatment Services (Substance Abuse) Not subject to geographic access standards Within 10 business days for detoxification - withi 4 hours in an emergency and 24 hours for non- emergency 0utpatient Treatment Services (Substance Abuse) Not subject to geographic access standards Within 10 business days for detoxification - with 4 hours in an emergency and 24 hours for non- emergency 0utpatient Treatment Services (Substance Abuse) Transport access ≤ 30 miles travel distance and ≤ 30 minutes travel time for 75% of CHILD and ADULT members and ≤ 45 miles travel distance and ≤ 45 minutes travel time for all CHILD and ADULT members Within 10 business days for detoxification - with 24 hours Tennessee Health Link Not subject to geographic access Within 30 calendar days	include Day Treatment (adult),	distance and ≤ 90 minutes travel time	if urgent, within 48 hours
Partial Hospitalization 120 minutes travel time for all CHILD and ADULT members Within 2 calendar days; for detoxification - withi 4 hours in an emergency and 24 hours for non- emergency 24 Hour Residential Treatment Services (Substance Abuse) Not subject to geographic access standards Within 10 business days for detoxification - withi 4 hours in an emergency and 24 hours for non- emergency 0utpatient Treatment Services (Substance Abuse) Not subject to geographic access standards Within 10 business days for detoxification - with 4 hours in an emergency and 24 hours for non- emergency 0utpatient Treatment Services (Substance Abuse) Transport access ≤ 30 miles travel distance and ≤ 30 minutes travel time for 75% of CHILD and ADULT members and ≤ 45 miles travel distance and ≤ 45 minutes travel time for all CHILD and ADULT members Within 30 calendar days Tennessee Health Link Not subject to geographic access Within 30 calendar days	Intensive Day Treatment	for 75% of CHILD and ADULT members	
and ADULT members Inpatient Facility Services Transport access ≤ 90 miles travel Within 2 calendar days; (Substance Abuse) for all CHILD and ADULT members Within 2 calendar days; for all CHILD and ADULT members 4 hours in an emergency, 24 Hour Residential Treatment Not subject to geographic access Within 10 business days Services (Substance Abuse) Transport access ≤ 30 miles travel Within 10 business days Outpatient Treatment Services Transport access ≤ 30 miles travel Within 10 business days (Substance Abuse) Transport access ≤ 30 miles travel Within 10 business days for detoxification – with for detoxification – with 24 hours for detoxification – with for 30 minutes travel Within 10 business days (Substance Abuse) Transport access ≤ 30 miles travel Within 10 business days for detoxification – with for 75% of CHILD and ADULT members and ≤ 45 and ≤ 45 miles travel distance and ≤ 45 minutes travel time for all CHILD and ADULT members ADULT members Within 30 calendar days	(Children & Adolescent) or	and \leq 120 miles travel distance and \leq	
Inpatient Facility Services (Substance Abuse) Transport access ≤ 90 miles travel distance and ≤ 120 minutes travel time for all CHILD and ADULT members Within 2 calendar days; for detoxification - withi 4 hours in an emergency and 24 hours for non- emergency 24 Hour Residential Treatment Services (Substance Abuse) Not subject to geographic access standards Within 10 business days for detoxification - withi 4 hours in an emergency and 24 hours for non- emergency 0utpatient Treatment Services (Substance Abuse) Transport access ≤ 30 miles travel distance and ≤ 30 minutes travel time for 75% of CHILD and ADULT members and ≤ 45 minutes travel distance and ≤ 45 minutes travel time for all CHILD and ADULT members Within 30 calendar days	Partial Hospitalization	120 minutes travel time for all CHILD	
(Substance Abuse) distance and ≤ 120 minutes travel time for all CHILD and ADULT members for detoxification - withi 4 hours in an emergency and 24 hours for non- emergency 24 Hour Residential Treatment Services (Substance Abuse) Not subject to geographic access standards Within 10 business days Outpatient Treatment Services (Substance Abuse) Transport access ≤ 30 miles travel distance and ≤ 30 minutes travel time for 75% of CHILD and ADULT members and ≤ 45 miles travel distance and ≤ 45 minutes travel time for all CHILD and ADULT members Within 30 calendar days		and ADULT members	
for all CHILD and ADULT members 4 hours in an emergency, and 24 hours for non-emergency 24 Hour Residential Treatment Services (Substance Abuse) Not subject to geographic access standards Within 10 business days Outpatient Treatment Services (Substance Abuse) Transport access ≤ 30 miles travel distance and ≤ 30 minutes travel time for 75% of CHILD and ADULT members and ≤ 45 minutes travel distance and ≤ 45 minutes travel distance and ≤ 45 minutes travel time for all CHILD and ADULT members Within 30 calendar days Tennessee Health Link Not subject to geographic access Within 30 calendar days	Inpatient Facility Services	Transport access ≤ 90 miles travel	Within 2 calendar days;
24 Hour Residential Treatment Services (Substance Abuse) Not subject to geographic access standards Within 10 business days Outpatient Treatment Services (Substance Abuse) Transport access ≤ 30 miles travel distance and ≤ 30 minutes travel time for 75% of CHILD and ADULT members and ≤ 45 miles travel distance and ≤ 45 minutes travel time for all CHILD and ADULT members Within 30 calendar days	(Substance Abuse)	distance and \leq 120 minutes travel time	for detoxification - within
24 Hour Residential Treatment Services (Substance Abuse) Not subject to geographic access standards Within 10 business days Outpatient Treatment Services (Substance Abuse) Transport access ≤ 30 miles travel distance and ≤ 30 minutes travel time for 75% of CHILD and ADULT members and ≤ 45 miles travel distance and ≤ 45 minutes travel time for all CHILD and ADULT members Within 30 calendar days		for all CHILD and ADULT members	4 hours in an emergency
24 Hour Residential Treatment Services (Substance Abuse) Not subject to geographic access standards Within 10 business days Outpatient Treatment Services (Substance Abuse) Transport access ≤ 30 miles travel distance and ≤ 30 minutes travel time for 75% of CHILD and ADULT members and ≤ 45 minutes travel distance and ≤ 45 minutes travel time for all CHILD and ADULT members Within 30 calendar days			and 24 hours for non-
Services (Substance Abuse) standards Outpatient Treatment Services (Substance Abuse) Transport access ≤ 30 miles travel distance and ≤ 30 minutes travel time for 75% of CHILD and ADULT members and ≤ 45 miles travel distance and ≤ 45 minutes travel time for all CHILD and ADULT members Within 10 business days for detoxification – with 24 hours Tennessee Health Link Not subject to geographic access Within 30 calendar days			emergency
Services (Substance Abuse) standards Outpatient Treatment Services (Substance Abuse) Transport access ≤ 30 miles travel distance and ≤ 30 minutes travel time for 75% of CHILD and ADULT members and ≤ 45 miles travel distance and ≤ 45 minutes travel time for all CHILD and ADULT members Within 10 business days for detoxification – with 24 hours Tennessee Health Link Not subject to geographic access Within 30 calendar days			
Outpatient Treatment Services Transport access ≤ 30 miles travel Within 10 business days (Substance Abuse) distance and ≤ 30 minutes travel time for detoxification – with 1 for 75% of CHILD and ADULT members and ≤ 45 minutes travel distance and ≤ 45 1 minutes travel time for all CHILD and ADULT members 1 Tennessee Health Link Not subject to geographic access Within 30 calendar days	24 Hour Residential Treatment	Not subject to geographic access	Within 10 business days
(Substance Abuse)distance and ≤ 30 minutes travel time for 75% of CHILD and ADULT members and ≤ 45 miles travel distance and ≤ 45 minutes travel time for all CHILD and ADULT membersfor detoxification – with 24 hoursTennessee Health LinkNot subject to geographic accessWithin 30 calendar days	Services (Substance Abuse)	standards	
(Substance Abuse)distance and ≤ 30 minutes travel time for 75% of CHILD and ADULT members and ≤ 45 miles travel distance and ≤ 45 minutes travel time for all CHILD and ADULT membersfor detoxification – with 24 hoursTennessee Health LinkNot subject to geographic accessWithin 30 calendar days			
(Substance Abuse)distance and ≤ 30 minutes travel time for 75% of CHILD and ADULT members and ≤ 45 miles travel distance and ≤ 45 minutes travel time for all CHILD and ADULT membersfor detoxification – with 24 hoursTennessee Health LinkNot subject to geographic accessWithin 30 calendar days			
(Substance Abuse)distance and ≤ 30 minutes travel time for 75% of CHILD and ADULT members and ≤ 45 miles travel distance and ≤ 45 minutes travel time for all CHILD and ADULT membersfor detoxification – with 24 hoursTennessee Health LinkNot subject to geographic accessWithin 30 calendar days			
(Substance Abuse)distance and ≤ 30 minutes travel time for 75% of CHILD and ADULT members and ≤ 45 miles travel distance and ≤ 45 minutes travel time for all CHILD and ADULT membersfor detoxification – with 24 hoursTennessee Health LinkNot subject to geographic accessWithin 30 calendar days			
(Substance Abuse)distance and ≤ 30 minutes travel time for 75% of CHILD and ADULT members and ≤ 45 miles travel distance and ≤ 45 minutes travel time for all CHILD and ADULT membersfor detoxification – with 24 hoursTennessee Health LinkNot subject to geographic accessWithin 30 calendar days			
(Substance Abuse)distance and ≤ 30 minutes travel time for 75% of CHILD and ADULT members and ≤ 45 miles travel distance and ≤ 45 minutes travel time for all CHILD and ADULT membersfor detoxification – with 24 hoursTennessee Health LinkNot subject to geographic accessWithin 30 calendar days			
(Substance Abuse)distance and ≤ 30 minutes travel time for 75% of CHILD and ADULT members and ≤ 45 miles travel distance and ≤ 45 minutes travel time for all CHILD and ADULT membersfor detoxification – with 24 hoursTennessee Health LinkNot subject to geographic accessWithin 30 calendar days			
for 75% of CHILD and ADULT members 24 hours and ≤ 45 miles travel distance and ≤ 45 and ≤ 45 miles travel distance and ≤ 45 minutes travel time for all CHILD and ADULT members Tennessee Health Link Not subject to geographic access Within 30 calendar days	-	•	
and ≤ 45 miles travel distance and ≤ 45 minutes travel time for all CHILD and ADULT members Tennessee Health Link Not subject to geographic access Within 30 calendar days	(Substance Abuse)		
minutes travel time for all CHILD and ADULT members Tennessee Health Link Not subject to geographic access Within 30 calendar days		for 75% of CHILD and ADULT members	24 hours
ADULT members Tennessee Health Link Not subject to geographic access Within 30 calendar days		and ≤ 45 miles travel distance and ≤ 45	
Tennessee Health Link Not subject to geographic access Within 30 calendar days		minutes travel time for all CHILD and	
, , , , , , , , , , , , , , , , , , , ,		ADULT members	
standards	Tennessee Health Link	Not subject to geographic access	Within 30 calendar days
		standards	
IntensiveNot subject to geographic accessWithin 7 calendar days	Intensive	Not subject to geographic access	Within 7 calendar days
Community Based standards	Community Based	standards	
Treatment Services	Treatment Services		
	Supported Housing		Within 30 calendar days
standards		Stanudrus	

Crisis Services (Mobile)	Not subject to geographic access standards	Face-to-face contact within 2 hours for emergency situations and 4 hours for urgent situations
Crisis Stabilization	Not subject to geographic access standards	Within 4 hours of referral
Psychosocial Rehabilitation (may include Supported Employment, Illness Management & Recovery, Peer Recovery services or Family Support service	Not subject to geographic access standards	Within 10 business days

TENNCARE will evaluate the need for further action when the above standards are not met. At its sole discretion TENNCARE may elect one of three options: (1) TENNCARE may request a Corrective Action Plan (CAP), (2) a Request for Information (RFI), (3) or an On-Request Report (ORR) depending on the severity of the deficiency.

The requested CAP, RFI or ORR response shall detail the CONTRACTOR's network adequacy considering any alternate measures, documentation of unique market conditions and/or its plan for correction. If TENNCARE determines the CONTRACTOR's response demonstrates the existence of alternate measures or unique market conditions, TENNCARE may elect to request periodic updates from the CONTRACTOR regarding efforts to address such conditions

Service Type	Service Code(s) for use in position 330-331 of the Provider Enrollment
Psychiatric Inpatient Hospital Services	Adult - 11, 79, 85
	Child – A1 or H9
24 Hour Psychiatric Residential Treatment	Adult - 13, 81, 82
	Child – A9, H1, or H2
Outpatient MD Services (Psychiatry)	Adult – 19
	Child – B5
Outpatient Non-MD Services	Adult – 20
	Child – B6
Intensive Outpatient/ Partial Hospitalization	Adult – 21, 23,
	62 Child - B7,
	C2, C3
Inpatient Facility	Adult – 15,
Services (Substance	17 Child –
Abuse)	A3, A5

At a minimum, providers for the following service types shall be reported on the Provider Enrollment File:

24 Hour Residential Treatment	Adult - 56
Services (Substance Abuse)	Child - F6
Outpatient Treatment	Adult – 27 or
Services (Substance Abuse)	28 Child – D3
	or D4
Tennessee Health Link Services	Adult – 31
	Child –D7
Intensive Community Based Treatment Services	Adult 66 or 83
	Child C7, G2, G6, or K1
Psychiatric Rehabilitation Services:	
Psychosocial Rehabilitation	42
Supported Employment	44
Peer Recover Service	88
Family Support Services	49
Illness Management & Recovery	91
Supported Housing	32 and 33
Crisis Services (Mobile)	Adult - 37, 38, 39
	Child - D8, D9, E1
Crisis Respite	Adult – 40
	Child – E2
Crisis Stabilization	Adult 41
Opioid Use Disorder	P1
Opioid Use Disorder – Enhanced (Reserved for future	P2
use)	

A.2.6.1 CONTRACTOR Covered Benefits

- 2.6.1.1 The CONTRACTOR shall cover the physical health, behavioral health and long-term care services/benefits outlined below. Additional requirements for behavioral health services are included in Section A.2.7.2 and Attachment I.
- 2.6.1.2 The CONTRACTOR shall integrate the delivery of physical health, behavioral health and long-term care services. This shall include but not be limited to the following:
- 2.6.1.2.1 The CONTRACTOR shall operate a member services toll-free phone line (see Section A.2.18.1) that is used by all members, regardless of whether they are calling about physical health, behavioral health and/or long-term care services. The CONTRACTOR shall not have a separate number for members to call regarding behavioral health and/or long-term care services. The CONTRACTOR may either route the call to another entity or conduct a "warm transfer" to another entity, but the CONTRACTOR shall not require an enrollee to call a separate number regarding behavioral health and/or long-term care services.
- 2.6.1.2.2 If the CONTRACTOR's nurse triage/nurse advice line is separate from its member services line, the CONTRACTOR shall comply with the requirements in Section A.2.6.1.2.2 as applied to the nurse triage/nurse advice line. The number for the nurse triage/nurse advice line shall be the same for all members, regardless of whether they are calling about physical health, behavioral health and/or long-term services, and the CONTRACTOR may either route calls to another entity or conduct "warm transfers," but the CONTRACTOR shall not require an enrollee to call a separate number.
- 2.6.1.2.3 As required in Section A.2.9.6, the CONTRACTOR shall ensure continuity and coordination among physical health, behavioral health, and long-term services and supports and ensure collaboration among physical health, behavioral health, and long-term services and supports providers. For CHOICES members and ECF CHOICES members, the member's Care Coordinator or Support Coordinator, as applicable, shall ensure continuity and coordination of physical health, behavioral health, and long-term services and supports, and facilitate communication and ensure collaboration among physical health, behavioral health, and long-term services and supports providers.
- 2.6.1.2.4 Each of the CONTRACTOR's Population Health programs (see Section A.2.8) shall address the needs of members who have co-morbid physical health and behavioral health conditions.
- 2.6.1.2.5 The CONTRACTOR shall provide the appropriate level of Population Health services (see Section A.2.8.4 of this Contract) to non-CHOICES and non-ECF CHOICES members with comorbid physical health and behavioral health conditions. These members should have a single case manager that is trained to provide Population Health services to enrollees with co-morbid physical and behavioral health conditions. If a member with co-morbid physical and behavioral conditions does not have a single case manager, the CONTRACTOR shall ensure, at a minimum that the member's Population Health Care Manager collaborates on an ongoing basis with both the member and other individuals involved in the member's care. As required in Section A.2.9.6.1.9 of this Contract, the CONTRACTOR shall ensure that

upon enrollment into CHOICES or ECF CHOICES, the appropriate level of Population Health activities are integrated with CHOICES care coordination or ECF CHOICES support coordination processes and functions, and that the member's assigned Care Coordinator or Support Coordinator, as applicable, has primary responsibility for coordination of all the member's physical health, behavioral health and long-term services and supports needs. The member's Care Coordinator or Support Coordinator may use resources and staff from the CONTRACTOR's Population Health program, including persons with specialized expertise in areas such as behavioral health, to supplement but not supplant the role and responsibilities of the member's Care Coordinator/care coordination or Support Coordinator/support coordination team. The CONTRACTOR shall report on its Population Health activities per requirements in Section A.2.30.5.

- 2.6.1.2.6 If the CONTRACTOR uses different Systems for physical health services, behavioral health and/or long-term care services, these systems shall be interoperable. In addition, the CONTRACTOR shall have the capability to integrate data from the different systems.
- 2.6.1.2.7 The CONTRACTOR's administrator/project director (see Section A.2.29.1.3.1) shall be the primary contact for TENNCARE regarding all issues, regardless of the type of service, and shall not direct TENNCARE to other entities. The CONTRACTOR's administrator/project director shall coordinate with the CONTRACTOR's Behavioral Health Director who oversees behavioral health activities (see Section A.2.29.1.3.5 of this Contract) for all behavioral health issues and the senior executive responsible for CHOICES activities (see Sections A.2.29.1.3.7 of this Contract) for all issues pertaining to the CHOICES and ECF CHOICES programs.

SERVICE	BENEFIT LIMIT
Inpatient Hospital Services	Medicaid/Standard Eligible, Age 21 and older: As medically necessary. Inpatient rehabilitation hospital facility services are not covered for adults unless determined by the CONTRACTOR to be a cost-effective alternative (see Section A.2.6.5).
	Medicaid/Standard Eligible, Under age 21: As medically necessary, including rehabilitation hospital facility.
Outpatient	As medically necessary.
Hospital	
Services	
Physician	As medically necessary.
Inpatient	
Services	
Physician	As medically necessary.
Outpatient	
Services/Community Health	
Clinic Services/Other Clinic	
Services	

2.6.1.3 CONTRACTOR Physical Health Benefits Chart

SERVICE	BENEFIT LIMIT
TennCare Kids Services	Medicaid/Standard Eligible, Age 21 and older: Not covered.
	Medicaid/Standard Eligible, Under age 21: Covered as medically necessary, except that the screenings do not have to be medically necessary. Children may also receive screenings in-between regular checkups if a parent or caregiver believes there is a problem.
	Screening, interperiodic screening, diagnostic and follow-up treatment services as medically necessary in accordance with federal and state requirements. See Section A.2.7.6.
Preventive Care Services	As described in Section A.2.7.5.
Lab and X-ray Services	As medically necessary.
Hospice Care	As medically necessary. Shall be provided by a Medicare-certified hospice.
Dental Services	Dental Services shall be provided by the Dental Benefits Manager or in some cases, through an HCBS waiver program for persons with intellectual disabilities.
	However, the facility, medical and anesthesia services related to the dental service that are not provided by a dentist or in a dentist's office shall be covered services provided by the CONTRACTOR when the dental service is covered by the DBM or through an HCBS waiver program for persons with intellectual disabilities.

SERVICE	BENEFIT LIMIT
Vision Services	Medicaid/Standard Eligible, Age 21 and older: Medical eye care, meaning evaluation and management of abnormal conditions, diseases, and disorders of the eye (not including evaluation and treatment of refractive state), shall be covered as medically necessary. Routine periodic assessment, evaluation, or screening of normal eyes and examinations for the purpose of prescribing fitting or changing eyeglass and/or contact lenses are not covered. One pair of cataract glasses or lenses is covered for adults following cataract surgery.
	Medicaid/Standard Eligible, Under age 21: Preventive, diagnostic, and treatments services (including eyeglasses) are covered as medically necessary in accordance with TennCare Kids requirements.
Home Health Care	Medicaid /Standard Eligible, Age 21 and older: Covered as medically necessary and in accordance with the definition of Home Health Care at Rule 1200-13-1301 (for TennCare Medicaid) and Rule 1200-13-1401 (for TennCare Standard). Prior authorization required for home health nurse and home health aide services, as described in Rule 1200-13-1304 (for TennCare Medicaid) and 1200- 13-1404 (for TennCare Standard).
	Medicaid/Standard Eligible, Under age 21: Covered as medically necessary in accordance with the definition of Home Health Care at Rule 1200-13- 1301 (for TennCare Medicaid) and Rule 1200-13- 1401 (for TennCare Standard). Prior authorization required for home health nurse and home health aide services, as described in Rule 1200-13-1304 (for TennCare Medicaid) and 1200-13-1404 (for TennCare Standard).

SERVICE	BENEFIT LIMIT
Pharmacy Services	Pharmacy services shall be provided by the Pharmacy Benefits Manager (PBM), unless otherwise described below.
	The CONTRACTOR shall be responsible for reimbursement of injectable drugs obtained in an office/clinic setting and to providers providing both home infusion services and the drugs and biologics. The CONTRACTOR shall require that all home infusion claims contain National Drug Code (NDC) coding and unit information to be paid.
	Services reimbursed by the CONTRACTOR shall not be included in any pharmacy benefit limits established by TENNCARE for pharmacy services (see Section A.2.6.2.2).
Durable Medical	As medically necessary.
Equipment (DME)	Specified DME services shall be covered/non- covered in accordance with TennCare rules and regulations.
Medical Supplies	As medically necessary.
Supplies	Specified medical supplies shall be covered/non-covered in accordance with TennCare rules and regulations.
Emergency Air and Ground Ambulance Transportation	As medically necessary.
Non-emergency Medical Transportation (including Non- Emergency Ambulance Transportation)	Covered non-emergency medical transportation (NEMT) services are necessary non-emergency transportation services provided to convey members to and from TennCare covered services (see definition in Exhibit A to Attachment XI). Non- emergency transportation services shall be provided in accordance with federal law and the Bureau of TennCare's rules and policies and procedures. TennCare covered services (see definition in Exhibit A to Attachment XI) include services provided to a member by a non-contract or non-TennCare provider if (a) the service is covered by Tennessee's Medicaid State Plan or Section 1115 demonstration waiver, (b) the provider could be a TennCare provider for that service, and (c) the service is covered by a third party resource (see definition in Section A.1 of the Contract).

SERVICE	BENEFIT LIMIT
	If a member requires assistance, an escort (as defined in TennCare rules and regulations) may accompany the member; however, only one (1) escort is allowed per member (see TennCare rules and regulations). Except for fixed route and commercial carrier transport, the CONTRACTOR shall not make separate or additional payment to a NEMT provider for an escort.Covered NEMT services include having an accompanying adult ride with a member if the member is under age eighteen (18). Except for fixed route and commercial carrier transport, the CONTRACTOR shall not make separate or additional payment to a NEMT provider for an adult accompanying a member under age eighteen (18).The CONTRACTOR is not responsible for providing NEMT to HCBS provided through a 1915(c) waiver program for persons with intellectual disabilities and HCBS provided through the CHOICES program. However, as specified in Section A.2.11.1.8 in the event the CONTRACTOR shall provide and pay for the cost of transportation for the member to the adult day care facility until such time the CONTRACTOR has sufficient provider capacity. The CONTRACTOR shall be responsible for providing NEMT to dental services for ECF CHOICES members, including medical and dental services related to such dental services.Mileage reimbursement, car rental fees, or other reimbursement for use of a private automobile (as defined in Exhibit A to Attachment XI) is not a covered NEMT service, unless otherwise allowed or required by TENNCARE as a pilot project or a cost- effective alternative service.If the member is a child, transportation shall be provided in accordance with TennCare Kids requirements (see Section A.2.7.6.4.6).Failure to comply with the provisions of this Section
Renal Dialysis	may result in liquidated damages.As medically necessary.
Services	

SERVICE	BENEFIT LIMIT
Private Duty	Medicaid/Standard Eligible, Age 21 and older:
Nursing	Covered as medically necessary in accordance with the definition of Private Duty Nursing at Rule 1200- 13-1301 (for TennCare Medicaid) and Rule 1200- 13-1401 (for TennCare Standard), when prescribed by an attending physician for treatment and services rendered by a Registered Nurse (R.N.) or a licensed practical nurse (L.P.N.) who is not an immediate relative. Private duty nursing services are limited to services that support the use of ventilator equipment or other life sustaining technology when constant nursing supervision, visual assessment, and monitoring of both equipment and patient are required. Prior authorization required, as described Rule 1200-13- 1304 (for TennCare Medicaid) and 1200-13-1404 (for TennCare Standard).
	Medicaid/Standard Eligible, Under age 21: Covered as medically necessary in accordance with the definition of Private Duty Nursing at Rule 1200- 13-1301 (for TennCare Medicaid) and 1200-13-14- .01 (for TennCare Standard) when prescribed by an attending physician for treatment and services rendered by a registered nurse (R.N.) or a licensed practical nurse (L.P.N.), who is not an immediate relative. Prior authorization required as described in Rule 1200-13-1304 (for TennCare Medicaid) and 1200-13-1404 (for TennCare Standard).
Speech Therapy	Medicaid/Standard Eligible, Age 21 and older: Covered as medically necessary by a Licensed Speech Therapist to restore speech (as long as there is continued medical progress) after a loss or impairment. The loss or impairment must not be caused by a mental, psychoneurotic or personality disorder.
	Medicaid/Standard Eligible, Under age 21: Covered as medically necessary in accordance with TennCare Kids requirements.

SERVICE	BENEFIT LIMIT
Occupational Therapy	 Medicaid/Standard Eligible, Age 21 and older: Covered as medically necessary when provided by a Licensed Occupational Therapist to restore, improve, or stabilize impaired functions. Medicaid/Standard Eligible, Under age 21: Covered as medically necessary in accordance with TennCare Kide requirements
Physical Therapy	Kids requirements.Medicaid/Standard Eligible, Age 21 and older:Covered as medically necessary when provided by aLicensed Physical Therapist to restore, improve, orstabilize impaired functions.
	Medicaid/Standard Eligible, Under age 21: Covered as medically necessary in accordance with TennCare Kids requirements.
Organ and Tissue Transplant And Donor Organ Procurement	Medicaid/Standard Eligible, Age 21 and older: All medically necessary and non- investigational/experimental organ and tissue transplants, as covered by Medicare, are covered.These include, but may not be limited to: Bone marrow/Stem cell; Cornea; Heart; Heart/Lung; Kidney; Kidney/Pancreas;

SERVICE	BENEFIT LIMIT
Reconstructive Breast Surgery	Covered in accordance with TCA 56-7-2507, which requires coverage of all stages of reconstructive breast surgery on a diseased breast as a result of a mastectomy, as well as surgical procedures on the non-diseased breast to establish symmetry between the two breasts in the manner chosen by the physician. The surgical procedure performed on a non-diseased breast to establish symmetry with the diseased breast shall only be covered if the surgical procedure performed on a non-diseased breast occurs within five (5) years of the date the reconstructive breast surgery was performed on a diseased breast.
Chiropractic Services	Medicaid/Standard Eligible, Age 21 and older: Not covered unless determined by the CONTRACTOR to be a cost-effective alternative (see Section A.2.6.5). Medicaid/Standard Eligible, Under age 21: Covered as medically necessary in accordance with TennCare Kids requirements.

2.6.1.4 CONTRACTOR Behavioral Health Benefits Chart

SERVICE	BENEFIT LIMIT
Psychiatric Inpatient	As medically necessary.
Hospital	
Services (including	
physician services)	
24-hour Psychiatric	Medicaid/Standard Eligible, Age 21 and older: As
Residential Treatment	medically necessary.
	Medicaid/Standard Eligible, Under age 21: Covered as
	medically necessary.
Outpatient Mental	As medically necessary.
Health Services	
(including physician	
services)	
Inpatient, Residential &	Medicaid/Standard Eligible, Age 21 and older: Covered
Outpatient Substance	as medically necessary.
Abuse Benefits ¹	
	Medicaid/Standard Eligible, Under age 21: Covered as
	medically necessary.
Behavioral Health	As medically necessary.
Intensive Community	
Based Treatment	

SERVICE	BENEFIT LIMIT
Psychiatric- Rehabilitation Services	As medically necessary.
Renabilitation Services	
Behavioral Health Crisis	As necessary.
Services	
Lab and X-ray Services	As medically necessary.
Non-emergency Medical	Same as for physical health (see Section A.2.6.1.3 above).
Transportation	
(including Non-	
Emergency Ambulance	
Transportation)	

¹When medically appropriate, services in a licensed substance abuse residential treatment facility may be substituted for inpatient substance abuse services. Methadone clinic services are not covered for adults.

- 2.6.1.4.1 The CMS Managed Care Rules specify that an MCO may cover, in addition to services covered under the state plan, any services necessary for compliance with the requirements for parity in mental health and substance use disorder benefits in 42 CFR part 438, subpart K. In accordance with this requirement, this Contract identifies the types and amount, duration and scope of services consistent with the analysis of parity compliance conducted by TENNCARE.
- 2.6.1.4.1.1 In accordance with 42 CFR 438.905(a), the CONTRACTOR must comply with 42 CFR Subpart K—Parity in Mental Health and Substance Use Disorder Benefits requirements for all enrollees of a MCO in states that cover both medical/surgical benefits and mental health or substance use disorder benefits under the state plan.
- 2.6.1.4.1.2 TENNCARE does not impose an annual dollar limit on any medical/surgical benefits or includes an aggregate lifetime or annual dollar limit that applies to medical/surgical benefits provided to enrollees through a contract with the state, therefore, the CONTRACTOR shall not impose an aggregate lifetime or annual dollar limit on mental health or substance use disorder benefits, in accordance with 42 CFR 438.905(b), 42 CFR 438.905(c), and 42 CFR 438.905(e).
- 2.6.1.4.1.3 In accordance with 42 CFR 438.910(b)(1), the CONTRACTOR shall not apply any financial requirement or treatment limitation to mental health or substance use disorder benefits in any classification that is more restrictive than the predominant financial requirement or treatment limitation of that type applied to substantially all medical/surgical benefits in the same classification furnished to enrollees (whether or not the benefits are furnished by the same managed care contractor).

- 2.6.1.4.1.4 In accordance with 42 CFR 438.910(b)(2) and as specified in the benefit charts of Section A.2.6.1.3 and A.2.6.1.4, if an enrollee is provided mental health or substance use disorder benefits in any classification of benefits (inpatient, outpatient, emergency care, or prescription drugs), mental health or substance use disorder benefits must be provided to the MCO enrollee in every classification in which medical/surgical benefits are provided.
- 2.6.1.4.1.5 In accordance with 42 CFR 438.910(c)(3), the CONTRATOR shall not apply any cumulative financial requirements for mental health or substance use disorder benefits in a classification (inpatient, outpatient, emergency care, prescription drugs) that accumulates separately from any established for medical/surgical benefits in the same classification.

2.6.1.5 Long-Term Care Benefits for CHOICES Members

- 2.6.1.5.1 In addition to physical health benefits (see Section A.2.6.1.3) and behavioral health benefits (see Section A.2.6.1.4), the CONTRACTOR shall provide long-term care services (including CHOICES HCBS and nursing facility care) as described in this Section A.2.6.1.5 to members who have been enrolled into CHOICES by TENNCARE, as shown in the outbound 834 enrollment file furnished by TENNCARE to the CONTRACTOR.
- 2.6.1.5.2 TennCare enrollees will be enrolled by TENNCARE into CHOICES if the following conditions, at a minimum, are met:
- 2.6.1.5.2.1 TENNCARE or its designee determines the enrollee meets the categorical and financial eligibility criteria for Group 1, 2 or 3;
- 2.6.1.5.2.2 For Groups 1 and 2, TENNCARE determines that the enrollee meets nursing facility level of care including for Group 2, that the enrollee needs ongoing CHOICES HCBS in order to live safely in the home or community setting and to delay or prevent nursing facility placement;
- 2.6.1.5.2.3 For Group 2, the CONTRACTOR or, for new TennCare applicants, TENNCARE or its designee, determines that the enrollee's combined CHOICES HCBS, private duty nursing and home health care can be safely provided at a cost less than the cost of nursing facility care for the member;
- 2.6.1.5.2.4 For Group 3, TENNCARE determines that the enrollee meets the at-risk level of care; and
- 2.6.1.5.2.5 For Groups 2 and 3, but excluding Interim Group 3, if there is an enrollment target, TENNCARE determines that the enrollment target has not been met or, for Group 2, approves the CONTRACTOR's request to provide CHOICES HCBS as a cost-effective alternative (see Section A.2.6.5). Enrollees transitioning from a nursing facility to the community will not be subject to the enrollment target for Group 2 but must meet categorical and financial eligibility for Group 2.

Service and Benefit Limit	Group 1	Group 2	Group 3
Nursing facility care	X	Short-term	Short-term
		only (up to	only
		90 days)	(up to 90 day
Community-based		X	(Specified
, residential alternatives			CBRA service
			and levels o
			reimburseme
			only. See
			below) ¹
Personal care visits (up to 2		Х	Х
visits per day at intervals of			
no less than 4 hours			
between visits)			
Attendant care (up to 1080		Х	Х
hours per calendar year; up			
to 1400 hours per full			
calendar year only for			
persons who require			
covered assistance with			
household chores or errands			
in addition to hands-on			
assistance with self-care			
tasks)			
Home-delivered meals (up		Х	Х
to 1 meal per day)			
Personal Emergency		х	Х
Response Systems (PERS)		Y	X
Adult day care (up to 2080		х	Х
hours per calendar year)		Y	X
In-home respite care (up to		х	Х
216 hours per calendar year)		Y	X
In-patient respite care (up to		Х	Х
9 days per calendar year)		Y	X
Assistive technology (up to		Х	Х
\$900 per calendar year)			
Minor home modifications		Х	Х
(up to \$6,000 per project;			
\$10,000 per calendar year;			
and \$20,000 per lifetime)			
Pest control (up to 9 units		Х	Х

2.6.1.5.3 The following long-term care services are available to CHOICES members, per Group, when the services have been determined medically necessary by the CONTRACTOR.

¹ CBRAs for which Group 3 members are eligible include only: Assisted Care Living Facility services, Community Living Supports 1 (CLS1), and Community Living Supports-Family Model 1 (CLS-FM1)

Service and Benefit Limit	Group 1	Group 2	Group 3
per calendar year)			

- 2.6.1.5.3.1 The CONTRACTOR shall review all requests for short-term NF stays and shall authorize and/or reimburse short-term NF stays for Group 2 and Group 3 members only when (1) the member is enrolled in CHOICES Group 2 or 3, as applicable, and receiving HCBS upon admission; (2) the member meets the nursing facility level of care in place at the time of admission; (3) the member's stay in the facility is expected to be less than ninety (90) days; and (4) the member is expected to return to the community upon its conclusion. The CONTRACTOR shall monitor all short-term NF stays for Group 2 and Group 3 members and shall ensure that the member is transitioned from Group 2 or Group 3, as applicable, to Group 1 at any time a) it is determined that the stay will not be short-term or the member will not transition back to the community; and b) prior to exhausting the ninety (90)-day short-term NF benefit covered for CHOICES Group 2 and Group 3 members.
- 2.6.1.5.3.1.1 The ninety (90) day limit shall be applied on a per admission (and not a per year) basis. A member may receive more than one short-term stay during the year; however, the visits shall not be consecutive. Further, the CONTRACTOR shall be responsible for carefully reviewing any instance in which a member receives multiple short-term stays during the year or across multiple years, including a review of the circumstances which resulted in each nursing facility admission, and shall evaluate whether the services and supports provided to the member are sufficient to safely meet his needs in the community such that transition back to CHOICES Group 2 or Group 3 (as applicable) is appropriate.
- 2.6.1.5.3.1.2 The CONTRACTOR shall monitor, on an ongoing basis, members utilizing the shortterm NF benefit, and shall submit to TENNCARE on a monthly basis a member-bymember status for each Group 2 and Group 3 member utilizing the short-term NF stay benefit, including but not limited to the name of each Group 2 and Group 3 member receiving short-term NF services, the NF in which s/he currently resides, the date of admission for short-term stay, the number of days of short-term NF stay utilized for this admission, and the anticipated date of discharge back to the community. For any member exceeding the ninety (90)-day limit on short-term NF stay, the CONTRACTOR shall include explanation regarding why the benefit limit has been exceeded, and specific actions the CONTRACTOR is taking to facilitate discharge to the community or transition to Group 1, as applicable, including the anticipated timeline.
- 2.6.1.5.3.1.3 In addition to the benefit limits described above, in no case shall the CONTRACTOR exceed the member's individual cost neutrality cap (as defined in Section A.1 of this Contract) for CHOICES Group 2 or the expenditure cap for Group 3.

- 2.6.1.5.3.2 For CHOICES members in Group 2, the services that shall be compared against the member's individual cost neutrality cap include the total cost of CHOICES HCBS and Medicaid reimbursed home health care and private duty nursing. The total cost of CHOICES HCBS includes all covered CHOICES HCBS and other non-covered services that the CONTRACTOR elects to offer as a cost effective alternative to nursing facility care pursuant to Section A.2.6.5.2 of this Contract including, as applicable: CHOICES HCBS in excess of specified CHOICES benefit limits, the one-time transition allowance for Group 2 and NEMT for Groups 2 and 3.
- 2.6.1.5.4 For CHOICES members in Group 3, the total cost of CHOICES HCBS, excluding minor home modifications, shall not exceed the expenditure cap (as defined in Section A.1 of this Contract).
- 2.6.1.5.5 CHOICES members may, pursuant to Section A.2.9.7, choose to participate in consumer direction of eligible CHOICES HCBS and, at a minimum, hire, fire and supervise workers of eligible CHOICES HCBS.
- 2.6.1.5.6 The CONTRACTOR shall, on an ongoing basis, monitor CHOICES members' receipt and utilization of long-term care services and identify CHOICES members who are not receiving long-term care services. Pursuant to Section A.2.30.11.4, the CONTRACTOR shall, on a monthly basis, notify TENNCARE regarding members that have not received long-term care services for a thirty (30) day period of time. The CONTRACTOR shall be responsible for immediately initiating disenrollment of any member who is not receiving TennCarereimbursed long-term care services and is not expected to resume receiving long-term care services within the next thirty (30) days, except under extenuating circumstances which must be reported to TennCare on the CHOICES Utilization Report. Acceptable circumstances may include, but are not limited to, a member's temporary hospitalization or temporary receipt of Medicare-reimbursed skilled nursing facility care. Such notification and/or disenrollment shall be based not only on receipt and/or payment of claims for longterm care services, but also upon review and investigation by the CONTRACTOR as needed to determine whether the member has received long-term care services, regardless of whether claims for such services have been submitted or paid.
- 2.6.1.5.7 The CONTRACTOR may submit to TENNCARE a request to no longer provide long-term care services to a member due to concerns regarding the ability to safely and effectively care for the member in the community and/or to ensure the member's health, safety and welfare. Acceptable reasons for this request include but are not limited to the following:
- 2.6.1.5.7.1 A member in Group 2 for whom the CONTRACTOR has determined that it cannot safely and effectively meet the member's needs at a cost that is less than the member' cost neutrality cap, and the member declines to transition to a nursing facility;
- 2.6.1.5.7.2 A member in Group 2 or 3 who repeatedly refuses to allow a Care Coordinator entrance into his/her place of residence (Section A.2.9.6);
- 2.6.1.5.7.3 A member in Group 2 or 3 who refuses to receive critical HCBS as identified through a comprehensive assessment and documented in the member's PCSP; and

- 2.6.1.5.7.4 A member in Group 1 who fails to pay his/her patient liability and the CONTRACTOR is unable to find a nursing facility willing to provide services to the member (Section A.2.6.7.2).
- 2.6.1.5.7.5 A member in Group 2 or 3 who refuses to pay his/her patient liability and for whom the CONTRACTOR is either: 1) in the case of persons receiving CBRA services, unable to identify another provider willing to provide services to the member; or 2) in the case of persons receiving non-residential HCBS or companion care, the CONTRACTOR is unwilling to continue to serve the member, and the Division of TennCare has determined that no other MCO is willing to serve the member.
- 2.6.1.5.7.6 The CONTRACTOR's request to no longer provide long-term care services to a member shall include documentation as specified by TENNCARE. The State shall make any and all determinations regarding whether the CONTRACTOR may discontinue providing long-term care services to a member, disenrollment from CHOICES, and, as applicable, termination from TennCare.
- 2.6.1.5.7.7 The CONTRACTOR may submit to TENNCARE a request to disenroll from CHOICES a member who is not receiving any Medicaid-reimbursed LTC services based on the CONTRACTOR's inability to reach the member only when the CONTRACTOR has exhausted all reasonable efforts to contact the member, and has documented such efforts in writing, which must be submitted with the disenrollment request. Efforts to contact the member shall include, at a minimum:
- 2.6.1.5.7.8 Multiple attempts to contact the member, his/her representative or designee (as applicable) by phone. Such attempts must occur over a period of at least two (2) weeks and at different times of the day and evening, including after business hours. The CONTRACTOR shall attempt to contact the member at the phone number provided in the outbound 834 enrollment file, any additional phone numbers the CONTRACTOR has on file, including referral records and case management notes; and phone numbers that may be provided in TENNCARE's PAE Tracking System. The CONTRACTOR shall also contact the member's Primary Care Provider and any contracted LTSS providers that have delivered services to the member during the previous six (6) months in order to obtain contact information that can be used to reach the member;
- 2.6.1.5.7.9 At least one (1) visit to the member's most recently reported place of residence except in circumstances where significant safety concerns prevent the CONTRACTOR from completing the visit, which shall be documented in writing; and
- 2.6.1.5.7.10 An attempt to contact the member by mail at the member's most recently reported place of residence at least two (2) weeks prior to the request to disenroll.

2.6.1.6 Long-Term Services and Supports Benefits for ECF CHOICES Members

- 2.6.1.6.1.1 In addition to physical health benefits (see Section A.2.6.1.3) and behavioral health benefits (see Section A.2.6.1.4), the CONTRACTOR shall provide long-term services and supports as described in this Section A.2.6.1.6 to members who have been enrolled into ECF CHOICES by TENNCARE, as shown in the outbound 834 enrollment file furnished by TENNCARE to the CONTRACTOR.
- 2.6.1.6.2 TennCare enrollees will be enrolled by TENNCARE into ECF CHOICES in accordance with criteria set forth in the approved 1115 waiver and TennCare rule.
- 2.6.1.6.3 The following long-term services and supports are available to ECF CHOICES members, per Group and subject to all applicable service definitions, benefit limits, and Expenditure Caps, when the services have been determined medically necessary by the CONTRACTOR.
- 2.6.1.6.4

Benefit	Group 4	Group 5	Group 6	Group 7	Group 8
Respite (up to 30 days per calendar year or up to 216 hours per calendar year only for persons living with unpaid family caregivers)	Х	Х	Х		
Supportive home care (SHC)	Х				
Family caregiver stipend in lieu of SHC (up to \$500 per month for children under age 18; up to \$1,000 per month for adults age 18 and older)	Х				
Community integration support services (subject to limitations specified in the approved 1115 waiver and TennCare Rule)	Х	Х	Х	Х	
Community transportation	Х	Х	Х	Х	
Independent living skills training (subject to limitations specified in the approved 1115 waiver and TennCare Rule)	Х	Х	Х	Х	
Assistive technology, adaptive equipment and supplies (up to \$5,000 per calendar year)	Х	Х	Х	Х	Х
Minor home modifications (up to \$6,000 per project; \$10,000 per calendar year; and \$20,000 per lifetime)	Х	Х	Х	Х	Х
Community support development, organization and navigation	Х			Х	
Family caregiver education and training (up to \$500 per calendar year)	Х			Х	
Family-to-family support	Х			Х	

Benefit	Group 4	Group 5	Group 6	Group 7	Group 8
Decision-making supports (up to \$500 per lifetime)	Х	Х	Х	Х	Х
Health insurance counseling/forms assistance (up to 15 hours per calendar year)	Х			Х	
Personal assistance (up to 215 hours per month)		Х	Х		
Community living supports (CLS)		Х	Х		
Community living supports— family model (CLS-FM)		Х	Х		
Individual education and training (up to \$500 per calendar year)		Х	Х		Х
Peer-to-Peer Support and Navigation for Person-Centered Planning, Self-Direction, Integrated Employment/Self- Employment and Independent Community Living (up to \$1,500 per lifetime)		Х	Х		Х
Specialized consultation and training (up to \$5,000 per calendar year ²)		Х	Х		Х
Adult dental services (up to \$5,000 per calendar year; up to \$7,500 across three consecutive calendar years)	X ³	Х	Х		Х
Employment services/supports as specified below (subject to limitations specified in the approved 1115 waiver and in TennCare Rule)	Х	Х	Х	Х	Х
 Supported employment— individual employment support Exploration Benefits counseling Discovery Situational observation and assessment Job development plan or self- employment plan Job development or self- employment start up Job coaching for individualized, integrated employment or self- employment 	X	X	X	Х	X

 ² For adults in the Group 6 benefit group determined to have exceptional medical and/or behavioral support needs, and for adults in Group 8, specialized consultation services are limited to \$10,000 per person per calendar year.
 ³ Limited to adults age 21 and older.

Benefit	Group 4	Group 5	Group 6	Group 7	Group 8
Co-worker supportsCareer advancement					
Intensive Behavioral Family- Centered Treatment, Stabilization and Supports (IBFCTSS)				Х	
Intensive Behavioral Community Transition and Stabilization Services					Х

- 2.6.1.6.5 In addition to the benefits specified above which shall be delivered in accordance with the definitions, including limitations set forth in the approved 1115 waiver and in TennCare rule, a person enrolled in ECF CHOICES Groups 4, 5, and 6 may receive short-term nursing facility care, without being required to disenroll from their ECF CHOICES group until such time that it is determined that transition back to HCBS in ECF CHOICES will not occur within ninety (90) days from admission. A person enrolled in ECF CHOICES Groups 7 and 8 shall not be eligible to receive short-term nursing facility care.
- 2.6.1.6.6 The CONTRACTOR shall review all requests for short-term NF stays and shall authorize and/or reimburse short-term NF stays for Groups, 4, 5 and 6 members only when (1) the member is enrolled in ECF CHOICES Group 4, 5, or 6 and receiving HCBS upon admission; (2) the member meets the nursing facility level of care in place at the time of admission; (3) the member's stay in the facility is expected to be less than ninety (90) days; and (4) the member is expected to return to the community upon its conclusion. The CONTRACTOR shall monitor all short-term NF stays for Group 4, 5, and 6 members and shall ensure that the member is disenrolled from ECF CHOICES if a) it is determined that the stay will not be short-term or the member will not transition back to the community; and b) prior to exhausting the ninety (90)-day short-term NF benefit covered for ECF CHOICES Group 4, 5, and 6. A person enrolled in ECF CHOICES Groups 7 or 8 is not eligible for a short-term NF stay and must be disenrolled from ECF CHOICES in order to receive Medicaid-reimbursed NF services.
- 2.6.1.6.7 The ninety (90) day limit shall be applied on a per admission (and not a per year) basis. A member may receive more than one short-term stay during the year; however, the visits shall not be consecutive. Further, the CONTRACTOR shall be responsible for carefully reviewing any instance in which a member receives multiple short-term stays during the year or across multiple years, including a review of the circumstances which resulted in each nursing facility admission, and shall evaluate whether the services and supports provided to the member are sufficient to safely meet his needs in the community such that transition back to ECF CHOICES Group 4, 5 or 6 (as applicable) is appropriate.

- 2.6.1.6.8 The CONTRACTOR shall monitor, on an ongoing basis, members utilizing the short-term NF benefit, and shall submit to TENNCARE on a monthly basis a member-by-member status for each Group 4, 5, or 6 member utilizing the short-term NF stay benefit, including but not limited to the name of each Group 4, 5, or 6 member receiving short-term NF services, the NF in which s/he currently resides, the date of admission for short-term stay, the number of days of short-term NF stay utilized for this admission, and the anticipated date of discharge back to the community. For any member exceeding the ninety (90)-day limit on short-term NF stay, the CONTRACTOR shall include explanation regarding why the benefit limit has been exceeded, and specific actions the CONTRACTOR is taking to facilitate discharge to the community including the anticipated timeline.
- 2.6.1.6.9 The cost of such services shall not be counted toward the person's expenditure cap. During the short-term stay, the person's patient liability amount will continue to be calculated based on the community personal needs allowance in order to allow the person to maintain his/her community residence. Additional tracking, reporting and monitoring processes will be put in place for these services.
- 2.6.1.6.10 ECF CHOICES benefits will be subject to an annual per member expenditure cap. Specifically:
- 2.6.1.6.10.1 Individuals receiving Group 4 benefits will be subject to a \$15,000 cap, not counting the cost of minor home modifications;
- 2.6.1.6.10.2 Individuals receiving Group 5 benefits will be subject to a \$30,000 cap. The State may grant an exception for emergency needs up to \$6,000 in additional services per year, but shall not permit expenditures to exceed a hard cap of \$36,000 per calendar year, except that, for purposes of compliance with the federal HCBS Settings Rule, a member receiving Community Living Supports may be permitted to exceed the cap when necessary to permit access to Supported Employment and/or Individual Employment Support benefits.
- 2.6.1.6.10.2.1 The exception applies only to newly requested Individual Employment Support benefits; previously approved Individual Employment Support benefits that have been provided within a member's Expenditure Cap shall not be shifted above the Expenditure Cap by adding other HCBS which are not eligible for this exception.
- 2.6.1.6.10.2.2 For a Group 5 member requiring a Community Stabilization and Transition rate of reimbursement for Community Living Supports (CLS), the higher cost of transitional CLS shall be excluded from the Group 5 member's Expenditure Cap for the year in which the transitional CLS are required, when a member is expected to be safely and appropriately served within the Group 5 Expenditure Cap, once transition to the appropriate ongoing CLS level occurs and the transitional rate ends.
- 2.6.1.6.10.3 Individuals receiving Group 6 benefits will be subject to an annual expenditure cap as follows:
- 2.6.1.6.10.3.1 Individuals in Group 6 with low need as determined by the State shall be subject to a \$45,000 expenditure cap. The State may, on a case-by-case basis, grant an exception for emergency or one-time (including transitional CLS) needs up to seven thousand five

hundred dollars (\$7,500) per calendar year. Except as provided below, the CONTRACTOR shall not permit HCBS expenditures to exceed a hard cap of \$52,500 per calendar year.

- 2.6.1.6.10.3.2 Individuals in Group 6 with moderate need as determined by the State shall be subject to a \$67,500 expenditure cap. The State may, on a case-by-case basis, grant an exception for emergency or one-time (including transitional CLS) needs up to seven thousand five hundred dollars (\$7,500) per calendar year. Except as provided below, the CONTRACTOR shall not permit HCBS expenditures to exceed a hard cap of \$75,000 per calendar year.
- 2.6.1.6.10.3.2.1 Any exception for emergency or one-time needs that may be granted shall apply only for the calendar year in which the exception is approved.
- 2.6.1.6.10.3.2.2 For purposes of compliance with the federal HCBS Settings Rule, a member receiving Community Living Supports may be permitted to exceed the \$75,000 hard cap when necessary to permit access to Supported Employment and/or Individual Employment Support benefits.
- 2.6.1.6.10.3.2.3 This exception shall apply *only* to newly requested Individual Employment Support benefits. Previously approved Individual Employment Support benefits that have been provided within a member's Expenditure Cap shall not be shifted above the Expenditure Cap by adding other HCBS which are not eligible for this exception.
- 2.6.1.6.10.3.3 Individuals with high need as determined by the State shall be subject to a \$88,250 expenditure cap. The State may, on a case-by-case basis, grant an exception for emergency or one-time (including transitional CLS) needs up to seven thousand five hundred dollars (\$7,500) per calendar year. Except as provided below, the CONTRACTOR shall not permit HCBS expenditures to exceed a hard cap of \$95,750 per calendar year.
- 2.6.1.6.10.3.4 The State may grant an exception as follows: for individuals with DD and exceptional medical/behavioral needs as determined by the State, up to the average cost of NF plus specialized services that would be needed for persons with such needs determined appropriate for NF placement; or for individuals with ID and exceptional medical/behavioral needs as determined by the State, up to the average cost of private ICF/IID services.

- 2.6.1.6.10.3.4.1 No exceptions to the Expenditure Cap shall be permitted for individuals with exceptional medical/behavioral needs as determined by the State. When a member's Expenditure Cap is based on the comparable cost of institutional care (an individual cost neutrality cap), the member's Expenditure Cap shall not be exceeded.
- 2.6.1.6.10.4 Individuals receiving Group 7 benefits shall be subject to an expenditure cap based on the comparable cost of institutional care as determined by TENNCARE.
- 2.6.1.6.10.4.1 Any home health or PDN services the member receives shall be counted against the expenditure cap.
- 2.6.1.6.10.4.2 While integrated in the delivery system, behavioral health services (other than IBFCTSS) shall not be counted against the expenditure cap.
- 2.6.1.6.10.4.3 No exceptions to the expenditure cap shall be permitted for individuals in ECF CHOICES Group 7.
- 2.6.1.6.10.5 Individuals receiving Group 8 benefits shall be subject to an expenditure cap based on the comparable cost of institutional care, as determined by TENNCARE, which may as determined appropriate, take into account the cost of short-term inpatient psychiatric hospitalization or other restrictive treatment setting for which the CONTRACTOR would otherwise be responsible for payment.
- 2.6.1.6.10.5.1 Any home health or PDN services the member receives shall be counted against the expenditure cap.
- 2.6.1.6.10.5.2 While integrated in the delivery system, behavioral health services (other than IBCTSS) will not be counted against the expenditure cap.
- 2.6.1.6.10.5.3 No exceptions to the expenditure cap shall be permitted for individuals in ECF CHOICES Group 8
- 2.6.1.6.11 ECF CHOICES members may, pursuant to Section A.2.9.7, choose to participate in consumer direction of eligible ECF CHOICES HCBS and, at a minimum, hire, fire and supervise workers of eligible ECF CHOICES HCBS.

- 2.6.1.6.12 The CONTRACTOR shall, on an ongoing basis, monitor ECF CHOICES members' receipt and utilization of long-term services and supports and identify ECF CHOICES members who are not receiving long-term services and supports. Pursuant to Section A.2.30.11.4, the CONTRACTOR shall, on a monthly basis, notify TENNCARE regarding members that have not received long-term services and supports for a thirty (30) day period of time. The CONTRACTOR shall be responsible for immediately initiating disenrollment of any member who is not receiving TennCare-reimbursed long-term services and supports and is not expected to resume receiving long-term services and supports within the next thirty (30) days, except under extenuating circumstances which must be reported to TennCare on the CHOICES and ECF CHOICES Utilization Report. Acceptable circumstances may include, but are not limited to, a member's temporary hospitalization or temporary receipt of Medicare-reimbursed skilled nursing facility care. Such notification and/or disenrollment shall be based not only on receipt and/or payment of claims for long-term services and supports, but also upon review and investigation by the CONTRACTOR as needed to determine whether the member has received long-term services and supports, regardless of whether claims for such services have been submitted or paid.
- 2.6.1.6.13 The CONTRACTOR may submit to TENNCARE a request to no longer provide long-term services and supports to a member due to concerns regarding the ability to safely and effectively care for the member in the community and/or to ensure the member's health, safety and welfare. Acceptable reasons for this request include but are not limited to the following:
- 2.6.1.6.13.1 A member in any ECF CHOICES Group for whom the CONTRACTOR has determined that it cannot safely and effectively meet the member's needs at a cost that is less than the member' expenditure cap when the member is unable or unwilling to transition to a different ECF CHOICES Group in which the member's needs could be safely and effectively met within the expenditure cap that would be applied in that Group;
- 2.6.1.6.13.2 A member in any ECF CHOICES Group who repeatedly refuses to allow a Support Coordinator entrance into his/her place of residence (Section A.2.9.6);
- 2.6.1.6.13.3 A member in any ECF CHOICES Group who refuses to receive critical HCBS as identified through a comprehensive assessment and documented in the member's PCSP; and
- 2.6.1.6.13.4 A member in any ECF CHOICES Group who refuses to pay his/her patient liability and for whom the CONTRACTOR is either: 1) in the case of persons receiving CBRA services, unable to identify another provider willing to provide services to the member; or 2) in the case of persons receiving non-residential HCBS or companion care, the CONTRACTOR is unwilling to continue to serve the member, and the Division of TennCare has determined that no other MCO is willing to serve the member.
- 2.6.1.6.14 The CONTRACTOR's request to no longer provide long-term services and supports to a member shall include documentation as specified by TENNCARE. The State shall make any and all determinations regarding whether the CONTRACTOR may discontinue providing long-term services and supports to a member, disenrollment from ECF CHOICES, and, as applicable, termination from TennCare.

- 2.6.1.6.15 The CONTRACTOR may submit to TENNCARE a request to disenroll from ECF CHOICES a member who is not receiving any Medicaid-reimbursed long-term services and supports based on the CONTRACTOR's inability to reach the member only when the CONTRACTOR has exhausted all reasonable efforts to contact the member, and has documented such efforts in writing, which must be submitted with the disenrollment request. Efforts to contact the member shall include, at a minimum:
- 2.6.1.6.15.1 Multiple attempts to contact the member, his/her representative or designee (as applicable) by phone. Such attempts must occur over a period of at least two (2) weeks and at different times of the day and evening, including after business hours. The CONTRACTOR shall attempt to contact the member at the phone number provided in the outbound 834 enrollment file, any additional phone numbers the CONTRACTOR has on file, including referral records and case management or support coordination notes; and phone numbers that may be provided in TENNCARE's PAE Tracking System. The CONTRACTOR shall also contact the member's Primary Care Provider and any contracted providers of long-term services and supports that have delivered services to the member during the previous six (6) months in order to obtain contact information that can be used to reach the member;
- 2.6.1.6.15.2 At least one (1) visit to the member's most recently reported place of residence except in circumstances where significant safety concerns prevent the CONTRACTOR from completing the visit, which shall be documented in writing; and
- 2.6.1.6.15.3 An attempt to contact the member by mail at the member's most recently reported place of residence at least two (2) weeks prior to the request to disenroll.

A.2.6.2 TennCare Benefits Provided by TENNCARE

TennCare shall be responsible for the payment of the following benefits:

2.6.2.1 Dental Services

Except as provided in Section A.2.6.1.3 of this Contract, dental services shall not be provided by the CONTRACTOR but shall be provided by a dental benefits manager (DBM) under contract with TENNCARE. Coverage of dental services is described in TennCare rules and regulations.

2.6.2.2 <u>Pharmacy Services</u>

Except as provided in Section A.2.6.1.3 of this Contract, pharmacy services shall not be provided by the CONTRACTOR but shall be provided by a pharmacy benefits manager (PBM) under contract with TENNCARE. Coverage of pharmacy services is described in TennCare rules and regulations. TENNCARE does not cover pharmacy services for enrollees who are dually eligible for TennCare and Medicare.

2.6.2.3 ICF/IID Services and Alternatives to ICF/IID Services

For qualified enrollees in accordance with TennCare policies and/or TennCare rules and regulations, TENNCARE covers the costs of long-term care institutional services in an Intermediate Care Facility for Individuals with Intellectual Disabilities (ICF/IID) or alternative to an ICF/IID provided through a Home and Community Based Services (HCBS) waiver for persons with intellectual disabilities. The CONTRACTOR shall be responsible for providing HCBS to members with an intellectual or developmental disability who are enrolled in ECF CHOICES, as an alternative to services in a Nursing Facility.



C= Community Resources A= Acting for Better Health R=Reducing Stigma E= Empowerment Social and Health Needs 2018 Survey

Social and Health Needs

It matters where you Live, Work, go to School, and Play. A gap in a person's life can stop them from connecting with opportunities to improve and empower their health.

When different groups of people have less access to jobs, health care, food, and other opportunities, this is called a disparity. Disparity means limited opportunities. Social and health needs (health disparities) are all the circumstances that cause poor health in underserved populations.

Many Americans have fewer opportunities due to:

- The area where they live (Rural vs. City);
- Race or ethnicity;
- Age;
- Disability;
- Sex/Gender;
- Income (Lack of jobs or little opportunity to earn a wage a person can live on); and
- Language spoken

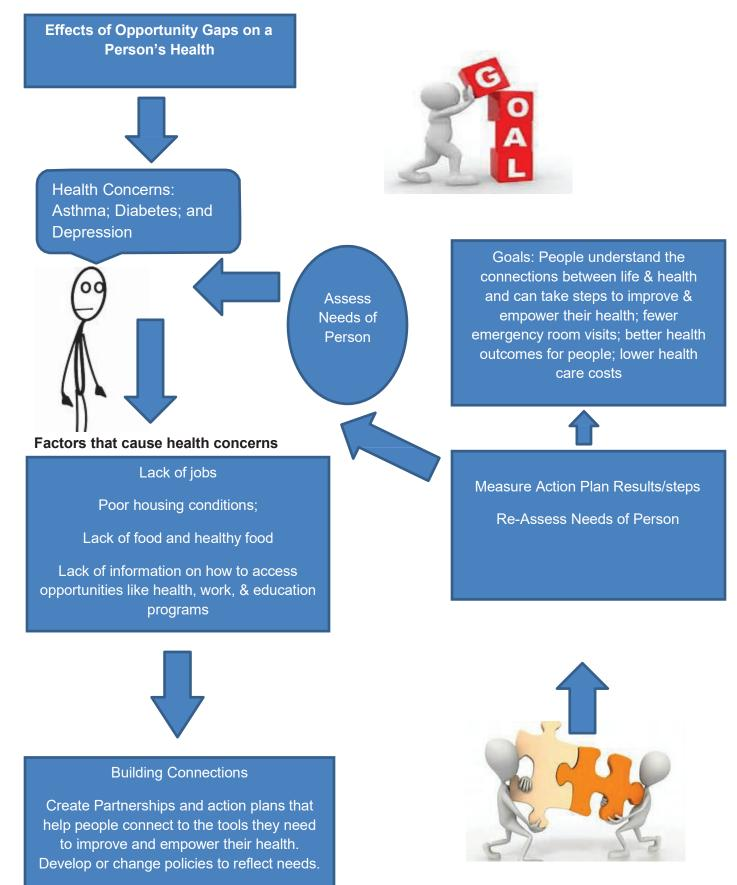
Lack of choice makes a person vulnerable to having unmet social and health needs like:

- Little or poor education;
- Food (Lack access to food or healthy food);
- Poverty;
- A house with mold, lead, pests, or unsafe neighborhood;
- No access to a car, bus, or other transportation;
- High costs for health care or no access to health care;
- Language and cultural barriers; and
- High stress levels

Why is it important to reduce social and health needs?

Good health outcomes start in the communities where TennCare members live. When we develop connections through fragment health and social support systems, this leads to meaningful care coordination and person-centered care for TennCare members, which results in cost savings. Together we can help others connect to tools to improve and empower their health.

How are Social and Health Needs Reduced?



2018 Member and Provider Social and Health Needs Surveys

On September 21, 2018, TennCare launched its third annual social and health needs surveys for TennCare members and providers. TennCare partnered with:

- Amerigroup Community Care of Tennessee ("Amerigroup");
- BlueCross BlueShield of Tennessee ("BlueCare"); and
- UnitedHealthcare Community Plan of Tennessee ("United")

To conduct an online and social media campaign that encouraged members and their providers to take the surveys. The member and provider survey webpages also contained a link to information about community resources.

I. TennCare Member Survey

a. Overview

The 2017 social and health needs member and provider survey results showed a need to address:

- 1. The lack of information in our communities about the resources that are available in the State; and
- 2. The stigmas that are keeping people from seeking health care.

Our 2018 Action Plan goals addressed these two concerns and worked to help improve our communities by:

C= Connecting members with community resources (like food pantries and housing help);

A= Acting for better health by teaching members about their care needs;

R=Reducing stigma often felt by those that are in need of help; and

E= Empowering members to take the steps needed for better health.

The CARE Workgroup designed the 2018 on-line surveys to provide the survey takers with information about community resources and how to overcome stigma. The surveys were renamed the CARE surveys to reflect the goals of the project.

The CARE member surveys were conducted on-line in the English, Spanish, Arabic, Mandarin Chinese, and Vietnamese languages. The member and provider survey formats were accessible to individuals with disabilities and protected the privacy and health care data of survey responders.

The member survey captured eleven (11) social and health needs for the child and adult member populations:

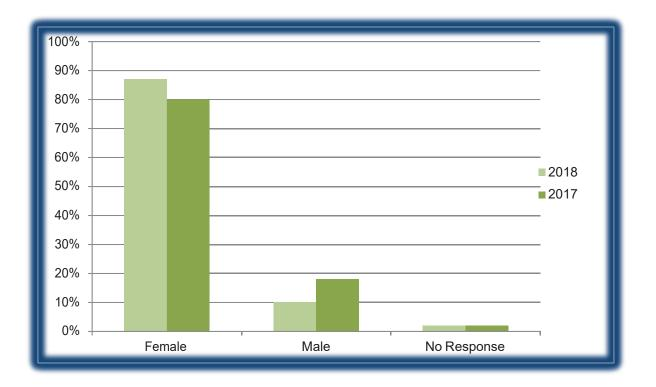
- 1. Food needs;
- 2. Housing needs;
- 3. Utility needs;
- 4. Ability to pay for needed items;
- 5. Transportation needs;
- 6. Health needs, including substance use disorders;
- 7. Domestic violence;
- 8. Educational levels;
- 9. Access to community resources;
- 10. Employment needs; and
- 11. Social data (age, race, gender, etc...)

b. Who Responded to the TennCare Member Survey?

All TennCare Members	1,938
English Survey	1,920
Arabic Survey	2
Chinese Mandarin Survey	2
Spanish Survey	13
Vietnamese	1

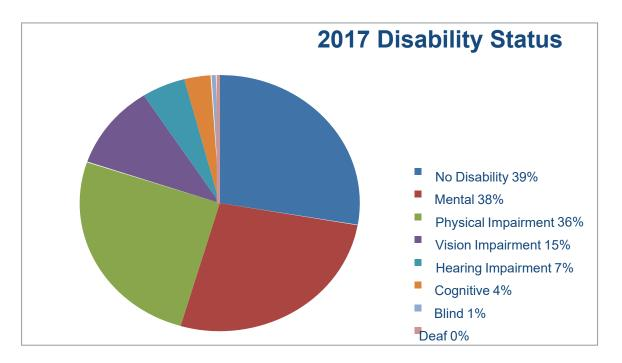
i. Gender Status Results

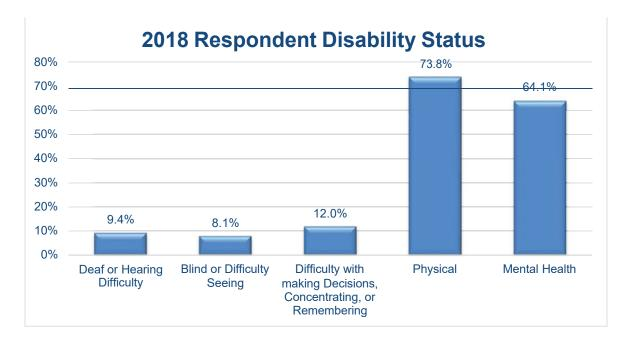
The gender response rate for the 2018 survey was consistent with the 2017 survey responses. In 2018, eighty-seven percent (87%) of the member survey responders identified as female, ten percent (10%) identified as male, and two percent (2%) chose not to answer the question. Compared to 2017, eighty percent (80%) of the member survey responders identified as female, eighteen percent (18%) identified as male, and two percent (2%) chose not to answer the question.



ii. Disability Status Results

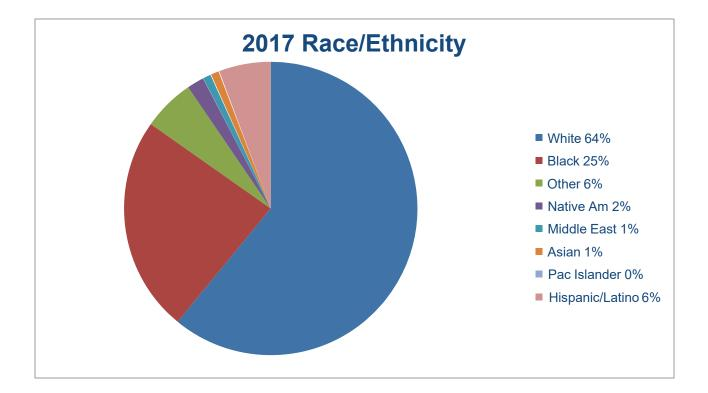
The 2018 results showed an increase in physical and mental health disabilities responses. In 2017, thirtysix percent (36%) of responders identified as a person with a physical disability compared with an increase to seventy-three percent (73%) in 2018. For the 2018 survey, sixty-four percent (64%) of survey responders identified as person with a mental health disability compared to thirty-eight percent (38%) in 2017. The next two (2) charts contain the 2017 and 2018 disability status survey results.

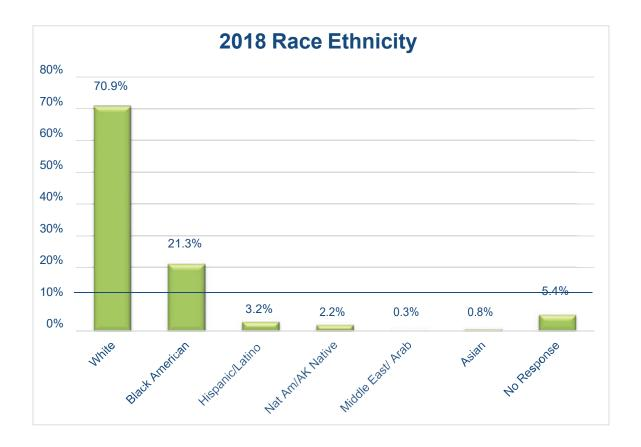




iii. Race/Ethnicity Status Results

There were some similarities between the 2017 and 2018 race/ethnicity survey results. For example, there continued to be a higher response rate for individuals who identify as white Americans and individuals who identify as black Americans in both the 2017 and 2018 surveys. There is a downward trend in the response rate for individuals who identify as a race other than white. For example, in 2016 twenty-two percent (22%) of survey responders identified as either Hispanic or Latino Americans. In 2017, only six percent (6%) identified as either Hispanic or Latino Americans and three percent (3%) in 2018.



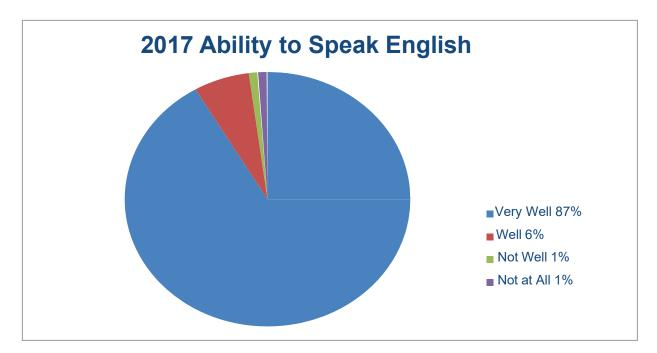


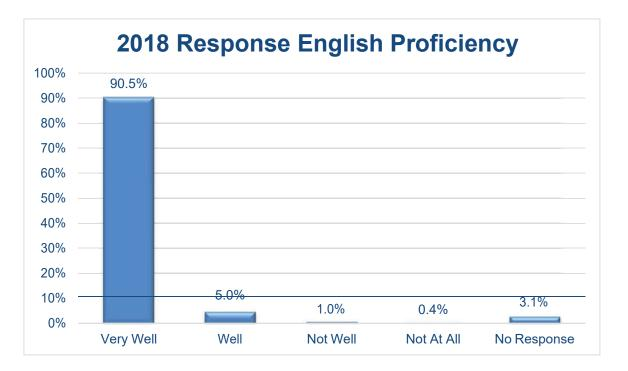
iv. Language Results

Using the following three (3) questions, the 2017 survey gathered language and literacy data for the member population:

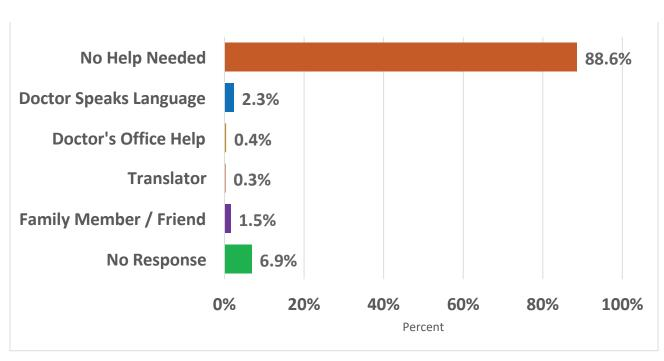
- 1) Member's ability to speak English (English proficiency);
- 2) Member's ability to read and write in English; and
- 3) The language the member is most comfortable speaking.

The 2017 data showed that the majority of members who responded have the ability to speak and read in English with only five percent (5%) responding that they are most comfortable speaking a language other than English. The 2018 results also showed that the majority of the survey responders speak English very well.



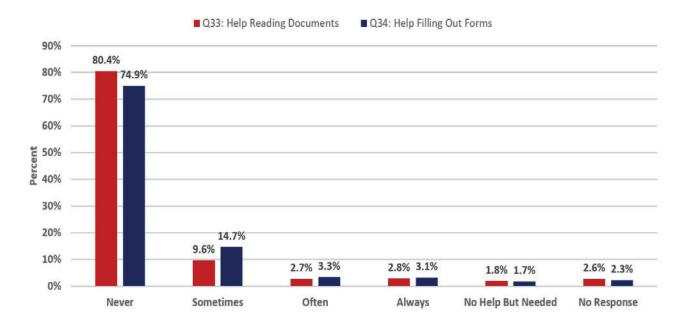


In the 2018 survey, the three 2017 questions were modified to gather information on members' abilities to speak with their doctors, read documents, and complete forms. Eight-nine (89%) percent of the responders reported that they do not need help speaking with their doctor. Eighty (80%) percent of the responders do not need help reading documents and seventy-five (75%) percent do not need help filling out forms.



Help Speaking With Doctor 2018

Help with Documents



v. Member Response by County

Shelby, Hamilton, Knox, and Davidson continued to have the highest number of survey responders.

County	Responders	Percentage
Shelby	263	13.6%
Hamilton	140	7.2%
Кпох	118	6.1%
Davidson	110	5.7%
Anderson	86	4.4%
Rutherford	58	3.0%
Bradley	52	2.7%
Sullivan	46	2.4%
Blount	41	2.1%
Montgomery	41	2.1%
Washington	40	2.1%
Sevier	36	1.9%
Sumner	36	1.9%
McMinn	35	1.9%
Madison	31	1.9%
Greene	27	1.9%
Hamblen	27	1.9%

Putnam	25	1.9%
Carter	22	1.9%
Cocke	22	1.9%
Carroll	21	1.9%
Coffee	21	1.9%
Jefferson	21	1.9%
Campbell	20	1.9%
Hardin	20	1.9%
Hawkins	20	1.9%
Wilson	20	1.9%

c. TennCare Member Social and Health Needs

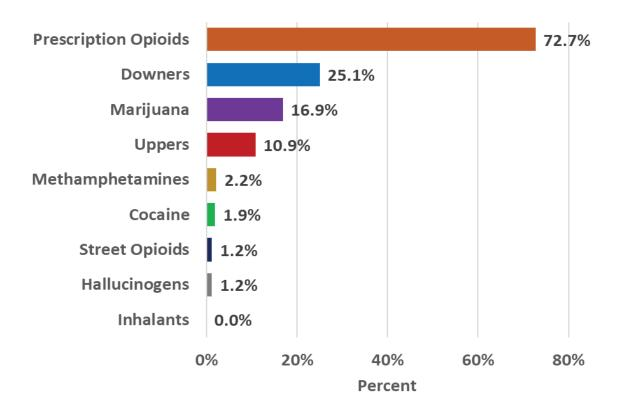
i. Mental Health & Substance Use Disorders

In 2017, twelve (12%) percent of responders reported that stigma kept them from going to their doctor for help with mental health issues and thirty-seven (37) reported that they needed to get care for substance use issues. To address these results, the survey included pop-up questions that provided participants with information about community resources and over-coming stigma associated with mental health, substance use, and HIV/AIDS.

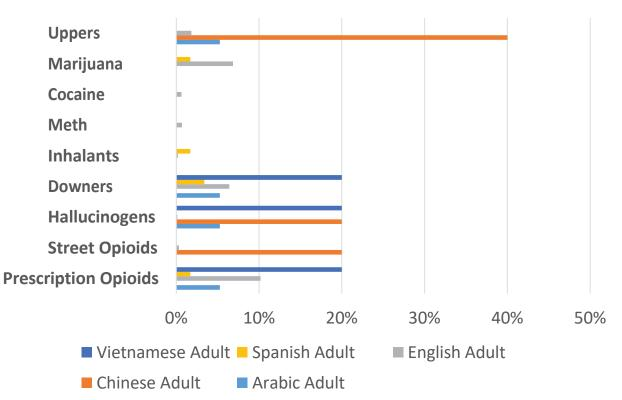
These areas showed a positive improvement for the 2018 responders. Ninety-four (94%) percent of the responders reported that they would ask their doctor for help with mental health issues and substance use issues (6% who would not). However, the 2018 survey revealed that a majority of the survey responders (73%) reported that they were experiencing stress that made them feel tense, on edge, nervous or worried, or can't sleep because they are thinking about problems.

Compared to the substance use data from the 2017 survey, there was a large increase of responders using prescription opioids and downers with a large decrease in the use of uppers. In 2018, (40%) of responders reporting having used drugs within the past year. These responders reported having used prescription opioids (73%), downers (25%), marijuana (17%), and uppers (11%).

2018 Substance Use



% of 2017 language group responders who has used the item



A deeper analysis of the 2018 prescription opioids data revealed correlations with drug use in the past year, using downers, unable to work due to a disability, having a physical disability, and age of the responders.

Link to Prescription Opioids	Score
Drug Use in Past Year	0.716
Downers	0.261
Unable to Work/Disability	0.372
Disability	0.256
Physical Disability	0.460
Age	0.272
18-24 and 25-34 year olds	Less than expected
45-54 and 55-64 year olds	More than expected

ii. Food Insecurity

Compared to the 2107 results, there was a five percent (5%) increase in the number of responders who reported that they are food insecure. In 2018, thirty-six (36%) reported having to eat less and skip meals comparted to thirty-one (31%) in 2017.

For the responders that reported being food insecure, there was a correlation with them also experiencing issues with utilities, transportation, home problems, affording certain items, and not having a steady place to live.

Issue Related Food Insecurity	Score
Utilities Cut Off Y/N	0.307
Worried Losing Utilities Y/N	0.328
Dependable Transportation	0.372
Home Listed Problems	0.256
Afford Listed Items	0.460
Internet	0.299
Clothing	0.447
Phone	0.342
Medicine	0.412
No Steady Living Place/May Lose	0.322

ii. Other Areas of Concern

Thirty-three (33%) percent of responders reported that they have not been tested for HIV. There was a four (4%) percent increase in the number of responders experiencing domestic violence.

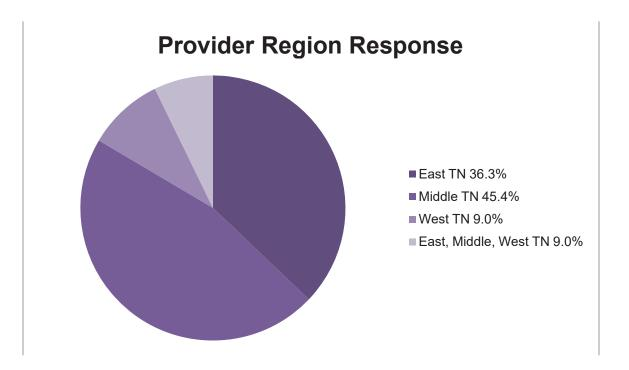
Regarding whether members would accept from a community resource group, eighty- two (82%) percent of the responders reported that if they needed help, they would ask a community resource group for help. When asked if their personal doctor helps connect them to community resources, fifty-four (54%) reported that their doctor does not help them. However, this data conflicts with the provider survey results (located below).

II. TennCare Provider Survey

In order to create a more in-depth picture of the social and health needs that are being experienced by the TennCare member populations, TennCare conducts a provider survey. The provider survey collected information in the four (4) areas:

- 1. Provider Demographics
- 2. Patient Interactions
- 3. Patient Screening; and
- 4. Learning Opportunities

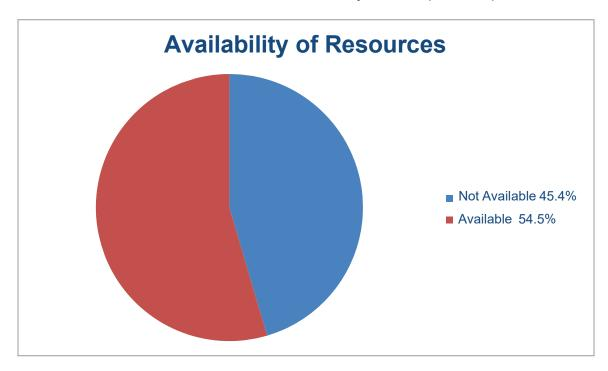
The results of the survey were reported at the East, Middle, and West Tennessee regional levels. Twenty-two (22) providers responded to the survey.



Tennessee Region Served	Number of Provider Responses
East Tennessee	8
Middle Tennessee	10
West Tennessee	2
East, Middle, West Tennessee	2

a. Social and Health Needs

Ten (10) of the twenty-two (22) providers responded that there was a lack of resources to address the social and health needs in the community that their practice operates.



When asked if they connected their patients to community resources, eighteen (82%) of the providers reported that they did help patients access community resources. Forty-one (41%) of the providers reported that they screened patients for social needs.

b. Stigma

Since the 2017 Member Survey results showed that stigma was preventing members from seeking health care, the 2018 provider survey asked providers if they discussed stigma with their patients. Fifty-five (55%) of the providers reported that they do discuss stigma with their patients.

Additionally, the survey asked providers "In the community that you serve what stigmas are keeping patients from seeking care/treatment?" (choose all that apply). The providers reported that poverty, lack of understanding about healthcare, mental health concerns, and substance use disorders are preventing people from seeking health care services.

The providers responded as follows:

Stigma	Number of Provider Responses
Poverty	18
Lack of Understanding about Health Care	17
Mental Health	16
Substance Use Disorders	12
Alzheimer's/Dementia	6
HIV/AIDs	3

C. Learning Opportunities

The 2018 survey gave providers the ability to tell us about the learning opportunities that would be useful to their practice teams. The providers reported that their practices would benefit from learning more about the following topics:

- Substance use disorders
 - Making referrals for positive screens, developing patient treatment plans, and multidimensional patient assessments;
- Improving asthma outcomes; and
- Serving HIV/AIDS.

2019 CARE Action Plan

1,938 members participated in the 2018 social and health needs survey. The survey results found that members who reported that they are food insecure are experiencing issues with utilities being cut off, accessing dependable transportation, being able to afford certain items, and do not have a steady place to live.

On July 11, 2018, the CARE Workgroup held a meet-and-greet with several state agencies and community resource organizations. This meeting helped further the Workgroup's goal for building connections between health and social resource organizations. To continue fostering the collaborative efforts, each participant received an attendee contact list and a community resource list was added to TennCare's Civil Rights and Provider Social and Health Needs webpages.

Additionally, the Workgroup explored an initiative with the United Way to help improve the 2-1-1 community resource finder database. The exploration resulted in helping the United Way hire interns to work on the 2-1-1 system.

In January of 2019, TennCare's Office of Civil Rights Compliance ("OCRC") was awarded a mentorship with the Illinois Public Health Institute ("IPHI") through its affiliate Data Across Sectors for Health ("DASH"). The DASH Mentor Program is a co-production between the DASH National Program Office and a set of highly-capable collaborative leaders, selected for their experience, capacity and interest in developing new leaders and the nationwide network for collaborative multi-sector data sharing to address social and health needs.

During this mentorship, OCRC participated in the following activities:

- Engaging in the All-In online community by joining the assigned DASH Mentor group page, creating individual member profiles and a project profile, and sharing of knowledge and resources through the Open Forum
- Attending a kick-off webinar for each group to establish a shared goal(s) and discuss what they collectively want to learn/accomplish
- Identifying and working towards an individual team/site goal for how to build capacity, knowledge, or advance some aspect of work in their local collaboration
- Participating in quarterly cohort group webinars led by Mentors
- Attending individual check-in calls with Mentors and/or completing activities during "Action Periods" (designated time for Mentees to move forward between group webinars)
- Completing two surveys (midpoint and end of project) to anonymously share feedback with the DASH about the Mentor Program; and some may be asked to participate in interviews or focus groups at the end of the program
- Completing the All-In capacity assessment at the beginning and end of the mentorship period
- Contributing to the development of resources/product for dissemination to the All-In network

For the Mentorship project, OCRC created a roadmap/ synopsis for leveraging **s**ocial and health needs data collection methods, analytics, and referral tools. To develop the synopsis, OCRC explored how TennCare and its partners are collecting and sharing person-centered health, social needs data; the accessibility, share ability, usability of this data, and methods for assisting members with leveraging available community resources.

2019 Action Plan – this is an ongoing effort

Activity	Action Steps	Performance Indicators	Target Goal
Targeted activities to promote CLAS awareness with the health care provider community	Identify and/or develop materials and resources for MCO provider educators Include CLAS resources on TennCare's and the MCOs' websites	Number of providers who received education on CLAS Resources are available on TennCare's and the MCOs' websites	Help the heath care provider communities recognize barriers to services and take action to reduce those barriers
Make available to the health care provider community resource guides for working with individuals from Tennessee's top 15 Limited English Proficient cultures and working with individuals with disabilities	Identify and/or develop materials and resources for the health care provider community Include the materials and resources on TennCare's and the MCOs' websites	Number of resources that have been identified and/or developed and are available to the health care provider community	Help the heath care provider communities recognize barriers to services and take action to reduce those barriers
Rework websites and member materials to increase member engagement and understanding of services and making health care decisions	Research organizations that have successfully improved their messaging and materials. Review our materials and revise as needed	Number of websites and materials that have been reviewed and revised as needed	Provider members with the tools and information to make healthy choices
Open dialogue with underserved members and with community leaders	Identify and invite members and community leaders to dialogue sessions	Dialogue sessions have occurred at least twice in each Grand Region	Learn more about issues/barriers and build partnerships that focus on barriers in those communities

Acknowledgements

Amerigroup Community Care of Tennessee ("Amerigroup"), BlueCross BlueShield of Tennessee ("BlueCare"), and UnitedHealthcare Community Plan of Tennessee ("United") were generous in their support and outreach efforts to promote the 2017 Social and Health Needs Survey for TennCare members and providers. These health plans are highly dedicated to promoting opportunities for improving and empowering the health of all Tennesseans.

Amerigroup Community Care of Tennessee ("Amerigroup")

The Amerigroup Community Care of Tennessee's Cultural and Linguistic Program's mission is to help enhance the health status of its members by ensuring customer-focused and customer-driven services that are both culturally competent and linguistically appropriate.

Amerigroup Community Care of Tennessee recognizes the increasing importance of delivering culturally relevant health care benefits, solutions and education that address the diverse needs of individuals and families in the communities we serve. An interdepartmental approach and collaboration helps to ensure the implementation of culturally and linguistically appropriate health care related services to members with diverse health beliefs and practices, limited English proficiency (LEP) and variable literacy levels. In 2017, Amerigroup was awarded the Multicultural Health Care (MHC) Distinction from NCQA.

In addition to goal and measurement identification, the Quality Management (QM) department, in collaboration with other key departments, establishes an annual written evaluation of the CLAS improvement and health disparities reduction goals and measurements. The annual evaluation includes:

- A description of completed and ongoing activities for CLAS and health disparities reduction
- Trending of measures to assess performance
- Analysis of results and initiatives, including barrier analysis
- Evaluation of overall effectiveness of the program and of the interventions to address CLAS and health disparities.

At Amerigroup, one of our core values is a commitment to innovation. In order to be a truly innovative company, we must understand and address the needs of the diverse population

we are privileged to serve. Our commitment to diversity and our ability to benefit and learn from our own collective backgrounds and experiences is critical to achieving our vision to be America's valued health partner.

Our Diversity & Inclusion team continues to focus on equipping leaders with the tools and information they need so we can reap the benefits of a diverse workforce. Leadership has built diversity initiatives into their 2017 goals, and leadership training is available to help make more objective decisions about talent and create a more inclusive environment. Our associates can take advantage of information and resources on the Diversity & Inclusion community online through our internal website, and they can join any of our nine Associate Resource Group (ARG) communities, groups that play such an important role in engaging associates in diversity initiatives. In our ARG communities there are professional and personal development opportunities, where associates benefit from different perspectives and innovative ideas connect culture to business decisions.

In 2017, a Diversity and Inclusion Toolbox was made available to all Amerigroup associates. These tools include a wealth of resources such as job aids, articles of interest, infographics, research and benchmarking that can help to improve the understanding and appreciation of cultural norms and differences that affect behaviors, needs, preferences and perspectives among Anthem associates, our members, clients and customers.

Amerigroup contracts with providers and other health professionals who are committed to serving a diverse population. These individuals have the ability to meet the cultural, ethnic, racial and language/communication needs of Amerigroup's members. To support this effort, training about acknowledging and respecting cultural differences (cultural competency training) is provided during orientation and on an ongoing basis in many formats (webinars, online resources in the provider portal, individual training as needed).

In addition, Amerigroup seeks to maintain a provider network that reflects the make-up of its members and can support the needs of different members. The determination of whether or not Amerigroup has enough providers is based on the languages that members speak.

Amerigroup's provider database includes languages spoken at provider offices. Information on the languages that a provider can either speak or hire interpreters for is required on the provider applications, and the information is entered into a database system, which is used to produce and update the Provider Directory. Updates to provider demographic data, including language, are entered into the database as received from provider offices. Members can use the Provider Directory to obtain information on languages spoken by provider offices, or they can contact the Customer Care Center (CCC)/Member Services.

Reducing health disparities requires systematic change that is targeted to the needs of individual members. Amerigroup-Tennessee continues to look for innovative ways to reduce disparities in care.

BlueCross BlueShield of Tennessee (BlueCare)

Health equity is achieved when all individuals achieve their best health. BlueCare understands that, as a health care organization, it plays a significant role in achieving health equity through the ability to address opportunity gaps at the point of care. A greater risk for poor health outcomes is created when its members are faced with multiple opportunity gaps.

Researching health care opportunity gaps and changing Quality Improvement interventions is part of BlueCare's goal of creating community partnerships. These partnerships help members take the steps they need to improve their health. BlueCare's action plans work on opportunity gaps across Tennessee's geographical, ethnic, racial, and illness-based areas. These areas include the most heavily populated areas of the state and areas so rural that even the most basic services are difficult to provide. BlueCare's action plans include:

Community Advisory Panel- BlueCare's Community Advisory Panel is comprised of local leaders across Tennessee already engaged in working to reduce opportunity gaps in their own communities. The panel meets twice (2) a year and discusses efforts to reduce health care opportunity gaps.

Faith-based Coalition- BlueCare has partnered with local church leaders in efforts to improve health and quality of life for the communities it serves. The group meets two to three times per year to discuss methods of mobilizing churches to provide social and emotional support for behavior change.

Faith-based Toolkit- The goal of the Faith-based Toolkit ("FBTK") is to develop an intervention to increase engagement among BlueCare, members, and faith-based communities and to improve the health knowledge of members within these communities.

Learning about Opportunity Gaps- BlueCare offers extensive training to its staff member

to help reduce healthcare opportunity gaps by means of the Social Determinants Empathy Workshop[™] by Consilience Group, LLC. The training is offered to all staff and required as part of the new hire training for all members facing staff.

The Social Determinants Empathy Workshop[™] is designed to increase understanding of the gaps in a person's life and is needed for that person to improve their health. Another version of the workshop tailored for BlueCare, Reducing Healthcare Disparities through Trusting Relationships, is designed for staff members who work directly with members to provide resources for improved health and wellness. It highlights using empathy when working with members to create a long-term trusting relationship between health care organizations and those they serve.

Cultural and Linguistic Need- Reviewing data on health opportunity gaps in different health care areas serves as the basis for BlueCare's population health management programs. It also guides efforts to reduce ethnic, racial, and illness-based opportunity gaps. Several data sources are used for the review including enrollment data, United States (US) Census data and the Consumer Assessment of Healthcare Providers and Systems ("CAHPS") survey data. BlueCare is improving its ability to collect data in the five (5) specific demographic categories.

Racial/Ethnic Health Opportunity Gap Population Assessment is conducted to gain a deep understanding of ethnic and racial health gaps among BlueCare's complete member base.

Partnership with NextHealth Technologies- Through BlueCare's partnership with NextHealth Technologies, BlueCare will determine the best outreach approach to help members take the steps they need to get care. BlueCare's partnership with NextHealth is designed to improve member participation by:

- i. Generating predictive insights on member behavior
- ii. Defining target populations for outreach
- iii. Designing customized campaigns using advanced behavior change techniques
- iv. Loading, launching and tracking campaign causality

Provider Office Screening Events- The Provider Office Screening event intervention focuses on building connections with BlueCare network provider practices to offer TennCare Kids screening events. BlueCare has identified our providers with the largest number of TennCare Kids gaps in care. BlueCare will partner with these providers for

TennCare Kids screening events.

Limited English Proficiency Screening Events- The Limited English Proficiency (LEP) screening event intervention focuses on building connections with BlueCare's network provider practices to offer TennCare Kids screening events. BlueCare has identified its providers with the largest number of LEP members with TennCare Kids gaps in care. BlueCare will partner with these providers for TennCare Kids screening events. A new targeted Spanish member invitation will be mailed to each identified LEP member with a TennCare Kids gap in care.

Provider Partnerships- Based on recent onsite visits and conversations with BlueCare's strategic provider partners, BlueCare has become increasingly more aware of the important role that it plays in provider education for TennCare Kids services. During BlueCare's key leadership's routine face to face visits, it is educating providers on the CMS 416 reporting periods, the periodicity schedule and the frequency of visits, basic coding principles, addressing barriers with claim submission when members have other insurance, and offering more in-depth coding/billing assistance through TNAAP. BlueCare will continue this approach during 2017.

MCO Collaboration- BlueCare Tennessee plans to partner with United Healthcare, Amerigroup, and DentaQuest for TennCare Kids screening events. All three MCOs conduct TennCare Kids outreach events for adolescents aligning those by provider groups could improve the participation rates and increase revenue for the providers. The purposes of the events are to give BlueCare Tennessee members with gaps in care the opportunity to receive TennCare Kids screenings.

Interagency Meetings- BlueCare attends state agency/community-based organization meetings because it helps partners to reach unanimous decisions when urgent and crucial health matters need to be discussed and brainstormed through personal interaction. For example, we meet with various Health Councils to educate members on their counties screening rates and work to establish new partnerships to combat the issue. The focus of these meetings is to:

- Increase awareness of health promotions and disease prevention
- Collaborate with health care providers to increase screening rates
- Partner with community agencies
- Combat health issues
- Support community projects and special screening events
- Promote accessible quality health care

UnitedHealthcare Community Plan of Tennessee ("United")

Although United has an active Cultural Competency Committee, it is developing an opportunity gap (health disparities) action plan. UnitedHealth Group founded the Health Equity Services Program that brings together its business leaders from its Commercial, Medicare and Medicaid departments to create a universal approach in reducing health opportunity gaps and improving member experiences.

The main program goals are to:

- Reduce health opportunity gaps to help communities achieve improved health; and
- Embrace diversity by creating a range of activities that are designed around a person's life that will promote health and reduce health care costs.

Current program priorities include:

- Establishing the foundation for multicultural population stratification
- Understanding gaps in health and health care to develop interventions
- Refining the patient-centered approach based on member demographics, including race, ethnicity and language preferences; and
- Growing multicultural capabilities to enhance the member experience

By using the work of the Health Equity Services program, United will improve its ability to offer culturally competent care management programs and services. Currently UnitedHealthcare Community Plan of Tennessee is developing pilots for the following measures in the associated counties:

- Adolescent Well Care Visits Shelby County (all ethnicities)
- Prenatal and Post-Partum Care Shelby County (African American women)
- Comprehensive Diabetes Care (Eye) Davidson County (African American, Hispanic and White ethnicities); and
- Well Child Visits in the First 15 Months of Life (Six (6) or more visits)

United has built partnerships with Tennessee communities by participating in the following programs, which address opportunity gaps:

School Based Programs- United works with Healthy Kids and Teens (a vendor) to offer 12week long fitness and nutritional education programs at schools and/or community centers across the state. These programs are open to all children at the school or center, not just United members. Since the programs are 12 weeks long, United has sessions in the spring (anytime between January and May) and in the fall (September – December).

NHBW Teen Summit- This summit is designed to demonstrate to young African-American women, choices made in the teen years can have a significant positive impact on their future. The program encourages young women to set goals, take care of their health and chart a course that will give them a better tomorrow. United's President/CEO was the keynote speaker at this event.

Screening Events- United currently has twenty-eight (28) Early and Periodic, Screening, Diagnosis, and Treatment ("EPSDT") services and other screening events scheduled in eleven (11) counties, for the first quarter of 2017. Most of these events are provider-based events or campaigns. United continues to work most efficiently and effectively in this setting; however, it also works closely with county health departments, churches, schools and other community agencies to plan and promote events in the community.

Food Banks- United participates with multiple food banks serving the State of Tennessee. Currently with Second Harvest Food Bank it is engaged in Northeast Tennessee, East Tennessee and Middle Tennessee. United is expanding into fourteen (14) counties for Second Harvest Food Bank, Middle/West Tennessee and five (5) counties in Middle/East Tennessee. United also partners with Chattanooga Food Bank in East Tennessee and Mid-South Food bank in West Tennessee.

Attachment VI: COVID-19 Public Health Crisis Response

On March 13, 2020, President Trump issued a proclamation declaring a national emergency concerning the novel coronavirus disease (COVID-19) outbreak. With the ongoing threat to communities across the state of Tennessee as well as the strain on the state's healthcare system, TennCare is making a concerted effort to mitigate the impact of COVID-19 on TennCare enrollees while maintaining our four primary Quality Strategy goals (page *8*). TennCare anticipates the effects of COVID-19 may have a longer duration than the initial wave of infection. As a result, TennCare is implementing a robust and long-lasting COVID-19 response strategy until there are effective treatment and mitigation options available.

With the increased levels of COVID-19 activity and the current COVID-19 emergency declaration, TennCare is working toward a singular goal.

COVID-19 Response Goal: Mitigate the impact of the novel coronavirus, COVID-19, while maintaining the four primary goals of the Quality Strategy for TennCare enrollees.

Objective 1. Prevent provider network erosion

Ensuring appropriate access to care is critical to maintaining quality care for enrollees. TennCare is dedicated to finding meaningful ways to support providers that routinely see TennCare enrollees as part of their regular practice during this ongoing state of emergency. Moreover, as part of a continued effort to ensure appropriate access of care for enrollees, TennCare routinely monitors changes in MCO network capacity. This is part of the state's ongoing monitoring of network adequacy. In addition, the state's contracted External Quality Review Organization also monitors network adequacy on an ongoing basis and produces reports to the state. If any deficiencies in network adequacy are uncovered through this work, MCOs are required to submit corrective action plans to bring network adequacy back to an acceptable level.

Objective 2. Contribute to flattening the curve and controlling the spread of COVID-19

TennCare is prioritizing efforts to help control the spread of COVID-19. TennCare continues to the monitor COVID-19 trends globally, nationally, statewide, and within the TennCare enrollee population in order to better understand and address the ongoing demands of the current public health crisis. In order to ensure the health and safety of our enrollees, TennCare is actively communicating with our MCOs and providers on how to best serve our enrollees during this time. These communications include but are not limited to recommendations on COVID-19 preparedness, guidance for TennCare required face-to-face contacts, how to best facilitate treatment and containment, testing and telehealth policies for TennCare enrollees, and COVID-19 infection control.

Objective 3. Reduce morbidity rates by maintaining high levels of prevention and treatment

TennCare is dedicated to supporting providers in delivering the highest quality of treatment and care to our enrollees during and after the COVID-19 public health crisis. TennCare will review a range of metrics to ensure this objective is met. These efforts include monitoring bed capacity, access of personal protective equipment (PPE), potential pharmaceuticals, innovative lifesaving technologies, and other treatments.

Attachment VII: Public Comments