DEPARTMENT OF HEALTH & HUMAN SERVICES

Centers for Medicare & Medicaid Services 7500 Security Boulevard, Mail Stop S2-26-12 Baltimore, Maryland 21244-1850



September 29, 2022

Sarah Fertig Medicaid Director Department of Health and Environment 900 SW Jackson Avenue, Suite 900 Topeka, KS 66612

Dear Ms. Fertig:

The Centers for Medicare & Medicaid Services (CMS) is approving an amendment to the section 1115(a) demonstration titled, "KanCare" (Project Number 11-W-00283/7) (the "demonstration"), in accordance with section 1115(a) of the Act. Approval of this demonstration amendment will enable the state to provide twelve-month continuous eligibility for parents and other caretaker relatives. This amendment is effective as of the date of this approval.

CMS's approval of this section 1115(a) demonstration, as amended, is subject to the limitations specified in the attached waiver and expenditure authorities, Special Terms and Conditions (STCs), and any supplemental attachments defining the nature, character, and extent of federal involvement in this project. The state may deviate from the Medicaid state plan requirements only to the extent those requirements have been specifically listed as waived or not applicable to expenditures under the demonstration.

Consistent with CMS's requirements for monitoring and evaluation of section 1115 demonstrations, the state will continue conducting systematic monitoring and a comprehensive evaluation of its KanCare section 1115 demonstration per the STCs. As such, the state will ensure the demonstration's monitoring reports reflect this amendment. Similarly, as is expected for any amendment to a demonstration, the state will also review and revise the evaluation design to incorporate this continuous eligibility amendment, as appropriate.

Extent and Scope of Demonstration

This amendment will authorize a twelve-month continuous coverage period for parents and other caretaker relatives using Modified Adjusted Gross Income (MAGI) Eligibility. This opportunity was outlined in the May 17, 2013 State Health Official Letter (SHO) #13-003, which advised states that section 1115 demonstration authority would be needed to implement this flexibility for parents and other adults.

Consideration of Public Comments

Kansas provided public notice for the continuous eligibility amendment submission in accordance with the processes described in the September 27, 1994 Federal Register notice (59 FR 49249) as generally acceptable methods of state public notice for demonstration amendment. CMS generally considers a state to have provided acceptable public notice for a demonstration amendment if the state follows one or more (if the state desires) of the processes described in the 1994 Federal Register notice.

The state conducted a 30-day public notice and comment period on the draft amendment proposal from July 8, 2021 through August 9, 2021. Kansas also completed tribal consultation in accordance with section 1902(a)(73) of the Act by providing a summary to tribal leaders and designees on July 8, 2021, with a request for comment by August 9, 2021. Kansas received one comment during the state public notice process which was supportive of the amendment request, citing that this will reduce administrative costs and burden to both the state Medicaid agency and for eligible parents and caretaker relatives.

CMS received nine comments during the federal comment period, October 7, 2021 through November 6, 2021. There were four comments not relevant to the amendment. All other public comments received during the federal comment period were supportive of the amendment, citing that this will reduce health disparities, administrative burden, and administrative costs while improving access to care.

After careful review of the public comments submitted during the federal comment period and the information received from the state, including information about comments received during the state-level public comment period, CMS has concluded that the demonstration, as amended, is likely to advance the objectives of Medicaid. This demonstration, as amended, will promote stable health care coverage for Medicaid beneficiaries.

Other Information


The award is subject to our receiving your written acknowledgement of the award and acceptance of these STCs within 30 days of the date of this letter. Your project officer for this demonstration is Ms. Shelby Higgins. She is available to answer any questions concerning your amendment. Ms. Higgins's contact information is as follows:

Centers for Medicare & Medicaid Services Center for Medicaid and CHIP Services Mail Stop: S2-25-26 7500 Security Boulevard Baltimore, MD 21244-1850

Email: Shelby.Higgins@cms.hhs.gov

Page 3 – Ms. Sarah Fertig

If you have questions regarding this approval, please contact Ms. Judith Cash, Director, State Demonstrations Group, Center for Medicaid and CHIP Services, at (410) 786-9686.



Deputy Administrator and Director

Enclosure

cc: Michala Walker, State Monitoring Lead, CMS Medicaid and CHIP Operations Group

CENTERS FOR MEDICARE & MEDICAID SERVICES WAIVER AUTHORITY

NUMBER: 11-W-00283/7

TITLE: KanCare

AWARDEE: Kansas Department of Health and Environment

All requirements of the Medicaid program expressed in law, regulation, and policy statement, not expressly waived in this list, shall apply to the demonstration project beginning the date of the approval letter through December 31, 2023, unless otherwise specified. In addition, these waivers may only be implemented consistent with the approved Special Terms and Conditions (STCs).

Under the authority of section 1115(a)(1) of the Social Security Act (the Act), the following waivers of the state plan requirements contained in section 1902 of the Act are granted in order to enable Kansas to implement the KanCare Medicaid section 1115 demonstration for state plan populations and individuals eligible under the concurrent section 1915(c) waivers.

1. Amount, Duration, and Scope of Services Section 1902(a)(10)(B)

To the extent necessary to enable Kansas to vary the amount, duration, and scope of services offered to individuals, regardless of eligibility category, by providing additional services to individuals who are enrollees in certain managed care arrangements.

2. Freedom of Choice

Section 1902(a)(23)(A)

To the extent necessary to enable Kansas to restrict freedom of choice of provider through the use of mandatory enrollment in managed care plans for the receipt of covered services. No waiver of freedom of choice is authorized for family planning providers.

KanCare Page 1 of 1

Approval Period: January 1, 2019 through December 31, 2023

Amended: September 29, 2022

CENTERS FOR MEDICARE & MEDICAID SERVICES EXPENDITURE AUTHORITY

NUMBER: 11-W-00283/7

TITLE: KanCare

AWARDEE: Kansas Department of Health and Environment

Under the authority of section 1115(a)(2) of the Social Security Act (the Act), expenditures for services furnished or uncompensated safety net care costs incurred by providers during the period of this demonstration made by Kansas for the items identified below, which are not otherwise included as expenditures under section 1903 of the Act shall be regarded as expenditures under the state's title XIX plan.

The following expenditure authorities may only be implemented consistent with the approved Special Terms and Conditions (STCs) and shall enable Kansas to implement KanCare Medicaid section 1115 demonstration.

I. SERVICE-RELATED EXPENDITURES

- 1. Expenditures for Additional Services for Individuals with Behavioral Health or Substance Use Disorder Needs. Expenditures for the following services furnished to individuals eligible under the approved state plan and concurrent 1915(c) waivers, pursuant to the limitations and qualifications provided in STC 19 to address behavioral health and substance use disorder needs:
 - a. Physician Consultation (Case Conferences);
 - b. Personal Care Services; and
 - c. Rehabilitation Services.
- 2. Residential Treatment for Individuals with Substance Use Disorder (SUD).

Expenditures for otherwise covered services furnished to otherwise eligible individuals who are primarily receiving treatment and withdrawal management services for substance use disorder (SUD) who are short-term residents in facilities that meet the definition of an institution for mental disease diseases (IMD).

3. Disability and Behavioral Health Employment Support Pilot Program: Pursuant to STC 24, expenditures for services furnished to (a) certain Medicaid eligible individuals (1) with specific behavioral health conditions who are also SSI or SSDI eligible or (2) on a 1915(c) waitlist for employment supports, independent living skills training, personal assistance, and transportation to encourage employment, and (b) medical assistance for SSDI eligible individuals not otherwise Medicaid eligible that also includes employment supports,

KanCare Page 1 of 2

Approval Period: January 1, 2019 through December 31, 2023

Revised: September 29, 2022

independent living skills training, personal assistance, and transportation to encourage employment.

4. Twelve-Month Continuous Eligibility Period. Expenditures for health care related costs for individuals who have been determined eligible under the mandatory group for parents and other caretaker relatives, as described in sections 1902(a)(10)(A)(i)(I) and 1931(b) and (d) of the Act, for continued benefits during any periods within a twelve month eligibility period when these individuals would be found ineligible if subject to redetermination, as described in STC 19.

SAFETY NET CARE POOL EXPENDITURES (SNCP): Expenditures for the following categories of expenditures, subject to overall SNCP limits and category- specific limits set forth in the STCs.

- 5. Uncompensated Care Pool (UC Pool): Pursuant to STC 55, expenditures for payments to hospitals to defray hospital costs of uncompensated care furnished to Medicaid-eligible or uninsured individuals that meets the definition of "medical assistance" under section 1905(a) of the Act, to the extent that such costs exceed the amounts received by the hospital pursuant to 1923 of the Act.
- 6. Delivery System Reform Incentive Payment (DSRIP) Program: Expenditures from pool funds for the Delivery System Reform Incentive Payment (DSRIP) Program, pursuant to STC 56, for incentive payments to hospitals for the development and implementation of approved programs that support hospital efforts to enhance access to health care and improve the quality of care. DSRIP incentive payments are not direct reimbursement for service delivery, and may not duplicate other federal funding. This funding is only for DY 7 DY 8, and in DY 9 this expenditure authority will expire.

REQUIREMENTS NOT APPLICABLE TO EXPENDITURE AUTHORITY 3

All title XIX requirements that are waived for Medicaid eligible groups are also not applicable to the Voluntary Work Pilots. In addition, the following Medicaid requirement is not applicable:

1. Comparability

Section 1902(a)(10)(B)

To the extent necessary to enable Kansas to restrict comparability through the use of a voluntary work pilot for those on a 1915(c) waitlist, 1915(c) waiver participants who choose to leave the 1915(c) waiver to participate in the pilot, or those with specific behavioral health needs.

2. Reasonable Promptness

Section 1902(a)(8)

To the extent necessary to enable Kansas to restrict reasonable promptness to allow a cap of 500 individuals to participate in the voluntary work pilot.

KanCare Page 2 of 2 Approval Period: January 1, 2019 through December 31, 2023

rippioval i criod. January 1, 2017 unough Decem

CENTERS FOR MEDICARE & MEDICAID SERVICES SPECIAL TERMS AND CONDITIONS

NUMBER: 11-W-00283/7

TITLE: KanCare

AWARDEE: Kansas Department of Health and Environment

I. PREFACE

The following are the Special Terms and Conditions (STCs) for Kansas' KanCare section 1115(a) Medicaid demonstration (hereinafter "demonstration"). The parties to this agreement are the Kansas Department of Health and Environment (state) and the Centers for Medicare & Medicaid Services (CMS). CMS has granted the state waivers of requirements under section 1902(a) of the Social Security Act (Act), and expenditure authorities authorizing federal matching of demonstration costs that are not otherwise matchable, which are separately enumerated. These STCs set forth in detail the nature, character, and extent of federal involvement in the demonstration and the state's obligations to CMS related to this demonstration. The demonstration will be statewide and is approved for a 5-year period from January 1, 2019 through December 31, 2023, with implementation no sooner than January 1, 2019.

The STCs have been arranged into the following subject areas:

- I. Preface
- II. Program Description and Objectives
- III. General Program Requirements
- IV. Eligibility
- V. Benefits
- VI. Cost Sharing
- VII. KanCare Enrollment
- VIII. Delivery System
- IX. HCBS Service Delivery
- X. Program Implementation Beneficiary Protections
- XI. Safety Net Care Pool
- XII. General Reporting Requirements
- XIII. General Financial Requirements
- XIV. Monitoring Budget Neutrality
- XV. Evaluation of the Demonstration
- XVI. Schedule of State Deliverables

Attachment A. Quarterly Report Content and Format Attachment B. Historical Budget Neutrality Data

Attachment C. HCAIP Hospitals

Attachment D. LPTH/BCCH Hospitals

Approval Period: January 1, 2019 through December 31, 2023

Amended: Septembe 29, 2022

Attachment E. UC Payment Application Template

Attachment F. DSRIP Planning Protocol

Attachment G. DSRIP Funding and Mechanics Protocol

Attachment H. Ombudsman Plan

Attachment I. Verification of Beneficiary's Enrollment

Attachment J. UC Pool Uniform Percentages

Attachment L. UCC Payment Protocol Attachment K. DSRIP Pool Focus Areas

Attachment M: Developing the Evaluation Design

Attachment N: Preparing the Interim and Summative Evaluation Reports

Attachment O: Evaluation Design

Attachment P: SUD Implementation Plan Protocol

Attachment Q: SUD Monitoring Protocol
Attachment R: SUD Health IT Plan
Attachment S: SUD Evaluation Design

II. PROGRAM DESCRIPTION AND OBJECTIVES

On December 26, 2017, the State of Kansas submitted a Medicaid section 1115 demonstration renewal application, entitled KanCare. KanCare will continue to operate concurrently with the state's section 1915(c) Home and Community-Based Services (HCBS) waivers. It will build on the success of the current KanCare demonstration, which focused on providing integrated and whole-person care, creating health homes, preserving or creating a path to independence, and establishing alternative access models with an emphasis on home and community-based services (HCBS). The goal for the KanCare extension is to help Kansans achieve healthier, more independent lives by coordinating services and supports in addition to traditional Medicaid benefits. This represents an expansion of the state's previous demonstration to further improve health outcomes, coordinate care and social services, address social determinants of health, facilitate achievement of member independence, and advance fiscal responsibility.

This five year demonstration will:

- · Maintain Medicaid state plan eligibility;
- Maintain Medicaid state plan benefits;
- Continue to allow the state to require eligible individuals to enroll in managed care organizations (MCOs) to receive covered benefits through such MCOs, including individuals on HCBS waivers, except:
 - American Indian/Alaska Natives will be presumptively enrolled in KanCare but will have

the option of affirmatively opting-out of managed care.

- Provide benefits, including long-term services and supports (LTSS) and HCBS, via managed care;
- Extend the Delivery System Reform Incentive Payment (DSRIP) program; and
- Design and implement an alternative payment model (APM) program to replace the DSRIP program
- Maintain the Safety Net Care Pool to support hospitals that provide uncompensated care to Medicaid beneficiaries and the uninsured.
- Increase beneficiary access to substance use disorder (SUD) treatment services.
- Provide work opportunites and support for individuals with specific behaviorial health conditions and other disabilities.

The KanCare demonstration will assist the state in its goals to:

- Help Kansas Medicaid beneficiaries achieve healthier, more independent lives by coordinating services to strengthen social determinants of health and independence, and person-centered planning;
- Promote higher levels of member independence through employment programs;
- Drive performance and improve quality of care for Kansas Medicaid beneficiaries by integrating value based models, purchasing strategies and quality improvement programs; and
- Improve effectiveness and efficiency of the state Medicaid program with increased alignment of MCO operations, data analytic capabilities and expanded beneficiary access to SUD services.

The state's demonstration evaluation will include an assessment of the following hypotheses:

- 1. That value-based models and purchasing strategies will further integrate services and eliminate the current silos between physical health services and behavioral health services, leading to improvements in quality, outcomes, and cost-effectiveness.
- That increasing employment and independent living supports for members who have disabilities or behavioral health conditions, and who are living and working in the community, will increase independence and improve health outcomes.
- 3. That the use of telehealth (e.g., telemedicine, telemonitoring, and telementoring) services will enhance access to care for KanCare members living in rural and semi-urban areas. Specifically:
 - a. Telemedicine will improve access to services such as speech therapy
 - Telemonitoring will help members more easily monitor health indicators such as blood pressure or glucose levels, leading to improved outcomes for members who have chronic conditions
 - c. Telementoring can pair rural and semi-urban healthcare providers with remote specialists to increase the capacity for treatment of chronic, complex conditions

That removing payment barriers for services provided in Institutions for Mental Diseases (IMDs) for KanCare members will result in improved beneficiary access to substance use disorder (SUD) treatment services. On June 17, Kansas amended the KanCare demonstration to adjust the budget neutrality cap for the demonstration, to account for changes in the Health Care Access Improvement Program (HCAIP) Payments.

OnSeptember 29, 2022, Kansas amended the KanCare demonstration to adopt twelve-month continuous eligibily for parents and other caretaker relatives.

III. GENERAL PROGRAM REQUIREMENTS

- 1. Compliance with Federal Non-Discrimination Laws. The state must comply with applicable federal civil rights laws relating to non-discrimination in services and benefits in its programs and activities. These include, but are not limited to, the Americans with Disabilities Act of 1990 (ADA), Title VI of the Civil Rights Act of 1964, Section 504 of the Rehabilitation Act of 1973 (Section 504), the Age Discrimination Act of 1975, and Section 1557 of the Affordable Care Act (Section 1557). Such compliance includes providing reasonable modifications to individuals with disabilities under the ADA, Section 504, and Section 1557 with eligibility and documentation requirements, understanding program rules and notices, and meeting other program requirements necessary to obtain and maintain benefits.
- 2. Compliance with Medicaid and Children's Health Insurance Program (CHIP) Law, Regulation, and Policy. All requirements of the Medicaid and CHIP programs, expressed in law, regulation, and written policy, not expressly waived or identified as not applicable in the waiver and expenditure authority documents (of which these terms and conditions are part), apply to the demonstration.
- 3. Changes in Medicaid and CHIP Law, Regulation, and Policy. The state must, within the timeframes specified in law, regulation, or policy statement, come into compliance with any changes in federal law, regulation, or policy affecting the Medicaid and/or CHIP programs that occur during this demonstration approval period, unless the provision being changed is expressly waived or identified as not applicable. In addition, CMS reserves the right to amend the STCs to reflect such changes and/or changes of an operational nature without requiring the state to submit an amendment to the demonstration under STC 7. CMS will notify the state 30 days in advance of the expected approval date of the amended STCs to allow the state to provide comment.

4. Impact on Demonstration of Changes in Federal Law, Regulation, and Policy.

- a. To the extent that a change in federal law, regulation, or policy requires either a reduction or an increase in federal financial participation (FFP) for expenditures made under this demonstration, the state must adopt, subject to CMS approval, a modified budget neutrality agreement for the demonstration, to comply with such change. Further, the state may seek an amendment to the demonstration (as per STC 7 of this section) as a result of the change in FFP.
- b. If mandated changes in the federal law require state legislation, unless otherwise prescribed by the terms of the federal law, the changes must take effect on the day such state legislation becomes effective, or on the last day such legislation was required to be in effect under the law, whichever is sooner.
- **5. State Plan Amendments.** The state will not be required to submit title XIX or title XXI state plan amendments (SPA) for changes affecting any populations made eligible solely through the demonstration. If a population eligible through the Medicaid or CHIP state plan is affected by a change to the demonstration, a conforming amendment to the

Approval Period: January 1, 2019 through December 31, 2023

Amended: Septemer 29, 2022 Page 5 of 330

appropriate state plan may be required, except as otherwise noted in these STCs. In all such instances, the Medicaid and CHIP state plans governs.

- 6. Changes Subject to the Amendment Process. If not otherwise specified in these STCs, changes related to eligibility, enrollment, benefits, enrollee rights, delivery systems, cost sharing, evaluation design, sources of non-federal share of funding, budget neutrality, and other comparable program elements must be submitted to CMS as amendments to the demonstration. All amendment requests are subject to approval at the discretion of the Secretary in accordance with section 1115 of the Act. The state must not implement changes to these elements without prior approval by CMS either through an approved amendment to the Medicaid or CHIP state plan or amendment to the demonstration. Amendments to the demonstration are not retroactive and FFP, whether administrative or service-based expenditures, will not be available for changes to the demonstration that have not been approved through the amendment process set forth in STC 7, except as provided in STC 3.
- 7. Amendment Process. Requests to amend the demonstration must be submitted to CMS for approval no later than 120 days prior to the planned date of implementation of the change and may not be implemented until approved. CMS reserves the right to deny or delay approval of a demonstration amendment based on non-compliance with these STCs, including but not limited to failure by the state to submit required elements of a viable amendment request as found in this STC, and failure by the state to submit reports required in the approved STCs and other deliverables in a timely fashion according to the deadlines specified herein. Amendment requests must include, but are not limited to, the following:
 - a. A detailed description of the amendment including impact on beneficiaries, with sufficient supporting documentation;
 - b. A data analysis worksheet which identifies the specific "with waiver" impact of the proposed amendment on the current budget neutrality agreement. Such analysis shall include total computable "with waiver" and "without waiver" status on both a summary and detailed level through the current approval period using the most recent actual expenditures, as well as summary and detail projections of the change in the "with waiver" expenditure total as a result of the proposed amendment, which isolates (by Eligibility Group) the impact of the amendment;
 - c. An up-to-date CHIP allotment neutrality worksheet, if necessary;
 - d. An explanation of the public process used by the state consistent with the requirements of STC 13; and,
 - e. If applicable, a description of how the evaluation design will be modified to incorporate the amendment provisions.
- **8. Extension of the Demonstration.** States that intend to request a demonstration extension under sections 1115(e) or 1115(f) of the Act must submit extension applications in

accordance with the timelines contained in statute. Otherwise, no later than twelve months prior to the expiration date of the demonstration, the Governor or Chief Executive Officer of the state must submit to CMS either a demonstration extension request that meets federal requirements at 42 Code of Federal Regulations (CFR) 431.412(c) or a transition and phase-out plan consistent with the requirements of STC 9.

- **9. Demonstration Phase Out.** The state may only suspend or terminate this demonstration in whole, or in part, consistent with the following requirements:
 - a. Notification of Suspension or Termination. The state must promptly notify CMS in writing of the reason(s) for the suspension or termination, together with the effective date and a transition and phase-out plan. The state must submit a notification letter and a draft transition and phase-out plan to CMS no less than six months before the effective date of the demonstration's suspension or termination. Prior to submitting the draft transition and phase-out plan to CMS, the state must publish on its website the draft transition and phase-out plan for a 30-day public comment period. In addition, the state must conduct tribal consultation in accordance with STC 13, if applicable. Once the 30-day public comment period has ended, the state must provide a summary of each public comment received, the state's response to the comment, and how the state incorporated the received comment into the revised transition and phase-out plan.
 - b. <u>Transition and Phase-out Plan Requirements.</u> The state must include, at a minimum, in its transition and phase-out plan the process by which it will notify affected beneficiaries, the content of said notices (including information on the beneficiary's appeal rights), the process by which the state will conduct administrative reviews of Medicaid eligibility prior to the termination of the demonstration for the affected beneficiaries, and ensure ongoing coverage for those beneficiaries whether currently enrolled or determined to be eligible individuals, as well as any community outreach activities, including community resources that are available.
 - c. <u>Transition and Phase-out Plan Approval.</u> The state must obtain CMS approval of the transition and phase-out plan prior to the implementation of transition and phase-out activities. Implementation of transition and phase-out activities must be no sooner than 14 days after CMS approval of the transition and phase-out plan.
 - d. Transition and Phase-out Procedures. The state must comply with all applicable notice requirements found in 42 CFR, part 431 subpart E, including sections 431.206, 431.210, 431.211, and 431.213. In addition, the state must assure all applicable appeal and hearing rights are afforded to demonstration beneficiaries as outlined in 42 CFR, part 431 subpart E, including sections 431.220 and 431.221. If a demonstration beneficiary requests a hearing before the date of action, the state must maintain benefits as required in 42 CFR 431.230. In addition, the state must conduct administrative renewals for all affected beneficiaries in order to determine if they qualify for Medicaid eligibility under a different eligibility category prior to termination as discussed in October 1, 2010, State Health Official Letter #10-008 and as required under 42 C.F.R. 435.916(f)(1). For individuals determined ineligible for Medicaid, the state must determine potential

- eligibility for other insurance affordability programs and comply with the procedures set forth in 42 CFR 435.1200(e).
- e. Exemption from Public Notice Procedures, 42 CFR Section 431.416(g). CMS may expedite the federal and state public notice requirements under circumstances described in 42 CFR 431.416(g).
- f. <u>Enrollment Limitation during Demonstration Phase-Out.</u> If the state elects to suspend, terminate, or not extend this demonstration, during the last six months of the demonstration, enrollment of new individuals into the demonstration must be suspended.
- g. <u>Federal Financial Participation (FFP).</u> FFP will be limited to normal closeout costs associated with the termination or expiration of the demonstration including services, continued benefits as a result of beneficiaries' appeals, and administrative costs of disenrolling beneficiaries.
- **10.Expiring Demonstration Authority.** For demonstration authority that expires prior to the demonstration's expiration date, the state must submit a demonstration authority expiration plan to CMS no later than six months prior to the applicable demonstration authority's expiration date, consistent with the following requirements:
 - 1) Expiration Requirements. The state must include, at a minimum, in its demonstration authority expiration plan the process by which it will notify affected beneficiaries, the content of said notices (including information on the beneficiary's appeal rights), the process by which the state will conduct administrative reviews of Medicaid eligibility prior to the termination of the demonstration authority for the affected beneficiaries, and ensure ongoing coverage for eligible beneficiaries, as well as any community outreach activities.
 - 2) Expiration Procedures. The state must comply with all applicable notice requirements found in 42 CFR, part 431 subpart E, including sections 431.206, 431.210, 431.211, and 431.213. In addition, the state must assure all applicable appeal and hearing rights are afforded to demonstration beneficiaries as outlined in 42 CFR, part 431 subpart E, including sections 431.220 and 431.221. If a demonstration beneficiary requests a hearing before the date of action, the state must maintain benefits as required in 42 CFR 431.230. In addition, the state must conduct administrative renewals for all affected beneficiaries in order to determine if they qualify for Medicaid eligibility under a different eligibility category prior to termination as discussed in October 1, 2010, State Health Official Letter #10-008 and as required under 42 CFR 435.916(f)(1). For individuals determined ineligible for Medicaid, the state must determine potential eligibility for other insurance affordability programs and comply with the procedures set forth in 42 CFR 435.1200(e).
 - 3) <u>Federal Public Notice.</u> CMS will conduct a 30-day federal public comment period consistent with the process outlined in 42 CFR 431.416 in order to solicit public input on the state's demonstration authority expiration plan. CMS will consider comments

- received during the 30-day period during its review and approval of the state's demonstration authority expiration plan. The state must obtain CMS approval of the demonstration authority expiration plan prior to the implementation of the expiration activities. Implementation of expiration activities must be no sooner than fourteen (14) days after CMS approval of the demonstration authority expiration plan.
- 4) <u>Federal Financial Participation (FFP)</u>. FFP will be limited to normal closeout costs associated with the expiration of the demonstration authority including services, continued benefits as a result of beneficiaries' appeals, and administrative costs of disenrolling beneficiaries.
- 11.Withdrawal of Waiver or Expenditure Authority. CMS reserves the right to withdraw waivers and/or expenditure authorities at any time it determines that continuing the waivers or expenditure authorities would no longer be in the public interest or promote the objectives of title XIX. CMS must promptly notify the state in writing of the determination and the reasons for the withdrawal, together with the effective date, and afford the state an opportunity to request a hearing to challenge CMS' determination prior to the effective date. If a waiver or expenditure authority is withdrawn, FFP is limited to normal closeout costs associated with terminating the waiver or expenditure authority, including services, continued benefits as a result of beneficiary appeals, and administrative costs of disenrolling beneficiaries.
- **12.Adequacy of Infrastructure.** The state must ensure the availability of adequate resources for implementation and monitoring of the demonstration, including education, outreach, and enrollment; maintaining eligibility systems; compliance with cost sharing requirements; and reporting on financial and other demonstration components.
- **13.Public Notice, Tribal Consultation, and Consultation with Interested Parties.** The state must comply with the state notice procedures as required in 42 CFR 431.408 prior to submitting an application to extend the demonstration. For applications to amend the demonstration, the state must comply with the state notice procedures set forth in 59 Fed. Reg. 49249 (September 27, 1994) prior to submitting such request.

The state must also comply with tribal and Indian Health Program/Urban Indian Health Organization consultation requirements at section 1902(a)(73) of the Act, 42 CFR 431.408(b), State Medicaid Director Letter #01-024, or as contained in the state's approved Medicaid State Plan, when any program changes to the demonstration, either through amendment as set out in STC 7 or extension, are proposed by the state.

The state must also comply with the Public Notice Procedures set forth in 42 CFR 447.205 for changes in statewide methods and standards for setting payment rates.

14.Federal Financial Participation (FFP). No federal matching for expenditures, both administrative and service, for this demonstration will take effect until the effective date

identified in the demonstration approval letter, or if later, as expressly stated within these STCs.

15.Common Rule Exemption. The state shall ensure that the only involvement of human subjects in research activities that may be authorized and/or required by this demonstration is for projects which are conducted by or subject to the approval of CMS, and that are designed to study, evaluate, or otherwise examine the Medicaid or CHIP program – including procedures for obtaining Medicaid or CHIP benefits or services, possible changes in or alternatives to Medicaid or CHIP programs and procedures, or possible changes in methods or levels of payment for Medicaid benefits or services. The Secretary has determined that this demonstration as represented in these approved STCs meets the requirements for exemption from the human subject research provisions of the Common Rule set forth in 45 CFR 46.101(b)(5).

IV. ELIGIBILITY

The KanCare demonstration affects mandatory and optional Medicaid state plan populations as well as populations eligible for benefits only through the demonstration. Standards for eligibility for mandatory and optional Medicaid state plan populations remain as set forth under the state plan, and approved 1915(c) waivers. Medicaid state plan services and 1915(c) services are delivered through a statewide comprehensive managed care delivery system through managed care organizations (MCOs). Most beneficiaries eligible under the state plan and most beneficiaries eligible for home and community based services provided through the concurrent 1915(c) waivers are required to enroll in MCOs to obtain covered benefits with the exception of Native Americans and Alaskan Natives. The state plan and 1915(c) waiver populations, as identified below, are affected by the demonstration through the requirement to enroll in the Medicaid managed care program under the demonstration in order to receive state plan and, if eligible, 1915(c) waiver services. Full benefit dual eligibles are covered under this demonstration for Medicaid services.

16.Eligibility Groups Affected By the Demonstration. The following tables describe the mandatory and optional state plan populations and the 1915(c) waiver populations affected by this demonstration.

Table A. Medicaid State Plan Mandatory Populations

State Plan Mandatory Medicaid Eligibility Groups	Description and Citation	Medicaid Eligibility Group (MEG)
LOW INCOME FAMILIES	Parents and Other Caretaker Relatives 1902(a)(10)(A)(i)(I) 1931(b) and (d)	Adults
TRANSMED – WORK TRANSITION (Transitional Medical Assistance (TMA))	Coverage for up to 12 months is provided to families who receive coverage on the Low Income Families program and have lost financial eligibility due to an increase in earnings, increase in working hours, or loss of time-limited earned income disregard. Children are covered through the month of their 19th birthday. 1902(a)(10)(A)(i)(I) 408(a)(11)(A)1925	Children (age 18 and under) Adults (age 19 and over)

State Plan Mandatory Medicaid Eligibility Groups	Description and Citation	Medicaid Eligibility Group (MEG)
EXTENDED MEDICAL – SPOUSAL SUPPORT	Coverage for 4 months is provided to families who received coverage on the Low Income Families program and lost financial eligibility due to an increase in spousal support. 408(a)(11)(B) 1902(a)(10)(A)(i)(I) 1931(c)(1)	Children (age 18 and under) Adults (age 19 and over)
PREGNANT WOMEN	Consolidated group for pregnant women 1902(a)(10)(A)(i)(III) and (IV) 1902(a)(10)(A)(ii)(I), (IV) and (IX) 1931(b) and (d)	Adults
CHILDREN UNDER AGE 19	Consolidated group for children under age 19 1902(a)(10)(A)(i)(III), (IV), (VI) and (VII) 1902(a)(10)(A)(ii)(I), (IV) and (IX) 1931(b) and (d)	Children
Deemed Newborns	Children born to a Medicaid mother 1902(e)(4)	Children
FOSTER CARE/ADOPTION MEDICAL (IV-E)	This program is for children who are receiving IV-E foster care or guardianship maintenance payments or with IV-E adoption assistance agreements. 473(b)(3) 1902(a)(10)(A)(i)(I)	Children
SUPPLEMENTAL SECURITY INCOME (SSI) RECIPIENTS	1902(a)(10)(A)(i)(II) 1619(a) 1619(b)	ABD/SD Dual ABD/SD Non Dual
WORKING DISABLED	1905(q)	ABD/SD Dual ABD/SD Non Dual
PICKLE AMENDMENT	Section 503 of P.L. 94-566 1939(a)(5)(E)	MN Dual MN Non Dual
ADULT DISABLED CHILD	1634(c) 1939(a)(2)(D)	MN Dual MN Non Dual

State Plan Mandatory Medicaid Eligibility Groups	Description and Citation	Medicaid Eligibility Group (MEG)
EARLY OR DISABLED WIDOWS	(-) ()	MN Dual
AND WIDOWERS	1939(a)(2)(C) 1634(d) (Early Widow/ers) 1939(a)(2)(E)	MN Non Dual
CHILD IN AN INSTITUTION	This program is for children through the age of 21 years old who are residing in an institution for a long term stay. Children eligible under this program whose income exceeds the protected income level are responsible for a portion of the cost of their care in the facility. 1902(a)(10)(A)(ii)(V)	Children

Table B. Medicaid State Plan Optional Populations

State Plan Optional Medicaid Eligibility Groups	Description and Citation	MEG
FOSTER CARE MEDICAL (NON IV-E)	This program is for children under age 21 who are in foster care that does not meet the criteria for a IV-E foster care maintenance payment.	Children
MEDICAL (AGED OUT)	This program is for children transitioning to adult independent living who are being removed from the Foster Care Medical program because they are turning 18 years old. Medicaid coverage may continue through age 21. 1902(a)(10)(A)(ii)(XVII)	Children

State Plan Optional Medicaid Eligibility Groups	Description and Citation	MEG
ADOPTION SUPPORT MEDICAL (NON IV-E)	This program is for adopted children with special needs receiving non-IV-E state adoption assistance who do not meet the eligibility criteria for federal participation in the IV- E adoption support program and met the Medicaid eligibility requirements at the time of adoption and are under age 21. 1902(a)(10)(A)(ii)(VIII)	Children
BREAST AND CERVICAL CANCER	Uninsured individuals under age 65 who were screened and found to need treatment for breast or cervical cancer. 1902(a)(10)(A)(ii)(XVIII)	Adults
WORKING HEALTHY	1902(a)(10)(A)(ii)(XV)	ABD/SD Non Dual
WORKING HEALTHY MEDICALLY IMPROVED	1902(a)(10)(A)(ii)(XVI)	ABD/SD Non Dual
LONG TERM INSTITUTIONAL CARE	1902(a)(10)(A)(ii)(V) Except for individuals residing in a public ICF/ID	LTC
MEDICALLY NEEDY (Disabled, Blind, Aged, Pregnant Women, and Children)	1902(a)(10)(C)	MN Dual MN Non Dual ABD/SD Dual ABD/SD Non Dual

Table C. Section 1915(c) Waiver Populations. Individuals enrolled in the concurrent section 1915(c) waivers listed below are eligible for this demonstration.

Waiver Eligible Groups	Description and Citation	MEG
Autism Waiver	1902(a)(10)(A)(ii)(VI)	Waiver
Intellectual Disabilities/Developme	1902(a)(10)(A)(ii)(VI)	DD Waiver
Frail Elderly	1902(a)(10)(A)(ii)(VI)	LTC
Physically Disabled	1902(a)(10)(A)(ii)(VI)	LTC
Technology Assisted	1902(a)(10)(A)(ii)(VI)	Waiver
Traumatic Brain Injury / Brain Injury Waiver	1902(a)(10)(A)(ii)(VI)	Waiver
Serious Emotional Disturbance	1902(a)(10)(A)(ii)(VI)	Waiver

Table D. Voluntary Behavioral Health Employment Support Project Participants. Individuals enrolled in the Behavioral Health Employment Support Pilot who are not eligible for Medicaid without the pilot are eligible for this demonstration.

Waiver Eligible Groups	STC Reference	Expenditure Authority Reference
Individuals enrolled in the Behavioral Health Employment Support Pilot who are not eligible for Medicaid currently	#24(a)(i) and (b)(i)	#3

- a. Individuals on the section 1915(c) waiver waiting lists who are not otherwise eligible for Medicaid through the approved state plan are excluded from the demonstration with the exception of the Behavorial Support Employment Support Pilot.
- 17. Exemptions and Exclusions. The following population is exempt from mandatory enrollment in mandatory managed care and is not affected by this demonstration except to the extent that individuals elect to enroll in managed care.
 - a. American Indians/Alaska Natives (AI/AN): The AI/AN population will be automatically enrolled in managed care under the demonstration. This population will have the ability to opt out of managed care at the beneficiary's discretion. The

state will use the definition of Indian provided at 42 CFR §447.51.

Table E. Eligibility Exclusions. Notwithstanding STC 16, the following populations are excluded from this demonstration.

Exclusions from KanCare	Description
Aliens eligible for emergency services only	1903(v)(3)
QUALIFIED MEDICARE BENEFICIARY	1902(a)(10)(E)(i)
(QMB), not otherwise Medicaid eligible	1905(p)(1)
SPECIAL LOW-INCOME MEDICARE	1902(a)(10)(E)(iii)
BENEFICIARY (LMB) not otherwise Medicaid eligible	1902(a)(10)(E)(iii)
EXPANDED SPECIAL LOW-INCOME MEDICARE BENEFICIARY (E-LMB)	1902(a)(10)(E)(iv)(I)
PROGRAM OF ALL-INTENSIVE CARE FOR THE ELDERLY (PACE)	1934
LONG TERM INSTITUTIONAL CARE Individuals residing in a public Intermediate Care Facility for Persons with Intellectual or Developmental Disabilities (ICF/ID)	1902(a)(10)(A)(ii)(V)
RESIDENTS OF MENTAL HEALTH NURSING FACILITIES	1902(a)(10)(A)(ii)(V)

18. Individuals Not Otherwise Eligible under the Medicaid State Plan. Beneficiary eligibility groups who are made eligible for the demonstration by virtue of the expenditure authorities expressly granted in this demonstration are subject to Medicaid laws or regulations, except for those identified as non-applicable in the expenditure authorities for this document. Eligibility criteria are described in Tables A- F.

Table F. Continuous Eligibility Population. Individuals who are made eligible for the demonstration by virtue of the expenditure authorities.

Waiver Eligible Groups	Description and Citation	Expenditure Authority Reference
Parents and Other Caretaker Relatives	Parents and Other Caretaker Relatives 1902(a)(10)(A)(i)(I) 1931(b) and (d) 42 CFR §435.4	#4

Approval Period: January 1, 2019 through December 31, 2023

Amended: Septemer 29, 2022

19. Continuous Eligibility Period.

- a. **Duration.** The state is authorized to provide a twelve-month continuous eligibility period to the groups of individuals specified in Table F, regardless of the delivery system through which they receive Medicaid benefits. The twelve-month period shall begin on the effective date of the individual's eligibility under § 435.915 or most recent redetermination or renewal of eligibility under § 435.916 and extend for twelve months. For individuals already enrolled when the authority to provide twelve months of continuous eligibility goes into effect, the continuous eligibility period beginsbegin for each individual on the date the individual was last determined eligible and extendsextend for twelve months.
 - Applicability. For individual's described in Table F, an individual's eligibility may not be terminated during a continuous eligibility period, regardless of any changes in circumstances, unless: The individual requests voluntary termination of eligibility;
 - ii. The individual ceases to be a resident of the State;
 - iii. The agency determines that eligibility was erroneously granted at the most recent determination, redetermination or renewal of eligibility because of agency error or fraud, abuse, or perjury attributed to the individual or the individual's representative;
 - iv. The individual dies; or
 - v. The individual no longer meets the categorical requirements to be a Parent or Caretaker Relative, per 42 CFR §435.4

V. BENEFITS

- 20. KanCare Benefits. Benefits provided through KanCare managed care entities are described below:
 - a. <u>KanCare Benefits.</u> All populations outlined in STC 16 are entitled to receive all mandatory and optional services under the approved Medicaid state plan, including Early and Periodic Screening, Diagnostic and Treatment (EPSDT) services for children up to age 21. These Medicaid state plan benefits are provided through KanCare MCOs in at least the same amount, duration and scope that services are provided through the state plan. Individuals enrolled in the following 1915(c) waiver programs will also receive 1915(c) waiver services authorized through the waiver program from the KanCare MCO in which they are enrolled:
 - b. Autism waiver KS-0476;
 - Physically Disabled waiver KS-0304;
 - d. Technology Assisted waiver KS-4165;
 - e. Traumatic Brain Injury Waiver KS-4164;
 - Serious Emotional Disturbance Waiver KS 0320;
 - g. Frail and Elderly Waiver KS-0303; and,
 - h. Intellectual Disabilities/Developmental Disabilities KS-0224.
- **21. Additional Services**. In addition to the benefits described in STC 20, KanCare MCOs will provide the following services to certain populations below.
 - a. Additional services covered in the demonstration:

Service	Populations Eligible
Physician Consultation (Case Conferences) – Communication	Severely and
between licensed mental health practitioners (LMHP), advanced	Persistently Mentally
registered nurse practitioner (ARNP) or Psychiatrist for a patient	Ill (SPMI) adults and
consultation that is medically necessary for the medical management	Seriously Emotionally
of the psychiatric conditions. These services are prior authorized, and	Disturbed (SED)youth
limited to scheduled face to face meetings to discuss problems	
associated with the member's treatment	

Personal Care Services – These are services provided a consumer SPMI and SED not with severe and persistent mental illness or a serious emotional receiving personal care under the SED waiver disturbance who would otherwise be placed in a more restrictive setting due to significant functional impairments resulting from an identified mental illness. This service enables the consumer to accomplish tasks or engage in activities that they would normally do themselves if they did not have a mental illness. Assistance is in the form of direct support, supervision and/or cuing so that the consumer performs the task by him/herself. Such assistance most often relates to performance of ADL and IADL and includes assistance with maintaining daily routines and/or engaging in activities critical to residing in their home community. These services are prior authorized. Rehabilitation Services (Substance Use Disorder detoxification and All demonstration treatment including, ASAM Levels of Care 3.1 and 3.3/3.5) (Step enrollees meeting down services from inpatient hospital) – These are services designed medical necessity. to meet more intensive needs of individuals with a substance use disorder in their community, including to preventatively avoid the need for inpatient hospitalization. These services are prior authorized, and include the specific ASAM levels of care noted above, as well as medically monitored detoxification service or other

- **22.** Early and Periodic Screening, Diagnosis, and Treatment (EPSDT). The MCOs must fulfill the state's responsibilities for coverage, outreach, and assistance with respect to EPSDT services that are described in the requirements of sections 1905(a)(4)(b) (services), 1902(a)(43) (administrative requirements), and 1905(r) (definitions).
- 23. Opioid Use Disorder/Substance Use Disorder Program. Effective upon CMS' approval of the OUD/SUD Implementation Protocol, the demonstration benefit package for Kansas Medicaid recipients will include OUD/SUD treatment services, including short term residential services provided in residential and inpatient treatment settings that qualify as an Institution for Mental Diseases (IMD), which are not otherwise matchable expenditures under section 1903 of the Act. The state will be eligible to receive FFP for Kansas Medicaid recipients who are short-term residents in IMDs under the terms of this demonstration for coverage of medical assistance, including OUD/SUD benefits that would otherwise be matchable if the beneficiary were not residing in an IMD. Kansas will aim for a statewide average length of stay of 30 days in residential treatment settings, to be monitored pursuant to the SUD Monitoring Protocol as outlined in STC 64 below, to ensure short-term residential treatment stays. Under this demonstration, beneficiaries will have access to high quality, evidence-based OUD and other SUD treatment services ranging from medically supervised withdrawal management to on-going chronic care for these conditions in costeffective settings while also improving care coordination and care for comorbid physical and mental health conditions.

The coverage of OUD/SUD treatment services and withdrawal management during short term residential and inpatient stays in IMDs will expand 's current SUD benefit package available to all Kansas Medicaid recipients as outlined in Table 1. Room and board costs

Page 19 of 330

Approval Period: January 1, 2019 through December 31, 2023

community based ASAM Level 3 service.

Amended: Septemer 29, 2022

are not considered allowable costs for residential treatment service providers unless they qualify as inpatient facilities under section 1905(a) of the Act.

Table 1: Kansas OUD/SUD Benefits Coverage with Expenditure Authority

SUD Benefit	Medicaid Authority	Services to be covered in this waiver under STC
Early Intervention (SBIRT)	State plan	ting warrer ander 510
Outpatient Services (Individual, group and family therapy, peer recovery coaching/support for individuals and families, community psychiatric support, assessment)	State plan	
Intensive Outpatient Treatment (individual and group counseling and education)	State plan	
Residential Treatment (medically directed evaluation and treatment for SUD, reintegration, support for co-occurring medical and mental illnesses)	State plan	Services provided to individuals in IMDs
Medically Supervised Withdrawal Management	State plan	Services provided to individuals in IMDs
Medication-Assisted Treatment (MAT) (counseling and buprenorphine, combo products with naloxone and injectables, excluding methadone treatment)	State plan	Services provided to individuals in IMDs

The state attests that the services indicated in Table 1, above, as being covered under the Medicaid state plan authority are currently covered in the Kansas Medicaid state plan.

a. **SUD Implementation Protocol.** The state must submit an OUD/SUD Implementation Protocol within 90 calendar days after approval of the SUD program under this demonstration. The state may not claim FFP for services provided in IMDs until CMS has approved the Implementation Protocol. Once approved, the Implementation Protocol will be incorporated into the STCs, as Attachment P, and once incorporated, may be altered only with CMS approval. After approval of the Implementation Protocol, FFP will be available prospectively, not retrospectively. Failure to submit an Implementation Protocol will be considered a material failure to comply with the terms of the demonstration project as described in 42 CFR 431.420(d) and, as such, would be grounds for termination or suspension of the OUD/SUD program under this demonstration. Failure to progress in meeting the milestone goals agreed upon by the state and CMS will result in a funding deferral.

At a minimum, the SUD Implementation Protocol must describe the strategic approach and detailed project implementation plan, including timetables and programmatic content where applicable, for meeting the following milestones which reflect the key goals and objectives of the SUD component of this demonstration:

Approval Period: January 1, 2019 through December 31, 2023

Amended: Septemer 29, 2022 Page 20 of 330

- i. Access to Critical Levels of Care for OUD and other SUDs: Service delivery for new benefits, including residential treatment and withdrawal management, within 12-24 months of OUD/SUD program demonstration approval;
- ii. Use of Evidence-based SUD-specific Patient Placement Criteria: Establishment of a requirement that providers assess treatment needs based on SUD-specific, multidimensional assessment tools, such as the American Society of Addiction Medicine (ASAM) Criteria or other assessment and placement tools that reflect evidence-based clinical treatment guidelines within 12-24 months of OUD/SUD program demonstration approval;
- Patient Placement: Establishment of a utilization management approach such that beneficiaries have access to SUD services at the appropriate level of care and that the interventions are appropriate for the diagnosis and level of care, including an independent process for reviewing placement in residential treatment settings within 12-24 months of SUD program demonstration approval;
- iv. Use of Nationally Recognized SUD-specific Program Standards to set Provider Qualifications for Residential Treatment Facilities: Currently, residential treatment service providers must be a licensed organization, pursuant to the residential service provider qualifications described in the Kansas Standards for Licensure/ Certification of Alcohol and/or Other Drug Abuse Programs, rev. 1/1/06. The state must establish residential treatment provider qualifications in licensure, policy or provider manuals, managed care contracts or credentialing, or other requirements or guidance that meet program standards in the ASAM Criteria or other nationally recognized, SUD-specific program standards regarding in particular the types of services, hours of clinical care, and credentials of staff for residential treatment settings within 12-24 months of OUD/SUD program demonstration approval;
- v. **Standards of Care:** Establishment of a provider review process to ensure that residential treatment providers deliver care consistent with the specifications in the ASAM Criteria or other comparable, nationally recognized SUD program standards based on evidence-based clinical treatment guidelines for types of services, hours of clinical care, and credentials of staff for residential treatment settings within 12-24 months of SUD program demonstration approval;
- vi. **Standards of Care:** Establishment of a requirement that residential treatment providers offer MAT on-site or facilitate access to MAT off-site within 12-24 months of SUD program demonstration approval;
- vii. Sufficient Provider Capacity at each Level of Care including Medication Assisted Treatment for OUD: An assessment of the availability of providers in the key levels of care throughout the state, or in the regions of the state participating under this demonstration, including those that offer MAT within 12 months of SUD program demonstration approval;
- viii. Implementation of Comprehensive Treatment and Prevention Strategies to Address Opioid Abuse and OUD: Implementation of opioid prescribing guidelines along with other interventions to prevent prescription drug abuse and expand coverage of and access to naloxone for overdose reversal as well as implementation of strategies to increase utilization and improve functionality of prescription drug monitoring programs;

Approval Period: January 1, 2019 through December 31, 2023

Amended: Septemer 29, 2022

- ix. **SUD Health IT Plan:** Implementation of the milestones and metrics as detailed in STC 23(f) and Attachment R; and
- x. Improved Care Coordination and Transitions between levels of care:

 Establishment and implementation of policies to ensure residential and inpatient facilities link beneficiaries with community-based services and supports following stays in these facilities within 24 months of SUD program demonstration approval.
- b. **SUD Monitoring Protocol.** The state must submit a SUD Monitoring Protocol within 150 calendar days after approval of the SUD demonstration. The SUD Monitoring Protocol must be developed in cooperation with CMS and is subject to CMS approval. Once approved, the SUD Monitoring Protocol will be incorporated into the STCs, as Attachment Q. At a minimum, the SUD Monitoring Protocol will include reporting relevant to each of the program implementation areas listed in STC 23(a). The SUD Monitoring Protocol must specify the methods of data collection and timeframes for reporting on the state's progress on required measures as part of the general reporting requirements described in STC 66 of the demonstration. In addition, the SUD Monitoring Protocol must identify a baseline and a target to be achieved by the end of the demonstration. Where possible, baselines must be informed by state data, and targets must be benchmarked against performance in best practice settings. CMS will closely monitor demonstration spending on services in IMDs to ensure adherence to budget neutrality requirements. Progress on the performance measures identified in the Monitoring Protocol must be reported via the quarterly and annual monitoring reports.
- c. Mid-Point Assessment. The state must conduct an independent mid-point assessment by June 30, 2021 of the demonstration. The state must require that the independent assessor collaborate with key stakeholders, including representatives of MCOs, SUD treatment providers, beneficiaries, and other key partners in the design, planning and conducting of the mid-point assessment. The state must require that the assessment include an examination of progress toward meeting each milestone and timeframe approved in the SUD Implementation Protocol, and toward meeting the targets for performance measures as approved in the SUD Monitoring Protocol. The state must also require that the assessment include a determination of factors that affected achievement on the milestones and performance measure gap closure percentage points to date, and a determination of selected factors likely to affect future performance in meeting milestones and targets not yet met and about the risk of possibly missing those milestones and performance targets. The state must also require that the mid-point assessment provide a status update of budget neutrality requirements. For each milestone or measure target at medium to high risk of not being met, the assessor will provide, for consideration by the state, recommendations for adjustments in the state's implementation plan or to pertinent factors that the state can influence that will support improvement. The state must require the assessor to provide a report to the state that includes the methodologies used for examining progress and assessing risk, the limitations of the methodologies, its determinations and any recommendations. The state must provide a copy of the report to CMS. The state must brief CMS on the report.

For milestones and measure targets at medium to high risk of not being achieved, the state must submit to CMS modifications to the SUD Implementation Protocol and SUD Monitoring Plan Protocols for ameliorating these risks subject to CMS approval.

Approval Period: January 1, 2019 through December 31, 2023

Amended: Septemer 29, 2022 Page 22 of 330

- d. **SUD Evaluation.** The OUD/SUD Evaluation will be subject to the same requirements as the overall demonstration evaluation, as listed in sections XII General Reporting Requirements and XV Evaluation of the Demonstration of the STCs.
- e. **SUD Evaluation Design.** The draft Evaluation Design must be developed in accordance with Attachment M (Developing the Evaluation Design) of these STCs. The state must submit, for CMS comment and approval, a revision to the Evaluation Design to include the SUD program with implementation timeline, no later than one hundred eighty (180) days after the effective date of these amended STCs. Any modifications to an existing approved Evaluation Design will not affect previously established requirements and timelines for report submission for the demonstration, if applicable. The state must use an independent evaluator to develop the draft Evaluation Design.
 - i. Evaluation Design Approval and Updates. The state must submit a revised draft Evaluation Design within sixty (60) days after receipt of CMS' comments. Upon CMS approval of the draft Evaluation Design, the document will be included as an attachment to these STCs. Per 42 CFR 431.424(c), the state will publish the approved Evaluation Design within thirty (30) days of CMS approval. The state must implement the evaluation design and submit a description of its evaluation implementation progress in each of the Quarterly and Annual Reports, including any required Rapid Cycle Assessments specified in these STCs. Once CMS approves the evaluation design, if the state wishes to make changes, the state must submit a revised evaluation design to CMS for approval.
 - ii. Evaluation Questions and Hypotheses Specific to OUD/SUD Program.

 Consistent with Attachments M and N (Developing the Evaluation Design and Preparing the Evaluation Report) of these STCs, the evaluation documents must include a discussion of the evaluation questions and hypotheses that the state intends to test. Each demonstration component should have at least one evaluation question and hypothesis. The hypothesis testing should include, where possible, assessment of both process and outcome measures. Proposed measures should be selected from nationally-recognized sources and national measures sets, where possible. Measures sets could include CMS's Core Set of Health Care Quality Measures for Children in Medicaid and CHIP, Consumer Assessment of Health Care Providers and Systems (CAHPS), the Initial Core Set of Health Care Quality Measures for Medicaid-Eligible Adults and/or measures endorsed by National Quality Forum (NQF).
- f. SUD Health Information Technology (Health IT). The state must provide CMS with an assurance that it has a sufficient health IT infrastructure/"ecosystem" at every appropriate level (i.e. state, delivery system, health plan/MCO and individual provider) to achieve the goals of the demonstration—or it must submit to CMS a plan to develop the infrastructure/capabilities. This "SUD Health IT Plan," or assurance, must be included as a section of the state's "Implementation Protocol" (see STC 23(a)) to be approved by CMS. The SUD Health IT Plan must detail the necessary health IT capabilities in place to support beneficiary health outcomes to address the SUD goals of the demonstration. The SUD Health IT Plan must also be used to identify areas of SUD health IT ecosystem improvement.
 - i. The SUD Health IT section of the SUD Implementation Protocol must include implementation milestones and dates for achieving them (see Attachment R).

- ii. The SUD Health IT Plan must be aligned with the state's broader State Medicaid Health IT Plan (SMHP) and, if applicable, the state's Behavioral Health (BH) "Health IT" Plan.
- iii. The SUD Health IT Plan must describe the state's goals, each DY, to enhance the state's prescription drug monitoring program's (PDMP)¹
- iv. The SUD Health IT Plan must address how the state's PDMP will enhance ease of use for prescribers and other state and federal stakeholders.² This must also include plans to include PDMP interoperability with a statewide, regional or local Health Information Exchange. Additionally, the SUD Health IT Plan will describe ways in which the state will support clinicians in consulting the PDMP prior to prescribing a controlled substance—and reviewing the patients' history of controlled substance prescriptions—prior to the issuance of a Controlled Substance Schedule II (CSII) opioid prescription.
- v. The SUD Health IT Plan will, as applicable, describe the state's capabilities to leverage a master patient index (or master data management service, etc.) in support of SUD care delivery. Additionally, the SUD Health IT Plan must describe current and future capabilities regarding PDMP queries—and the state's ability to properly match patients receiving opioid prescriptions with patients in the PDMP. The state must also indicate current efforts or plans to develop and/or utilize current patient index capability that supports the programmatic objectives of the demonstration.
- vi. The SUD Health IT Plan must describe how the activities described in (i) through (v) above will support broader state and federal efforts to diminish the likelihood of long-term opioid use directly correlated to clinician prescribing patterns.³
- vii. In developing the Health IT Plan, states should use the following resources.
 - 1. States may use resources at Health IT.Gov (https://www.healthit.gov/playbook/opioid-epidemic-and-health-it/) in "Section 4: Opioid Epidemic and Health IT."
 - 2. States may also use the CMS 1115 Health IT resources available on "Medicaid Program Alignment with State Systems to Advance HIT, HIE and Interoperability" at https://www.medicaid.gov/medicaid/data-and-systems/hie/index.html. States should review the "1115 Health IT Toolkit" for health IT considerations in conducting an assessment and developing their Health IT Plans.
 - 3. States may request from CMS technical assistance to conduct an assessment and develop plans to ensure they have the specific health IT infrastructure with regards to PDMP plans and, more generally, to meet the goals of the demonstration

¹ Prescription drug monitoring programs (PDMP) are electronic databases that track controlled substance prescriptions in states. PDMPs can provide health authorities timely information about prescribing and patient behaviors that contribute to the "opioid" epidemic and facilitate a nimble and targeted response.

² *Ibid*.

³ Shah, Anuj, Corey Hayes and Bradley Martin. *Characteristics of Initial Prescription Episodes and Likelihood of Long-Term Opioid Use* — *United States, 2006–2015.* MMWR Morb Mortal Wkly Rep 2017;66.

- h. The state must include in its Monitoring Plan (see STC 23(b)) an approach to monitoring its SUD Health IT Plan which will include performance metrics to be approved in advance by CMS.
- i. The state must monitor progress, each DY, on the implementation of its SUD Health IT Plan in relationship to its milestones and timelines—and report on its progress to CMS in in an addendum to its Annual Reports (see STC 66).
- j. As applicable, the state must advance the standards identified in the 'Interoperability Standards Advisory—Best Available Standards and Implementation Specifications' (ISA) in developing and implementing the state's SUD Health IT policies and in all related applicable State procurements (e.g., including managed care contracts) that are associated with this demonstration.
 - i. Where there are opportunities at the state- and provider-level (up to and including usage in MCO or ACO participation agreements) to leverage federal funds associated with a standard referenced in 45 CFR 170 Subpart B, the state should use the federally-recognized standards, barring another compelling state interest.
 - ii. Where there are opportunities at the state- and provider-level to leverage federal funds associated with a standard not already referenced in 45 CFR 170 but included in the ISA, the state should use the federally-recognized ISA standards, barring no other compelling state interest.
- **24. Disability and Behavioral Health Employment Support Pilot Program (BH Pilot).** The state will operate a voluntary pilot program for eligible KanCare members through this section 1115 demonstration. This pilot program will help certain members obtain and maintain employment by providing supportive services. The pilot program will operate during the KanCare 2019-2023 demonstration extension, with a possibility of renewal and expansion through an applicable title XIX authority if shown to be effective. The program will begin no sooner than July 1, 2019.
 - a. <u>Pilot Program Eligibility:</u> The following KanCare members who are ages 16 through 65 will be eligible for the Disability and Behavioral Health Employment Support Pilot Program:
 - i. Members who have any of the following behavioral health primary diagnoses and who receive services through Supplemental Security Income (SSI) or Social Security Disability Insurance (SSDI):):
 - A. Schizophrenia;
 - B. Bipolar and major depression;
 - C. Delusional disorders;
 - D. Personality disorders;
 - E. Psychosis not otherwise specified;
 - F. Obsessive-compulsive disorder;
 - G. Post-traumatic stress disorder; or
 - H. Substance use disorder (SUD) or co-occurring SUD;

- ii. SSI Members currently enrolled in Medicaid and waitlisted for Home and Community Based Service (HCBS) on the intellectual or developmental disability (I/DD), physical disability (PD), or any potential Brain Injury Waiver waiver waitlists⁴; or
- iii. Members who have an intellectual or developmental disability (I/DD), physical disability (PD), or Brain Injury Waiver, who are willing to leave their HCBS waiver.
- b. Disability and Financial Eligibility and Cost Sharing: Members may be eligible for the Disability and Behavioral Health Employment Support Pilot Program depending on criteria specified below, including financial eligibility. Persons must also meet general and non-financial eligibility criteria, and may be required to pay cost sharing. .
 - i. Individuals with a behavioral health diagnosis and who have been determined disabled according to Social Security criteria (e.g. SSDI or Railroad Retirement disability recipients). To be financially eligible:
 - A. Can have an income up to 300% of current Federal Poverty Level (FPL).
 - B. Can have resources up to \$15,000 for an individual or for a couple.
 - C. Individuals with income up to 100% of FPL will not have a cost share. Participants with income that exceeds 100% of FPL who receive medical assistance under expenditure authority #3 will be subject to cost share that is the same as the Kansas "Working Healthy" program which can be accessed at the following site: http://www.kdheks.gov/hcf/workinghealthy/premium.htm
 - ii. Individuals with a behavioral health diagnosis and who are SSI eligible:
 - A. There shall be no cost share for the participant.
 - iii. Individuals waitlisted for the Intellectual/Developmental Disability (I/DD), Physical Disability (PD) or Traumatic Brain Injury (TBI) Waivers and who are SSI eligible:
 - A. There shall be no cost share for the participant.
 - iv. Individuals on the I/DD, PD, or TBI waivers who choose to leave the waiver and who are SSI eligible:
 - A. There shall be no cost share for the participant.
- c. Benefit Specialists: The state will make available Benefit Specialists who will provide program guidance to potential participants.

Approval Period: January 1, 2019 through December 31, 2023

Amended: Septemer 29, 2022

⁴ As of this draft STC submission, there are no individuals on the TBI waiver waitlist. However, Kansas may be expanding the TBI waiver to include individuals with Acquired Brain Injury, in which case, there may be individuals on the TBI witlist in the future.

- d. <u>Needs Assessment:</u> The state will use a standardized needs assessment process to determine eligibility for the Disability and Behavioral Health Employment Support Pilot Program.
- e. Program Enrollment: Member enrollment will operate with the following conditions:
 - i. For an individual on the waiver waitlist who leaves the waitlist to participate in the *Pilot*: The individual will not lose his or her place on the waitlist should employment support services prove to be ineffective in helping the individual obtain and maintain employment.
 - ii. For an individual who leaves his or her waiver to participate in the Pilot: The individual will be able to return to the waiver if employment support services prove to be ineffective in helping the individual obtain and maintain employment.
 - iii. If there is a waitlist for the Pilot program, the list shall be managed on a statewide basis using a standardized assessment tool and in accordance with criteria established by the state. Waiting list policies shall be based on objective criteria and applied consistently in all geographic areas served.
- f. Enrollment Targets: For this pilot project, the state will not enroll more than 500 individuals. The purpose of the target is to permit the pilot program to grow in a controlled manner, while assuring appropriate service to members enrolled in the program. Limiting enrollment will also allow the state to evaluate the effectiveness of the pilot program, before deciding whether to implement the program for all eligible members.
- g. <u>Managed Care Organization (MCO) Support</u>: Employment Support Pilot services will be provided exclusively as a managed care benefit. MCOs may play a role in:
 - i. Identifying eligible members who are interested in employment.
 - ii. Promoting the benefits of employment to members.
 - iii. Referring members to employment services.
 - iv. Reauthorizing continuation of services (e.g., 6-month increments for pre-vocational services, independent living skills training).
 - v. Providing (or paying for) Community Service Coordination and other pilot services.
- h. Employment Guidelines: Employment shall be a minimum of 40 hours per month in a

competitive, integrated setting at the federal hourly minimum wage or more with Federal Insurance Contributions Act (FICA) withheld. Employment in a sheltered workshop shall not constitute employment for purposes of this pilot.

 <u>Pilot Program Services</u>: The program will assist members through several potential services available to members depending on their need as outlined in Figure 1. Where applicable, the state will promote the use of evidence-based practices in the delivery of these services.

Figure 1: Disability and Behavioral Employment Support Pilot Services

Service	Service Definition
1. Pre-Vocational Services (available to participants who have not or are unable to access Vocational Rehabilitation Services)	Individualized services/supports that assist persons to develop or reestablish the skills, attitudes, personal characteristics, interpersonal skills, work behaviors, functional capacities, etc., described in the individual's person-centered service plan and designed to lead to integrated competitive employment. Services will occur over a defined period of time and are not indefinite. The individual and his/her planning team will use an ongoing person-centered planning process to identify goals for specific outcomes. Services may include: career exploration and planning, development of work-related skills such as interviewing, punctuality, attendance, appropriate work behavior, etc. and job development and placement. However, such services may only be furnished to a waiver participant to the extent that they are not available as vocational rehabilitation services funded under the Rehabilitation Act of 1973. When a state covers prevocational and/or supported employment services in a waiver, the waiver service definition of each service must specifically provide that the services do not include services that are available under the Rehabilitation Act (or, in the case of youth, under the provisions of the IDEA) as well as describe how the state will determine that such services are not available to the participant before authorizing their provision as a waiver service.

Service	Service Definition
2. Supported Employment	Employment-related support services provided to participants who need sustained support to maintain a job in a competitive, customized or self-employment environment. Services may include: job coaching, individual and small group employment support, and other evidence-based practices. However, such services may only be furnished to a waiver participant to the extent that they are not available as vocational rehabilitation services funded under the Rehabilitation Act of 1973. When a state covers prevocational and/or supported employment services in a waiver, the waiver service definition of each service must specifically provide that the services do not include services that are available under the Rehabilitation Act (or, in the case of youth, under the provisions of the IDEA) as well as describe how the state will determine that such services are not available to the participant before authorizing their provision as a waiver service.
Personal Assistant Services	Services that assist members with Activities of Daily Living (ADLs) and instrumental ADLs (IADLs) such as meal preparation, shopping, light housekeeping and laundry.
Independent Living Skills Training	Training designed to enhance or improve the ability of the participant to live as independently as possible in the community and use existing community resources (e.g., assessment, training, and supervision of an individual with self-care, medication management, task completion, paying bills, housekeeping skills, etc.).
5. Assistive Technology	Equipment, devices, and modifications not already provided under the Medicaid State Plan, that enhance the functional abilities of individuals with disabilities, with emphasis on supporting employment and independent functioning.
6. Transportation	Services to transport members to and from locations essential to obtaining and maintaining employment.

- j. <u>Evaluation</u>: The state shall also include an evaluation of the Disability and Behavioral Health Employment Support Pilot Program in the demonstration evaluation design required per STC 99.
- k. Pilot Program Requirements.
 - HCBS Electronic Visit Verification System. The state will demonstrate compliance with the Electronic Visit Verification System (EVV) requirements for personal care services (PCS) by January 1, 2020 and home health services by January 1, 2023 in accordance with section 12006 of the 21st Century CURES Act.

- ii. <u>HCBS Quality Systems and Strategy.</u> The state is expected to implement systems that measure and improve its performance to meet the waiver assurances set forth in 42 CFR 441.301 and 441.302. The Quality Review provides a comprehensive assessment of the state's capacity to ensure adequate program oversight, detect and remediate compliance issues and evaluate the effectiveness of implemented quality improvement activities.
- iii. For for services that could have been authorized to individuals served under a 1915(c) waiver, the state must have an approved Quality Improvement Strategy and is required to develop and measure performance indicators for the following waiver assurances:
 - A. Administrative Authority: A performance measure should be developed and track any authority that the State Medicaid Agency (SMA) delegates to another agency, unless already captured in another performance measure.
 - B. Level of Care: Performance measures are required for the following two sub-assurances:
 - 1. Applicants with reasonable likelihood of needing services receive a level of care determination and the processes for determining level of care are followed as documented.
 - 2. While a performance measure for annual levels of care is not required to be reported, the state is expected to be sure that annual levels of care are determined.
 - C. Qualified Providers: The state must have performance measures that track that providers meet licensure/certification standards, that non-certified providers are monitored to assure adherence to waiver requirements, and that the state verifies that training is given to providers in accordance with the waiver.
 - D. Service Plan: The state must demonstrate it has designed and implemented an effective system for reviewing the adequacy of service plans for HCBS participants. Performance measures are required for choice of waiver services and providers, service plans address all assessed needs and personal goals, and services are delivered in accordance with the service plan including the type, scope, amount, duration, and frequency specified in the service plan.
 - E. Health and Welfare: The state must demonstrate it has designed and implemented an effective system for assuring HCBS participants health and welfare. The state must have performance measures that track that on an ongoing basis it identifies, addresses and seeks to prevent instances of abuse, neglect, exploitation and unexplained death; that an incident management system is in place that effectively resolves

Approval Period: January 1, 2019 through December 31, 2023

Amended: Septemer 29, 2022 Page 30 of 330

incidents and prevents further singular incidents to the extent possible; that state policies and procedures for the use or prohibition of restrictive interventions are followed; and, that the state establishes overall health care standards and monitors those standards based on the responsibility of the service provider as stated in the approved waiver.

- iv. The state will submit a report to CMS following receipt of an Evidence Request letter and report template from the Regional Office no later than 18 months prior to the end of the approved waiver demonstration period on the status of the HCBS quality assurances and measures that adheres to the requirements outlined in the March 12, 2014, CMS Informational Bulletin, Modifications to Quality Measures and Reporting in §1915(c) Home and Community-Based Waivers. The Regional Office will send a DRAFT report to the state which will have 90 days to respond to the DRAFT report. The Regional Office will issue a FINAL report to the state 60 days following receipt of the state's response
- v. The CMS Regional Office will evaluate each evidentiary report to determine whether the assurances have been met and will issue a final report to the state 12 months prior to expiration to the demonstration.
- vi. The state must report annually the deficiencies found during the monitoring and evaluation of the HCBS waiver assurances, an explanation of how these deficiencies have been or are being corrected, as well as the steps that have been taken to ensure that these deficiencies do not reoccur. The state must also report on the number of substantiated instances of abuse, neglect, exploitation and/or death, the actions taken regarding the incidents and how they were resolved. Submission is due no later than 6 months following the end of the demonstration year.

vii. HCBS Beneficiary Protections:

- A. Person-centered planning: The state assures there is a person-centered service plan for each individual determined to be eligible for HCBS. The person-centered service plan is developed using a person-centered service planning process in accordance with 42 CFR 441.301(c)(1), and the written person-centered service plan meets federal requirements at 42 CFR 441.301(c)(2). The person-centered service plan is reviewed, and revised upon reassessment of functional need as required by 42 CFR 441.365(e), at least every 12 months, when the individual's circumstances or needs change significantly, or at the request of the individual.
- B. Conflict of Interest: The state agrees that the entity that authorizes the services is external to the agency or agencies that provide the HCB services. The state also agrees that appropriate separation of

Approval Period: January 1, 2019 through December 31, 2023

Amended: Septemer 29, 2022 Page 31 of 330

- assessment, treatment planning and service provision functions are incorporated into the state's conflict of interest policies.
- C. Each beneficiary eligible for long term services and supports will have informed choice on their option to self-direct LTSS, have a designated representative direct LTSS on their behalf, or select traditional agency-based service delivery. Both level of care and person-centered service planning personnel will receive training on these options. (MLTSS with self-direction)
- D. The state, either directly or through its MCO contracts must ensure that participants' engagement and community participation is supported to the fullest extent desired by each participant. (MLTSS)
- E. Beneficiaries may change managed care plans if their residential or employment support provider is no longer available through their current plan. (MLTSS)

VI. COST SHARING

25. Cost Sharing. Beneficiary cost sharing, including premiums and co-payments, will be limited to those authorized under the Medicaid state plan with the exception of certain participants in the Behavorial Health Employment Support Pilot.

VII. KANCARE ENROLLMENT

26. KanCare Enrollment Process.

- Enrollment Process after January 1, 2019. All individuals must have the opportunity to make an active selection of a KanCare MCO during the application process. If no MCO is selected, the state will pre-select an MCO for each KanCare member and enroll the individual in that MCO. That pre-selection shall be based on the principles set forth in 42 CFR § 438.52, while taking into account the MCO affiliation of the individual's historic providers, with a prior history with the MCO being taken into account first.
- Supports for Beneficiaries using LTSS. For individuals residing in a nursing facility or other residential facility, the nursing or residential facility will be used first to determine the selection of a KanCare MCO. For individuals using HCBS providers at the time of enrollment, the selection process must be customized to the specific waiver with specific attention paid to the types of providers critical to positive outcomes of the individuals within each of the waivers. All individuals enrolled in a 1915(c) waiver at the time of KanCare enrollment must have the opportunity to receive counseling from an independent options counselor to assist them in making an MCO selection and switching MCOs if desired.
- Number of enrollees receiving 1915(c) services. The state must allow all eligible individuals to enroll into each 1915(c) delivery system until the enrollment cap has been reached in a given year.
- 27. KanCare Diserrollment. Individuals who are temporarily or permanently placed in a public Intermediate Care Facility for Persons with Intellectual or Developmental Disabilities (ICF/ID) will be disenrolled from their MCO.
- 28. For Cause Reasons for Disenrollment. In addition to the for cause reasons for disenrollment in 42 CFR 438.56, and any other state specific reasons for disenrollment, enrollees will have the following reasons for disenrolling from an MCO and will be able to choose a different MCO:
 - i. MLTSS Service Planning Dissatisfaction. Members with an existing LTSS service plan transitioning from FFS or a different MCO, who, when the new service plan is created, wish to change MCOs because of their service planning process experience, will be permitted to disenroll for cause within 30 days of the date of the initial service assessment. Members will only be able to use this for cause reason once annually.
 - ii. Residential provider leaves the MCO. Where an individual's residential provider is leaving a participant's MCO, the state shall allow the impacted participants the opportunity to change MCOs at any time within 90 days from the date of notice of provider departure from the MCO. If a safe transfer cannot be arranged within 90 days, there will be an extension of coverage provided to permit the individual to remain in his/her residence until an appropriate transfer arrangement can be made.

VIII. <u>DELIVERY SYSTEM</u>

29. Managed Care Requirements. The state must comply with the managed care regulations

Approval Period: January 1, 2019 through December 31, 2023

- published at 42 CFR § 438. Capitation rates shall be developed and certified as actuarially sound, in accordance with 42 CFR § 438.5. The certification shall identify historical utilization of state plan and HCBS services used in the rate development process.
- **30. Managed Care Benefit Package.** Individuals enrolled in any managed care program within the state must receive from the managed care program the benefits as identified in section V of the STCs. Benefits should be delivered and coordinated in an integrated fashion, using an interdisciplinary care team, to coordinate all physical, behavioral, acute and long-term services and supports.
- 31. Managed Care Services During Appeals. The state shall adopt policies that ensure authorized LTSS continue to be provided in the same amount, duration and scope while a modification, reduction or termination is on appeal. Notices of Action must clearly state the process to ensure services remain in place during appeal and state who is responsible for the cost of services during the appeal process. The notices must provide the contact information for one or more resources that may assist the individual. The state shall monitor MCO service authorization processes and participant appeals of service authorization, reductions, or expirations, and intervene if the results of appeal indicate broader problems in the service authorization process.
- 32. Managed Care Contracts. No FFP is available for activities covered under contracts and/or modifications to existing contracts that are subject to 42 CFR § 438 requirements prior to CMS approval of such contracts and/or contract amendments. The state shall submit any supporting documentation deemed necessary by CMS. The state must provide CMS with a minimum of 60 days to review and approve changes. If changes to contracts are needed based on CMS approval of initial or amended STCs, the state must submit amended contracts within 60 days of approval of the demonstration documents. CMS reserves the right, as a corrective action, to withhold FFP (either partial or full) for the demonstration, until the contract compliance requirement is met.
- **33. Public Contracts**. Payments under contracts with public agencies, that are not competitively bid in a process involving multiple bidders, shall not exceed the documented costs incurred in furnishing covered services to eligible individuals.
- **34. Network Requirements**. The following requirements must be included in the state's MCO contracts:
- **35.** Access to Care, Network Adequacy and Coordination of Care Requirements for Long Term Services and Supports (LTSS). The state shall set specific requirements for MCOs to follow regarding providers of LTSS, consistent with 42 CFR § 438 Subpart Part D. These requirements shall be outlined within each MCO contract. These standards should take into consideration individuals with special health care needs, out of network requirements if a provider is not available within the specific access standard, ensuring choice of provider with capacity to serve individuals, time/distance standards for providers who do not travel to the individual's home, and physical accessibility of covered services. The MCO should contract with at least two providers serving each county for each covered LTSS service in the benefit package, unless the county has an insufficient number of providers licensed, certified, or available in that county. See https://www.kancare.ks.gov/policies-and-reports/network-adequacy for more information about network adequacy in Kansas.

Approval Period: January 1, 2019 through December 31, 2023

Amended: Septemer 29, 2022 Page 35 of 330

- **36. State Advisory Committee.** The state must maintain for the duration of the demonstration, a public managed care advisory group comprised of individuals, family members, interested parties, and stakeholders impacted by the demonstration's use of managed care, regarding the impact and effective implementation of these changes. The committee must have opportunity for participation in policy development and program administration, including furthering the participation of beneficiary members in the agency program. Membership on this group should be periodically updated to ensure adequate representation of individuals receiving LTSS as well as other eligibility groups. The state shall maintain minutes from these meetings and use them in evaluating program operations and identifying necessary program changes. Copies of committee meeting minutes must be made available to CMS upon request and the outcomes of the meetings may be discussed on the bimonthly demonstration calls in STC 65.
- 37. MCO Participant Advisory Committees. The state shall require each MCO, through its contracts, to create and maintain participant advisory committees through which the MCO can share information and capture enrollee feedback. These committees must fairly represent KanCare stakeholders, be operated in ways that are reasonably transparent and convenient to their members, and allow members free expression of opinions. The MCOs will be required to support and facilitate participant involvement and submit meeting minutes to the state. Copies of meeting minutes must be made available to CMS upon request.
- **38. Independent Consumer Supports (Ombudsman).** To support the beneficiary's experience receiving medical assistance and long term services and supports in a managed care environment, the state shall maintain a permanent system of independent consumer supports (hereafter referred to as the Ombudsman) to assist enrollees in understanding the coverage model and in resolving problems regarding services, coverage, access and rights. Please see Attachment H for additional information on the Ombudsman Plan.
 - a. Core Elements of the Ombudsman.
 - i. Organizational Structure. The Ombudsman shall be autonomous to any KanCare MCO and the State Medicaid agency. If the Ombudsman operates within a sister state agency, the State shall establish protections such that no undue influence will be imposed that restricts the ability of the Ombudsman to perform all of the core functions. The organizational structure of the Ombudsman shall demonstrate transparency and collaboration with beneficiaries, MCOs, community based organizations, and state government.
 - ii. Accessibility. The services of the Ombudsman are available to all Medicaid beneficiaries enrolled in KanCare, with priority given to those receiving long-term services and supports (institutional, residential and community based). The Ombudsman must be accessible through multiple entryways (e.g., phone, internet, office) and must use various means (mail, phone, in person), as appropriate, to reach out to beneficiaries and/or authorized representatives through.
 - iii. Functions. The Ombudsman assists beneficiaries to navigate and access covered

health care services and supports. The services of the Ombudsman help individuals understand the delivery system and resolve problems and concerns that may arise between the individual and a provider/payer. The following list encompasses the Ombudsman's minimum scope of activity. The Ombudsman:

- A. Shall serve as an access point for complaints and concerns about access to services and other related matters when the beneficiary isn't able to resolve their concern directly with a provider or health plan
- B. The Ombudsman shall help enrollees understand the state's Medicaid fair hearing process, grievance and appeal rights, and grievance and appeal processes provided by the health plan, and shall assist enrollees in navigating those processes and/or accessing community legal resources, if needed/requested.
- C. The Ombudsman shall develop a protocol for referring unresolvable issues to the State Medicaid Agency and other state officials as necessary to ensure the safety and well-being of beneficiaries.
- D. The Ombudsman shall develop and implement a program of training and outreach with KanCare MCOs, providers, and community based organizations to facilitate cross-organizational collaboration, understanding, and the development of system capacity to support beneficiaries in obtaining covered plan benefits. The state shall track and report all such activities to the State Medicaid Agency and CMS, as specified in subparagraph v. of this STC.
- E. The Ombudsman shall assist enrollees to understand and resolve billing issues, or notices of action.
- iv. Staffing and training. The Ombudsman must employ individuals who are knowledgeable about the state's Medicaid programs; beneficiary protections and rights under Medicaid managed care arrangements; the health and support needs of persons with complex needs, including those with a chronic condition, disability, and cognitive or behavioral needs, and the community based systems that support them. In addition, the Ombudsman shall ensure that its services are delivered in a culturally competent manner and are accessible to individuals with limited English proficiency and people with disabilities. The state shall develop an access standard to measure the availability and responsiveness of the system to beneficiaries and others seeking support from the Ombudsman, and shall report compliance with this standard to CMS in its quarterly and annual reports, as specified in STC 66. The system shall be staffed sufficiently to address all requests for support consistent with this access standard.
 - v. The State and CMS will review the performance of the Ombudsman against this access standard and against the functions described in these STCs 12 months following approval of this demonstration. The State shall take any necessary corrective action to comply with this standard.
 - vi. Data Collection and Reporting. The Ombudsman shall include a robust system of

data collection and reporting. The state shall include this data in all quarterly and annual reports to CMS as specified in STC 66. The state shall also develop a mechanism for public reporting. At a minimum, the state shall collect and report on the following elements:

- 1) The date of the incoming request as well as the date of any change in status.
- 2) The volume and type (email, phone, verbal, etc.) of incoming request for assistance.
- 3) Time required for beneficiaries to receive assistance from the Ombudsman, including time from initial request to resolution.
- 4) The issue(s) presented in incoming requests for assistance.
- 5) The health plan (s) involved in the request for assistance, if any.
- 6) The geographic area where the beneficiary involved resides, if applicable.
- 7) Which 1915(c) waiver authority if applicable (ID/DD, PD, Aging, etc) the beneficiary receives services from.
- 8) The current status of the request for assistance, including actions taken to resolve.
- 9) The number and type of education and outreach events conducted by the Ombudsman.
- 10) System Enhancement. The Ombudsman shall generate periodic public reports that describe the functioning of the Ombudsman and any enhancements to the program that the state makes. The first report of the new demonstration period will be submitted to CMS within 6 months of approval of the demonstration. Subsequent reports will be submitted to CMS within 6 months of the end of the calendar year.
- 11) Transparency and Stakeholder Involvement. The State shall assure transparency in the operation of the Ombudsman, including public reporting of all aggregate data and performance reports and changes made to improve the Ombudsman program. The State shall develop a mechanism to secure stakeholder input into the operation and performance of the Ombudsman and demonstrate inclusion of stakeholder input in its on-going operation, evaluation, and enhancement of the program.
- b. The State will evaluate the impact of the Ombudsman program in the demonstration evaluation per STC 99.
- 39. KanCare Website. The state must maintain and keep current a KanCare website for the lifetime of the demonstration. The website should include the approved or proposed program design features, descriptions of eligibility and enrollment processes, options for choice counseling, and an area for beneficiaries and stakeholders to provide input on the program design and implementation. The state must also publish information about its program operations and outcomes at least annually. The state must ensure that all information on this website is presented in an easily accessible manner (language, reading level), including for individuals with disabilities, in order to support beneficiaries in making decisions about their plans, providers, and care. The state must make this information available in hard copy upon request. MCO-specific information should be included in the information that is considered public and is regularly published.

IX. HCBS SERVICE DELIVERY

- 40. Service Planning Firewalls. The State Medicaid Agency ensures:
 - Has clear conflict-free guidelines for contracted entities participating in the service planning process so that these entities offer choices to the participant regarding the services and supports they receive and available alternatives;
 - b. Includes a method for the participant to request changes to the service plan;
 - Records the alternative HCBS and settings that were considered by the participant; and
 - d. Grants beneficiaries the fair hearing and appeal rights provided for under Medicaid statute, regulation, and policy.
- 41. Participant-Direction. The State Medicaid Agency, either directly or through its contracts with its MCOs and level of care enrollment entities, must educate LTSS participants about the opportunity to self-direct their services and ensure that MCOs provide adequate supports to help beneficiaries be successful in self-directing their services. Both Level of Care and Service Planning personnel must be required to receive training to ensure they can offer participants sufficient information to make an informed choice on their option to self-direct
- 42. Critical Incident Management System. The State Medicaid Agency or the MCO must operate a critical incident management system according to the State Medicaid Agency's established policies, procedures and regulations. On an ongoing basis the State Medicaid Agency must ensure that all entities, including the MCOs, prevent, detect, report, investigate, and remediate instances of abuse, neglect and exploitation, and ensures participant rights are maintained through policies concerning seclusion, restraint, and medication management. MCOs, providers and participants must be educated about this system initially at the start or at hire, and at least annually thereafter. MCO and provider obligations include specific action steps that MCOs and providers must take in the event of suspected or substantiated abuse, neglect or exploitation, including risk mitigation. If the State Medicaid Agency delegates the responsibility for the critical incident management systems to the participating MCOs, the State Medicaid Agency must collect and analyze the data collected by the MCOs on a regular, periodic basis, and ensure that individual situations are remediated in a timely manner and that system-wide issues are identified and addressed.
- 43. HCBS Settings and Community Integration. The State Medicaid Agency must ensure that services are provided in a setting that has a home-like character by providing full access to typical facilities in a home such as a kitchen with cooking facilities, small dining areas, and visitors at times convenient for the participant. The settings/services support community integration, including facilitation of employment and easy access to resources and activities in the community. HCBS LTSS are not provided in institution-like settings except when such settings are employed to furnish short term respite to participants. The state, either directly or through its MCO contracts, must ensure that: (1) all participants receive appropriate services in the least restrictive and most integrated home and community-based setting, in accordance with CMS community- based setting requirements outlined in the regulatory text at 42 CFR 441.530; and, (2) all participants' engagement and community integration is supported and

facilitated to the fullest extent desired by each participant and reflected in the member's service plan. The state must ensure that all HCBS settings comply with any revisions to Medicaid regulations.

44. HCBS Authority. The 1915(c) waivers of KS-0224, KS-0476, KS-0304, KS-4165, KS-4164, KS-0320 and KS-0303 will continue to be the authority under which HCBS operates the state must follow the section 1915(c) amendment process to make alterations to its HCBS waivers. The state must notify CMS demonstration staff in writing of any proposed amendments to the section 1915(c) waivers concurrently with the submission of the section 1915(c) amendment.

X. PROGRAM IMPLEMENTATION BENEFICIARY PROTECTIONS

The KanCare demonstration is a continuation of the comprehensive reform for the state's Medicaid program. The beneficiary protections below reflect the discussions between CMS and the state regarding continuity of care.

- **45. Verification of Beneficiary's MCO Enrollment**. The state must implement the CMS approved process (see Attachment I) for an MCO, network and non-network providers, or the state to confirm enrollment of enrollees who do not have a card or go to the wrong provider.
- 46. State Ride-Alongs. The state must complete ride-alongs with each MCO that was not a provider on January 1, 2017 to observe the service planning process for each MCO. A ride along consists of an experienced state employee who accompanies an MCO employee to observe and assist in the performance of a needs assessment and service plan development for individuals enrolled in the concurrent section 1915(c) HCBS waivers. The amount of ride alongs should be a random sample that reasonably captures the experience of beneficiaries in the waivers.
- 47. State Operated Call Center. The state must operate a call center independent of the MCOs for the duration of the demonstration. This can be achieved either by providing the call center directly or through the enrollment broker or other state contracted entities. This entity should be able to help enrollees in making independent decisions about MCO choice, and members should be able to voice complaints about each of the MCOs independent of the MCOs.
- **48.** Call Center Response Statistics. Data and information regarding call center statistics, including beneficiary questions and concerns, must be made available to CMS upon request.
- **49. Auto-assignment Algorithm Review**. The state must review the outcomes of the auto-assignment algorithm, and if an MCO is found to get a larger number of beneficiaries associated with no match to an existing provider relationship due to a more limited network, that MCO will not be able to receive as many auto-assignees until such time as the network has improved.
- 50. Implementation Calls with the MCOs. During the first 30 days of the renewal period, the state must hold calls at least once per week with any new MCOs who were not providers on December 31, 2018 to discuss any issues that arise. The calls should cover all MCO operations and determine plans for correcting any issues as quickly as possible. After the first 30 days, if it is found that the frequency of calls is no longer needed then the state can scale back the calls, but must maintain biweekly calls for the first 90 days and monthly calls for the next 90 days. After the first 180 days of the program, the state may move to the regular timeframe intended for meeting with each of the MCOs.
- 51. State Review of Beneficiary Complaints, Grievances, and Appeals. During the first 180 days of the renewal period, the state must review complaint, grievance, appeal notices, and appeal logs for each new MCO who was not a provider on January 1, 2017. and data from the state or MCO operated incident management system. The state will use this information to implement any immediate corrective action necessary including revising notices. The state

Approval Period: January 1, 2019 through December 31, 2023

Amended: Septemer 29, 2022 Page 41 of 330

must review the data at least weekly for the first 90 days and then at least bi-weekly for the next 90 days. The state shall monitor MCO service authorization processes and participant appeals of service authorizations, reductions, or expirations, and intervene if the results of the appeals indicate broader problems in the service authorizations process. The state will continue to monitor these statistics throughout the demonstration period and report on them in the quarterly reports as specified in STC 66. Data and information regarding the beneficiary complaints, grievances, and appeals process must be made available to CMS upon request.

- **52. Protections from Improper Institutionalizations of ID/DD Beneficiaries**. When a beneficiary who resides in the community has been recommended for placement into an ICF/IID or nursing facility, the state must review and approve the placement before the beneficiary can be admitted into the ICF/IID or nursing facility.
- **53.** Care Coordination Reports. The State shall design and include in its reports to CMS performance metrics on consumer satisfaction with care coordination.

XI. SAFETY NET CARE POOL

The terms and conditions in section XI apply to the operation of the state's safety net care pools (SNCPs), as authorized by Expenditure Authority II: Safety Net Care Pool Expenditures.

54. Terms and Conditions Applying to Pools Generally.

- a. The non-federal share of pool payments to providers may be funded by state general revenue funds and transfers from units of local government that are compliant with section 1903(w) of the Act. All payments must remain with the provider and may not be transferred back to any unit of government. CMS reserves the right to withhold or reclaim FFP based on a finding that the provisions of this subparagraph have not been followed.
- b. The state must inform CMS of the funding of all payments from the pools to hospitals through a quarterly payment report, in coordination with the quarterly monitoring report required by STC 66, to be submitted to CMS within 60 days after the end of each quarter. This report must identify and fully disclose all the underlying primary and secondary funding sources of the non-federal share (including health care related taxes, certified public expenditures, intergovernmental transfers, general revenue appropriations, and any other mechanism) for each type of payment received by each provider.
- c. The state may not amend its Medicaid state plan to authorize supplemental payments for hospitals, except as related to Graduate Medical Education payments, so long as the expenditure authorities for pool payments under this demonstration remain in force.
- d. The state will ensure that the lack of adequate funds from local sources will not result in lowering the amount, duration, scope or quality of services available under the state plan or this demonstration. The preceding sentence is not intended to preclude the state from modifying the Medicaid benefit through the state plan amendment process.
- e. Each quarter the state makes a pool payment (for either pool as described in STCs 55 and 56 below) and claims FFP, appropriate supporting documentation will be made available for CMS to determine the allowability of the payments. Supporting documentation may include, but is not limited to, summary electronic records containing all relevant data fields such as Payee, Program Name, Program ID, Amount, Payment Date, Liability Date, Warrant/Check Number, and Fund Source. Documentation regarding the Funds revenue source for payments will also identify all other funds transferred to such fund making the payment.
- 55. Uncompensated Care (UC) Pool. Through DY 8, the UC Pool is available to defray the actual uncompensated cost of medical services that meet the definition of "medical assistance" contained in section 1905(a) of the Act, that are provided to Medicaid eligible or uninsured individuals (defined as individuals who have no source of third party coverage) incurred by hospitals.

Starting DY 9, the UC Pool is available to defray the actual uncompensated cost of medical services that meet the definition of "medical assistance" contained in section 1905(a) of the Act, that are provided by hospitals to uninsured individuals as charity care, including uninsured full or partial discounts, that provide all or a portion of services free of charge to patients who meet the provider's charity care policy and that adhere to the charity care principles of the Healthcare Financial Management Association. Annual UC Pool payments are limited to the annual amounts identified in STCs 55(b) and 57. Expenditures for UC payments must be claimed in accordance with CMS-approved claiming protocols for each provider type and application form in Attachment E. The methodology used by the state to determine UC payments will ensure that payments are distributed to hospitals without any relationship to source of nonfederal share. Expenditures must be claimed in accordance with the methodology described in STC 55(c) below.

- a. <u>UC Pool Eligibility</u>. The UC Pool is made up of two sub-pools: the Health Care Access Improvement Program (HCAIP) Pool and the Large Public Teaching Hospital/Border City Children's Hospital (LPTH/BCCH) Pool.
- i. Hospitals eligible for the HCAIP Pool are listed in Attachment C.
- ii. Hospitals eligible for the LPTH/BCCH Pool are listed in Attachment D.
- iii. Changes to Attachments C and D must be submitted to CMS for review and approval prior to implementation, but are not subject to the amendment process outlined in STC 7.
- b. <u>Annual UC Payment Limits</u>. The state may claim FFP for UC Payments in each DY up to the limits (total computable) described in the table in this STC.

Demonstration	HCAIP Pool	LPTH/BCCH Pool	UC Pool
Year	(total computable)	(total computable)	(total computable)
DY7	\$41,000,000	\$9,856,550	\$50,856,550
DY8	\$41,000,000	\$9,856,550	\$50,856,550
DY9	\$41,000,000	\$9,856,550	\$50,856,550
DY10	\$41,000,000	\$9,856,550	\$50,856,550
DY11	\$41,000,000	\$9,856,550	\$50,856,550

c. UC Payment Methodology

i. Payments are made each calendar quarter based on a UC Payment Application that contains information reported by each hospital from its Medicare hospital cost report associated with the state's most recent DSH audit collection tool net of any DSH payments received in that fiscal year. All UC payments must be based on uncompensated care costs calculated in accordance with the General DSH Audit and Reporting Protocol, CMS-2198-F. In DY 9 and subsequent years, UC payments must be based on the uncompensated cost of medical services provided to uninsured individuals as charity care, and no longer need to be net of DSH payments received during the fiscal year as DSH payments can be applied to Medicaid shortfall.

_

⁵ Available at http://www.hfma.org/WorkArea/DownloadAsset.aspx?id=14589.

- ii. HCAIP Pool. The payment structure for the HCAIP UC payments is as follows, subject to the annual limits in STC 55(b):
 - A. *Uniform Percentage*: The state shall calculate aggregate uncompensated care costs for HCAIP hospitals based on the information identified in STC 55(c)(i) above. Each hospital eligible under the HCAIP UC section shall then receive a uniform percentage of its eligible uncompensated care costs (UCC);
 - B. Specialty Service Uniform Percentage: Each hospital that furnishes at least 1 of the following specialty services shall receive an additional uniform percentage of its eligible UCC:
 - a. Psychiatric services;
 - b. Level II or Level III Neonatal Intensive Care Unit (NICU) services; or,
 - c. Level I or Level II Trauma Services.
 - C. Tri-Level NICU Services Uniform Percentage: Each hospital system that furnishes all 3 levels of NICU services (Levels I, II, and II) shall receive an additional uniform percentage of its eligible UCC.
 - D. Tri-Specialty Uniform Percentage: Each hospital that provides all 3 specialty services identified above and has inpatient net patient revenue less than the amount identified in Attachment J shall receive an additional uniform percentage of its eligible UCC. The goal of including an inpatient net patient revenue threshold as a criterion for this adjustment is to recognize the added difficulty in providing access to multi-specialty services in smaller facilities. As such, the threshold must be evaluated annually to ensure smaller facilities that offer such multi-specialty services would not be inadvertently ineligible for such payment merely based on standard industry growth in patient revenues.
 - E. In addition to the inpatient net patient revenue threshold applicable to the Tri-Specialty adjustment the uniform percentages for each of the four adjustments for each demonstration year may also be found in Attachment J. By February 28th of each year (DY 7 through 11), the state must submit a revised Attachment J to CMS for review and approval. This revision is not subject to the amendment process provided in STC 7.
- iii. LPTH/BCCH Pool. The payment structure for the LPTH/BCCH UC payments will be calculated in accordance with STC 55(c)(i), up to the limits set forth in STCs 55(b) and 57. Within the LPTH/BCCH Pool, 75 percent of the funding is available to the designated LPTHs while the remaining 25 percent is available to the designated BCCHs (see Attachment D for additional information on LPTH/BCCH Pool eligible hospitals).
- d. <u>UC Payment Application</u>. To qualify for a UC Payment, a hospital must submit to the state an annual UC Payment Application that will collect cost and payment data on services eligible for reimbursement under the UC Pool. The UC Payment

Amended: Septemer 29, 2022

Application is Attachment E. Data collected from the application will form the basis for UC Payments made to individual hospitals. The state must require hospitals to report data in a manner that is consistent with the Medicare 2552-10 cost report. By July 1, 2019, the state must submit to CMS for review and approval a revised UC Payment Application template that is consistent with the revised focus of the UC Pool on unreimbursed cost of charity care for the uninsured.

- i. The state may accept applications from hospitals for UC Payments for DY 7 and 8. After CMS has approved the revised UC Payment Application template, the state may begin accepting applications from hospitals for UC Payments in DY 9. Hospitals are required to submit their UC Payment Applications to the state by December 31st of each year, in order to qualify for a UC Payment for the DY that begins on January 1st.
- ii. Cost and payment data included on the application must be based on the Medicare 2552.10 cost report, or similar Medicaid cost report for hospitals not enrolled with Medicare. The state may trend the data to model costs incurred in the year in which payments are to be made. Subsequent DY application will be used to verify that a hospital's UC Payments, when combined with Disproportionate Share Hospital (DSH) payments under the state plan, did not exceed its actual uncompensated care costs in that year. For example, uncompensated care costs data from a DY 9 application will be used to determine the actual uncompensated care for DY 7 UC Payments for a qualifying hospital and the state will verify that UC Payments plus DSH payments attributable to DY 7 did not exceed the hospital's actual uncompensated care costs. Any overpayments identified in the verification process that occurred in a prior year must be recouped from the provider, with the FFP returned to CMS.
- e. UC Payment Protocol. The UC Payment Protocol, also known as the funding and reimbursement protocol, establishes rules and guidelines for the State to claim FFP for UC Payments. By July 31, 2019, in addition to the revised UC Payment Application template, the state must submit a draft UC Payment Protocol to CMS for approval that will establish rules and guidelines for the state to claim FFP for UC Payments beginning in DY 9. CMS and Kansas will work collaboratively with the expectation of CMS approval of the protocol within 90 calendar days after CMS receives the draft protocol. The state cannot claim FFP for any UC Payments for DY 9 or later until a UC Protocol has been approved by CMS. The UC Payment Protocol must include precise definitions of eligible uncompensated provider charity care costs (consistent with the Medicare cost reporting principles and revenues that must be included in the calculation of uncompensated charity care cost for purpose of reconciling UC payments to unreimbursed charity care cost). The Protocol will also identify the allowable source documents to support costs; it will include detailed instructions regarding the calculation and documentation of eligible costs, and a timetable and reconciliation of payments against actual charity care cost documentation. This process will align the application process (based on prior cost periods) to the reconciliation process (using the application costs from subsequent years to reconcile earlier payments). The Protocol will contain not only allowable

Approval Period: January 1, 2019 through December 31, 2023

Amended: Septemer 29, 2022 Page 46 of 330

- costs and revenues, it will also indicate the twelve (12) month period for which the costs will apply. Once approved by CMS, the UC Payment Protocol will become Attachment L of the STCs.
- f. All applicable inpatient and outpatient hospital UC payments received by a hospital count as title XIX revenue, and must be included as offsetting revenue in the state's annual DSH audit reports. Providers receiving both DSH and UC Payments cannot receive total payments under the state plan, DSH, and the UC Pool (related to inpatient and outpatient hospital services) that exceed the hospital's total eligible uncompensated costs. UC Payments for physicians, non-physician professionals, pharmacy, and clinic costs are not considered inpatient or outpatient Medicaid payments for the purpose of annual hospital specific DSH limits and the DSH audit rule. All reimbursement must be made in accordance with CMS approved cost claiming protocols that are consistent with the Medicare 2552-10 cost report.
- g. <u>Annual Reporting Requirements for UC Payments</u>. The state must submit to CMS two reports related to the amount of UC Payments made from the UC Pool per demonstration year. The reporting requirements are as follows:
 - i. By March 31st of each demonstration year, the state shall provide the following information to CMS:
 - 1) The UC payment applications submitted by eligible providers for the current DY; and
 - 2) A chart of estimated UC Payments to each provider for the current DY.
 - ii. Within 90 days after the end of each demonstration year, the state shall provide the following information to CMS:
 - 1) The UC Payment applications submitted by eligible providers; and,
 - 2) A chart of actual UC payments to each provider for the previous DY.

h. <u>UC Pool Timeline</u>

- i. DY 7 through 11:
 - 1) By December 31st of each year, hospitals must submit to the state the UC Payment Application for the DY beginning January 1.
- ii. DY 7 through 11:
 - 1) By February 28th of each year, the state must submit a revised Attachment J to CMS for review and approval.
 - 2) By March 31st of each year, the state must submit to CMS the UC Payment Applications and a chart of the estimated UC Payments to each provider for the DY.
 - 3) Within 90 days of the end of the previous DY, the state must submit to CMS:
 - a. The UC Applications submitted by eligible providers; and,
 - b. A chart of actual UC Payments for the previous DY.

Approval Period: January 1, 2019 through December 31, 2023

- 56. Delivery System Reform Incentive Payment (DSRIP) Pool. The DSRIP Pool is available in DY 7 through 8 for the continuation of a program of activity that supports hospitals' efforts to enhance access to health care, the quality of care, and the health of the patients and families they serve. The program of activity funded by the DSRIP will be those activities that are directly responsive to the needs and characteristics of the populations and communities served by each hospital. The metrics for the DSRIP will be updated to more accurately capture the success of the program and the programs for each hospital will continue to operate as they did in the previous demonstration period. The DSRIP Planning Protocol, DSRIP Funding and Mechanics Protocol, and Hospital Plans will remain in effect in the extension period.
 - A. <u>DSRIP Eligibility</u>. Participation in the DSRIP is limited to hospitals designated as LPTH or BCCH in Attachment D.
 - B. Project Focus Areas. The project focus areas for the DSRIP Pool must target specific care improvements, and may include those based on regional planning needs or state public health initiatives. Each focus area has an explicit connection to the achievement of the three-part aim. Each participating hospital will be required to select at least two projects from the menu of focus areas identified by the state through its public process. The approved DSRIP Project Focus Areas are listed in Attachment K.
 - C. <u>Project Categories</u>. Each hospital project must include Category 1, 2 and 3 milestones. All hospitals must report the common Category 4 milestones and the Category 4 milestones specific to the selected projects:
 - i. Category 1: Infrastructure Milestones. These are infrastructure-related milestones a hospital must achieve to move forward with its selected and approved project. These milestones lay the foundation for delivery system transformation through investments in technology, tools, and human resources that will strengthen the ability of providers to serve populations and continuously improve services. These milestones must support the achievement of quality and outcomes milestones for each project.
 - ii. Category 2: Process Milestones. These milestones focus on process changes and improvements. These milestones must support the achievement of quality and outcomes milestones for each project.
 - iii. Category 3: Quality and Outcomes Milestones. These milestones address the impact of the project on quality metrics and beneficiary outcomes. This stage involves the broad dissemination of interventions from a list of activities identified by the state, in which major improvements in care can be achieved within 4 years. These are hospital-specific initiatives and will be jointly developed by hospitals, the state, and CMS and are unlikely to be uniform across all of the hospitals.
 - iv. Category 4: Population Focused Improvements. This category evaluates the broader impact of the selected projects through the reporting of Performance Indicators across several domains selected by the state in conjunction with CMS, and may include:

- 1) Patient experience;
- 2) Care outcomes; and,
- 3) Population health.

Category 4 will include both common (apply to all hospitals) and specific (apply to a given project) measures.

- D. <u>DSRIP Performance Indicators</u>. The state has identified performance indicators that are connected to the achievement of providing better care, better access to care, enhanced prevention of chronic medical conditions, and population improvement. These DSRIP Performance Indicators comprise the list of measures that hospitals are required to report under Category 4: Population Focused Improvements.
- E. Status of DSRIP Payments. DSRIP payments are not direct reimbursement for expenditures or payments for services. Payments from the DSRIP pool are intended to support and reward hospitals for improvements in their delivery systems that support the simultaneous pursuit of improving the experience of care, improving the health of populations, and reducing per capita costs of health care. Payments from the DSRIP Pool are not considered patient care revenue, and shall not be offset against DSH expenditures or other Medicaid expenditures that are related to the cost of patient care (including stepped down costs of administration of such care) as defined under these STCs, and/or under the Medicaid state plan. A hospital may only receive DSRIP payments following the successful achievement of metrics as reflected in its reports and as approved by the state. If the state determines that the hospital did not fully and successfully achieve a metric, payment to the hospital for that metric will not be issued.
- F. <u>Demonstration Years 7 through 8 Payments</u>. Each hospital with a Hospital DSRIP Plan update approved by the state may receive DSRIP Payments in DY 7, and DY 8. The total amount of DSRIP Payments available shall be allocated 75 percent to LPTH and 25 percent to BCCH.
- G. <u>Annual DSRIP Payment Limits</u>. Subject to the requirements of STC 56(j), the state may claim FFP for DSRIP Payments in each DY up to the limits (total computable) described in the table in STC 57.
- H. <u>DSRIP Pool Timeline.</u> By Febuary 1, 2019, the state must submit to CMS its updates for the DSRIP Planning Protocol and DSRIP Funding and Mechanics Protocol. The state and CMS agree to a target date of Febuary 28, 2019 for CMS to issue its final approval of these updated protocols. CMS may approve these protocols before the target date. The state may not claim FFP for DSRIP payments in DY 7 or 8 until after CMS has approved the DSRIP Planning Protocol and DSRIP Funding and Mechanics Protocol updates.
- I. Rapid Cycle Evaluation. The DSRIP will support a process of data-driven,

rapid cycle improvement that will gather data in real time and make recommendations to the state, CMS, and hospitals about how to ensure the timely progress in promoting the DSRIP goals. Under DSRIP, hospitals will implement continuous performance improvement in order to improve efficiencies, improve quality, improve experience, reduce inefficiencies, and eliminate waste and redundancies. Hospitals must disseminate their findings to allow other providers to learn from the DSRIP.

- J. <u>Federal Financial Participation (FFP) For DSRIP</u>. The following terms govern the state's eligibility to claim FFP for DSRIP.
 - i. The state must not claim FFP for DSRIP until after CMS has approved the updated DSRIP Planning Protocol and DSRIP Funding and Mechanics Protocol.
 - ii. The state may not claim FFP for DSRIP Payments in DY 7 through 8 until the state has concluded that the hospitals have met the performance indicated for each payment. Hospitals' reports must contain sufficient data and documentation to allow the state to determine if the hospital has fully met the specified metric, and hospitals must have available for review by the state or CMS, upon request, all supporting data and back-up documentation. FFP will be available only for payments related to activities listed in an approved Hospital DSRIP Plan.
 - iii. In addition to the documentation discussed in STC 54(e), the state must use the documentation discussed in the DSRIP Funding and Mechanics Protocol to support claims made for FFP for DSRIP Payments that are made on the CMS-64.9 Waiver forms.
- **57. Limits on Pool Payments.** The state may claim FFP for the Safety Net Care Pool in each DY up to the limits on total computable listed in the table below. Annual SNCP total computable costs may not exceed \$80,856,550 in any demonstration year.

	DY 7	DY 8	DY 9	DY 10	DY 11	Total
UC Pool HCAIP	\$41,000,000	\$41,000,000	\$41,000,000	\$41,000,000	\$41,000,000	\$205,000,000
UC Pool BCCH/LPH	\$9,856,550	\$9,856,550	\$9,856,550	\$9,856,550	\$9,856,550	\$49,282,750
DSRIP	\$30,000,000	\$30,000,000	\$0	\$0	\$0	\$60,000,000
Total	\$80,856,550	\$80,856,550	\$50,856,550	\$50,856,550	\$50,856,550	\$314,282,750

58. Assurance of Budget Neutrality.

a. By October 1 of each year, the state must submit an assessment of budget neutrality to CMS, including a summation of all expenditures and member months already reported to CMS, estimates of expenditures already incurred but not reported, and projections of future expenditures and member months to the end of the

Approval Period: January 1, 2019 through December 31, 2023

Amended: Septemer 29, 2022 Page 50 of 330

- demonstration, broken out by DY and Medicaid Eligibility Group (MEG) or other spending category.
- b. Should the report in (a) indicate that the budget neutrality Annual Target for any DY has been exceeded, or is projected to be exceeded, the state must propose adjustments to the limits on UC Pool and DSRIP Pool limits, such that the demonstration will again be budget neutral on an annual basis, and over the lifetime of the demonstration. The new limits will be incorporated through an amendment to the demonstration.
- **59.** Amending the Safety Net Care Pool. Any changes to the SNCP (UC Pool or DSRIP Pool) are subject to the amendment process described in STC 7. SNCP amendments must be approved by CMS prior to implementation.
- **60. Alternative Payment Models (APM).** The state will develop and implement an Alternative Payment Model (APM) to improve health outcomes and contribute to delivery system reform. The APM model will replace the DSRIP program no sooner than January 2021 contingent on CMS approval of a State Plan Amendment for state-directed payments under Section 42 CFR 438.6.

Under an APM, participating hospitals will receive performance-based payments for targeted conditions to address discharges back to rural communities. The state will develop a multi-year roadmap for how it will develop and implement an Alternative Payment Model. In developing this roadmap, the state will:

- Incorporate the APM framework, guidance, best practices, and lessons learned from the U.S. Department of Health and Human Services Health Care Payment Learning & Action Network to the extent appropriate
- Engage with its APM stakeholder group to propose recommendations regarding criteria for participation and guidance on how to structure, measure, assess, and fund the APM
- Collaborate with providers, manage care organizations (MCOs), and other stakeholders to evaluate the payment model options and set payment methodology standards

The state intends to implement APMs no sooner than January 1, 2021.

- a. <u>Stakeholder Engagement:</u> The stakeholder group will meet monthly to design the APM proposal for the State and MCOs to consider. Stakeholders will include representatives from groups such as:
 - 1. The Kansas Hospital Association
 - 2. Critical access hospitals
 - 3. Large and small hospitals
 - 4. Hospitals representing urban, rural and frontier areas of the state
 - 5. Advocates
 - 6. Other provider types
- b. APM Targeted Conditions: The state will work closely with the stakeholder group

to select target conditions they will address. State and MCOs will consider proposals from providers and make decisions regarding stakeholder proposals and recommendations.

- c. APM Eligibility: The state will work with the stakeholder group to finalize eligibility requirements for participation. The stakeholder group will consider provider types such as:
 - i. Critical access hospitals
 - ii. Large and small hospitals
 - iii. Hospitals representing urban, rural and frontier areas of the state
 - iv. Federally qualified health centers
 - v. Other provider types
- d. Potential APMs: The final APM design will depend on several factors, including stakeholder input, options analyses, and legislative support; however, the state expects to consider the following APMs:
 - i. Bonus payments and penalties for quality performance
 - ii. Bundled payments with upside or downside risk
 - iii. Episode-based payments
- e. APM Milestones: The state intends to implement its APMs in 2021. The state has already begun communicating with stakeholders and the process of identifying APM goals, objectives, and accomplishments. In January 2019, the state will begin convening stakeholder group meetings.

Between January 1, 2019 and December 31, 2020, the state will conduct the following milestone activities:

- i. Develop multi-year roadmap for implementing APMs by 2021
- ii. Conduct ongoing APM stakeholder group meetings
- iii. Solicit proposed APMs from eligible providers
- iv. Select APM(s)
- v. Complete the 438.6 preprint form based on APM approach and submit to CMS for approval
- vi. Draft MCO contract language describing the APM requirements and approach for 2021 MCO contract period
- f. Annual Updates: The state shall also include annual progress updates on the Alternative Payment Model development and DSRIP transition in its Annual Report as required per STC 66.

Page 52 of 330

g. Evaluation: The state shall also include an evaluation of the APM models and DSRIP transition in the demonstration evaluation design required per STC 99.

Amended: Septemer 29, 2022

XII. GENERAL REPORTING REQUIREMENTS

- **61. General Financial Requirements.** The state must comply with all general financial requirements under title XIX of the Social Security Act as set forth in Section XIII of these STCs.
- **62.** Compliance with Managed Care Reporting Requirements. The state must comply with all managed care reporting regulations at 42 CFR 438 et. seq.
- **63. Reporting Requirements Related to Budget Neutrality.** The state must comply with all reporting requirements for monitoring budget neutrality as set forth in Section XIII of these STCs, including the submission of corrected budget neutrality data upon request.
- **64. Monitoring Protocol.** The state must submit to CMS a Monitoring Protocol no later than 150 calendar days after approval of the demonstration. Once approved, the Monitoring Protocol will be incorporated into the STCs, as an Attachment S.

At a minimum, the Monitoring Protocol will affirm the state's commitment to conduct quarterly and annual monitoring in accordance with CMS' template. Any proposed deviations from CMS' template should be documented in the Monitoring Protocol. The Monitoring Protocol will describe the quantitative and qualitative elements on which the state will report through quarterly and annual monitoring reports. For quantitative metrics (e.g., performance metrics as described in STC 66(b) below), CMS will provide the state with a set of required metrics, and technical specifications for data collection and analysis. The Monitoring Protocol will specify the methods of data collection and timeframes for reporting on the state's progress as part of the quarterly and annual monitoring reports. For the qualitative elements (e.g. operational updates as described in STC 66(a) below), CMS will provide the state with guidance on narrative and descriptive information which will supplement the quantitative metrics on key aspects of the demonstration policies. The quantitative and qualitative elements will comprise the state's quarterly and annual monitoring reports.

- 65. Monitoring Calls. CMS will convene periodic conference calls with the state.
 - a. The purpose of these calls is to discuss ongoing demonstration operation, to include (but not limited to), any significant actual or anticipated developments affecting the demonstration. Examples include implementation activities, enrollment and access, budget neutrality, and progress on evaluation activities.
 - b. CMS will provide updates on any pending actions, as well as federal policies and issues that may affect any aspect of the demonstration.
 - c. The state and CMS will jointly develop the agenda for the calls.
- 66. Monitoring Reports. The state must submit three (3) Quarterly Reports and one (1) Annual Report each DY. The information for the fourth quarterly report should be reported as distinct information within the Annual Report. The Quarterly Reports are due no later than sixty (60 days) following the end of each demonstration quarter. The Annual Report is due no later than ninety (90 days) following the end of the DY. The reports will include all required elements as

per 42 CFR 431.428, and should not direct readers to links outside the report. Additional links not referenced in the document may be listed in a Reference/Bibliography section. The Monitoring Reports must follow the framework to be provided by CMS, which will be organized by milestones. The framework is subject to change as monitoring systems are developed/evolve, and be provided in a structured manner that supports federal tracking and analysis.

- a. Operational Updates The operational updates will focus on progress towards meeting the milestones identified in CMS' framework. Additionally, per 42 CFR 431.428, the Monitoring Reports must document any policy or administrative difficulties in operating the demonstration. The reports shall provide sufficient information to document key challenges, underlying causes of challenges, how challenges are being addressed, as well as key achievements and to what conditions and efforts successes can be attributed. The discussion should also include any issues or complaints identified by beneficiaries; lawsuits or legal actions; unusual or unanticipated trends; legislative updates; and descriptions of any public forums held. The Monitoring Report should also include a summary of all public comments received through post-award public forums regarding the progress of the demonstration.
- b. <u>Performance Metrics</u> The performance metrics will provide data to demonstrate how the state is progressing towards meeting the milestones identified in CMS' framework. The performance metrics will reflect all components of the state's demonstration, and may include, but are not limited to, measures associated with eligibility and coverage.
 - Per 42 CFR 431.428, the Monitoring Reports must document the impact of the demonstration in providing insurance coverage to beneficiaries and the uninsured population, as well as outcomes of care, quality and cost of care, and access to care. This may also include the results of beneficiary satisfaction surveys, if conducted, grievances and appeals.
 - The required monitoring and performance metrics must be included in the Monitoring Reports, and will follow the framework provided by CMS to support federal tracking and analysis.
- c. <u>Budget Neutrality and Financial Reporting Requirements.</u> Per 42 CFR 431.428, the Monitoring Reports must document the financial performance of the demonstration. The state must provide an updated budget neutrality workbook quarterly, using the Budget Neutrality Monitoring Tool described in STC 96, that meets all the reporting requirements for monitoring budget neutrality set forth in the General Financial Requirements section of these STCs, including the submission of corrected budget neutrality data upon request. In addition, the state must report quarterly and annual expenditures associated with the populations affected by this demonstration on the Form CMS-64. Administrative costs should be reported separately.
- d. <u>Evaluation Activities and Interim Findings</u>. Per 42 CFR 431.428, the Monitoring Reports must document any results of the demonstration to date per the evaluation hypotheses. Additionally, the state shall include a summary of the progress of evaluation activities, including key milestones accomplished, as well as challenges encountered and how they were addressed.

Approval Period: January 1, 2019 through December 31, 2023

Amended: Septemer 29, 2022

- e. <u>SUD Health IT</u>. The state will include a summary of progress made in regards to SUD Health IT requirements outlined in STC 23(f).
- **67. Corrective Action.** If monitoring indicates that demonstration features are not likely to assist in promoting the objectives of Medicaid, CMS reserves the right to require the state to submit a corrective action plan to CMS for approval. This may be an interim step to withdrawing waivers or expenditure authorities, as outlined in STC 11.
- **68. Submission of Post-approval Deliverables.** The state must submit all deliverables as stipulated by CMS and within the timeframes outlined within these STCs.
- **69. Deferral for Failure to Submit Timely Demonstration Deliverables.** CMS may issue deferrals in the amount of \$5,000,000 per deliverable (federal share) when items required by these STCs (e.g., required data elements, analyses, reports, design documents, presentations, and other items specified in these STCs (hereafter singularly or collectively referred to as "deliverable(s)") are not submitted timely to CMS or found to not be consistent with the requirements approved by CMS. Specifically:
 - a. Thirty (30) days after the deliverable was due, CMS will issue a written notification to the state providing advance notification of a pending deferral for late or non-compliant submissions of required deliverables.
 - b. For each deliverable, the state may submit a written request for an extension to submit the required deliverable. Extension requests that extend beyond the current fiscal quarter must include a Corrective Action Plan (CAP).
 - i. CMS may decline the extension request.
 - ii. Should CMS agree in writing to the state's request, a corresponding extension of the deferral process described below can be provided.
 - iii. If the state's request for an extension includes a CAP, CMS may agree to or further negotiate the CAP as an interim step before applying the deferral.
 - c. The deferral would be issued against the next quarterly expenditure report following the written deferral notification.
 - d. When the state submits the overdue deliverable(s) that are accepted by CMS, the deferral(s) will be released.
 - e. As the purpose of a section 1115 demonstration is to test new methods of operation or services, a state's failure to submit all required deliverables may preclude a state from renewing a demonstration or obtaining a new demonstration.
 - f. CMS will consider with the state an alternative set of operational steps for implementing the intended deferral to align the process with the state's existing deferral process, for example, what quarter the deferral applies to and how the deferral is released.
- 70. Deferral of Federal Financial Participation (FFP) from IMD claiming for Insufficient Progress Toward Milestones. Up to \$5,000,000 in FFP for services in IMDs may be deferred if the state is not making adequate progress on meeting the milestones and goals as evidenced by reporting on the milestones in the Implementation Protocol and the required performance measures in the Monitoring Protocol agreed upon by the state and CMS. Once CMS

- determines the state has not made adequate progress, up to \$5,000,000 will be deferred in the next calendar quarter and each calendar quarter thereafter until CMS has determined sufficient progress has been made.
- **71.** Compliance with Federal Systems Updates. As federal systems continue to evolve and incorporate additional 1115 waiver reporting and analytics functions, the state will work with CMS to:
 - a. Revise the reporting templates and submission processes to accommodate timely compliance with the requirements of the new systems;
 - b. Ensure all 1115, T-MSIS, and other data elements that have been agreed to for reporting and analytics are provided by the state; and
 - c. Submit deliverables to the appropriate system as directed by CMS.
- 72. Cooperation with Federal Evaluators. As required under 42 CFR 431.420(f), the state must cooperate fully and timely with CMS and its contractors' in any federal evaluation of the demonstration or any component of the demonstration. This includes, but is not limited to, commenting on design and other federal evaluation documents and providing data and analytic files to CMS, including entering into a data use agreement that explains how the data and data files will be exchanged, and providing a technical point of contact to support specification of the data and files to be disclosed, as well as relevant data dictionaries and record layouts. The state must include in its contracts with entities who collect, produce or maintain data and files for the demonstration, that they must make such data available for the federal evaluation as is required under 42 CFR 431.420(f) to support federal evaluation. The state may claim administrative match for these activities. Failure to comply with this STC may result in a deferral being issued as outlined in STC 69.
- 73. Post Award Forum. Pursuant to 42 CFR 431.420(c), within six (6) months of the demonstration's implementation, and annually thereafter, the state shall afford the public with an opportunity to provide meaningful comment on the progress of the demonstration. At least thirty (30) days prior to the date of the planned public forum, the state must publish the date, time and location of the forum in a prominent location on its website. The state must also post the most recent annual report on its website with the public forum announcement. Pursuant to 42 CFR 431.420(c), the state must include a summary of the comments in the Monitoring Report associated with the quarter in which the forum was held, as well as in its compiled Annual Report.
- **74.** Close-out Report. Within 120 days after the expiration of the demonstration, the state must submit a draft Close Out Report to CMS for comments.
 - a. The draft report must comply with the most current guidance from CMS.
 - b. The state will present to and participate in a discussion with CMS on the Close-Out report.
 - c. The state must take into consideration CMS' comments for incorporation into the final Close Out Report.
 - d. The final Close Out Report is due to CMS no later than thirty (30) days after receipt of CMS' comments.



XIII. GENERAL FINANCIAL REQUIREMENTS

- 75. Quarterly Expenditure Reports: The state must provide quarterly expenditure reports using the Form CMS-64 to report total expenditures for services provided under the Medicaid program, including those provided through the demonstration under section 1115 authority that are subject to budget neutrality. This project is approved for expenditures applicable to services rendered during the demonstration period. CMS will provide FFP for allowable demonstration expenditures only so long as they do not exceed the pre-defined limits as specified in these STCs.
- **76.** Reporting Expenditures Under the Demonstration. The following describes the reporting of expenditures subject to the budget neutrality agreement:
 - a. <u>Tracking Expenditures</u>. In order to track expenditures under this demonstration, the state must report demonstration expenditures through the Medicaid and State Children's Health Insurance Program Budget and Expenditure System (MBES/CBES), following routine CMS-64 reporting instructions outlined in Section 2500 and Section 2115 of the State Medicaid Manual. All demonstration expenditures claimed under the authority of title XIX and section 1115 of the Act and subject to the budget neutrality expenditure limit must be reported each quarter on separate Forms CMS-64.9 Waiver and/or 64.9P Waiver, identified by the demonstration project number assigned by CMS, including the project number extension which indicates the DY in which services were rendered or for which capitation payments were made).
 - b. Reporting by Demonstration Year (DY) by Date of Service. In each quarter, demonstration expenditures (including prior period adjustments) must be reported separately by DY (as defined in STC 76(f) below). Separate Forms CMS-64.9 Waiver and/or 64.9P Waiver must be submitted for each DY for which expenditures are reported. The DY is identified using the Project Number Extension, which is a 2-digit number appended to the Demonstration Project Number. Capitation and premium payments must be reported in the DY that includes the month for which the payment was principally made. Pool payments are subject to annual limits by DY, and must be reported in DY corresponding to the limit under which the payment was made. All other expenditures must be assigned to DYs according to date of service.
 - c. <u>Cost Settlements</u>. For monitoring purposes, cost settlements attributable to the demonstration must be recorded on the appropriate prior period adjustment schedules (Form CMS-64.9P Waiver) for the Summary Sheet Line 10B, in lieu of Lines 9 or 10C. For any cost settlement not attributable to this demonstration, the adjustments should be reported as otherwise instructed in the State Medicaid Manual.
 - d. <u>Premium and Cost Sharing Contributions</u>. Premiums and other applicable cost sharing contributions that are collected by the state from enrollees under the demonstration must be reported to CMS each quarter on Form CMS-64 Summary Sheet line 9.D, columns A and B. In order to assure that these collections are properly credited to the demonstration, premium and cost-sharing collections (both

Approval Period: January 1, 2019 through December 31, 2023

Amended: Septemer 29, 2022 Page 58 of 330

total computable and federal share) should also be reported separately by DY on the Form CMS-64 Narrative. In the calculation of expenditures subject to the budget neutrality expenditure limit, premium collections applicable to demonstration populations will be offset against expenditures. These section 1115 premium collections will be included as a manual adjustment (decrease) to the demonstration's actual expenditures on a quarterly basis.

- e. <u>Pharmacy Rebates</u>. Pharmacy rebates must be reported on Form CMS-64.9 Base, and not allocated to any Form 64.9 or 64.9P Waiver.
- f. <u>Demonstration Years</u>. The first Demonstration Year (DY1) will be January 1, 2013, through December 31, 2013, and subsequent DYs will be defined as follows:

Demonstration Year 1 (DY1)	Jan. 1, 2013 to Dec. 31, 2013	12 months
Demonstration Year 2 (DY2)	Jan. 1, 2014 to Dec. 31, 2014	12 months
Demonstration Year 3 (DY3)	Jan. 1, 2015 to Dec. 31, 2015	12 months
Demonstration Year 4 (DY4)	Jan. 1, 2016 to Dec. 31, 2016	12 months
Demonstration Year 5 (DY5)	Jan. 1, 2017 to Dec. 31, 2017	12 months
Demonstration Year 6 (DY6)	Jan. 1, 2018 to Dec. 31, 2018	12 months
Demonstration Year 7 (DY7)	Jan. 1, 2019 to Dec. 31, 2019	12 months
Demonstration Year 8 (DY8)	Jan. 1, 2020 to Dec. 31, 2020	12 months
Demonstration Year 9 (DY9)	Jan. 1, 2021 to Dec. 31, 2021	12 months
Demonstration Year 10 (DY10)	Jan. 1, 2022 to Dec. 31, 2022	12 months
Demonstration Year 11 (DY11)	Jan. 1, 2023 to Dec. 31, 2023	12 months

- g. <u>Use of Waiver Forms.</u> For each quarter of each Demonstration Year, 22 separate Forms CMS-64.9 Waiver and/or 64.9P Waiver must be completed, using the *Category Names* shown in quotation marks below, to report expenditures for the demonstration. Items i though ix below represent *Medicaid Eligibility Groups* (MEGs); STC 16 specifies the populations within each MEG. Items x and xi refer to the SNCP. Expenditures should be allocated to these forms based on the guidance found below.
 - i. "ABD and LTC" includes the following listed below as subcategories:
 - A. Aged, Blind, and Disabled/Spend Down Dual ["ABD/SD Dual"]
 - B. Aged, Blind, and Disabled/Spend Down Non Dual ["ABD/SD Non Dual"]
 - C. "DD Waiver"
 - D. Long Term Care ["LTC"]
 - E. Medically Needy Dual ["MN Dual"]
 - F. Medically Needy Non Dual ["MN Non Dual"]

Approval Period: January 1, 2019 through December 31, 2023

Amended: Septemer 29, 2022

- G. "Waiver"
- ii. "Adults and Children" includes the following listed below as subcategories:
 - A. "Adults"
 - B. "Children"
- iii. "BH Pilot SSDI Buy-In": Medical assistance expenditures for individuals qualifying for BH Pilot Program under STC 24(a)(i) and 24(b)(i)."
- iv. "BH Pilot SSI": Expenditures for BH Pilot services for SSI-eligible individuals."
- v. Safety Net Care Pool Uncompensated Care Pool ["UC Pool"]
- vi. Safety Net Care Pool Delivery System Reform Incentive Payment Pool ["DSRIP Pool"]
- vii. SUD IMD All_expenditures for costs of medical assistance that could be covered, were it not for the IMD prohibition under the state plan, provided to otherwise eligible individuals during a month in an IMD ["SUD IMD"].
- viii. Caretaker Continuous Eligibility: Expenditures for providing continuous eligibility for parents and other caretaker relatives.
- 77. Expenditures Subject to the Budget Neutrality Limit. For purposes of this section, the term "expenditures subject to the budget neutrality limit" must include:
 - a. All demonstration medical assistance expenditures (including those authorized through the Medicaid state plan, through the concurrent 1915(c) waivers, and through the section 1115 waiver and expenditures authorities), on behalf of all demonstration participants listed in the tables in STC 16, with dates of services within the demonstration's approval period; and,
 - b. All Safety Net Care Pool payments, including both UC Pool and DSRIP Pool payments.

All expenditures that are subject to the budget neutrality agreement are considered demonstration expenditures and must be reported on Forms CMS-64.9 Waiver and/or 64.9P Waiver.

- 78. Title XIX Administrative Costs. Administrative costs will not be included in the budget neutrality limit, but the state must separately track and report additional administrative costs that are directly attributable to the demonstration. All administrative costs must be identified on the Forms CMS-64.10 Waiver and/or 64.10P Waiver.
- **79.** Claiming Period. All claims for expenditures subject to the budget neutrality limit (including any cost settlements) must be made within 2 years after the calendar quarter in which the state

made the expenditures. All claims for services during the demonstration period (including any cost settlements) must be made within 2 years after the conclusion or termination of the demonstration. During the latter 2-year period, the state must continue to identify separately net expenditures related to dates of service during the operation of the demonstration on the CMS-64 waiver forms in order to properly account for these expenditures in determining budget neutrality.

- **80. Reporting Member Months.** For the purpose of calculating the budget neutrality limit and for other purposes, the state must provide to CMS on a quarterly basis the actual number of eligible member months for the demonstration enrollees. Member-month enrollment information must be provided to CMS in conjunction with the quarterly Monitoring Reports pursuant to STC 66.
 - a. The state must report the actual number of member months for Eligibility Groups i though ix as defined in STC 76(g)(i), (ii), and (vii).
 - b. The term "eligible member/months" refers to the number of months in which persons are eligible to receive services. For example, a person who is eligible for 3 months contributes three eligible member/months to the total. Two individuals who are eligible for 2 months each contribute two eligible member months to the total, for a total of 4 eligible member/months.
 - c. To permit full recognition of "in-process" eligibility, reported counts of member months may be subject to revisions after the end of each quarter. Member month counts may be revised retrospectively as needed.
- 81. Standard Medicaid Funding Process. The standard Medicaid funding process must be used during the demonstration. The state must estimate matchable demonstration expenditures (total computable and federal share) subject to the budget neutrality limit and separately report these expenditures by quarter for each federal fiscal year on the Form CMS-37 for both the Medical Assistance Payments (MAP) and State and Local Administration Costs (ADM). CMS shall make federal funds available based upon the state's estimate, as approved by CMS. Within 30 days after the end of each quarter, the state must submit the Form CMS-64 quarterly Medicaid expenditure report, showing Medicaid expenditures made in the quarter just ended. CMS shall reconcile expenditures reported on the Form CMS-64 with federal funding previously made available to the state, and include the reconciling adjustment in the finalization of the grant award to the state.
- **82.** Extent of Federal Financial Participation for the Demonstration. Subject to CMS approval of the source(s) of the non-federal share of funding, CMS shall provide FFP at the applicable federal matching rates for the demonstration as a whole as outlined below, subject to the limits described in Section XIV of the STCs:
 - a. Administrative costs, including those associated with the administration of the demonstration;
 - b. Net expenditures and prior period adjustments of the Medicaid program that are paid in accordance with the approved Medicaid state plan; and

Approval Period: January 1, 2019 through December 31, 2023

Amended: Septemer 29, 2022 Page 61 of 330

- c. Net medical assistance expenditures and prior period adjustments made under section 1115 demonstration authority with dates of service during the demonstration period, including expenditures under the Safety Net Care Pool.
- **83. Sources of Non-Federal Share.** The state must certify that matching the non-federal share of funds for the demonstration are state/local monies. The state further certifies that such funds must not be used to match for any other federal grant or contract, except as permitted by law. All sources of non-federal funding must be compliant with section 1903(w) of the Act and applicable regulations. In addition, all sources of the non-federal share of funding are subject to CMS approval.
 - a. CMS may review the sources of the non-federal share of funding for the demonstration at any time. The state agrees that all funding sources deemed unacceptable by CMS must be addressed within the time frames set by CMS.
 - b. Any amendments that impact the financial status of the program must require the state to provide information to CMS regarding all sources of the non-federal share of funding.
 - c. The state assures that all health care-related taxes comport with section 1903(w) of the Act and all other applicable federal statutory and regulatory provisions, as well as the approved Medicaid state plan.
- **84. State Certification of Funding Conditions.** The state must certify that the following conditions for non-federal share of demonstration expenditures are met:
 - a. Units of government, including governmentally operated health care providers, may certify that state or local tax dollars have been expended as the non-federal share of funds under the demonstration.
 - b. To the extent the state utilizes certified public expenditures (CPEs) as the funding mechanism for title XIX (or under section 1115 authority) payments, CMS must approve a cost reimbursement methodology. This methodology must include a detailed explanation of the process by which the state would identify those costs eligible under title XIX (or under section 1115 authority) for purposes of certifying public expenditures.
 - c. To the extent the state utilizes CPEs as the funding mechanism to claim federal match for payments under the demonstration, governmental entities to which general revenue funds are appropriated must certify to the state the amount of such tax revenue (state or local) used to satisfy demonstration expenditures. The entities that incurred the cost must also provide cost documentation to support the state's claim for federal match.
 - d. The state may use intergovernmental transfers to the extent that such funds are derived from state or local tax revenues and are transferred by units of government within the state. Any transfers from governmentally operated health care providers must be made in an amount not to exceed the non-federal share of title XIX payments.

Approval Period: January 1, 2019 through December 31, 2023

Amended: Septemer 29, 2022

- e. Under all circumstances, health care providers must retain 100 percent of the claimed expenditure. Moreover, no pre-arranged agreements (contractual or otherwise) exist between health care providers and state and/or local government to return and/or redirect any portion of the Medicaid payments. This confirmation of Medicaid payment retention is made with the understanding that payments that are the normal operating expenses of conducting business, such as payments related to taxes, (including health care provider- related taxes), fees, business relationships with governments that are unrelated to Medicaid and in which there is no connection to Medicaid payments, are not considered returning and/or redirecting a Medicaid payment.
- **85. Monitoring the Demonstration.** The state will provide CMS with information to effectively monitor the demonstration (including but not limited to primary data on enrollment, quality, encounters, and expenditures), upon request, in a reasonable time frame.
- **86. Program Integrity.** The state must have processes in place to ensure that there is no duplication of federal funding for any aspect of the demonstration.

XIV. MONITORING BUDGET NEUTRALITY

- 87. Limit on Title XIX Funding. The state shall be subject to a limit on the amount of federal title XIX funding that the state may receive on selected Medicaid expenditures during the period of approval of the demonstration. The limit is determined by using a per capita cost method described in STC 90, and budget neutrality limits are set on a yearly basis with a cumulative budget neutrality limit for the length of the entire demonstration. The data supplied by the state to CMS to set the annual limits is subject to review and audit, and if found to be inaccurate, will result in a modified budget neutrality limit. CMS' assessment of the state's compliance with these annual limits will be done using the Schedule C report from the CMS-64.
- **88. Risk.** The state shall be at risk for the per capita cost (as determined by the method described below) for demonstration eligibles under this budget neutrality limit, but not for the number of demonstration eligibles. By providing FFP for all demonstration eligibles, the state shall not be at risk for changing economic conditions that impact enrollment levels. However, by placing the state at risk for the per capita costs of the demonstration populations, CMS assures that the federal demonstration expenditures do not exceed the level of expenditures that would have been realized had there been no demonstration.
- 89. Expenditures Excluded From Budget Neutrality Limit. Regular FFP will continue for costs not subject to budget neutrality limit. These exclusions include:
 - a. Allowable administrative expenditures;
 - b. Disproportionate Share Hospital (DSH) payments;
 - Medicaid Fee for Service (FFS) payments which are made outside the demonstration;
 - d. Pharmacy rebates (see STC 76(e)); and
 - e. Costs for excluded populations (see STC 16(a)).
- 90. Calculation of the Budget Neutrality Limit and How It Is Applied. The following are the PMPM costs for the calculation of the budget neutrality limit. *The demonstration year is January 1 through December 31*.

Eligibility Groups	Trend Rate	DY 7 (CY 2019)	DY 8 (CY 2020)	DY 9 (CY 2021)	DY 10 (CY 2022)	DY 11 (CY 2023)
Adults and Children	3.8%	\$ 359.73	\$373.40	\$387.59	\$419.41	\$453.09
ABD and LTC	4.1%	\$2538.57	\$2,642.66	\$2,751.00	\$2,985.50	\$3,234.60

 a. For each year of the budget neutrality agreement, an annual budget neutrality expenditure limit is calculated for each MEG. An annual MEG estimate must be calculated as a product of the number of eligible

Approval Period: January 1, 2019 through December 31, 2023

Amended: Septemer 29, 2022 Page 64 of 330

- member months reported by the state under STC 80 for each MEG, times the appropriate per member per month (PMPM) costs from the table in STC 90. Historical data used to calculate the budget neutrality limit are provided in Attachment B.
- b. The <u>annual</u> budget neutrality limit for the demonstration as a whole is the sum of the projected annual expenditure caps for each EG calculated in subparagraph (b) above.
- c. The lifetime (overall) budget neutrality limit for the demonstration is the sum of the annual budget neutrality limits calculated in STC 90(a). The federal share of the overall budget neutrality limit (calculated as the product of the overall budget neutrality limit times the Composite Federal Share 1) represents the maximum amount of FFP that the state may receive for demonstration expenditures during the demonstration period reported in accordance with STC 88.
- d. The demonstration expenditures subject to the budget neutrality limit are those reported under the following Waiver Names: ABD/SD Dual, ABD/SD Non Dual, Adults, Children, DD Waiver, LTC, MN Dual, MN Non Dual, Waiver, BH Pilot SSDI Buy-In, UC Pool, and DSRIP Pool, plus any excess spending from the Supplemental Tests described in STC 91.

91. Supplemental Tests

- a. Supplemental Budget Neutrality Test 1: Substance Use Disorder Expenditures. As part of the SUD component of this demonstration, the state may receive FFP for the continuum of services to treat OUD and other SUDs, provided to Medicaid enrollees in an IMD with a primary diagnosis of SUD. These "SUD Services" are, or could be state plan services that would be eligible for reimbursement if not for the IMD exclusion; therefore, they are being treated as hypothetical for the purposes of budget neutrality. Hypothetical services can be treated in budget neutrality in a way that is similar to how Medicaid state plan services are treated, by including them as a "pass through" in both the without-waiver and with-waiver calculations. The state may only claim FFP via demonstration authority for the SUD Services listed in the tabl below that will be provided in an IMD for Medicaid beneficiaries with a primary diagnosis of SUD. However, the state will not be allowed to obtain budget neutrality "savings" from these services.SUD Services. Therefore, a separate expenditure cap is established for SUD IMD services, to be known as Supplemental Budget Neutrality Test 1.
 - i. The MEGs listed in the table below are included in calculation of Supplemental Cap 1, for the SUD IMD Supplemental BN Test.

Demonstration Eligibility	Trend Rate	DY 7	DY 8	DY 9	DY 10	DY 11
Groups		(CY 2019)	(CY 2020)	(CY 2021)	(CY 2022)	(CY 2023)
SUD IMD	3.9%	\$505.02	\$524.72	\$545.18	\$566.44	\$588.53

- ii. The Supplemental Cap 1 is calculated by taking the PMPM cost projection for each group in the above table in each DY, times the number of eligible member months for that group and DY, and adding the products together across groups and DYs. The federal share of Supplemental Cap 1 is obtained by multiplying the total computable Supplemental Cap 1 by Composite Federal Share 2.
- iii. Supplemental Test 1 is a comparison between the federal share of Supplemental Cap 1 and total FFP reported by the state for hypothetical groups under the following Waiver Name: SUD IMD.
- iv. If total FFP for hypothetical group should exceed the federal share of Supplemental Cap 1, the difference must be reported as a cost against the budget neutrality limit described in STC 90.
- b. Supplemental Budget Neutrality Test 2: Disability and Behavioral Health Employment Support Pilots. The state will operate a voluntary pilot program for eligible KanCare members with specific behavorial health diagnoses or disabilities through this section 1115 demonstration. This pilot program will help certain members obtain and maintain employment by providing supportive services. The pilot program will operate during the KanCare 2019-2023 demonstration extension, with a possibility of renewal and expansion through an applicable title XIX authority if shown to be effective. The program will begin no sooner than July 1, 2019. The state will receive FFP for this pilot.
 - i. The MEGs listed in the table below are included in calculation of Supplemental Cap 2.

Demonstration Eligibility	Trend Rate	DY 7	DY 8	DY 9	DY 10	DY 11
Groups		(CY 2019)	(CY 2020)	(CY 2021)	(CY 2022)	(CY 2023)
BH Pilot SSI	N/A	\$7,660,111	\$7,853,302	\$8,051,366	\$8,254,425	\$8,462,605

- ii. The Supplemental Cap 2 ECM expenditures cap consists of the total computable dollar limits presented in the above table, summed across all DYs. The federal share of Supplemental Cap 2 is obtained by multiplying the total computable Supplemental Cap 3 by Composite Federal Share 3.
- iii. Supplemental Test 2 is a comparison between the federal share of Supplemental Cap 3 and total FFP reported by the state for hypothetical groups under the following Waiver Name: BH Pilot SSI

- iv. If total FFP for hypothetical groups should exceed the federal share of Supplemental Cap 2, the difference must be reported as a cost against the budget neutrality limit described in STC 90.
- c. Supplemental Budget Neutrality Test 3: Continuous Eligiblity. As part of the continuous eligiblity component of this demonstration, the state may receive FFP for the continuum of services to indivduals described in expenditure authority 4.
 - The MEGs listed in the table below are included in calculation of Supplemental Cap 3, for the Caretaker Continous Eligiblity Supplemental BN Test.

Demonstration Eligibility	Trend Rate	DY 7	DY 8	DY 9	DY 10	DY 11
Groups		(CY 2019)	(CY 2020)	(CY 2021)	(CY 2022)	(CY 2023)
Caretaker Continous Eligbility	3.8%	N/A	N/A	N/A	\$631.31	\$693.03

- ii. The Supplemental Cap 3 is calculated by taking the PMPM cost projection for each group in the above table in each DY, times the number of eligible member months for that group and DY, and adding the products together across groups and DYs. The federal share of Supplemental Cap 3 is obtained by multiplying the total computable Supplemental Cap 3 by Composite Federal Share 4.
- iii. Supplemental Test 3 is a comparison between the federal share of Supplemental Cap 3 and total FFP reported by the state for hypothetical groups under the following Waiver Name: Caretaker Continuous Eligiblity.
- iv. If total FFP for hypothetical group should exceed the federal share of Supplemental Cap 3, the difference must be reported as a cost against the budget neutrality limit described in STC 90.
- 92. Composite Federal Share. The Composite Federal Share 1 is the ratio calculated by dividing the sum total of FFP received by the state on actual demonstration expenditures during the approval period, by the sum of total computable demonstration expenditures for the same period, reported under Waiver Names "Adults and Children" and "ABD and LTC". The Composite Federal Share 2 is the ratio calculated by dividing the sum total of FFP received by the state on actual demonstration expenditures during the approval period, by the sum of total computable demonstration expenditures for the same period, reported under Waiver Name "SUD IMD". The Composite Federal Share 3 is the ratio calculated by dividing the sum total of FFP received by the state on actual demonstration expenditures during the approval period, by the sum of total computable demonstration expenditures for the same period, reported under Waiver Name "BH Pilot". The Composite Federal Share 4 is the ratio calculated by dividing the sum total of FFP received by the state on actual demonstration expenditures during the approval period, by the sum of total computable demonstration expenditures for the same period, reported under Waiver Name "Caretaker Continuous Eligiblity". Should the demonstration be terminated prior to the end of

Approval Period: January 1, 2019 through December 31, 2023

the approval period (see STC 9), the Composite Federal Share will be determined based on actual expenditures for the period in which the demonstration was active. For the purpose of interim monitoring of budget neutrality, a reasonable estimate of the Composite Federal Share may be used.

- 93. Impermissible DSH, Taxes, or Donations. CMS reserves the right to adjust the budget neutrality ceiling to be consistent with enforcement of laws and policy statements, including regulations and letters regarding impermissible provider payments, health care related taxes, or other payments (if necessary adjustments must be made). CMS reserves the right to make adjustments to the budget neutrality limit if any health care related tax that was in effect during the base year, or provider-related donation that occurred during the base year, is determined by CMS to be in violation of the provider donation and health care related tax provisions of section 1903(w) of the Social Security Act. Adjustments to annual budget targets will reflect the phase out of impermissible provider payments by law or regulation, where applicable.
- 94. Enforcement of Budget Neutrality. CMS shall enforce budget neutrality over the life of the demonstration extension, which for this purpose will be from January 1, 2019 through December 31, 2023 (i.e., DY 7 through DY 11). The budget neutrality test for the demonstration extension may incorporate net savings from the immediately prior demonstration period consisting of DY 2 through DY 6, but not from any earlier approval period. However, if the state's expenditures exceed the calculated cumulative budget neutrality limit by the percentage identified below for any of the demonstration years, the state must submit a corrective action plan to CMS for approval. The state will subsequently implement the approved corrective action plan.

Year	Cumulative target definition	Percentage
DY 7	Cumulative budget neutrality limit	0 percent
	plus:	
DY 8	Cumulative budget neutrality limit	0 percent
	plus:	
DY 9	Cumulative budget neutrality limit	0 percent
	plus:	
DY 10	Cumulative budget neutrality limit	0 percent
	plus:	
DY 11	Cumulative budget neutrality limit	0 percent
	plus:	

- **95.** Exceeding Budget Neutrality. If, at the end of this demonstration period, the cumulative budget neutrality limit has been exceeded, the excess federal funds must be returned to CMS. If the demonstration is terminated prior to the end of the budget neutrality agreement, an evaluation of this provision shall be based on the time elapsed through the termination date.
- 96. Budget Neutrality Monitoring Tool. The state will provide CMS with quarterly budget neutrality status updates using the Budget Neutrality Monitoring Tool provided through the Performance Metrics Database and Analytics (PMDA) system. The tool incorporates the "Schedule C Report" for comparing demonstration's actual expenditures to the budget neutrality expenditure limits described in Section XIV. CMS will provide technical assistance, upon request.

Approval Period: January 1, 2019 through December 31, 2023

Amended: Septemer 29, 2022

XV. EVALUATION OF THE DEMONSTRATION

- 97. Independent Evaluator. Upon approval of the demonstration, the state must begin arrange with an independent party to conduct an evaluation of the demonstration to ensure that the necessary data is collected at the level of detail needed to research the approved hypotheses. The independent party must sign an agreement to conduct the demonstration evaluation in an independent manner in accord with the CMS-approved, draft Evaluation Design. When conducting analyses and developing the evaluation reports, every effort should be made to follow the approved methodology. However, the state may request, and CMS may agree to, changes in the methodology in appropriate circumstances.
- 98. Evaluation Budget. A budget for the evaluation must be provided with the draft Evaluation Design. It will include the total estimated cost, as well as a breakdown of estimated staff, administrative and other costs for all aspects of the evaluation such as any survey and measurement development, quantitative and qualitative data collection and cleaning, analyses and report generation. A justification of the costs may be required by CMS if the estimates provided do not appear to sufficiently cover the costs of the design or if CMS finds that the design is not sufficiently developed, or if the estimates appear to be excessive.
- **99. Draft Evaluation Design.** The state must submit, for CMS comment and approval, a draft Evaluation Design, no later than 180 days after approval of the demonstration and any amendment.

Any modifications to an existing approved Evaluation Design will not affect previously established requirements and timelines for report submission for the demonstration, if applicable.

The draft Evaluation Design must be developed in accordance with the following CMS guidance (including but not limited to):

- a. All applicable evaluation design guidance provided by CMS.
- b. Attachment M (Developing the Evaluation Design) of these STCs, technical assistance for developing SUD evaluation designs (as applicable, and as provided by CMS), and all applicable technical assistance on how to establish comparison groups to develop a draft evaluation design.
- 100. Evaluation Design Approval and Updates. The state must submit a revised draft Evaluation Design within sixty (60) days after receipt of CMS' comments. Upon CMS approval of the draft Evaluation Design, the document will be included as an attachment to these STCs. Per 42 CFR 431.424(c), the state will publish the approved Evaluation Design within thirty (30) days of CMS approval. The state must implement the evaluation design and submit a description of its evaluation implementation progress in each of the Monitoring Reports, including any required Rapid Cycle Assessments specified in these STCs. Once CMS approves the evaluation design, if the state wishes to make changes, the state must submit a revised evaluation design to CMS for approval.
- **101.Evaluation Questions and Hypotheses.** Consistent with Attachments M and N (Developing the Evaluation Design and Preparing the Evaluation Report) of these STCs, the evaluation

Approval Period: January 1, 2019 through December 31, 2023 Amended: Septemer 29, 2022 documents must include a discussion of the evaluation questions and hypotheses that the state intends to test. Each demonstration component should have at least one evaluation question and hypothesis. The hypothesis testing should include, where possible, assessment of both process and outcome measures. Proposed measures should be selected from nationally-recognized sources and national measures sets, where possible. Measures sets could include CMS's Core Set of Health Care Quality Measures for Children in Medicaid and CHIP, CMS' measure sets for eligibility and coverage, Consumer Assessment of Health Care Providers and Systems (CAHPS), the Initial Core Set of Health Care Quality Measures for Medicaid-Eligible Adults and/or measures endorsed by National Quality Forum (NQF). The state must also include measures provided by CMS for monitoring and evaluation of the SUD demonstration. The state should also include measures that evaluate Medicaid expenditures and trends in the demonstration.

- **102.Interim Evaluation Report.** The state must submit an Interim Evaluation Report for the completed years of the demonstration, and for each subsequent renewal or extension of the demonstration, as outlined in 42 CFR 431.412(c)(2)(vi). When submitting an application for renewal, the Evaluation Report should be posted to the state's website with the application for public comment.
 - a. The interim evaluation report will discuss evaluation progress and present findings to date as per the approved evaluation design.
 - b. For demonstration authority that expires prior to the overall demonstration's expiration date, the Interim Evaluation Report must include an evaluation of the authority as approved by CMS.
 - c. If the state is seeking to renew or extend the demonstration, the draft Interim Evaluation Report is due when the application for renewal is submitted. If the state made changes to the demonstration in its application for renewal, the research questions and hypotheses, and how the design was adapted should be included. If the state is not requesting a renewal for a demonstration, an Interim Evaluation report is due one (1) year prior to the end of the demonstration. For demonstration phase outs prior to the expiration of the approval period, the draft Interim Evaluation Report is due to CMS on the date that will be specified in the notice of termination or suspension.
 - d. The state must submit the final Interim Evaluation Report 60 calendar days after receiving CMS comments on the draft Interim Evaluation Report and post the document to the state's website.
 - e. The Interim Evaluation Report must comply with Attachment N (Preparing the Evaluation Report) of these STCs.
- **103.Summative Evaluation Report.** The draft Summative Evaluation Report must be developed in accordance with Attachment N of these STCs. The state must submit a draft Summative Evaluation Report for the demonstration's current approval period, within 18 months of the end of the approval period represented by these STCs. The Summative Evaluation Report must include the information in the approved Evaluation Design.
 - a. Unless otherwise agreed upon in writing by CMS, the state shall submit the final Summative Evaluation Report within 60 days of receiving comments from CMS on the draft.

Approval Period: January 1, 2019 through December 31, 2023 Amended: Septemer 29, 2022

- b. The final Summative Evaluation Report must be posted to the state's Medicaid website within 30 days of approval by CMS.
- **104.State Presentations for CMS.** CMS reserves the right to request that the state present and participate in a discussion with CMS on the Evaluation Design, the interim evaluation, and/or the summative evaluation.
- **105. Public Access.** The state shall post the final documents (e.g., Monitoring Reports, Close Out Report, Approved Evaluation Design, Interim Evaluation Report, and Summative Evaluation Report) on the state's Medicaid website within 30 days of approval by CMS.
- 106.Additional Publications and Presentations. For a period of twelve (12) months following CMS approval of the final reports, CMS will be notified prior to presentation of these reports or their findings, including in related publications (including, for example, journal articles), by the state, contractor, or any other third party directly connected to the demonstration over which the state has control. Prior to release of these reports, articles or other publications, CMS will be provided a copy including any associated press materials. CMS will be given ten (10 business days to review and comment on publications before they are released. CMS may choose to decline to comment or review some or all of these notifications and reviews. This requirement does not apply to the release or presentation of these materials to state or local government officials.
- **107.Evaluation Goals and Objectives.** The evaluation must include a discussion of the goals and objectives of the demonstration aligned with proposed research questions and hypotheses that the state intends to test. If the demonstration is extended beyond the current demonstration period, the evaluation design must include a summary of the previous evaluation findings and a discussion of how the evaluation design will build and expand on earlier findings.
- **108.**Corrective Action Plan Related to Evaluation. If evaluation findings indicate that demonstration features are not likely to assist in promoting the objectives of Medicaid, CMS reserves the right to require the state to submit a corrective action plan to CMS for approval. These discussions may also occur as part of a renewal process when associated with the state's interim evaluation report. This may be an interim step to withdrawing waivers or expenditure authorities, as outlined in STC 11.

Approval Period: January 1, 2019 through December 31, 2023 Amended: Septemer 29, 2022

XVI. SCHEDULE OF STATE DELIVERABLES FOR THE DEMONSTRATION APPROVAL PERIOD

The state is held to all reporting requirements as outlined in the STCs; this schedule of deliverables should serve only as a tool for informational purposes only.

Date - Specific	Deliverable	STC Reference				
July 1, 2019	Submit UC Payment Application template	STC 55				
Within 120 days of expiration	Submit a Draft Close-Out Report	STC 74				
Within 30 days of receipt of CMS comments	Submit Final Close-Out Report	STC 74				
30 days after extension approval date	State acceptance of demonstration Waivers, STCs, and Expenditure Authorities	Approval letter				
90 days after SUD program approval date	SUD Implementation Protocol	STC 23(a)				
150 days after SUD program approval date	SUD Monitoring Protocol	STC 23(b)				
150 days after extension program approval date	Monitoring Protocol	STC 64				
180 days after approval date	Draft Evaluation Design	STCs 99				
60 days after receipt of CMS comments	Revised Draft Evaluation Design	STCs 100				
30 days after CMS Approval	Approved Evaluation Design published to state's website	STCs 100				
One year prior to the end of the demonstration, or with renewal application	Draft Interim Evaluation Report	STC 102				
60 days after receipt of CMS comments	Final Interim Evaluation Report	STC 102				
18 months of the end of the demonstration	Draft Summative Evaluation Report	STC 103				
60 calendar days after receipt of CMS comments	Final Summative Evaluation Report	STC 103				

Approval Period: January 1, 2019 through December 31, 2023

Amended: Septemer 29, 2022

90 days after middle of DY10 (September 30, 2022)	Submit Draft SUD Mid-point Assessment	STC 23(c)
60 calendar days after receipt of CMS comments	Submit Final SUD Mid-point assessment	STC 23(e)
30 calendar days of CMS approval	Approved Final Summative Evaluation Report published to state's website	STC 103
Within 120 calendar days prior to the expiration of the demonstration	Draft Close-out Operational Report	STC 74
30 calendar days after receipt of CMS comments	Final Close-out Operational Report	STC 74

	Deliverable	STC Reference
Annual	By April 1st - Draft Annual Report	STC 66
	By March 31st – UC Payment Applications	STC 55
	Within 90 days of close of previous DY – UC Payment Applications and a chart of actual UC Payments for the previous DY	STC 55
	By February 28the, Attachment J, UC Pool Uniform Percentages	STC 55
Each Quarter	Monitoring Reports	STC 66
(02/28, 05/31, 08/31,	Budget Neutrality Monitoring Tool	STC 96
11/30)	CMS-64 Reports	STC 66
	Eligible Member Months	STC 80

ATTACHMENT A

Quarterly Report Content and Format

Under Section XII, STC79, the state is required to submit quarterly progress reports to CMS. The purpose of the quarterly report is to inform CMS of significant demonstration activity from the time of approval through completion of the demonstration. The reports are due to CMS 60 days after the end of each quarter.

The following report guidelines are intended as a framework and can be modified when agreed upon by CMS and the state. A complete quarterly progress report must include an updated budget neutrality monitoring workbook. An electronic copy of the report narrative, as well as the Microsoft Excel workbook is provided.

NARRATIVE REPORT FORMAT:

Title Line One – KanCare

Title Line Two - Section 1115 Quarterly Report

Demonstration/Quarter Reporting Period:

Example:

Demonstration Year: 1 (1/1/2013 – 12/31/2013) Federal Fiscal Quarter: 2/2013(1/13 - 3/13)

Introduction

Information describing the goals of the demonstration, what it does, and key dates of approval and operation. (This should be the same for each report.).

Enrollment Information

Please complete the following table that outlines all enrollment activity under the demonstration. The state should indicate "N/A" where appropriate. If there was no activity under a particular enrollment category, the state should indicate that by "0".

Note: Enrollment counts should be person counts, not member months

Demonstration Populations (as hard coded in the CMS 64)	Enrollees at close of quarter (date)	Current Enrollees (to date)	Disenrolled in Current Quarter		
Population 1: ABD/SD Dual					
Population 2 : ABD/SD Non Dual					
Population 3:Adults					
Population 4: Children					
Population 5: DD Waiver					
Population 6:LTC					
Population 7:MN Dual					
Population 8: MN Non Dual					

ATTACHMENT A Quarterly Report Content and Format

Demonstration Populations (as hard coded in the CMS 64)	Enrollees at close of quarter (date)	Current Enrollees (to date)	Disenrolled in Current Quarter
Population 9: Waiver			
Population 10:UC Pool			
Population 11:DSRIP Pool			

Outreach/Innovative Activities

Summarize marketing, outreach, or advocacy activities to current and potential enrollees and/or promising practices for the current quarter.

Operational Developments/Issues

Identify all significant program developments/issues/problems that have occurred in the current quarter or anticipated to occur in the near future that affect health care delivery, including but not limited to: systems and reporting issues, approval and contracting with new plans; benefits; enrollment; grievances; quality of care; changes in provider qualification standards; access; proposed changes to payment rates; health plan financial performance that is relevant to the demonstration; MLTSS implementation and operation; updates on the safety net care pool including DSRIP activities; information on any issues regarding the concurrent 1915(c) waivers and on any upcoming 1915(c) waiver changes (amendments, expirations, renewals); pertinent legislative activity; and other operational issues.

Policy Developments/Issues

Identify all significant policy and legislative developments/issues/problems that have occurred in the current quarter. Include updates on any state health care reform activities to coordinate the transition of coverage through the Affordable Care Act.

Financial/Budget Neutrality Development/Issues

Identify all significant developments/issues/problems with financial accounting, budget neutrality, and CMS 64 reporting for the current quarter. Identify the state's actions to address any issues.

Member Month Reporting

Enter the member months for each of the EGs for the quarter, for use in budget neutrality calculations.

Eligibility Group	Month 1	Month 2	Month 3	Total for Quarter Ending XX/XX
Population 1: ABD/SD Dual				
Population 2: ABD/SD Non				
Dual				
Population 3:Adults				
Population 4: Children				
Population 5:DD Waiver				
Population 6:LTC				
Population 7:MN Dual				

ATTACHMENT A Quarterly Report Content and Format

Eligibility Group	Month 1	Month 2	Month 3	Total for Quarter Ending XX/XX
Population 8:MN Non Dual				_
Population 9: Waiver				
Population 10:UC Pool				
Population 11:DSRIP Pool				

Consumer Issues

A summary of the types of complaints or problems consumers identified about the program in the current quarter. Include any trends discovered, the resolution of complaints, and any actions taken or to be taken to prevent other occurrences.

Quality Assurance/Monitoring Activity

Identify any quality assurance/monitoring activity in current quarter. The state must also report on the implementation and effectiveness of the updated comprehensive Quality Strategy as it impacts the demonstration.

Managed Care Reporting Requirements

A description of network adequacy reporting including GeoAccess mapping, customer service reporting including average speed of answer at the plans and call abandonment rates. A summary of: MCO appeals for the quarter (including overturn rate and any trends identified); enrollee complaints and grievance reports to determine any trends; summary of ombudsman activities including why people are accessing the ombudsman and outcomes of their assistance; and summary analysis of MCO critical incident report which includes, but is not limited to, incidents of abuse, neglect and exploitation.

Safety Net Care Pool

Provide updates on any activities or planning related to payment reform initiatives or delivery system reforms impacting demonstration population and/or undertaken in relation to the SNCP. As per STC 69, include projected or actual changes in SNCP payments and expenditures within the quarterly report. Please note that the annual report must also include SNCP reporting as required by STC 69.

Demonstration Evaluation

Discuss progress of evaluation design and planning.

Enclosures/Attachments

Identify by title any attachments along with a brief description of what information the document contains.

State Contact(s)

Identify individuals by name, title, phone, fax, and address that CMS may contact should any questions arise.

Date Submitted to CMS

ATTACHMENT B

Historical Budget Neutrality Data

(See following 21 pages)

5 YEARS OF HISTORIC	C DAT	ГА											
SPECIFY TIME PERIOD AN					7/2015-6/2016	7/2	2016-6/2017	7/20	017-6/2018			PB Trend (from Nor	th Carolina Approv
		SFY14		SFY15	SFY16		SFY17		SFY18		removed estimated PB trends		PB Trend
Medicaid Pop 1	Α	BD/SD Dual								5-YEARS		ABD/SD Dual	4.60%
OTAL EXPENDITURES ELIGIBLE MEMBER	\$	53,712,146	\$	43,560,644	\$ 41,227,11	6 \$	44,094,609	\$	46,505,121 \$	229,099,636		ABD/SD Non Dual	4.60%
MONTHS		222,580		217,825	196,30		185,000		178,118			Adults	5.10%
MPM COST	\$	241.32	\$	199.98	\$ 210.0	11 \$	238.35	\$	261.09			Children	4.50%
REND RATES					ANNUAL CHANG	.=				5-YEAR AVERAGE		DD Waiver LTC	4.60% 4.60%
TOTAL EXPENDITURE				-18.90%	-5.36		6.96%	,	5.47%	-3.54%		MN Dual	4.60%
ELIGIBLE MEMBER MONTHS				-2.14%	-9.88	1%	-5.76%	,	-3.72%	-5.42%	Lesser Of PB Trend and Historic Trend	MN Non Dual	4.60%
PMPM COST				-17.13%	5.02	2%	13.49%	,	9.54%	1.99%	1.99%	Waiver	4.60%
Medicaid Pop 2		D/SD Non Dual								5-YEARS			
OTAL EXPENDITURES	\$	388,194,341	\$ 3					\$	434,482,605 \$	2,028,274,322			
MONTHS		350,781	_	349,163	338,27		343,014		348,582				
PMPM COST TREND RATES	\$	1,106.66	\$	1,130.19	\$ 1,194.3	5/ \$	1,186.39	\$	1,246.43	5-YEAR			
INCHO RATES					ANNUAL CHANG	EΕ				AVERAGE			
TOTAL EXPENDITURE ELIGIBLE MEMBER				1.66%	2.38		0.72%	1	6.77%	2.86%	Lesser Of PB Trend and		
MONTHS				-0.46%	-3.12		1.40%		1.62%	-0.16%	Historic Trend		
PMPM COST				2.13%	5.68	3%	-0.67%	1	5.06%	3.02%	3.02%		
Medicaid Pop 3		Adults								5-YEARS	1		
OTAL EXPENDITURES	\$	262,184,279	\$ 2	92,754,591	\$ 304,036,44	3 \$	318,927,585	\$	359,433,785 \$	1,537,336,683			
MONTHS		447,000		526,176	575,44	4	649,545		625,613				
PMPM COST	\$	586.54	\$	556.38	\$ 528.3	5 \$	491.00	\$	574.53				
REND RATES					ANNUAL CHANG	:F				5-YEAR AVERAGE			
TOTAL EXPENDITURE				11.66%	3.85		4.90%	i	12.70%	8.21%			
ELIGIBLE MEMBER											Lesser Of PB Trend and		
MONTHS PMPM COST				17.71% -5.14%	9.36 -5.04		12.88% -7.07%		-3.68% 17.01%	8.77% -0.52%	Historic Trend		- 6:-4:
1 WII WI 0001				-5.14%	-5.04	70	-7.07%	1	17.01%	-0.52%	0.00% Adjusted due to impact of 6 Changed back to 0	iligibility redetermination issues i	i nistoric data.
Medicaid Pop 4		Children								5-YEARS	Shangea Such to 0		
OTAL EXPENDITURES	\$	548,753,673	\$ 6	03,680,739	\$ 626,137,38	3 \$	616,819,217	\$	662,513,461 \$	3,057,904,473			
MONTHS		2,621,742		2,744,592	2,730,35	6	2,755,371		2,593,840				
PMPM COST	\$	209.31	\$	219.95	\$ 229.3	2 \$	223.86	\$	255.42				
REND RATES										5-YEAR			
TOTAL EXPENDITURE				10.01%	ANNUAL CHANG		-1.49%		7.41%	AVERAGE 4.82%			
ELIGIBLE MEMBER											Lesser Of PB Trend and		
MONTHS PMPM COST				4.69%	-0.52		0.92%		-5.86%	-0.27%	Historic Trend		
PIVIPIVI CUST				5.09%	4.26	1%	-2.38%	1	14.10%	5.10%	5.10%		
Medicaid Pop 5 TOTAL EXPENDITURES	\$	DD Waiver 412,864,264	\$ 4	93 587 470	\$ 485,338,02	n ¢	496 538 366	\$	533,580,932 \$	5-YEARS 2,421,909,052			
ELIGIBLE MEMBER	Ψ		Ψ 4	104,797				Ψ		2,421,303,002			
MPM COST	\$	104,085 3,966.61	\$	4,709.94	105,50 \$ 4,600.3		107,251 4,629.69	\$	108,526 4,916.62				
REND RATES		-,		.,			.,		.,	5-YEAR			
TOTAL EVEN DITUE				40 ===:	ANNUAL CHANG		0.075		7.400/	AVERAGE			
TOTAL EXPENDITURE ELIGIBLE MEMBER				19.55%	-1.67		2.31%		7.46%	6.62%	Lesser Of PB Trend and		
MONTHS PMPM COST				0.68%	0.67		1.66%		1.19%	1.05%	Historic Trend		
PIMPIM COST				18.74%	-2.33	1%	0.64%		6.20%	5.51%	5.51%		
Medicaid Pop 6		LTC								5-YEARS			
TOTAL EXPENDITURES	\$	863,712,158	\$ 9	46,796,740	\$ 956,395,02	.8 \$	981,997,462	\$	1,018,581,096 \$	4,767,482,483			
MONTHS		260,349		254,148	248,85	2	246,926		242,679				

_															
PMPM COST	\$	3,317.52	\$	3,725.38	\$ 3,843.2	3 \$	3,976.89	\$	4,197.24						
TREND RATES					ANDULAL CUANC	-				5-YE AVER					
TOTAL EXPENDITURE				9.62%	ANNUAL CHANG 1.01		2.68%		3.73%	AVER	4.21%				
ELIGIBLE MEMBER				0.0270	1.01	,,,	2.55%		0.1070		1.2170	Lesser Of PB Trend and			
MONTHS				-2.38%	-2.08	%	-0.77%		-1.72%		-1.74%	Historic Trend			
PMPM COST				12.29%	3.16	%	3.48%		5.54%		6.06%	6.	06%		
Madisaid Dan 7		MN Deed								E VE	ADC	1			
Medicaid Pop 7 TOTAL EXPENDITURES	\$	MN Dual 19,007,429	¢ 11	1,548,409	\$ 9,882,57	7 ¢	10,204,671	•	12,163,641	5-YE	2,806,727				
ELIGIBLE MEMBER	•	10,007,425	¥ 11	1,540,405	3,002,37	, ,	10,204,071	•	12,100,041	,	2,000,727				
MONTHS		16,663		16,712	15,55	8	16,053		15,026						
PMPM COST	\$	1,140.70	\$	691.02	\$ 635.2	1 \$	635.69	\$	809.51						
TREND RATES					ANNUAL CHANG	-				5-YE AVER					
TOTAL EXPENDITURE				-39.24%	-14.42		3.26%		19.20%	AVER	-10.56%				
ELIGIBLE MEMBER												Lesser Of PB Trend and			
MONTHS				0.29%	-6.91		3.18%		-6.40%		-2.55%	Historic Trend			
PMPM COST				-39.42%	-8.08	%	0.08%		27.34%		-8.22%	0.1	00%		
Medicaid Pop 8	м	N Non Dual								5-YE	ADS	1			
TOTAL EXPENDITURES	\$	24,737,878	\$ 20	0,326,079	\$ 22,105,39	8 \$	26,643,406	\$	26,825,625		0,638,386				
ELIGIBLE MEMBER															
MONTHS PMPM COST	_	13,717		13,605	13,87		14,849		12,306						
TREND RATES	\$	1,803.45	\$	1,494.02	\$ 1,593.0	/ \$	1,794.29	\$	2,179.88	5-YE	FΛD				
TREND RATES					ANNUAL CHANG	Ε				AVER					
TOTAL EXPENDITURE				-17.83%	8.75	%	20.53%		0.68%		2.05%				
ELIGIBLE MEMBER MONTHS				0.0004			7.040		47.400/		0.000/	Lesser OTPB Trend and Historic Trend		une	
PMPM COST				-0.82%	1.99 6.63		7.01%		-17.13%		-2.68% 4.85%		85%	HIPF MEG	SFY2018*
1 1111 111 00001				-17.16%	6.63	%	12.63%		21.49%		4.85%	4.	85%	ABD/SD Dual	\$ 1,598,790
Medicaid Pop 9		Waiver								5-YE	ARS			ABD/SD Non Dual	\$ 14,444,043
TOTAL EXPENDITURES	\$	145,012,568	\$ 137	7,039,772	\$ 145,597,94	9 \$	149,435,779	\$	163,899,337	74	0,985,406			Adults	\$12,711,704
ELIGIBLE MEMBER MONTHS		50.007		40.505	40.74	_	F4.470		50.004						
PMPM COST	\$	50,267 2,884.85	\$	46,525 2.945.51	\$ 2,987.0		54,179 2,758.19	5	53,621 3.056.63					Children DD Waiver	\$23,704,301 \$2,449,182
TREND RATES	_	2,001.00	*	2,010.01	2,007.0		2,100.10	Ť	0,000.00	5-YE	EAR			LTC	\$ 5,560,839
					ANNUAL CHANG					AVER				MN Dual	\$ 163,642
TOTAL EXPENDITURE ELIGIBLE MEMBER				-5.50%	6.25	%	2.64%		9.68%		3.11%	Lesser Of PB Trend and		MN Non Dual	\$ 1,071,900
MONTHS				-7.44%	4.77	%	11.15%		-1.03%		1.63%	Historic Trend		Waiver	\$ 3,250,535
PMPM COST				2.10%	1.41		-7.66%		10.82%		1.46%	1.4	46%		\$ 64,954,936
Medicaid Pop A	Adul	ts and Childre	m							5-YE	ADS	HIPF 2018		Dollars to Add	Ratio
TOTAL EXPENDITURES	\$	810,937,952		6,435,330	\$ 930,173,82	6 \$	935,746,802	\$ 1	1,058,363,251			Adults and Children		\$ 36,416,005	56.06%
ELIGIBLE MEMBER MONTHS		3,068,742	3	3,270,768	3,305,80	0	3,404,916		3,219,453			ABD and LTC		\$ 28,538,931	43.94%
PMPM COST	\$	264.26		274.07		8 \$		\$	328.74					, ,,,,,,,,,,,,,,,,,,,,,,,,,,,,,,,,,,,,,	
TREND RATES										5-YE					
TOTAL EXPENDITURE				10.54%	ANNUAL CHANG 3.76		0.60%		13.10%	AVER	8AGE 6.88%				
ELIGIBLE MEMBER				10.54%	3.70	70	0.00%		13.10%		0.00%	Lesser Of PB Trend and			
MONTHS				6.58%	1.07	%	3.00%		-5.45%		1.21%	Historic Trend	- 1		
PMPM COST				3.72%	2.66	%	-2.33%		19.62%		5.61%	5.0	61%		
Medicaid Pop B	ADD	and LTC								5-YE	ADC		_		
TOTAL EXPENDITURES		1,907,240,784	\$ 2,047	7,481,212	\$ 2.064.574.20	4 \$	2.115.861.456	\$ 2	2,264,577,287		9,734,943				
ELIGIBLE MEMBER															
MONTHS DMDM COST		1,018,442		1,002,775	967,11		967,272		958,858						
PMPM COST TREND RATES	\$	1,872.70	\$	2,041.82	\$ 2,134.7	ŏ \$	2,187.45	\$	2,361.74	5-YE	-AD				
INCHO RAILS					ANNUAL CHANG	E				AVER					
TOTAL EXPENDITURE				7.35%	0.83		2.48%		7.03%		4.39%				
ELIGIBLE MEMBER						.,						Lesser Of PB Trend and			
MONTHS PMPM COST				-1.54% 9.03%	-3.56 4.55		0.02% 2.47%		-0.87% 7.97%		-1.50% 5.97%	Historic Trend	97%		
FINE NI COST				J.UJ%	4.55	/0	2.41%		1.9176		J.91%	5.	J 1 70		

DEMONSTRATION WITHOUT WAIVER (WOW) BUDGET PROJECTION: COVERAGE COSTS FOR POPULATIONS

C \Users\HY2N\Desktop\[KS BN - Tech Corrections + HCAIP increase.xlsx]WOW

						added PB trends									
ELIGIBILITY GROUP	TREND RATE 1	MONTHS OF AGING	В	ASE YEAR SFY18	TREND RATE 2	PB TREND	ACTUAL TREND	Demonstration Yea DY1 (CY19)	DY2 (CY20)	DY3 (CY21)	ים	Y4 (CY22)		DY5 (CY23)	TOTAL WOW
Medicaid Pop 1 Pop Type:	ABD/SD Dual Medicaid														
Elig ble Member Months	5.91%	6		183,302	0.83%	Aged+Disabled		184,819	186,348	187,890		189,444		191,012	
PMPM Cost Total Expenditure	1.99%	6	\$	263.68	1.99%	4.10%	1.99%	\$ 268.93 \$ 49,703,320	\$	\$ 279.74 52,560,287	\$ \$	285.31 54,050,369	\$ \$	290.99 55,582,521 \$	263,008,016
Medicaid Pop 2 Pop Type:	ABD/SD Non Du Medicaid	al													
Elig ble Member Months PMPM Cost Total Expenditure	1.04% 3.02%	6 6	\$	350,396 1,265.11	0.95% 3.02%	Aged+Disabled 4.10%	3.02%	353,727 \$ 1,303.32 \$ 461 019 667	\$ 357,090 1,342.68 479 458 200	\$ 360,486 1,383.23 498 634 666	\$ \$	363,913 1,425.00 518 576 427	\$	367,373 1,468.04 539 318 892 \$	2 497 007 852
Medicaid Pop 3 Pop Type:	Adults Medicaid														
Elig ble Member Months	-8.08%	6		599,801	0.39%	Adults		602,140	604,487	606,843		609,209		611,584	
PMPM Cost Total Expenditure	0.00%	6	\$	574.53	0.00%	4.40%	0.00%	\$ 574.53 \$ 345,947,228	\$ 574.53 347,295,864	\$ 574.53 348,649,758	\$ \$	574.53 350,008,929	\$ \$	574.53 351,373,399 \$	1,743,275,178
Medicaid Pop 4 Pop Type:	Children Medicaid														
Elig ble Member Months	5.29%	6		2,661,539	2.86%	Children		2,737,645	2,815,927	2,896,447		2,979,269		3,064,460	
PMPM Cost Total Expenditure	3.70%	6	\$	260.10	5.10%	3.70%	3.70%	\$ 269.72 \$ 738,397,571	\$ 279.70 787,614,680	\$ 290.05 840,114,408	\$ \$	300.78 896,104,680	\$ \$	311.91 955,835,852 \$	4,218,067,191
Medicaid Pop 5 Pop Type:	DD Waiver Medicaid														
Elig ble Member Months PMPM Cost Total Expenditure	-1.52% 4.40%	6 6	\$	107,700 5 023.62	0.03% 5.51%	Disabled 4.40%	4.40%	107,729 \$ 5 244.66 \$ 565 001 142	\$ 107,758 5 475.43 590 019 684	\$	\$ \$	107,815 5 967.87 643 428 347	\$ \$	107,844 6 230.46 671 919 479 \$	3 086 514 270
Medicaid Pop 6 Pop Type:	LTC Medicaid														
Elig ble Member Months PMPM Cost Total Expenditure	-0.02% 4.10%	6 6	\$	242,658 4,282.42	0.04% 6.06%	Aged+Disabled 4.10%	4.10%	242,767 \$ 4,458.00 \$ 1 082 255 935	\$ 242,876 4,640.78 1 127 133 489	\$ 242,985 4,831.05 1 173 870 979	\$ \$ 1	243,093 5,029.12 222 546 236	\$	243,202 5,235.31 1 273 239 660 \$	5 879 046 299
Medicaid Pop 7 Pop Type:	MN Dual Medicaid														
Elig ble Member Months PMPM Cost Total Expenditure	6.69% 0.00%	6 6	\$	15,521 809.51	0.34% 0.00%	Aged+Disabled 4.10%	0.00%	15,574 \$ 809.51 \$ 12,607,350	\$ 15,627 809.51 12,650,606	\$ 15,681 809.51 12,694,010	\$ \$	15,735 809.51 12,737,563	\$ \$	15,789 809.51 12,781,265 \$	63,470,793
Medicaid Pop 8 Pop Type:	MN Non Dual Medicaid														
Elig ble Member Months PMPM Cost Total Expenditure	50.30% 4.10%	6 6	\$	15,087 2,224.12	2.24% 4.85%	Aged+Disabled 4.10%	4.10%	15,424 \$ 2,315.31 \$ 35,712,141	\$ 15,769 2,410.24 38,008,000	\$	\$ \$		\$ \$	16,852 2,719.02 45,819,580 \$	203,043,032
Medicaid Pop 9 Pop Type:	Waiver Medicaid														
Elig ble Member Months PMPM Cost Total Expenditure	1.35% 1.46%	6	\$	53,982 3,078.86	-0.03% 1.46%	Disabled 4.40%	1.46%	53,964 \$ 3,123.81 \$ 168 571 894	\$ 53,945 3,169.42 170 975 221	\$	\$ \$	53,909 3,262.64 175 884 751	\$	53,890 3,310.27 178 391 959 \$	867 236 319
NOTES															

"Base Year" is the year immediately prior to the planned first year of the demonstration.

Medicaid Pop A Pop Type:	Adults and Childr Medicaid	en											
Elig ble Member													
Months						Adults + Children		3,339,784	3,420,414	3,503,290	3,588,479	3,676,045	
PMPM Cost	3.80%	6	\$	334.93	5.61%	3.80%	3.80%	\$ 347.66	\$ 360.87	\$ 374.58	\$ 388.81	\$ 403.58	
Total Expenditure		I	l					\$ 1,161,109,443	\$ 1,234,324,636	\$ 1,312,262,473	\$ 1,395,236,380	\$ 1,483,578,041	\$ 6,586,510,973

Thered Rate 2 is the trend rate that projects from the last historical year to the Base Year and is the minimum of the 5-Year Average Historical Trend and the President's Trend.

"Months of Aging" equals the number of months of trend factor needed to there from the last historical year to the Base Year. There are 18 months between the midpoint of SFY11 (last historical year) and CY12 (Base Year).

"Trend Rate 2" is the trend rate that projects the first 5 DYs starting from the Base Year through the end of the first 5-year demonstration period.

"Trend Rate 2" is the trend rate that projects the first 5 DYs starting from the Base Year through the end of the first 5-year demonstration period.

Trend Rate 2 is the trend rate that projects DYS is starting from DYS.

"Trend Rate 4" is the trend rate that projects DYS is starting from DYS.

"Trend Rate 4" is the trend rate that projects DYS is starting from DYS.

"Trend Rate 4" is the trend rate that projects DYS its project pro

	_							-					
Medicaid Pop B Pop Type:	ABD and LTC Medicaid												
Elig ble Member Months PMPM Cost Total Expenditure	4.10%	6	\$	2,409.67	5.97%	Aged + Disabled 4.10%	4.10%	974,004 \$ 2,508.47 \$ 2,443,259,529	\$ 2,611.3		\$ 2,829.83		\$ 13,414,693,284
Final WOW PMPN													
Medicaid Pop A	Adults and Childr	en											
Pop Type: Elig ble Member	Medicaid							1					
Months PMPM Cost							3.80%	3,339,784 \$ 359.73				3,676,045 \$ 453.09	
Total Expenditure							3.00 /0	\$ 1,201,424,314					\$ 7,007,042,527
Medicaid Pop B Pop Type:	ABD and LTC												
Elig ble Member													
Months PMPM Cost							4.10%	974,004 \$ 2,538.57	\$ 2,642.0	66 \$ 2,751.00		995,963 \$ 3,234.60	
Total Expenditure								\$ 2 472 578 644	\$ 2 588 254 42	23 \$ 2 709 396 994	\$ 2 956 817 055	\$ 3 221 543 146	\$ 13 948 590 262
UPL Diversion Te	chnical Correctio	n 9 24 20	20										
Expenditures								DY7	DY8	DY9	DY10	DY11	
Adult and Children								\$42,763,186.6					
ABD and LTC Total								\$36,180,753.6 \$78,943,940.3					
MCO Fee Technic	al Correction 3 2	4 2022											
Expenditures								DY7	DY8	DY9	DY10	DY11	
Adult and Children ABD and LTC								\$13,933,313.3 \$29,319,114.3					\$35,207,480.51
Total								\$43,252,427.6					\$50,257,100.01
Adult and Child A	cuity MEG Techn	ical Corre	ction 3	24 2022				DY7	DY8	DY9	DY10	DY11	
Expenditures													
Adult and Children								\$26,381,558.1	0 \$28,045,163	84 \$29,816,237.6	6 \$31,701,837.5	\$33,709,490.22	
HCAIP Addition													
Expenditures Pre 2 Adult and Children	:022										DY10 \$ 1,443,681,054.63	DY11 \$ 1,535,090,467.40	
ABD and LTC											\$ 2,836,275,352	\$ 2,969,164,189.79	
PMPM													
Adult and Children ABD and LTC											\$ 402.31		
10.7% increase											\$ 2 863.79	\$ 2 981.20	
Adult and Children ABD and LTC											\$ 436.51 \$ 3,107.21		
											\$ 3,107.21	\$ 3,234.60	
New Expend tures Adult and Children											\$ 1,566,393,944.27	\$ 1,665,573,157.12	
ABD and LTC											\$ 3,077,358,757.09		
HCAIP Total Additi	on												
Adult and Children ABD and LTC											\$ 122,712,889.64 \$ 241,083,404.93	\$ 252,378,956.13	\$ 252,378,956.13
Total 1/2 Year Implemen	ntation Adult and C	hildren									\$ 363,796,294.58 \$ 61,356,444.82		
1/2 Year Implemen	ntation ABD and LT										\$ 120,541,702.47		
1/2 Year Implemer Overall Total	itation										\$ 181,898,147.29 \$ 564,759,793.15		

DEMONSTRATION WITH WAIVER (WW) BUDGET PROJECTION: COVERAGE COSTS FOR POPULATIONS

						jected		jected	Pro	ojected	Pro	jected	Proj	jected	
					DE	MONSTRATION	I YE	ARS (DY)							TOTAL WW
ELIGIBILITY			DEMO TREND	Benefit		D)// (O)//O)		DVG (0)(00)		DV(0 (0)(04)		DV4 (0V00)	_	->/= (O)(O)	
GROUP		DY0 (CY18)	RATE	Changes		DY1 (CY19)		DY2 (CY20)		DY3 (CY21)		DY4 (CY22)	L	OY5 (CY23)	
Medicaid Pop 1	ABD/SD Dual		[
Pop Type:	Medicaid														
Eligible Member					T										
Months		183,302				184,819		186,348		187,890		189,444		191,012	
PMPM Cost		\$ 263.68	2.0%	2.3%	\$	275.18	\$	280.80	\$		\$	292.38	\$	298.35	
Total Expenditure		\$ 48,333,120			\$	50,858,437	\$	52,326,508	\$	53,836,059	\$	55,389,740	\$	56,988,367	\$ 269,399,112
Medicaid Pop 2	ABD/SD Non D	N1													
Pop Type:	Medicaid	Juai I													
Eligible Member					T										
Months		350,396				353,727		357,090		360,486		363,913		367,373	
PMPM Cost		\$ 1,265.11	2.5%	2.3%	\$	1,326.50	\$	1,359.95	\$	1,394.25	\$	1,429.41	\$	1,465.46	
Total Expenditure		\$ 443,288,886			\$	469,219,062	\$	485,625,152	\$	502,607,219	\$	520,181,285	\$	538,371,069	\$ 2,516,003,786
Medicaid Pop 3	Adults														
Pop Type:	Medicaid														
Eligible Member															
Months		599,801			1.	602,140		604,487		606,843		609,209		611,584	
PMPM Cost		\$ 574.53	2.2%	2.3%		600.40	\$	613.49	\$		\$	640.52	\$	654.48	
Total Expenditure		\$ 344,603,829			\$	361,524,578	\$	370,846,674	\$	380,405,874	\$	390,210,640	\$	400,269,546	\$ 1,903,257,313
Medicaid Pop 4	Children		1												
Pop Type:	Medicaid														
Eligible Member															
Months		2,661,539				2,737,645		2,815,927		2,896,447		2,979,269		3,064,460	
PMPM Cost		\$ 260.10	2.5%	2.3%		272.61		279.37			\$	293.40	\$	300.68	
Total Expenditure		\$ 692,266,369			\$	746,309,365	\$	786,685,424	\$	829,252,732	\$	874,117,671	\$	921,421,961	\$ 4,157,787,154
Medicaid Pop 5	DD Waiver		1												
Pop Type:	Medicaid														
Eligible Member					T										
Months		107,700				107,729		107,758		107,787		107,815		107,844	
PMPM Cost		\$ 5,023.62	1.1%	2.3%	\$		\$	5,247.96	\$	5,303.91	\$	5,360.46	\$	5,417.61	
Total Expenditure		\$ 541,043,874			\$	559,392,778	\$	565,508,043	\$	571,690,136	\$	577,940,189	\$	584,258,255	\$ 2,858,789,401
Medicaid Pop 6	LTC														
Pop Type:	LTC Medicaid														
Eligible Member					Т										
Months		242,658				242,767		242,876		242,985		243,093		243,202	
PMPM Cost		\$ 4,282.42	0.7%	2.3%		,	\$	4,441.50	\$	4,472.69	\$	4,504.10	\$	4,535.73	
Total Expenditure		##############			\$	1,070,731,779	\$	1,078,733,185	\$	1,086,795,001	\$	1,094,917,302	\$ 1	,103,100,164	\$ 5,434,277,431
Medicaid Pop 7	MN Dual														
Pop Type:	Medicaid														
Eligible Member					1	45.55		45.65-		45.05		4====		4.5.7	
Months		15,521	4 504	0.534	_	15,574	~	15,627	_	15,681	.	15,735	•	15,789	
PMPM Cost Total Expenditure		\$ 809.51 \$ 12.564.243	1.5%	2.3%	\$ \$	840.59	\$	853.46	\$ \$	866.53	\$ \$	879.80	\$ \$	893.27	\$ 67.964.283
Total Experiulture		\$ 12,564,243			Ф	13,091,392	Ф	13,337,434	Ф	13,588,146	Ф	13,843,569	Ф	14,103,742	\$ 67,964,283

Medicaid Pop 8 Pop Type:	MN Non Dual Medicaid									
Eligible Member										
Months		15,087			15,424	15,769	16,122	16,483	16,852	
PMPM Cost		\$ 2,224.12	2.9%	2.3%	\$ 2,340.26	\$ 2,407.72	\$ 2,477.13	\$ 2,548.54	\$ 2,622.01	
Total Expenditure		\$ 33,554,978			\$ 36,096,978	\$ 37,968,261	\$ 39,936,639	\$ 42,007,048	\$ 44,184,815	\$ 200,193,742
Medicaid Pop 9	Waiver									
Pop Type:	Medicaid									
Eligible Member										
Months		Impact of WW C	hange		53,964	53,945	53,927	53,909	53,890	
Wieliule										
PMPM Cost		\$ 3,078.86	1.5%	2.3%	\$ 3,196.39	\$ 3,244.64	\$ 3,293.61	\$ 3,343.32	\$ 3,393.78	

NOTES

For a per capita budget neutrality model, the trend for member mon hs is the same in the with-waiver projections as in the without-waiver projections.

DY1 through DY4 represent actual expenditures. Expenditures for DY5 is projected based on emerging expenditures for that year.

Capitation Rate Update is used in conjunction with he CY17 PMPM, and the result is the average negotiated rate for CY18.

[&]quot;Benefit Changes" represents a one-time adjustment to reflect preliminary estimated increase in care coordination services and increase in privilege fee.

_		1			Inches a trop	LVEADO (DV)				TOTAL WW
ELIGIBILITY			DEMO TREND	Benefit	DEMONSTRATION	YEARS (DY)				TOTAL WW
GROUP		DY0 (CY18)	RATE	Changes	DY1 (CY19)	DY2 (CY20)	DY3 (CY21)	DY4 (CY22)	DY5 (CY23)	
			•		•					•
Medicaid Pop A	Adults and Chi	ldron								
Pop Type:	Medicaid									
Eligible Member										
Months					3,339,784	3,420,414	3,503,290	3,588,479	3,676,045	
PMPM Cost			2.03%		\$ 331.71					
Total Expenditure					\$ 1,107,833,943	\$ 1,157,532,098	\$ 1,209,658,607	\$ 1,264,328,311	\$ 1,321,691,507	\$ 6,061,044,466
Medicaid Pop B	ABD and LTC									
Pop Type:	Medicaid									
Eligible Member										
Months					974,004	979,414	984,877	990,393		
PMPM Cost Total Expenditure			1.00%		\$ 2,435.18					¢ 40 004 000 054
Total Experiulture					\$ 2,371,878,995	\$ 2,408,531,568	\$ 2,446,067,684	\$ 2,484,513,239	\$ 2,523,898,764	\$ 12,234,890,251
Final WW PMPM										
Medicaid Pop A	Adults and Chi	ldren								
Pop Type:	Medicaid									
Eligible Member Months					2 220 704	2 420 444	2 502 200	2 500 470	2.070.045	
PMPM Cost			2.03%		3,339,784 \$ 339.47	3,420,414 \$ 346.34	3,503,290 \$ 353.38	3,588,479 \$ 377.68		
Total Expenditure			2.0370			\$ 1,184,628,963				\$ 6,394,754,956
					, , , , , , , , , , , , , , , , , , , ,	. , : ,====	, , , , , , , , , , , , , , , , , , , ,	, ,,,,,,,,,,,,,,,,,,,,,,,,,,,,,,,,,,,,,	, , , ,	,,,,
Medicaid Pop B	ABD and LTC									
Pop Type:										
Eligible Member					074 004	070 444	004.077	000 202	005.000	
Months			l l		974,004	979,414	984,877	990,393	995,963	

[&]quot;Demo Trend" is the trend rate that projects DY7 to DY11, starting from DY6.

PMPM Cost Total Expenditure			1.00%	\$ \$ 2,37	2,435.18 1,878,995		2,459.16 2,408,531,568		2,483.63 ,446,067,684		2,630.32 2,605,054,941	. ,	\$ 12,607,810,910
Adult and Child Acu	uity MEG Techr	nical Correction 3	3-24-2022	5)/-		D) (6		D) (0		D) (10		DV44	
Expenditures				DY 7		DY 8	3	DY 9	9	DY 10		DY 11	
Adult and Children				\$2	25,931,699		\$27,096,865		\$28,316,817		\$29,594,198	\$30,931,776	
HCAIP Addition										DY 10		DY 11	
Expenditures										טו זע		וו זע	
Adult and Children ABD and LTC											\$61,356,445 \$120,541,702	. , ,	

Without-Waiver Total Expenditures											_	TOTAL
THE OUT TOTAL EXPONENTIAL		DY1 (CY19)		DY2 (CY20)		DY3 (CY21)		DY4 (CY22)		DY5 (CY23)		TOTAL
Medicaid Populations		211(2110)		2.2(2.20)		2.0(2.2.)		211(3122)		2.0 (0.20)		
Adults and Children	\$	1,201,424,314	\$	1,277,181,696	\$	1,357,825,860	\$	1,505,037,499	\$	1,665,573,157	\$	7,007,042,527
ABD and LTC	\$	2,472,578,644	\$	2,588,254,423	\$	2,709,396,994	\$	2,956,817,055	\$	3,221,543,146	\$	13,948,590,262
SUD WOW Total Expenditure	\$	119,271	\$	126,402	\$	133,957	\$	141,965	•	150,451		672,046
Voluntary Support Pilot Non-SSDI	\$	-	\$	-	\$	3,623,115	\$	7,428,982	ф	7,616,345	ф	18,668,442
UPL Diversion	\$	78,943,940	\$	78,943,940	\$	78,943,940	\$	78,943,940	\$	78,943,940	\$	394,719,702
				~ ~ ~								0.000.000.000
TOTAL	\$	3,753,066,169	\$	3,944,506,461	\$	4,149,923,867	\$	4,548,369,442	\$	4,973,827,039	\$	21,369,692,978
With-Waiver Total Expenditures	\neg											
												TOTAL
Medicaid Populations		DY1 (CY19)		DY2 (CY20)		DY3 (CY21)		DY4 (CY22)		DY5 (CY23)		
Adults and Children	\$	1,133,765,642	4	1,184,628,963	\$	1,237,975,424	\$	1,355,278,953	\$	1,483,105,973	Φ.	6,394,754,956
ABD and LTC		2.371.878.995		2,408,531,568		2,446,067,684	\$	2,605,054,941	\$	2,776,277,720	\$	12,607,810,910
7.25 4.14 2.15	1	2,011,010,000	•	2,100,001,000	*	2,110,001,001	*	2,000,001,011	Ψ	2,110,211,120	ľ	12,001,010,010
SUD WW Total Expenditure	\$	119,271	\$	126,402	\$	133,957	\$	141,965	\$	150,451	\$	672,046
HIPF	\$	65,876,282	\$	67,193,808	\$	68,537,684	\$	69,908,437	\$	71,306,606	\$	342,822,817
UO DI - UO ND		44 000 000	•	44 000 000	•	44 000 000	Φ.	44 000 000	Φ.	44 000 000		205 000 000
UC Pool : HCAIP UC Pool : BCCH/LPH	\$	41,000,000	\$ \$	41,000,000	\$	41,000,000 9,856,550	\$	41,000,000 9,856,550	\$	41,000,000	\$	205,000,000
DSRIP & APM	\$	9,856,550 30,000,000	\$	9,856,550 30,000,000	Φ	9,636,330	Ф	9,830,330	Ф	9,856,550	\$	49,282,750 60,000,000
BONII & AI III	Ψ	30,000,000	Ψ	30,000,000							Ψ	00,000,000
Voluntary Support Pilot Non-SSDI	\$	-	\$	-	\$	3,623,115	\$	7,428,982	\$	7,616,345	\$	18,668,442
Voluntary Support Pilot SSDI	\$	-	\$	-	\$	362,311	\$	742,898	\$	761,634	\$	1,866,844
TOTAL	\$	3,652,496,741	\$	3,741,337,291	\$	3,807,556,726	\$	4,089,412,728	\$	4,390,075,279	\$	19,680,878,764
VARIANCE BY MEG	_	DV4 (0)(40)		DV0 (0)(00)		DV9 (0\04)		DV4 (0)(00)		DVE (OVOS)		TOTAL
Medicaid Populations Adults and Children	\$	DY1 (CY19) 67,658,672	Φ	DY2 (CY20)	ф	DY3 (CY21)	æ	DY4 (CY22) 149,758,546	æ	DY5 (CY23) 182,467,185	œ.	TOTAL 612,287,571
ABD and LTC	\$	100,699,648	φ \$	92,552,732 179,722,855	φ \$	119,850,436 263,329,310		351,762,113		445,265,426	\$	1,340,779,352
VARIANCE TOTAL	\$	168,358,321	\$	272,275,587	\$	383,179,746	\$	501,520,659		627,732,610		1,953,066,924
UDI Discosion	1 ^	70.040.040	•	70.040.040	Δ.	70.040.040	•	70.040.040	•	70.040.040	^	004.740.700
UPL Diversion	\$	78,943,940	\$	78,943,940	\$	78,943,940	\$	78,943,940	\$	78,943,940	\$	394,719,702
HIPF	\$	(65,876,282)	\$	(67,193,808)	\$	(68,537,684)	\$	(69,908,437)	\$	(71,306,606)	\$	(342,822,817)
EXPENDITURE AUTHORITIES	\$	(80,856,550)	•	(80,856,550)	-	(51,218,861)		(51,599,448)		(51,618,184)		(316,149,594)
											_	

	OY1 (CY19)	DY2 (CY20)	DY3 (CY21)	DY4 (CY22)	DY5 (CY23)	TOTAL
SAVINGS	\$ 100,569,429	\$ 203,169,170	\$ 342,367,141	\$ 458,956,714	\$ 583,751,760	\$ 1,688,814,214

Hypothetical Budget Neutrality Test 1

Without-Waiver Total Expenditures	D	Y1 (CY19)	DY2 (CY20)	DY3 (CY21)	DY4 (CY22)	DY5 (CY23)	TOTAL
SUD WOW Total Expenditures	\$	119,271	\$ 126,402	\$ 133,957	\$ 141,965	\$ 150,451	\$ 672,046
TOTAL	\$	119,271	\$ 126,402	\$ 133,957	\$ 141,965	\$ 150,451	\$ 672,046

With-Waiver Total Expenditures						
SUD WW Total Expenditures	\$ DY1 (CY19) 119,271	\$ DY2 (CY20) 126,402	DY3 (CY21) 133,957	\$ DY4 (CY22) 141,965	\$ DY5 (CY23) 150,451	\$ TOTAL 672,046
TOTAL	\$ 119,271	\$ 126,402	\$ 133,957	\$ 141,965	\$ 150,451	\$ 672,046
VARIANCE	\$ -	\$ -	\$ -	\$ -	\$ -	\$ -

Hypothetical Budget Neutrality Test 2

Without-Waiver Total Expenditures	DY1 (CY19)		DY2 (CY20)	ı	DY3 (CY21)	DY4 (CY22)	DY5 (CY23)	TOTAL
Voluntary Support Pilot	\$ -	\$	-	\$	3,623,115 \$	7,428,982 \$	7,616,345	\$ 18,668,442
TOTAL	\$ -	- \$	-	\$	3,623,115 \$	7,428,982 \$	7,616,345	\$ 18,668,442

With-Waiver Total Expenditures	1						
							TOTAL
Voluntary Support Pilot	\$	OY1 (CY19) -	\$ DY2 (CY20)	\$ DY3 (CY21) 3,623,115	\$ DY4 (CY22) 7,428,982	\$ DY5 (CY23) 7,616,345	\$ 18,668,442
TOTAL	\$	-	\$ -	\$ 3,623,115	\$ 7,428,982	\$ 7,616,345	\$ 18,668,442
VARIANCE	\$	-	\$ -	\$ -	\$ -	\$ -	\$ -

Kansas 1115 UPL Diversionary Spending: Technical Correction Amount

MEG	[OY6 (CY18)	DY6 (CY18)	DY6 (CY18)	
IVIEG		PMPM	MMs	Expenditures	
ABD/SD Dual	\$	3.93	180,759	\$	710,383
ABD/SD Non Dual	\$	71.38	354,815	\$	25,326,695
Adults	\$	33.23	601,623	\$	19,991,932
Children	\$	8.83	2,578,851	\$	22,771,254
DD Waiver	\$	6.26	109,268	\$	684,018
LTC	\$	24.64	241,385	\$	5,947,726
MN Dual	\$	7.16	15,554	\$	111,367
MN Non Dual	\$	146.94	11,420	\$	1,678,055
Waiver	\$	31.80	54,167	\$	1,722,511
Total	Ś	19.03	4.147.842	Ś	78.943.940

DY7-DY11 Annual Amount	\$ 78,943,940
DY7-DY11 Total	\$ 394,719,702

Privilege Fee Difference: Technical Correction Amount

	Privilege Fee
CY17	3.31%
CY18	5.77%
DY0 Effective (SFY18)	4.58%
CY18	5.77%
Difference	1.2%

WOW Expenditures*

Year	Adults and Children	ABD and LTC	Total
DY7	\$1,161,109,443	\$2,443,259,529	\$3,604,368,972
DY8	\$1,234,324,636	\$2,557,563,659	\$3,791,888,296
DY9	\$1,312,262,473	\$2,677,269,757	\$3,989,532,230
DY10	\$1,395,236,380	\$2,802,643,629	\$4,197,880,009
DY11	\$1,483,578,041	\$2,933,956,709	\$4,417,534,750
Total	\$6,586,510,973	\$13,414,693,284	\$20,001,204,257

Impact

Year	Adults and Children	ABD and LTC	Total
DY7	\$13,933,313	\$29,319,114	\$43,252,428
DY8	\$14,811,896	\$30,690,764	\$45,502,660
DY9	\$15,747,150	\$32,127,237	\$47,874,387
DY10	\$16,742,837	\$33,631,724	\$50,374,560
DY11	\$17,802,936	\$35,207,481	\$53,010,417
Total	\$79,038,132	\$160,976,319	\$240,014,451

New WOW Expenditures

Year	Adults and Children	ABD and LTC	Total
DY7	\$1,175,042,756	\$2,472,578,644	\$3,647,621,400
DY8	\$1,249,136,532	\$2,588,254,423	\$3,837,390,955
DY9	\$1,328,009,623	\$2,709,396,994	\$4,037,406,617
DY10	\$1,411,979,217	\$2,836,275,352	\$4,248,254,569
DY11	\$2,895,557,258	\$2,969,164,190	\$5,864,721,448
Total	\$8,059,725,386	\$13,575,669,603	\$21,635,394,989

		CY1	18
MEG	Rate Cell	Proj. MMs	Redetermination PMPM Impact
Adult & Children	BCC	3,170	\$0.00
Adult & Children	Children in Long Term Care (LTC)	2,112	\$0.00
Adult & Children	Deliveries	11,218	\$0.00
Adult & Children	FC/AS M/F <1	4,469	\$0.00
Adult & Children	FC/AS M/F 1+	196,950	\$0.00
Adult & Children	PLE PW < 30	64,083	\$0.00
Adult & Children	PLE PW 30+	18,002	\$0.00
Adult & Children	TAF + PLE < 1	205,008	\$0.00
Adult & Children	TAF + PLE 1 - 21	2,253,000	\$12.86
Adult & Children	TAF 22+	514,546	\$44.68
Adult & Children	M-CHIP	153,066	\$0.00
Ad	dult & Children Total	3,414,407	\$15.22

Impact of shift from SFY18 to CY18					
CY18 Rates	\$15.22				
Adjustment	50%				
1115 Base Impact	\$7.61				

PMPM Adjustment

	Base PMPM	Trend Rate	DY 7	DY8	DY 9	DY 10	DY11
WOW PMPM							
Adustment	\$7.61	3.80%	\$7.90	\$8.20	\$8.51	\$8.83	\$9.17
WW PMPM							
Adjustment	\$7.61	2.03%	\$7.76	\$7.92	\$8.08	\$8.25	\$8.41

Original WOW

	Trend Rate	DY 7	DY8	DY 9	DY 10	DY11	Total Expenditures
Eligible							
Member							
Months		3,339,784	3,420,414	3,503,290	3,588,479	3,676,045	
PMPM	3.80%	\$347.66	\$360.87	\$374.58	\$388.81	\$403.58	
Total							
Expenditures		\$1,161,109,443	\$1,234,324,636	\$1,312,262,473	\$1,395,236,380	\$1,483,578,041	\$6,586,510,973

New WOW

	Trend Rate	DY 7	DY8	DY 9	DY 10	DY11	Total Expenditures
Eligible							
Member							
Months		3,339,784	3,420,414	3,503,290	3,588,479	3,676,045	
PMPM	3.80%	\$355.56	\$369.07	\$383.09	\$397.64	\$412.75	
Total							
Expenditures		\$1,187,491,001	\$1,262,369,800	\$1,342,078,711	\$1,426,938,218	\$1,517,287,531	\$6,736,165,261

Impact of WOW Change

DY 7	DY8	DY 9	DY 10	DY11	Total Expenditures
26,381,558	28,045,164	29,816,238	31,701,838	33,709,490	\$149,654,287.38

Original WW

	Trend Rate	DY 7	DY8	DY 9	DY 10	DY11	Total Expenditures	
Eligible								
Member								
Months		3,339,784	3,420,414	3,503,290	3,588,479	3,676,045		
PMPM	2.03%	\$331.71	\$338.42	\$345.29	\$352.33	\$359.54		
Total								
Expenditures		\$1,107,833,943	\$1,157,532,098	\$1,209,658,607	\$1,264,328,311	\$1,321,691,507	\$6,061,044,466	

New WW

	Trend Rate	DY 7	DY8	DY 9	DY 10	DY11	Total Expenditures
Eligible							
Member							
Months		3,339,784	3,420,414	3,503,290	3,588,479	3,676,045	
PMPM	2.03%	\$339.47	\$346.34	\$353.38	\$360.58	\$367.96	
Total							
Expenditures		\$1,133,765,642.15	\$1,184,628,963.37	\$1,237,975,424.00	\$1,293,922,508.65	\$1,352,623,282.80	\$6,202,915,821

Impact of WW Change

impact of titl ondinge					
DY 7	DY8	DY 9	DY 10	DY11	Total Expenditures
25.931.699	27.096.865	28.316.817	29.594.198	30.931.776	\$141.871.355

Panel 1: Historic DSH Claims for the Last Five Fiscal Years:

RECENT PAST FEDERAL FISCAL YEARS					
	2013	2014	2015	2016	2017
State DSH Allotment (Federal share)	\$ 43,299,536.37	\$ 43,991,906.91	\$ 44,695,777.94	\$ 44,829,864.90	\$ 44,012,998.73
State DSH Claim Amount (Federal share)	\$ 43,299,536.37	\$ 43,991,906.91	\$ 44,695,777.94	\$ 44,829,864.90	\$ 44,012,998.73
DSH Allotment Left Unspent (Federal share)	\$ -	\$ -	\$ -	\$ -	\$ -

Panel 2: Projected Without Waiver DSH Expenditures for FFYs That Overlap the Demonstration Period

Tailor 2. 1 Tojocica William Warter Borr Exponential co To The Coronap and Bornerica autom Toriou												
FEDERAL FISCAL YEARS THAT OVERLAP DEMONSTRATION YEARS												
	FFY 00 (2019)	FFY 01 (2020)	FFY 02 (2021)	FFY 03 (2022)	FFY 04 (2023)	FFY 05 (2024)						
State DSH Allotment (Federal share)	\$ 35,164,473.60	\$ 33,097,908.00	\$ 31,031,342.40	\$ 28,964,776.80	\$ 26,898,211.20	\$ 24,831,645.60						
State DSH Claim Amount (Federal share)	\$ 35,164,473.60	\$ 33,097,908.00	\$ 31,031,342.40	\$ 28,964,776.80	\$ 26,898,211.20	\$ 24,831,645.60						
DSH Allotment Projected to be Unused (Federal share)	\$ -	\$ -	\$ -	\$ -	\$ -	\$ -						

Panel 3: Projected With Waiver DSH Expenditures for FFYs That Overlap the Demonstration Period

FEDERAL FISCAL YEARS THAT OVERLAP DEMONSTRATIO	N VEARS					
PEDERAL FIGURE FEARO THAT OVEREAL DEMONSTRATIO	FFY 00 (20)	FFY 01 (20)	FFY 02 (20)	FFY 03 (20)	FFY 04 (20)	FFY 05 (20)
State DSH Allotment (Federal share)	\$ 35,164,473.60	\$ 33,097,908.00	\$ 31,031,342.40	\$ 28,964,776.80	\$ 26,898,211.20	\$ 24,831,645.60
State DSH Claim Amount (Federal share)	\$ 35,164,473.60	\$ 33,097,908.00	\$ 31,031,342.40	\$ 28,964,776.80	\$ 26,898,211.20	\$ 24,831,645.60
Maximum DSH Allotment Available for Diversion (Federal share)						
Total DSH Alltoment Diverted (Federal share)	\$ -	\$ -	\$ -	\$ -	\$ -	\$ -
DSH Allotment Available for DSH Diversion Less Amount						
Diverted (Federal share, must be non-negative)	\$ -	\$ -	\$ -	\$ -	\$ -	\$ -
DSH Allotment Projected to be Unused (Federal share, must be						
non-negative)	\$ -	\$ -	\$ -	\$ -	\$ -	\$ -

Panel 4: Projected DSH Diversion Allocated to DYs

DEMONSTRATION YEARS	DY 01		DY 02	DY 03	DY 04	DY 05
DSH Diversion to Leading FFY (total computable) FMAP for Leading FFY	0.561	6	0.5616	0.5616	0.5616	0.5616
	0.001	<u> </u>	0.0010	0.0010	0.5015	0.0010
DSH Diversion to Trailing FFY (total computable) FMAP for Trailing FFY	0.561	6	0.5616	0.5616	0.5616	0.5616
Total Demo Spending From Diverted DSH (total computable)	\$ -	\$	-	\$ -	\$ -	\$ -

Population Status Drop-Down Medicaid Hypothetical Expansion

Voluntary Work Support Pilot (CY19)

cos	Membership	Hours per Month		Unit Cost	РМРМ		Total Cost	
Supported Employment	5,250	4	\$	45.50	\$ 202.26	\$	1,061,874	
Prevocational Supports	5,250	10	\$	40.44	\$ 409.77	\$	2,151,297	
Independent Living Skills Training	5,250	5	\$	30.00	\$ 144.96	\$	761,045	
Personal Assistance Services	5,250	46	\$	13.25	\$ 614.80	\$	3,227,700	
Assistive Technology	5,250				\$ 4.09	\$	21,496	
Peer Support	5,250	2	\$	41.59	\$ 83.18	\$	436,699	
Transportation (included in Personal Assistance Services)		-	\$	-	\$ -	\$	-	
	5,250				\$ 1,459.07	\$	7,660,111	

PMPM Trend 2.52%

	DY7 (CY19)		DY8 (CY20)	ı	DY9 (CY21)	D	Y10 (CY22)	C	OY11 (CY23)
PMPM	\$ 1,459.07	\$	1,495.87	\$	1,533.59	\$	1,572.27	\$	1,611.92
lembership	5,250		5,250		5,250		5,250		5,250
otal Cost	\$ 7,660,111	\$	7,853,302	\$	8,051,366	\$	8,254,425	\$	8,462,605
nplementation Adjustment (7/1/21)	\$ -	\$	-	\$	4,025,683	\$	8,254,425	\$	8,462,605
Ol Population Estimate	10%	Bas	sed on discuss	ion	with State				
SDI (Expenditures Section)	\$ -	\$	-	\$	402,568	\$	825,442	\$	846,261
n-SSDI (Hypothetical Section)	\$ -	\$	_	\$	3,623,115	\$	7,428,982	\$	7,616,345

Notes:

Hours per month for each service are based on discussions with State staff.

Unit cost for each service based on discussions with State staff and current fee schedule.

Membership is reflective of 500 members as the target population size for the pilot program.

Population includes SMI, and SSI members that are on either the PD or I/DD waiting list.

PMPM Trend based on ABD/SD Non Dual WW trend.

Implementation Date is now 7/1/21, and the projection has been adjusted accordingly. Expenditures have been split based on SSDI vs. Non-SSDI per CMS request.

s as m e s) on-Cuta de novarga a dua mana s na haneg avour y tean da usand w h Cuta	S Y M sto it Base Da a	Compa ison and Checks	P in EXTANDA in	Check
C C C C C C C C C C	WE V D V D V D V D V V	Max	20 10 10 10 10 10 10 10	100 100
Marie Mari	Manager Mana	March Marc	10 10 10 10 10 10 10 10	Man Special on 1992 1992 1993 1993 1993 1993 1993 1993
6.3 C.4 C.4 C.5		Company Comp	1	The Triple Trip
C 1 C 1 C 1 C 1 C 1 C 1 C 1 C 1 C 1 C 1	MART	March	Note 1	March
	Act of the color Act of the	Martin M	No. No.	### (Fig. 10) (F
C C C C C C C C C C	March Marc	Table 1		

	DY Projected	DY Projected
MEG	Trend Rate 1	Trend Rate 2
ABD/SD Dual	5.91%	0.83%
ABD/SD Non Dual	1.04%	0.95%
Adults	-8.08%	0.39%
Children	5.29%	2.86%
DD Waiver	-1.52%	0.03%
LTC	-0.02%	0.04%
MN Dual	6.69%	0.34%
MN Non Dual	50.30%	2.24%
Waiver	1.35%	-0.03%
· · · · · · · · · · · · · · · · · · ·	0.400/	1 000/

							DY	DY	DY	DY	DY
	Actual	Actual	Actual	Actual	Actual	Projected	Projected	Projected	Projected	Projected	Projected
MEG	SFY2014	SFY2015	SFY2016	SFY2017	SFY2018	DY0 (CY18)	DY1 (CY19)	DY2 (CY20)	DY3 (CY21)	DY4 (CY22)	DY5 (CY23)
ABD/SD Dual	222,580	217,825	196,307	185,000	178,118	183,302	184,819	186,348	187,890	189,444	191,012
ABD/SD Non Dua	350,781	349,163	338,278	343,014	348,582	350,396	353,727	357,090	360,486	363,913	367,373
Adults	447,000	526,176	575,444	649,545	625,613	599,801	602,140	604,487	606,843	609,209	611,584
Children	2,621,742	2,744,592	2,730,356	2,755,371	2,593,840	2,661,539	2,737,645	2,815,927	2,896,447	2,979,269	3,064,460
DD Waiver	104,085	104,797	105,500	107,251	108,526	107,700	107,729	107,758	107,787	107,815	107,844
LTC	260,349	254,148	248,852	246,926	242,679	242,658	242,767	242,876	242,985	243,093	243,202
MN Dual	16,663	16,712	15,558	16,053	15,026	15,521	15,574	15,627	15,681	15,735	15,789
MN Non Dual	13,717	13,605	13,876	14,849	12,306	15,087	15,424	15,769	16,122	16,483	16,852
Waiver	50,267	46,525	48,743	54,179	53,621	53,982	53,964	53,945	53,927	53,909	53,890
	4,087,184	4,273,543	4,272,914	4,372,188	4,178,311	4,229,986	4,313,788	4,399,828	4,488,167	4,578,872	4,672,007

Historic Pool Expenditures

Name	SFY08 ¹	SFY09 ²	SFY10	SFY11	SFY12
UC Pool : HCAIP	\$ 24,151,085	\$ 24,151,114	\$ 24,151,114	\$ 24,151,114	\$ 23,723,342
UC Pool : BCCH	\$ -	\$ 2,575,155	\$ 4,440,694	\$ 5,491,365	\$ 8,880,873
UC Pool : LPH	\$ 8,373,120	\$ 24,079,321	\$ 28,836,150	\$ 27,557,989	\$ 28,900,000
DSRIP	\$ -	\$ -	\$ -	\$ -	\$ -

¹ LPH Outpatient based on paid dates 2/28/2008 - 7/1/2008.

² LPH Outpatient based on paid dates 7/1/2008 - 12/31/2009.

						Pools - WW									
Name	SFY12	CY13		CY14	CY15	CY16	CY17	D	OY0 (CY18)	OY1 (CY19)	D	Y2 (CY20)	DY3 (CY21)	DY4 (CY22)	OY5 (CY23)
UC Pool : HCAIP	\$ 23,723,342	\$ 41,000,000 \$;	41,000,000	\$ 41,000,000 \$	41,000,000	\$ 41,000,000	\$	41,000,000	\$ 41,000,000	\$	41,000,000	\$ 41,000,000	\$ 41,000,000	\$ 41,000,000
UC Pool : BCCH/LPH	\$ 37,780,873	\$ 39,840,887 \$;	39,830,955	\$ 29,543,300 \$	34,099,871	\$ 12,357,066	\$	9,856,550	\$ 9,856,550	\$	9,856,550	\$ 9,856,550	\$ 9,856,550	\$ 9,856,550
DSRIP & APM	\$ -	\$ - \$;	-	\$ 3,020,859 \$	- :	\$ 10,162,500	\$	30,000,000	\$ 30,000,000	\$	30,000,000	\$ 30,000,000	\$ 30,000,000	\$ 30,000,000

Voluntary Work Support Pilot (CY19)

cos	Membership	Hours per Month	Unit Cost		РМРМ	Total Cost		
Supported Employment	5,250	4	\$ 45.50	\$	202.26	\$	1,061,874	
Prevocational Supports	5,250	10	\$ 40.44	\$	409.77	\$	2,151,297	
Independent Living Skills Training	5,250	5	\$ 30.00	\$	144.96	\$	761,045	
Personal Assistance Services	5,250	46	\$ 13.25	\$	614.80	\$	3,227,700	
Assistive Technology	5,250			\$	4.09	\$	21,496	
Peer Support	5,250	2	\$ 41.59	\$	83.18	\$	436,699	
Transportation (included in Personal Assistance Services)		-	\$ -	\$	-	\$	-	
	5,250			\$	1,459.07	\$	7,660,111	

PMPM Trend 2.52%

	D	Y7 (CY19)	OY8 (CY20)	ı	DY9 (CY21)	C	Y10 (CY22)	D	Y11 (CY23)
PMPM	\$	1,459.07	\$ 1,495.87	\$	1,533.59	\$	1,572.27	\$	1,611.92
Membership		5,250	5,250		5,250		5,250		5,250
Total Cost	\$	7,660,111	\$ 7,853,302	\$	8,051,366	\$	8,254,425	\$	8,462,605

Notes:

Hours per month for each service are based on discussions with State staff.

Unit cost for each service based on discussions with State staff and current fee schedule.

Membership is reflective of 500 members as the target population size for the pilot program.

Population includes SMI, and SSI members that are on either the PD or I/DD waiting list.

PMPM Trend based on ABD/SD Non Dual WW trend.

ATTACHMENT C HCAIP Hospitals

Hospital Name	City	County				
Blue Valley Hospital Inc.	Overland Park	Johnson				
Bob Wilson Memorial Hospital	Ulysses	Grant				
Children's Mercy Hospital	Overland Park	Johnson				
Coffeyville Regional Medical	Coffeyville	Montgomery				
Doctors Hospital	Leawood	Johnson				
Geary Community Hospital	Junction City	Geary				
Hays Medical Center	Hays	Ellis				
Hutchinson Regional Medical	Hutchinson	Reno				
Kansas City Orthopedic	Leawood	Johnson				
Kansas Heart Hospital	Wichita	Sedgwick				
Kansas Medical Center	Andover	Butler				
Kansas Rehabilitation Hospital	Topeka	Shawnee				
Kansas Spine Hospital	Wichita	Sedgwick				
Kansas Surgery & Recovery	Wichita	Sedgwick				
Labette County Medical Center	Parsons	Labette				
Lawrence Memorial Hospital	Lawrence	Douglas				
Manhattan Surgical Hospital	Manhattan	Riley				
McPherson Memorial Hospital	McPherson	McPherson				
Meadowbrook Hospital	Gardner	Johnson				
Menorah Medical Center	Overland Park	Johnson				
Mercy Health Center - Fort	Fort Scott	Bourbon				
Mercy Hospital - Moundridge	Moundridge	McPherson				
Miami County Medical Center	Paola	Miami				
Mid-America Rehabilitation	Overland Park	Johnson				
Morton County Health System	Elkhart	Morton				
Newton Medical Center	Newton	Harvey				
Olathe Medical Center	Olathe	Johnson				
Overland Park Regional	Overland Park	Johnson				
Prairie View Hospital	Newton	Harvey				
Pratt Regional Medical Center	Pratt	Pratt				
Premier Surgical Institute	Galena	Cherokee				
Newton Medical Center	Newton	Harvey				
Olathe Medical Center	Olathe	Johnson				
Overland Park Regional	Overland Park	Johnson				
Medical Center	Overland I alk	JOHNSON				
Premier Surgical Institute	Galena	Cherokee				
Pratt Regional Medical Center	Pratt	Pratt				
Hutchinson Regional Medical	Hutchinson	Reno				
Center		110110				
Providence Medical Center	Kansas City	Wyandotte				
Ransom Memorial Hospital	Ottawa	Franklin				

Saint Catherine Hospital	Garden City	Finney				
Saint Francis Health Center	Topeka	Shawnee				
Saint John Hospital	Leavenworth	Leavenworth				
Saint Luke's South Hospital	Overland Park	Johnson				
Salina Regional Health Center	Salina	Saline				
Salina Surgical Hospital	Salina	Saline				
Select Specialty Hospital Kansas City	Overland Park	Johnson				
Select Specialty Hospital Topeka	Topeka	Shawnee				
Select Specialty Hospital Wichita	Wichita	Sedgwick				
Shawnee Mission Medical Center	Overland Park	Johnson				
South Central Kansas RMC	Arkansas City	Cowley				
Southwest Medical Center	Liberal	Seward				
Promise Hospital of Overland Park	Overland Park	Johnson				
Stormont-Vail Regional Health Center	Topeka	Shawnee				
Summit Surgical, LLC	Hutchinson	Reno				
Sumner Regional Medical Center	Wellington	Sumner				
Susan B. Allen Memorial Hospital	El Dorado	Butler				
Via Christi Hospital St. Teresa	Wichita	Sedgwick				
Via Christi Regional Medical Center	Wichita	Sedgwick				
Via Christi Rehabilitation Center	Wichita	Sedgwick				
Wesley Medical Center	Wichita	Sedgwick				
Wesley Rehabilitation Hospital	Wichita	Sedgwick				
Western Plains Medical	Dodge City	Ford				
Hospital Name	City	County				
Complex						

ATTACHMENT D LPTH/BCCH Hospitals

Hospital Name	City	County					
Large Public Teaching Hospital							
The University of Kansas Hospital	Kansas City, KS	Wyandotte					
Border City Children's Hospital							
Children's Mercy Hospital	Kansas City, MO	Jackson					

ATTACHMENT E UC Payment Application Template

[PLACEHOLDER: Following CMS review and approval, the UC Payment Application Template (see STC 53) will be placed in this attachment]

ATTACHMENTS F and G DSRIP Planning Protocol

Section 1. Preface

Section XI of the Kansas KanCare Section 1115 Demonstration authorizes a Delivery System Reform Incentive Payment (DSRIP) pool available in DY 3 (CY 2015) through DY 8 (CY 2020) for the continuation of a program of activity that supports hospitals' efforts to enhance access to health care, the quality of care, and the health of the patients and families they serve.

This protocol serves as both Attachments F and G to the STCs and supplements the general DSRIP requirements specified in the STCs. Specifically, this protocol describes the specific delivery system improvement activities that are eligible for DSRIP funding (Attachment F, DSRIP planning protocol as described in STC 69 (e)) and also describes the State and CMS review process for DSRIP project plans, incentive payment methodologies, and reporting requirements for DSRIP payments (Attachment G, program funding and mechanics protocol, as described in STC 69 (f)).

This protocol is supplemented by five appendices, which will assist hospitals in developing and implementing their projects and will be used in the state's review of the approvability and the valuation of DSRIP projects.

Appendix A is a *Project Toolkit* that describes the core components of each DSRIP strategy listed on the DSRIP strategy menu below. This supplement describes how DSRIP strategies are distinct from each other and the state's rationale for selecting each strategy (i.e. the evidence base for the strategy and its relation to community needs for the Medicaid and uninsured population). The core components and other elements of the strategy description will be used as part of the DSRIP plan checklist (described below).

Appendix B is a *Metric Specification Guide* that provides additional information on the metrics described in the metrics list below. Specifically, this appendix specifies the data source for each measure (specifically whether the measure is collected by the state or providers), the reference for the data steward for each metric (i.e. National Quality Forum reference number, etc), and the high performance level for each pay-for-performance metric. The high performance level for each metric will be used to establish outcome targets for all pay-for-performance measures, as described further below.

Appendix C is the *DSRIP Application Template* which participating hospitals will use to submit their DSRIP plans in accordance with the requirements described in section 5 below. Appendix D is the *DSRIP Semi-annual Reporting Template* which participating hospitals will use to reporting on progress achieving their DSRIP metrics in order to receive DSRIP payments, pursuant to the requirements in sections 6 and 7 below.

Appendix E is a Summary of the *Public Engagement Process* which led to the development of the project focus areas for DSRIP.

a. Background

The DSRIP pool program will be implemented in Kansas as part of a major delivery system

overhaul that converted nearly all Kansas Medicaid and CHIP populations and services into a risk-based capitated managed care program. That program is known as KanCare and represents one of the largest reform efforts for the Kansas Medicaid and CHIP programs in recent years.

The goals of the KanCare program are to improve overall health outcomes while slowing the rate of cost growth over time. This will be accomplished by providing the right care, in the right amount, in the right setting, at the right time. The selected KanCare managed care plans focus on ensuring that consumers receive the preventive services and screenings they need and ongoing help with managing chronic conditions. The DSRIP program will work alongside the KanCare health plans and the State to further promote delivery system reform with the end goals of improved outcomes and decreasing costs.

The Kansas DSRIP pool will have only two participants—the members of the Large Public Teaching Hospital (LPTH) and Border City Children's Hospital (BCCH) pool (The University of Kansas (KU) Hospital and Children's Mercy Hospital). Both of these participants, termed "participating hospitals" in this document, are unique in their ability to impact the systemic delivery of care across Kansas.

b. DSRIP and Healthy Kansans 2020- Public Health and System Reform Collaboration

Due to the statewide emphasis of the DSRIP program, Kansas considered the three-part aim of the Section 1115 waiver, the goals of DSRIP and how to best align these initiatives with the efforts already in process throughout Kansas to improve health and the health care delivery system. The Healthy Kansans 2020 (HK2020) initiative emerged as an important effort already underway in Kansas.

The Healthy Kansans Steering Committee began meeting in August of 2012. The Steering Committee is comprised of the leaders of more than 35 organizations across the state, and was gathered together to discuss the health issues facing Kansans. The Steering Committee used the Healthy People 2020 objectives as a springboard for discussion, but the primary focus was ensuring that the unique issues facing Kansas in the coming years were addressed. The Steering Committee represents a broad array of stakeholders in Kansas, and includes membership from health care providers, consumer groups, state and local government entities, and other groups.

The result of the Steering Committee's efforts was a document identifying the cross-cutting themes and priority strategies, which has been further developed as part of the state's ongoing public engagement process. More detail regarding this document is provided in Appendix E.

c. DSRIP Goals and Focus Areas

The three cross-cutting themes developed by the HK 2020 Steering Committee also serve as the
overall goals of the DSRIP program, and embody the results that Kansas will attempt to achieve
through DSRIP:Access to services

	Healthy living, and
П	Healthy communities

The DSRIP program aims to advance the goals of access to services and healthy living by specifically focusing on incentivizing projects that increase access to integrated delivery systems and projects that expand successful models for prevention and management of chronic and complex diseases. The specific objectives for each of these focus area were developed and revised based on the stakeholder input received and are summarized below.

- I. Access to integrated delivery systems
 - a. Increase access to services, including primary care and preventive services
 - b. Increase the effective and efficient use of population health management through health information technology (HIT)
 - c. Increase integration of the health care delivery system, including medical, behavioral health, and social services.
- II. Prevention and management of chronic and complex diseases
 - a. Improve health literacy, including nutrition education and tobacco use prevention and control
 - b. Expand health and wellness programs and develop incentives for participation in these programs
 - c. Expand chronic and complex care management models

Participating hospitals continuting DSRIP projects are expected to advance the goal of healthy communities by assuming responsibility for the overall health needs of the Medicaid beneficiaries and low income uninsured people in their communities, not simply responding to the patients that arrive at the doors of a hospital. Participating hospitals are required to engage community partners in the development and implementation of their DSRIP projects, and the state will work with providers to ensure that the pay for performance metrics that are used to measure improvement on DSRIP projects adequately reflects the project's target population, rather than the patients enrolled in a particular intervention.

Section 2. DSRIP Projects and Project Metrics

This section presents a menu of projects and metrics from which participating hospitals may select when designing their individual hospital DSRIP plans. Within each project, participating hospitals must select infrastructure, process, and quality and outcomes milestones and related metrics, as well as population-focused improvements to report. Reported metrics and population-focused improvements must support the goals of the projects selected and align with the standardized target setting approach outlined below.

a. Projects

Participating DSRIP hospitals have designed and implemented at least 2 DSRIP projects, selected from the list below.

Each project was developed according to the specifications in the project toolkit (Appendix A) based on the community needs assessment of the baseline data for the target population selected by the hospital.

1. Focus area 1: Access to integrated delivery systems

- Project 1.a: Expansion of Patient Centered Medical Homes and Neighborhood
- **2.** Focus area 2: Prevention and management of chronic and complex diseases
 - Project 2.a: Self Management and Care (SMAC)/Resiliency
 - Project 2.b: HeartSafe Community
 - Project 2.c: Improving Coordinated Care for Medically Complex Patients
 - Project 2.d: Statewide Expansion of Sepsis Early-Warning and Escalation Process

b. Metrics

In order to measure progress towards achieving the goals of DSRIP, each project must include metrics in all four of the following milestone categories. (A metric is a measure of the extent to which a participating hospital achieves a milestone; a milestone is a particular target related to the implementation and outcomes of the DSRIP project).

Participating hospitals will select and report on metrics associated with their projects from the metric specification guide in Appendix B. All metrics must be reported in accordance with the specifications described in the metric specification guide.

The metrics below are designated as pay for reporting (P4R) or pay for performance (P4P).

- 1. Infrastructure milestones (Category 1): Metrics associated with these milestones lay the foundation for delivery system transformation through investments in technology, tools, and human resources that will strengthen the ability of providers to serve populations and continuously improve services. Because of the differing starting points for each provider, hospitals will select and the state will approve unique category 1 milestones for each project and provider. In addition, as part of the ongoing monitoring of DSRIP projects (as described in section 6 below), the state or CMS may add category 1 metrics to a project prospectively in order to address implementation concerns with "at risk" projects.
 - i. Project specific metrics selected by hospitals and approved by the state for each project, as specified in Appendix A (P4P)
 - ii. Additional project-specific metrics, established prospectively by the state or CMS for "at risk" projects (P4P)
- 2. Process milestones (Category 2): Metrics associated with these milestones focus on process changes and improvements. All providers must include a measure of the quantifiable patient impact of each project on the Medicaid and low-income uninsured population. In addition, as part of the ongoing monitoring of DSRIP projects (as described in section 6 below), the state or CMS may add category 2 metrics to a project prospectively in order to address implementation concerns with "at risk" projects.
 - i. Number of Medicaid/ CHIP beneficiaries served by the project (P4P)
 - ii. Project specific metrics selected by hospitals and approved by the state for each project, as specified in Appendix A (P4P)

- iii. Additional project-specific metrics, established by the state or CMS for a particular project, especially "at risk" projects (P4P)
- 3. Quality and outcomes milestones (Category 3): Metrics associated with these milestones address the impact of the project on quality metrics and beneficiary outcomes. The Category 3 metrics for each project correspond to the project selected (as further described in Appendix A) and must be reported according to all metric specifications described in Appendix B). Since improving beneficiary outcomes is the primary goal of DSRIP, hospitals are not allowed to select Category 3 metrics (and their corresponding projects) if their baseline data indicates that the provider is within 15 percentile points from the high performance level on a particular metric (as described further in 2.c below).

All DSRIP providers must select at least three Category 3 metrics per project from the list in Attachment B. The Category 3 metrics must meet the following standards:

- i. The metrics must be outcome measures, i.e. measures that assess the results of care experienced by patients, including patients' clinical events, patients' recovery and health status, patients' experiences in the health system, and efficiency/cost.
- ii. The metrics must align with existing state data quality infrastructure in order to ensure that all beneficiaries who are attributed to the hospital can be included in the calculation of the measure
- iii. The metrics must be reported to specifications by the relevant national measure steward, such as the National Quality Forum.
- **4.** Population focused improvement milestones (Category 4): Metrics associated with these milestones evaluate the broader impact of the selected projects through Performance Indicators across several categories. As further described in appendix B, all hospitals must include the two state priority areas: (1) emergency department (ED) visits and (2) readmissions within 30 days of hospital discharge. In addition, hospitals will choose two additional Category 4 metrics from the CMS adult and/or child core set to ensure that the quality of care is maintained in areas that are not a direct focus of the provider's DSRIP projects.

c. Metric Targets

All participating hospitals must have a target for all pay-for-performance metrics, which will be used to determine whether or not the associated milestone was achieved (and whether the participating hospital is eligible for DSRIP payments, based on the mechanism described in section 6 below).

To assist participating hospitals in setting targets, the state will specify a high performance level for all category 3 pay-for-performance metrics in Appendix B. Performance targets should be based on the higher of top decile of performance for state or national data, or an alternative method approved by CMS.

Yearly improvement targets for project metrics will be established using the methodology of reducing the gap to the goal by 10%. For example if the baseline data for a measure is 52 percent and the goal is 90 percent, the gap to the goal is 38. The target for the project's first year of performance would be 3.8 percent increase in the result (target 55.8 percent). Each subsequent year would continue to be set with a target using the most recent year's data. This will account for smaller gains in subsequent years as performance improves toward the goal or measurement ceiling.

d. Metric attribution method

As further described in the metric specification guide (Appendix B), metrics associated with quality and outcome milestones (Category 3) and population focused improvement milestones (Category 4) will measure improvement for the Medicaid and CHIP populations served by the participating hospital and its community partners (as specified in the DSRIP project plan, described in section 3 below). Category 3 metrics will be reported based on the DSRIP project network (DSRIP hospital and identified project participants [e.g., community partners: other hospitals, outpatient providers, nursing facilities]) used for the associated DSRIP project. Category 4 metrics will be reported using all permutations of project networks for all associated DSRIP projects, but pay-for-performance payments for Category 4 will only be based on performance of beneficiaries attributed to the DSRIP hospital directly.

The state will prospectively determine the attribution of Medicaid/CHIP beneficiaries to Category 3 and 4 metrics as follows:

The DSRIP hospital must propose a target population including a specific geography and population for each of their selected DSRIP projects. The target population will be beneficiaries assigned to the hospital and identified project participants (IPPs). Assignment may occur through an enrollment or formal provider assignment process, or through patterns of service usage. Attributed populations may be identified based on exclusion/inclusion criteria for a particular measure (e.g., specific diagnoses). If there is overlap in DSRIP projects among the DSRIP hospitals, a beneficiary will only be attributed to one DSRIP project network, based on the methodology described below. Using the proposed geography and proposed population as appropriate, for each DSRIP project plan, KDHE will prospectively identify the Medicaid beneficiaries that will be attributed to that DSRIP project network at the beginning of the measurement year. This will provide an initial prospective attribution at the start of the measurement year to determine the populations to be included. For annual measurement purposes in determining the denominator, patient attribution will be defined as of the last day of the measurement year. Depending on the measurement, this will allow for adjustments at the end of the measurement year to remove beneficiaries that were not enrolled in Medicaid per the specific measure specification for continuous enrollment criteria. It will also allow for the addition of new Medicaid beneficiaries attributed to the DSRIP Project during the year, and any other adjustments necessary to assure a proper measurement denominator.

Attribution will be completed using the following hierarchy to determine assignment to one DSRIP hospital and associated identified provider participants:

1. Beneficiaries who do not receive qualifying services from the DSRIP hospital or project

associated community partners will be excluded from the attribution.

- 2. When there is only one DSRIP hospital that has selected an identified project, the entire matched Medicaid beneficiary population will be the assigned population. A match will occur in the following situations:
 - The beneficiary is assigned through an enrollment process to an IPP (e.g., assigned to a Primary Care Provider [PCP] or Health Home [HH]; resident of a nursing facility[NF])
 - The beneficiary has claims indicating receipt of qualifying services from the DSRIP hospital or IPP.
- 3. When there is more than one DSRIP hospital that has selected an identified project, the following method of assignment will occur:
 - i. Matching Goal the goal is to make the best assignment to the DSRIP hospital based on the beneficiary's current utilization patterns and assigned providers. If the project specifically targets IPPs that have a responsibility for beneficiaries due to assignment through an enrollment process (PCPs, HHs, and NFs), the provider with the current assignment will be matched regardless of past utilization of services. Otherwise, the DSRIP hospital and its IPPs that have provided a higher proportion of qualifying services for the beneficiary will be assigned the beneficiary.
 - ii. Service Groupings To meet this goal, the methodology will aggregate beneficiary service volume across four different groups of services (depending upon the identified project) and assign attribution using a defined hierarchy such as:
 - o 1st priority assigned providers (PCPs, HHs, NFs)
 - o 2nd priority other outpatient providers (specialists, behavioral health)
 - o 3rd priority emergency department (ED);
 - o 4th priority inpatient hospitalization.
 - iii. Attribution Method Once the identified project's network of providers (DSRIP hospital and associated IPPs) is finalized, the network will be loaded into the attribution system for beneficiaries to be assigned based on the above matching methods and service groupings. Depending on the specific project's hierarchical prioritization, the first step may be to try to assign a beneficiary to a DSRIP provider network based on enrollment/assignment to any of the project's IPPs. If no beneficiary assignments with the IPPs exist, the algorithm would move on to tally the number of services received by the beneficiary from IPPs that are other outpatient providers (specialists, behavioral health). The beneficiary would be assigned to the provider network with the most IPP services provided. If no outpatient provider visits, the algorithm would proceed to look for ED visits at

- EDs within the project network. If no ED visits, the algorithm would look for hospitalizations at hospitals within the project network.
- iv. Finalizing Match and Ties For beneficiaries that have an equal amount of services based on the highest applicable service priority, the algorithm will tally total services for the beneficiary among all service priorities for each DSRIP project network. The network that has provided the most services to the beneficiary will be assigned the beneficiary.

Section 3. Hospital DSRIP Plan Requirements

Each participating hospital submitted an individual hospital DSRIP plan that identifies the projects, population-focused objectives, and specific metrics adopted from Section 3 and 4 of this planning protocol. DSRIP plans must meet all requirements pursuant to STC 69 (g). Hospital DSRIP plans must be submitted in the structured format described in Attachment C and must include the following sections:

a. Executive Summary

The Executive Summary shall provide a summary of the hospital DSRIP plan, a summary of the hospital's vision of delivery system reform, and a table of the projects included in the plan, including project titles, brief descriptions of the projects, and goals.

b. Background Section

The background section shall include, at a minimum, a summary of the hospital's community context, a description of the hospital's patient population, a description of the health system, a description of challenges facing the hospital, and the goals and objectives of its DSRIP plan. The background section also shall include a brief description of any initiatives in which the hospital is participating that are funded by the U.S. Department of Health and Human Services and are directly related to any of the hospital's DSRIP projects.

Specifically, the background section will include the following components:

1) **Provider Demographics** including:

- a) Name, Address, Senior level person responsible for the DSRIP project and to whom all correspondence should be addressed
- b) The name of community partners participating in each project Definition of service area and the name of the community partners participating in the project that will be used for the purpose of attributing members for calculating metrics, according to the method described in 2.d above.

2) Identification of Need for Project:

The participating hospital will need to provide objective data-driven evidence that this is a relevant goal for the participating hospital and its service area. The participating hospital must demonstrate that all relevant Category 3 metrics for the projects selected align with community needs and that these areas have room for improvement by

submitting baseline data on its Category 3 metrics at the time of application. If the participating hospital's baseline performance on the majority of any chosen Category 3 metric set is within 10 percentage points or 1.5 standard deviations to the high performance goal (whichever is greater), the project would not be approved.

Participating hospitals should also include brief rationale for project choice and summary (including citations) of existing evidence showing that project can lead to improvement on goals of project. Logic models such as driver diagrams may be helpful to demonstrate how the elements of the project all contribute to the central goals.

3) Public Input

The DSRIP plan should include documentation of collaboration with local departments of public health, public stakeholders and consumers. In addition, the participating hospital will need to document how there will be ongoing engagement with the community stakeholders, including active participation in any regional health planning activities currently underway in their community. Participating hospitals will need to include workers and their representatives in the planning and implementation of their overall project. Participating hospitals will (in collaboration with the state) maintain a website including contact information, overview of public comment opportunities, results of public processes, application materials, and required reporting.

c. Project Descriptions

Pursuant to STC 69 (g) (ii), each hospital shall include a narrative for each project that describes the following elements of the project:

1) Goals

This section should provide a description of the goal(s) of the project, which describes the specific challenges of the hospital system and the major delivery system solution identified to address those challenges by implementing the particular project. Analytics should be included to support these conclusions specific to the hospital.

2) Expected Results

The expected results section should provide a description of the target goal over the demonstration approval period, metrics associated with the project and the significance of that goal to the hospital system and its patients.

3) Rationale

The hospital DSRIP plan must include a narrative on the hospital's rationale for selecting the project, milestones, and metrics based on relevance to the hospital system's population and circumstances, community need, and hospital system priority and starting point with baseline data.

4) Relationship to Other Projects

The plan must also include a narrative describing how this project supports, reinforces, enables and is related to but does not duplicate other projects and interventions within the hospital system.

The participating hospital will submit a description of any initiatives that the provider is participating in that are funded by the U.S. Department of Health and Human Services and any other relevant delivery system reform initiative currently in place. The participating hospital will, by signature, attest that the submitted DSRIP project is not a duplication of a project from these other funded projects and does not duplicate the deliverables required by the former project (s). It should be noted if this project is built on one of these other projects or represents an enhancement of such a project that may be permissible, but it must be clearly identified as such in the DSRIP project plan.

5) Rapid cycle evaluation

The plan must include an approach to rapid cycle evaluation that informs the system of progress in a timely fashion, and how that information will be consumed by the system to drive transformation and who will be accountable for results, including the organizational structure and process to oversee and manage this process. The plan must also indicate how it will tie into the state's requirement to report to CMS on a rapid cycle basis.

- 6) **Budget**: Participating Hospitals must provide a detailed budget for all 3 years of their DSRIP project.
- 7) **Governance:** The plan must include a detailed description of how the participating hospital and its community partners will be governed and how they will evolve into a highly effective Integrated Delivery System. A clear corporate structure will be necessary and all providers that participate in the project will need to commit to the project for the life of the waiver.
- 8) **Data sharing and confidentiality**: Metrics will be collected in a uniform and valid fashion across the participating hospital and its community partners. As a result, the plan must include provisions for appropriate data sharing arrangements that permit this and appropriately address all HIPPA privacy provisions. **Expectation of Sustainability:** Participating hospitals are asked to explain how the outcomes of this project will be sustained at the end of DSRIP and how gains can be continued after the conclusion of the project period.

d. Project Milestones and Performance Indicators Table

For each project, participating hospitals submitted milestones from Categories 1-4 for each demonstration year. The milestones and required performance indicators must be adopted in accordance with STC 69 (c) and (d).

e. Funding Estimates

The DSRIP project valuation will be described in the DSRIP plan and will be calculated by the state according to the methodology described in section 4 below.

Section 4. Project Valuation

a. Valuation for each project

The state will calculate a valuation for each DSRIP project according to the following method:

Step 1: Base Valuation

Each hospital's projects will be assigned a base, three-year valuation proportionate to the total amount of DSRIP funds available to each hospital, per demonstration year. For each DSRIP hospital, the base valuation is 75 percent of the total demonstration year funding. The following table is the sum of all projects in each pool.

Project Base Valuation								
DSRIP Hospital	Base Value Proportion	DY 3	DY 4	DY 5	DY 6	DY 7	DY 8	Total
LPTH Pool		5,625,000	11,250,000	16,875,000	16,875,000	16,875,000	16,875,000	84,375,000
BCCH Pool	75%	1,875,000	3,750,000	5,625,000	5,625,000	5,625,000	5,625,000	28,125,000
	Total	7,500,000	15,000,000	22,500,000	22,500,000	22,500,000	22,500,000	112,500,000

Step 2: Secondary Valuation

Hospitals will be eligible for secondary valuation payments based the number of Medicaid/CHIP beneficiaries served through the project, and the percent of patients primarily served by external community partners.

The secondary valuation will be applied as follows:

- <u>Partner valuation payments</u>: 15 percent secondary payment valuation if at least 20 percent of the patients served through the project are affiliated with external community partners.
- <u>Trailblazer valuation payments:</u> 10 percent secondary payment valuation for including outreach and capacity-building components that disseminate the project's outcomes and methods to rural and underserved areas of Kansas in order to expand access to best practices.

					Secon	dary Project \	/aluation		
DSRIP Hospita	•	' Secondary Proportion	DY 3	DY 4	DY 5	DY 6	DY 7	DY 8	"Partner" Total
LPTH Pool			1,125,000	2,250,000	3,375,000	3,375,000	3,375,000	3,375,000	16,875,000
BCCH Pool	15%		375,000	750,000	1,125,000	1,125,000	1,125,000	1,125,000	5,625,000
	Sub	total	1,500,000	3,000,000	4,500,000	4,500,000	4,500,000	4,500,000	22,500,000

DSRIP Hospital	"Trailblazer" Secondary Value Proportion	DY 3	DY 4	DY 5	DY 6	DY 7	DY 8	"Trailblazer" Total
LPTH Pool	10%	750,000	1,500,000	2,250,000	2,250,000	2,250,000	2,250,000	11,250,000
BCCH Pool		250,000	500,000	750,000	750,000	750,000	750,000	3,750,000
	Subtotal	1,000,000	2,000,000	3,000,000	3,000,000	3,000,000	3,000,000	15,000,000
	Total	2.500.000	5.000.000	7.500.000	7.500.000	7.500.000	7.500.000	37.500.000

Step 3 Calculation of Total Value

The total value for a project will be the sum of the base valuation plus the secondary values.

b. DSRIP Allocation

A total of \$60 million is allocated for the Kansas DSRIP as specified below:

DSRIP Program	Funding Allocation	DY 3	DY 4	DY 5	DY 6	DY 7	DY 8	Total
LPTH (KU Hospital)	75%	7,500,000	15,000,000	22,500,000	22,500,000	22,500,000	22,500,000	112,500,000
BCCH (Children's Mercy Hospital)	25%	2,500,000	5,000,000	7,500,000	7,500,000	7,500,000	7,500,000	37,500,000
		10,000,000	20,000,000	30,000,000	30,000,000	30,000,000	30,000,000	150,000,000

c. Milestone Valuation

Once the overall project	Payment Type	DY 3	DY 4	DY 5	DY 6	DY 7	DY 8
valuation is set,	Fayment Type	2015	2016	2017	2018	2019	2020
Project Category 1							
(Infastrusture	Performance /						
Milestones)	Reporting	45%	25%	10%	10%	10%	10%
Project Category 2	Performance /						
(Process Milestones)	Reporting	30%	25%	20%	20%	20%	20%
Project Category 3	Performance	5%	25%	45%	45%	45%	45%
(Quality and							
Outcome	Reporting	10%	10%	5%	5%	5%	5%
Project Category 4							
(Population Focused	Performance	0%	5%	15%	15%	15%	15%
Improvement							
Milestones)	Reporting	10%	10%	5%	5%	5%	5%

Section 5. Hospital Plan Review Process

a. Overview of Review Responsibilities

Each DSRIP hospital submitted a plan in accordance with the DSRIP Plan guidelines outlined in this protocol and the demonstration's Special Terms and Conditions. Participating hospitals are expected to provide accurate information in their DSRIP plans and respond to the state and CMS' requests for additional information and/or plan revisions in accordance with the timelines specified.

The state is responsible for reviewing all DSRIP plans using a CMS approved checklist and other review process requirements described below. The state's review will be supplemented by a review of the state's External Quality Review Organization (EQRO), which should inform the state whether to approve a DSRIP plan.

CMS will monitor the state's review process sand approve projects in accordance with section (c) below.

b. State Review Process

KDHE members of the DSRIP Project Team will review the Plans, using the following checklist:

- The plan is in the format and contains all required elements outlined in the Kansas DSRIP Planning, Funding and Mechanics Protocols and is consistent with STC 69
- All projects clearly identify Category 1, 2 and 3 milestones as described in STC 69 (c)(i-iii)
- All projects clearly identify the population focused health improvement measures (Category 4) to be reported.
- The description of the project is coherent and comprehensive and includes a logic model clearly representing the relationship between the goals, the interventions and the measures of progress and outcome
- The project selection is grounded in a demonstrated need for improvement at the time that the project is submitted and is sufficiently comprehensive to meaningfully contribute to the CMS three part aim for better care for individuals, better health for the population, lower costs through improvement (i.e. Triple Aim), and while at the same time charting a path towards future sustainability.
- The likelihood for success of this intervention is based on, where available, accurate and robust citations to the evidence base.
- The plan includes an approach to rapid cycle evaluation that informs the system of progress in a timely fashion, and how that information will be consumed by the system to drive transformation and who will be accountable for results, including the organizational structure and process to oversee and manage this process. The plan must also indicate how it will tie into the state's requirement to

- report to CMS on a rapid cycle basis.
- The goals are mapped to a robust and appropriate set of research hypotheses to support the evaluation.
- The amount and distribution of funding is in accordance with STC 69 (g)(iii), STC 70 and Section 8 of this combined protocols document
- The proposed projects are new or significantly enhance existing health care initiatives and do not duplicate other CMS and Department of Health and Human Services (HHS) funded initiatives in which the hospital participates
- The plan and all of the projects proposed are consistent with the overall goals of the DSRIP program

The ultimate decision on State approval will rest with the Secretary of KDHE and State Health Officer.

In in collaboration with its EQRO, KDHE will complete its initial review of each timely submitted Hospital DSRIP Plan and will respond to the hospital in writing with any questions or concerns identified. The hospital must respond in writing to any notification by KDHE of questions or concerns. The hospital's response must be received by KDHE within 3 business days of that notification. The hospital's initial response may consist of a request for additional time to address KDHE's comments; however, the hospital's revised plan must address all of KDHE's comments.

The state's EQRO will make an independent assessment of all DSRIP projects submitted and KDHE will take action on each hospital-specific DSRIP plan, approving each plan that it deems satisfactory according to the criteria outlined above. KDHE will then submit approved plans to CMS for final review and approval by September 30. Any deviations from the external quality review organization's recommendations should be clearly explained to CMS.

c. CMS Review

The State will submitted hospital DSRIP plans to CMS before September 30, 2014 for CMS review.

In addition to approving the review protocol, CMS reviewed the plans to determine whether the protocol was followed, identified any systematic gaps between the protocol and the actual reviews, and will provided such findings to the state to address these gaps in reviews by the independent assessor and by the state. CMS found the reviews were consistent with the review protocol and CMS accepted the state's recommendations for approval with the following possible exceptions which will be applied at CMS's discretion:

- i. The state's decision about approval is not consistent with the EQRO finding
- ii. There is evidence in the plan, or exogenous information made available to CMS that calls into question of funding duplication; and
- iii. There is evidence in the plan, or exogenous information made available to CMS calls into question whether the project is new or significantly expanded or enhanced from a project already underway

CMS will completed its review before December 31, 2014. CMS reserves the right to

conditionally approve plans, and to allow modifications to plans to resolve issues it identifies in its review provided that the modifications are made to the plan and found acceptable by CMS according to the timeline provided by CMS.

Section 6. Reporting Requirements and Ongoing Monitoring

Performance management and assessment of DSRIP will occur throughout its duration and will take several forms. Each area of assessment is interrelated to ensure a continuous cycle of quality improvement and shared learning. The final DSRIP plans will provide the basis for monitoring each project.

- 1. As described in (a) below, participating hospitals will submit semi-annual reports and annual reports to the state using a reporting template developed by the state to document progress on milestones (for DSRIP payments) and to provide timely and actionable feedback on the initiative's progress, in terms of infrastructure changes, implementation activities and outcomes.
- 2. As described in (b) below, a learning collaborative will be implemented to discuss hospital input on project level development of action plans, implementation approaches and project assessment.
- 3. As described in (c) below, in addition to monitoring, an interim and final summative statewide evaluation of DSRIP will be completed by the independent evaluator to examine the effect of DSRIP activities on achieving the State goals. Among other things, the interim evaluation will provide broad learning both within the state and across the nation. Part of this interim evaluation will examine issues overlapping with ongoing provider-level evaluations, and part of this effort will examine questions overlapping with the final evaluation.

a. Semi-annual reports

Two times per year, DSRIP hospitals shall submit reports to the state and CMS. Semi-annual and annual reports must be submitted demonstrating progress on DSRIP projects. These reports will serve as the basis for authorizing incentive payments to each hospital for achievement of DSRIP metrics. Category specific metrics achieved during each reporting period will be measured. The reports shall be submitted using the standardized reporting forms approved by KDHE-DHCF and CMS. The following shall be included in the reports:

- Data on progress made for all Demonstration year metrics
- Narrative description of the project completion progress, lessons learned, challenges faced and other pertinent findings
- Copy or list of all data sources and supporting documentation as identified per metric in the hospital's approved DSRIP plans to demonstrate achievement of each metric for which the hospital is seeking payment

The state must certify that a hospital has met its approved metrics as a condition for the release of associated DSRIP funds to the hospital. A hospital may only receive DSRIP payments following the successful achievement of metrics as reflected in its reports and as approved by the state. If the state determines the hospital did not fully and successfully achieve a metric, payment

to the hospital for that metric will not be issued. DSRIP hospitals will have all supporting documentation available for review by the state, if requested.

The timeline for the hospital reporting process, the state and CMS review process, and the state payment process will be as follows:

			CMS	
		Report Period End Date	Report	
	Report Period		Review Due	Payment Due Date
	Begin Date		Date	
DY 3 Semi - Annual	1/1/2015	6/30/2015	9/30/2015	10/31/2015 *
DY 3 Annual	1/1/2015	12/31/2015	3/30/2016	4/30/2016
DY 4 Semi - Annual	1/1/2016	6/30/2016	9/30/2016	10/31/2016 *
DY 4 Annual	1/1/2016	12/31/2016	3/30/2017	4/30/2017
DY 5 Semi - Annual	1/1/2017	6/30/2017	9/30/2017	10/31/2017 *
DY 5 Annual	1/1/2017	12/31/2017	3/30/2018	4/30/2018
DY 6 Semi - Annual	1/1/2018	6/30/2018	9/30/2018	10/31/2018 *
DY 6 Annual	1/1/2018	12/31/2018	3/30/2019	4/30/2019
DY 7 Semi - Annual	1/1/2019	6/30/2019	9/30/2019	10/31/2019*
DY 7 Annual	1/1/2019	12/31/2019	3/30/2020	4/30/2020
DY 8 Semi - Annual	1/1/2020	6/30/2020	9/30/2020	10/31/2020*
DY 8 Annual	1/1/2020	12/31/2020	3/30/2021	4/30/2021
* Payment crosses state fi	scal vear encumbrance ma	v he required	_	

Note: Because many category 2, 3, and 4 metrics are annual measures, these annual measures will only be available to be reported once a year for purposes of authorizing and determining incentive payments.

b. Rapid Cycle Evaluation

The DSRIP program will support a process of data-driven, rapid cycle improvement that will gather data in real time and make recommendations to the State, CMS and hospitals about how to ensure timely progress in promoting the overall goals of the DSRIP program. As previously noted, these goals are: healthy living; healthy communities; and access to services. Each Hospital DSRIP Plan will address their process for continuous performance improvement in order to improve efficiencies, quality and experience while reducing or eliminating inefficiencies, waste and redundancies. Upon completion and approval of the Hospital Plans, the State and the external evaluator developed the process for rapid cycle evaluation for the DSRIP program overall by submitting a learning collaborative plan to CMS before March 1, 2015.

The Learning Collaborative will be managed by the state and the EQRO designee through both virtual and in-person collaboration that both builds relationships as well as facilitates project analysis and measurement. The Learning Collaborative will be designed to promote and perform the following:

1. Sharing of DSRIP project development including data, challenges, and

- proposed solutions
- 2. Collaborating based on shared ability and experience
- 3. Identifying key project personnel
- 4. Identification of best practices
- 5. Provide updates on DSRIP program and outcomes
- 6. Encourage the principles of continuous quality improvement cycles

An example of a process framework for continuous performance improvement, or rapid cycle improvement, is the "Model for Improvement," developed by the Associates in Process Improvement¹ and used by the Institute for Healthcare Improvement (IHI). This model has two parts:

Three fundamental questions, which can be addressed in any order.
• What are we trying to accomplish?
• How will we know that a change is an improvement?
• What changes can we make that will result in improvement?
The Plan-Do-Study-Act (PDSA) cycle ² tests changes in real work settings, by planning it
trying it, observing the results, and acting on what is learned.
After testing the change, learning from each test, and refining the change through PDSA
cycles, the change would be implemented on a broader scale, or at a minimum the findings
would be disseminated to allow other providers to learn from DSRIP.

The semi-annual and annual hospital report requirements will also include instruction for the hospitals to provide descriptions of rapid cycle evaluations that occurred during the previous six month timeframe and any planned evaluations or changes during the upcoming timeframe. While the hospitals must submit semi-annual and annual reports to the State, more frequent evaluation

will occur by the hospitals, State and the external evaluator. DSRIP meetings will occur, at least on a quarterly basis, with the hospitals, State, and external evaluator. During these meetings, rapid cycle evaluation and improvement will be discussed relevant to the various hospital processes and interim data points. These discussions will facilitate identification of potential issues that could interfere with the success of DSRIP improvement projects and plans, and assure changes are in place to help the hospitals successfully reach the outcome measures/milestones of each plan.

c. Independent Evaluation of DSRIP Program and Projects

The DSRIP evaluation will include review of process and outcome measures related to milestones identified in Categories 1 through 4. Quantitative and qualitative data sources will be used in calculation of the process and outcome measures. The DSRIP evaluation plan (see table below)

²Langley GL, Nolan KM, Nolan TW, Norman CL, Provost LP. *The Improvement Guide: A Practical Approach to Enhancing Organizational Performance* (2nd edition). San Francisco: Jossey-Bass Publishers; 2009

³ The Plan-Do-Study-Act (PDSA) cycle was originally developed by Walter A. Shewhart as the Plan-Do-Check-Act (PDCA) cycle. W. Edwards Deming modified Shewhart's cycle to PDSA, replacing "Check" with "Study." [See Deming WE. *The New Economics for Industry, Government, and Education*. Cambridge, MA: The MIT Press; 2000.]

² The Plan-Do-Study-Act (PDSA) cycle was originally developed by Walter A. Shewhart as the Plan-Do-Check-Act (PDCA) cycle. W. Edwards Deming modified Shewhart's cycle to PDSA, replacing "Check" with "Study." [See Deming WE. *The New Economics for Industry, Government, and Education*. Cambridge, MA: The MIT Press; 2000.]

will be more fully designed once specific DSRIP project documents are further developed. The Kansas Foundation for Medical Care, Inc has been contracted with as the external evaluator, in accordance with STC 69 (e) vi.

At a minimum, the evaluation will address the following questions:

- 1. Were the participating hospitals able to show statistically significant improvements on measures within Categories 1 through 3 related to the goals of the three part aim: better care for individuals (including access to care, quality of care, and health outcomes), better health for the population, and lower cost through improvement?
- 2. Were the participating hospitals able to show improvements on measures within Category 4 related to the goals of the three part aim?
- 3. What is the impact of health care delivery system and access reform measures on the quality of care delivered by participating providers?
- 4. What is the impact of DSRIP on managing short and long term per-capita costs of health care?
- 5. How did the amount paid in incentives compare with the amount of improvement achieved?
- 6. How did the performance of hospitals participating in DSRIP compare with the performance of other hospitals in the state and/or another appropriate comparison group?

Section 7. Disbursement of DSRIP funds

a. General principles

Aggregate incentive payments available over the 6 year demonstration period will be based on the project valuation approved by the state, subject to the limits set forth in section 4.c. above. DSRIP payments for each participating hospital are contingent on:

The hospital	fully meetin	g project	milestones	defined in	n the	approved	hospital-spec	cific
Hospital DSF	RIP Plan; and							

□ KDHE certifying the hospital's achievement of a given milestone, subject to CMS review.

In order to receive incentive funding relating to any metric, the hospital must submit all required reporting, as outlined in the Section 6 of this document, and the result must be certified by the state, and is subject to CMS review.

Hospitals will not receive credit for metrics achieved prior to CMS approval of their Hospital DSRIP Plans.

b. Incentive Payment Formula

Hospitals will receive DSRIP payments based on achievement of reporting milestones for projects. This is Pay for Reporting. Hospitals will receive DSRIP payments based on achievement of performance targets for metrics. This is Pay for Performance.

Within each project, the value for achieving each performance metric or milestone is the same (evenly weighted) and will be calculated as "meeting" or "not meeting" the milestone or metric. The points given for reaching a specified milestone or metric will be calculated an "Achievement Value" and will be calculated as a 0 or 1 value.

If a milestone or metric is met, the hospital will receive an Achievement Value of 1 for in the reporting period. If the hospital does not meet a milestone or metric, it will receive an Achievement Value of 0 for that reporting period. This will be done across every project in every category.

Hospital improvement metric targets will be established annually using baseline data for DY 3 and then annually thereafter for DY 4-8, as described in section 2.c above. The Achievement Value for Pay for Performance metrics will be established by comparing the hospital results for the reporting period with the improvement target for the hospital. If the hospital meets the improvement target for the metric, the hospital will receive an AV of 1.

Achievement Values will then be grouped into either a Pay for Reporting or a Pay for Performance classification for each category. The Pay for Performance and Pay for Reporting Achievement Values in each category will be summed to determine the Total Achievement Value for the category. A Percentage Achievement Value will then be calculated by dividing the Total Achievement Value by the maximum Achievement Value (the total number of metrics) for Pay for Performance and Pay for Reporting in each category. The Percentage Achievement Value will demonstrate the percentage of achieved metrics within the Pay for Reporting and Pay for Performance metrics for each category for that reporting period.

Example: A Participating Hospital has a project in year one with a project level valuation of \$100,000 for year one. If the Participating Hospital achieves two out of five of its metrics/milestones for that project it would receive 40 percent of the \$100,000 or \$40,000. The metrics/milestone value would be assigned Achievement Values and Percentage Achievement Values as follows:

Metric/Milestone		Achievement
	Achievement	Value
Milestone 1	Achieved	1
Milestone 2	Achieved	1
Milestone 3	Not Achieved	0
Milestone 4	Not Achieved	0
Milestone 5	Not Achieved	0
	Total Achievement	
	Value	2
	Percentage	
	Achievement Value	
	2/5	40%

The Percentage Achievement Value will be used to determine the level of the total payment the hospital has earned for that reporting period based upon the performance payment distribution provided under the metric valuation. The level of payment for a hospital within a category will be proportionate to the Percentage Achievement Value allocated to that category.

If either the state or CMS determines that a hospital has failed to meet its approved metric, no incentive payment will be made. A hospital's failure to fully meet a performance metric under its Hospital DSRIP Plan within the time frame specified will result in forfeiture of the entire associated incentive payment. There will be no payment for partial fulfillment of a performance metric (on a metric-by-metric basis).

c. Non-Duplication of Federal Funds

Each DSRIP hospital will be required to provide to the state all of the CMS and HHS funded initiatives in which they participate. Also, each hospital will provide a detailed explanation of how it proposes DSRIP activities are not duplicative of HHS funded activities.

Unique accounting codes will be created within the state accounting system and assigned to DSRIP Pool payments as an additional means to ensure the selected DSRIP project funding does not duplicate existing or future federal funding.

Kansas will claim federal financial participation (FFP) for all DSRIP payments. FFP will only be available for DSRIP payments made in accordance with all pertinent STCs, including Attachment F DSRIP Planning Protocol and Attachment G DSRIP Funding and Mechanics Protocol.

All DSRIP project plans are subject to audits. The state will report DSRIP payments to CMS on the CMS 64.9 waiver form on a quarterly basis, using a specific waiver group set-up exclusively for DSRIP payments.

Pursuant to STC 76, STC 79 and STC's 80 through 84, DSRIP will be a component of the state's quarterly and annual operational reports related to the demonstration. These reports will include:

All DSRIP payments made to hospitals that occurred in the quarter

- ☐ Expenditure projections reflecting the expected pace of future payments for each hospital
- A summarized assessment of each hospital's DSRIP project activities during the given reporting period
- Planning, evaluation activities and interim findings pursuant to the reporting requirements outlined in section XI of the Demonstration's STCs

The LPTH and BCCH shall have available for review, by the state and CMS upon request, all documentation evidencing performance as described under the hospital's plan for DSRIP incentive payments. Failure of the LPTH or BCCH to maintain adequate documentation or inaccurate reporting of data may result in recoupment of DSRIP payments.

Section 8. DSRIP Plan Modifications in Limited Circumstances

No more than once a year, participating hospitals may submit proposed modifications to an approved DSRIP project plan for state and CMS review. These modifications may not decrease the scope of the project unless they also propose to decrease the project's valuation. The state and CMS will follow the same review process described in section 5 above.

Reasons to approve a plan modification request that will be considered are:

New federal or state policies are implemented that impact a DSRIP project and a hospital
seeks to update the affected project to reflect the new environment
New national data definitions for a measure have been implemented that impact a DSRIP
project and a hospital seeks to update the affected project to reflect the new standards
Other acceptable reasons, subject to review and approval by KDHE and CMS, that are
reasonable and support the goals of the DSRIP program

CMS may require that a plan be modified if it becomes evident that the previous targeting or estimation is no longer appropriate or that targets were greatly exceeded or underachieved. This process does not allow modification for failure to comply with the STCs 69 and 70 or the requirements contained in this document.

Page 124 of 330

ATTACHMENT H

Ombudsman Plan

The following report was submitted by the state of Kansas on November 26, 2012, as a part of CMS' KanCare review. This report describes the qualified independent, conflict-free entity which will assist KanCare enrollees in the resolution of problems and conflicts between the MCOs and participants regarding services, coverage, access and rights. The Ombudsman should help participants understand the fair hearing, grievance, and appeal rights and processes at each MCO and proactively assist them through the process if needed. Ombudsman activities are available to all demonstration eligible populations, but specific focus and outreach activities will be directed towards KanCare enrollees utilizing LTSS (institutional, residential and community based). (see STC 36).

[REMAINDER OF THIS PAGE INTENTIONALLY BLANK]

Landon State Office Building 900 SW Jackson Street, Room 900-N Topeka, KS 66612

Sam Brownback,

Phone: 785-296-

Fax: 785-296-4813 www.kdheks.gov/hcf/

Robert Moser, MD, Secretary Governor Kari Bruffett, Director

KanCare Implementation Activity: KanCare Consumer Ombudsman **Date Updated:** Dec. 5, 2012

Purpose:

The ombudsman will help Kansas consumers enrolled in a KanCare plan, with a primary focus on individuals participating in the HCBS waiver program or receiving other long term care services through KanCare.

The ombudsman will assist KanCare consumers with access, service and benefit problems. The ombudsman will provide information about the KanCare grievance and appeal process that is available through the KanCare plans and the State fair hearing process, and assist KanCare consumers seek resolution to complaints or concerns regarding their fair treatment and interaction with their KanCare plan.

The ombudsman will:

- Help consumers to resolve service-related problems when resolution is not available directly through a provider or health plan.
- Help consumers understand and resolve billing issues, or notices of non-coverage.
- Assist consumers learn and navigate the grievance and appeal process at the KanCare plan, and the State fair hearing process, and help them as needed.
- Assist consumers to seek remedies when they feel their rights have been violated.
- Assist consumers understand their KanCare plan and how to interact with the programs benefits.
- Serve as a point of contact and resource for legislative and other inquiries into the provision of LTSS in managed care.

Organization:

The KanCare Ombudsman will be located in the Kansas Department for Aging and Disability Services (KDADS). The Ombudsman will be organizationally

independent from other KDADS commissions which set and direct Medicaid program, and reimbursement policy. The Ombudsman will receive administrative and legal support from the Office of the Secretary division of KDADS.

The Ombudsman will make an annual report to the legislature detailing the activities of the office and other relevant information related to the provision of LTSS in KanCare.

Personnel:

Recruitment of candidates for the Ombudsman position began November 12. Interviews are scheduled for the week of November 26. The Ombudsman will be selected and hired by January 1, 2013.

Program and Training:

Initially, the Ombudsman will be trained on the grievance and appeals process available through the KanCare plans, and the State fair hearing process, as well as the utilization management policies and procedures adopted by the KanCare plans, State Medicaid policy and the State contract governing the KanCare plans.

Additionally, the Ombudsman will receive orientation covering Kansas eligibility processes, KanCare covered benefits, and care coordination.

The Ombudsman will work with consumers and providers in distributing information about the Ombudsman services. Contact information for the Ombudsman will be provided through state processes and contractors such as eligibility offices, KanCare hotline and mailings, Aging and Disability Resource Centers, KanCare member materials, and consumer and provider advocates. In addition to assisting consumers with the items listed in the overview, the Ombudsman will provide information, assistance, and referrals to consumers with issues not covered in the Ombudsman's scope of work.

Supporting Resources:

The Ombudsman will be presented as a source for assistance when a consumer cannot find an acceptable outcome by speaking directly with their KanCare plan, or through the normal processes. While the Ombudsman will be trained on eligibility criteria and covered benefits, the State does not expect the Ombudsman's office to be the first contact for all such questions. The state's enrollment broker, MCO call centers, State eligibility staff, and the ADRC are established resources for member inquiries. Similarly, while the Ombudsman will assist individuals exercise their rights to the grievance and appeals process, the Ombudsman is not expected to file or represent the consumer in the grievance or appeal. The Ombudsman will assist in mediating those cases that cannot be handled by state eligibility case workers, hotline staff, or the ADRC, when assistance is needed in starting a grievance or appeal, and when satisfaction cannot be obtained through the grievance and appeals processes.

There have not been calls for an Ombudsman program for the current managed care population, suggesting the new Ombudsman's efforts will likely be focused on the new populations entering managed care. The following additional resources can be added as needed:

In the event contacts with the Ombudsman office exceed capacity of the full time Ombudsman, up to five administrative positions can be reallocated to assist in providing information and referral services to consumers seeking assistance with issues that may be properly addressed by other entities. These administrative positions may be supported by 40 QM staff with training and knowledge of the waiver systems. Administrative staff and QM support will identify and transfer appropriate cases to the Ombudsman.

Additionally, the Ombudsman will receive legal support through the office of the Secretary. The office of the Secretary includes nine legal staff that can support the Ombudsman with legal research and information.

These resources will be made available to the Ombudsman as need develops and may be deployed within five business days.

Following the implementation and transition to KanCare, the Ombudsman will develop volunteer resources in the state to assist in one-to-one assistance and other cases.

Policy and Advocacy:

As noted, the Ombudsman will advocate for the rights and proper treatment of KanCare consumers through direct involvement and mediation with consumers, State policy divisions, and KanCare plans. Additionally, the Ombudsman will represent the Secretary of KDADS on consumer councils and focus groups convened by the KanCare plans, and provide the Secretary with counsel on suggested policy changes or additions to enhance consumer protections and engagement under KanCare. The Ombudsman will present the Legislature an annual report detailing the activities of the office, summarizing major issues of concern, and present suggested policy changes or additions to enhance consumer protections and engagement under KanCare.

Coordination with Quality Oversight:

KanCare program quality and outcome performance will be monitored through an Interagency Monitoring Team, which includes program managers, contract managers, fiscal staff and other relevant staff/resources from both KDHE and KDADS. Key activities of the KanCare Ombudsman will be included as a critical component of monitoring the performance of MCOs and providers within the KanCare program, as part of the statewide quality improvement strategy and the operating protocols of the Interagency Monitoring Team.

<u>ATTACHMENT I</u> Verification of Beneficiary's MCO Enrollment

Members are encouraged to contact the Kansas Member Services team for help with any questions, including inquiries about their eligibility. Member Services answers member calls live between the hours of 8 AM and 8 PM CST, Monday through Friday. Additionally, providers have the opportunity to contact Provider Services toll-free number 24 hours/7 days a week to access the *Self Service* tool, which provides eligibility information over the phone through an automated system.

Each MCO maintains multiple avenues for members and providers to verify coverage for a member including secure portals available on the MCO's website with 24/7 access, phone lines staffed during regular business hours and automated phone systems. MCO provider and member service staff receive training to access enrollment and eligibility information through use of the Kansas Medcial Assistance Program (KMAP) website. The MCOs are responsible for supplying members and providers with guidance for accessing portals, phone numbers and contact information in member and provider manuals and as requested.

[REMAINDER OF THIS PAGE INTENTIONALLY BLANK]

ATTACHMENT I Verification of Beneficiary's MCO Enrollment

The State's enrollment broker provides multiple options for verification of eligibility and enrollment into a plan through the current Kansas Medical Assistance Program (KMAP) system. KMAP has been the system used by providers over the past decade to access information related to eligibility, managed care enrollment, claims status, and other information. KMAP will provide the following access points for entities to verify a beneficiary's eligibility and KanCare enrollment in absence of a Medicaid or KanCare MCO ID card. Different access points are available to different stakeholders such as MCOs, network/non-network providers or DHCF.

				Prov	iders		Fisca
Access Point	Functionality	Availability	MCO	Network	Non- Network	State	Agent
KMAP Secure Web Site	Entities enrolled with KMAP have access to the Secure Web site. Through the site, a user can verify eligibility by keying a valid combination of the following: • Beneficiary ID and date of birth • Social Security No. and date of birth • Name and date of birth	22 hrs/day 7 days/week	X	X		N/A	N/A
State Secure Web Site	Approved users have access to the KMAP Secure Web Site realm used by enrolled MCOs and provider by accessing a dedicated State Secure Web site. Through the site, a user can verify eligibility by keying a valid combination of the following: • Beneficiary ID and date of birth • Social Security No. and date of birth • Name and date of birth	22 hrs/day 7 days/week	N/A	N/A	N/A	X	X
Automated Voice Response	Entities enrolled with KMAP have access to the Automated Voice Response System by	22 hrs/day 7 days/week	X	X		N/A	N/A

ATTACHMENT I Verification of Beneficiary's MCO Enrollment

System	dialing 1-800-933-6593. Through the phone line, a user can verify eligibility by keying a valid combination of the following: • Beneficiary ID and date of birth • Social Security No. and date of birth						
MMIS	Access to all Medicaid-related information by authorized users. Users would share information verbally with requesting entities.	22 hrs/day 7 days/week		N/A	N/A	X	X
KMAP Customer Service	All entities can reach a KMAP Customer Service agent by calling 1-800-933-6593 (provider) or 1-800-766-9012 (beneficiary).	8 am – 5 pm Monday - Friday	X	X	X	X	N/A
MCO Processes	The MMIS provides each MCO eligibility and enrollment information via the 834 to allow the MCO to share through their own access points.	-	N/A	X	X		

The following chart profiles the information returned by the various access points in response to eligibility or enrollment verification.

Access Point	KMAP	MCO Enrollment		TPL Carrier			Medicare	
Access Form	Eligibility	Plan Name	Phone	Name	Address	Phone	Part A	Part B
KMAP Secure Web Site	Х	X	X	X	Х	X	X	X
State Secure Web Site	Х	X	Χ	X	Х	X	X	X
Automated Voice Response System	Х	х	х	Х	х	х	х	X
MMIS	X	Х	Х	X	Х	Х	Х	Х
KMAP Customer Service	Х	X	Χ	X	Х	X	X	Х
MCO Processes	Х	X	Χ	X	X	X	X	X

ATTACHMENT J UC Pool: HCAIP Uniform Percentages

The table below provides the uniform percentages for the UC Pool (STC 53). Should the state elect to revise the uniform percentages for DY 1 and the inpatient net patient revenue threshold, the state must submit a revised Attachment J by April 30, 2013. The state must submit a revised version of this attachment to CMS by February 28th of DY 2 through 11 for review and approval.

	DY 1	DY 2	DY 3	DY 4	DY 5
Uniform Percentage	18.55%	14.65%	12.67%	11.13%	10.94
Specialty Service Uniform Percentage	3.72%	3.72%	3.72%	3.72%	3.72%
Tri-Level NICU Services Uniform Percentage	10.92%	10.92%	10.92%	10.92%	10.92%
Tri-Specialty Uniform Percentage	11.83%	11.83%	11.83%	11.83%	11.83%
Tri-Specialty Inpatient Net Patient Revenue Threshold		\$300,000,000	\$300,000,000	\$300,000,000	\$300,000,000
Date revised	3/27/2013	3/31/2014	3/31/2015	5/27/2016	5/3/2017

ATTACHMENT K DSRIP Focus Areas



Proposed Focus Areas

Delivery System Reform Incentive Payment Pool

March 29, 2013

Overview of Delivery System Reform Incentive Program (DSRIP) Work in Kansas

Beginning in early 2013, State staff and partners from the two participating DSRIP hospitals (the University of Kansas Hospital and Children's Mercy Hospital) formed a DSRIP project team. The team includes the membership of the Kansas Department of Health and Environment (KDHE)'s Division of Health Care Finance Director Kari Bruffett, Medicaid Director Dr. Susan Mosier, and the Secretary of KDHE, Dr. Robert Moser. Additional project team members include staff from both DHCF and the Division of Health at KDHE. The project team will also utilize input from the State's External Quality Review Organization (EQRO) and actuarial contractors for specific program deliverables. The project team will work to ensure the DSRIP project is implemented on time and according to the requirements of the Special Terms and Conditions (STCs) of Kansas Medicaid's Section 1115 Demonstration Waiver.

The team completed the following initial projects:

- Preparing a timeline of required deliverables for the DSRIP program based on the STCs
- Developing an summary document of the DSRIP program to share with stakeholders and other interested parties
- Brainstorming focus areas and strategies for ensuring meaningful input from a variety of stakeholders.

Development of Draft Focus Areas

Bearing in mind the statewide emphasis of the DSRIP program, the project team considered the three-part aim of the Section 1115 waiver, the goals of DSRIP and how to best align these initiatives with the efforts already in process throughout Kansas. The Healthy Kansans 2020 (HK2020) initiative emerged as an important effort already underway to improve the health and health care delivery system in Kansas.

The Healthy Kansans Steering Committee began meeting in August of 2012. The Steering Committee is comprised of the leaders of more than 35 organizations across the state, and was gathered together to discuss the health issues facing Kansans. The Steering Committee used the Healthy People 2020 objectives as a springboard for discussion, but the primary focus was ensuring that the unique issues facing Kansas in the coming years were addressed. The Steering Committee represents a broad array of stakeholders in Kansas, and includes membership from health care providers, consumer groups, state and local government entities, and other groups. A list of Steering Committee members and their affiliated organizations is provided as Exhibit A to this report.

The result of the Steering Committee's efforts was a document identifying the cross-cutting themes and priority strategies that will be used to drive health improvement initiatives. A copy of this summary document is attached as Exhibit B to this report. Three cross-cutting themes (healthy living, healthy communities and access to services)

were identified by the HK2020 Steering Committee. Eleven priority strategies to drive health improvements in the three cross-cutting areas were selected.

Given the deliberate process, stakeholder engagement, and strategic focus of the HK2020 Steering

Committee's work, the DSRIP project team recognized a great opportunity to capitalize on the wealth of knowledge and experience that went into the development of the priority strategies. After consultation with additional DSRIP hospital stakeholders and partners at CMS, the DSRIP project team decided to use the priority strategies as a basis for the proposed DSRIP focus areas. The goal of this approach was to build upon the intentional, focused work that had already been completed in Kansas, and to provide a future path for meaningful integration of DSRIP projects across Kansas communities and the existing health system infrastructure across the state.

Using the priority strategies as a guide, the DSRIP project team then produced a draft list of focus areas to discuss with stakeholders. The draft focus areas attempted to capture the goals and strategies identified by the HK 2020 process, while translating them into a format that could easily be used for the development of actual DSRIP hospital projects in the future.

Stakeholder Input Process from the Healthy Kansans 2020 Steering Committee

After creating the draft focus areas for stakeholder input, the DSRIP project team worked with staff in KDHE's Division of Health to reconvene the HK2020 Steering Committee. The Steering Committee agreed to meet once more, this time with the DSRIP project team. The purpose of this meeting would be twofold: to provide input on the proposed focus areas, and to provide the Steering Committee with an example of how their priority strategies were already being put into practice in the State. To prepare for this discussion, the Steering Committee received information about the DSRIP program, background information on why their input was important and necessary for the program's success, and the draft version of focus areas produced by the project team.

On March 14, 2013, the DSRIP project team met to discuss and receive input from the Steering Committee on the draft focus areas. The meeting included several presentations designed to help participants understand what the DSRIP program is and how it relates to the HK2020 project. Participants heard information from Ms. Kari Bruffett of DHCF, who provided an overview of DSRIP, the program goals, funding involved, and requirements for participating hospitals and the state Medicaid program. Ms. Bruffett also went over the proposed focus areas for DSRIP and described how the HK2020 priority strategies were used in their development. Then each of the participating hospitals presented on past hospital projects that served as examples of how their organizations could produce meaningful impacts on the service delivery system statewide.

Later in the meeting, Steering Committee members broke out into smaller roundtable discussion groups to consider the following questions:

- Given what you have learned about DSRIP today, what is your reaction to the focus areas selected are they the right ones?
- Does the way we have synthesized HK2020 priorities make sense for DSRIP?
- Are there issues from HK2020 that we should add to the DSRIP focus area list?
- Which of the focus areas is the best fit for DSRIP? Are there clear priorities? Some that do not fit as well?
- What would a quality improvement process, similar to what KU Hospital and Children's Mercy outlined today look like in your organization? Are you currently using HK2020 priorities in your organization's QI processes?
- How has your organization used HK2020 priorities to date in other ways (recognizing that the priorities are fairly "new")?
- What suggestions do you have for KDHE with regard to how to make HK2020 more inclusive and actionable with respect to achieving improved health outcomes (besides DSRIP)?

As evidenced by the discussion questions, the DSRIP project team and KDHE Division of Health staff members not only intended for the Steering Committee to assist in refining the focus areas, but also to consider how the priority strategies for HK2020 could find other practical applications throughout participants' organizations. DSRIP was an example of how the HK2020 process could provide the basis for actual system reform projects that will impact the health of Kansans.

Summary of Input

The roundtable discussions produced helpful insights and information for the DSRIP project team that was integrated into the proposed focus areas. Some input will also be helpful as the DSRIP project moves forward into the development of protocols and specific hospital DSRIP projects.

The list below summarizes the key areas of input provided by stakeholders. Overall, stakeholder participants expressed excitement over the DSRIP program, and the opportunity to work with the participating hospitals.

- Overall, participants expressed that the alignment and translation of KH2020 strategies into focus areas was appropriate.
- Participants generally expressed satisfaction with the focus areas, noting that they would allow for numerous projects and strategies for healthimprovement.
- The proposed focus areas were sufficiently broad to allow for innovation by the hospitals to create projects that will produce true reform.
- The focus areas should support the involvement of a variety of community partners, including community health providers, schools, local farmers' markets and other organizations.

- Disparate populations should not be lost in focus areas or DSRIP projects. Although they are not an explicit area of focus, the needs of these populations should be considered in any and all DSRIP projects.
- The focus areas should allow for projects that improve supports for the social and emotional development of children and families.
- Participants emphasized that the focus areas should allow the hospitals to work in their areas of expertise, and involve community partners for their expertise as well.
- Participants would like to see proposed DSRIP projects work toward eliminating silos in the care delivery system.
- Participants expressed their support for DSRIP projects that truly produce statewide impacts.
- The focus areas should allow for the inclusion of oral health and dental programs.
- Environmental factors (such as clean air and water programs) should be included in focus areas and projects as needed.
- The focus areas should produce projects that help make healthy choices for individuals easier and focus on prevention.

KDHE also sought and received volunteers from among the Steering Committee to advise the DSRIP project team through focused input on the DSRIP planning and funding and mechanics protocols, as well as specific hospital DSRIP plans.

Proposed Focus Areas

The list below comprises Kansas' proposed DSRIP focus areas. The focus areas have been revised according to the stakeholder input received.

- Increase access to services, including primary care and preventive services
- Increase the effective and efficient use of population health management through health information technology (HIT)
- Increase integration of the health care delivery system, including medical, behavioral health, and social services.
- Promote physical activity through encouraging and marketing the benefits of physical activity and expanding access and opportunities for physical activity
- Improve health literacy, including nutrition education and tobacco use prevention and control
- Expand health and wellness programs and develop incentives for participation in these programs
- Expand chronic and complex care management models
- Promote healthy communities, including access to clean air and water and healthy food and lifestyle choices

The DSRIP project team respectfully submits the above proposed focus areas and looks forward to future collaboration with the DSRIP hospitals, CMS partners, and other stakeholders for the DSRIP program.

EXHIBIT A: Healthy Kansans 2020 Steering Committee Members

Sector			
Aging	KS Dept on Aging & Disability Services	Shawn Sullivan	
Academia	KU Preventive Medicine-KC	Dr. Ed Ellerbeck	
Children & Families	KS Dept for Children & Family Services	Phyllis Gilmore	
	KU Cancer Center	Dr. Gary Doolittle	
	KS Hospital Association	Leonard Hernandez	
	KS Hospital Association	Tom Bell	
CIT III II	KS Medical Society	Dr. Mark Synovec	
Clinical Health	KS Medical Society	Jerry Slaughter	
	KS Dental Association	Dr. Hal Hale	
	KS Dental Association	Dr. Kevin Robertson	
	KS Academy of Family Physicians	Dr. Chris Cupp	
	Dept. of Commerce	Pat George	
Commerce	Public Square Communities	Terry Woodbury	
G i o T ii	Dept. of Corrections	Ray Roberts	
Crime & Justice	Juvenile Justice Authority	Terri Williams	
Disability	KS Commission on Disability Concerns	Martha Gabehart	
·	KS Hispanic and Latino American Affairs Commission	Adrienne Foster	
Disparate Populations	KS Native American Affairs Office	Chris Howell	
	KS African American Affairs Commission	Dr. Mildred Edwards	
E1 4	KS Dept. of Education	Dr. Diane DeBacker	
Education	KS Association of School Boards	Dr. John Heim	
	KS Dept. of Agriculture	Dale Rodman	
Food & Nutrition	KS Rural Center	Julie Mettenberg	
rood & Nutified	KU Dietetics & Nutrition	Dr. Debra Sullivan	
	KU Preventive Medicine-Wichita	Judy Johnston	
Health Care Delivery	KS Insurance Dept.	Sandy Praeger	
Systems	BCBS (Private Insurance)	Matt All	
HIE/HIT	KS Health Information Exchange	Dr. Joe Davison	
Housing	KS Housing Resources Corp.	Dennis Mesa	
Injury	Safe Kids Kansas	Dr. Jeffrey Colvin	
	KS Senate	Sen. Laura Kelly	
	KS Senate	Sen. Vicki Schmidt	
Legislature	KS House	Rep. Barbara Ballard	
20813111111	KS House	Rep. David Crum	
	KS House	Rep. Don Hill	
	KS House	Rep. Brian Weber	
	Kansas Health Foundation	Steve Coen	
Philanthropic	Sunflower Foundation	Billie Hall	
т ппаниноріс	REACH Healthcare Foundation	Brenda Sharpe	
	United Methodist Health Ministry Fund	Kim Moore	

EXHIBIT A: Healthy Kansans 2020 Steering Committee Members

Physical Activity	KS Recreation & Parks Assoc.	Doug Vance	
	KDHE	Dr. Robert Moser	
	Kansas Health Institute	Dr. Robert St. Peter	
Public Health	KS Assoc. Local Health Depts.	Michelle Ponce	
	Urban Health Dept.	Claudia Blackburn	
	Rural Health Dept.	Gina Frack	
	Consultant	Shirley Orr	
Transportation &	KS Dept. of Transportation	Mike King	
Planning	Sedgwick County Board of Commissioners	Tim Norton	

	HEALTHY KANSANS 2020				
	onnect state and local partners across disciplines and s				
	es, and improve individual and community well-being	in Kansas by 2020.			
Cross-cutting Themes and Priority Strategies Healthy Living Healthy Communities Access to Services					
Promote physical activity (encourage and market the benefits of physical activity, expand access to public places for physical activity, expand opportunities for physical activity in schools and child care settings)	Promote access to healthy foods, and support policies that promote healthy food choices (label healthy vending and menu options, encourage farmers' markets and expand access to target seniors and low income Kansans)	Improve access to services that address the root causes to poor health (food insecurity, homelessness, low education, income and health literacy)			
 Promote healthy eating (provide nutrition education to address low health literacy, encourage healthy eating through marketing materials, promote availability of healthy local foods) 	Support policies that make the default choice the healthy choice (policies that influence/support the adoption of healthy lifestyle behaviors, reduce prevalence of chronic disease, injury and rates of infectious disease, and support the quality and	Effectively and efficiently use population health management through health information technology (HIT) (optimize use of electronic health records (EHR's) and health information exchange (HIE))			
 Develop incentives for Kansans to participate in health and wellness programs (smoking cessation, weight loss, nutrition classes, chronic disease self-management) 	Promote environments and community design that impact health and support healthy behaviors (ensure access to clean air	Promote integrated health care delivery, including integrated behavioral health, social services and medical care (patient-			
 Promote tobacco use prevention and control (cessation, policy and education) 	and water, promote adoption of complete streets designs, promote walking trails, bike	centered medical home, trainings for health professionals)			
 Improve supports for the social and emotional development of children and families (healthy home visitors, mental health, bullying, parents as teachers, breastfeeding education and prenatal care) 	trails and ensure safe housing free of lead, mold and radon)				
Kansans equipped to take an active role in improving their health and supporting their families and friends in making healthy choices.	Kansans working together to impact the natural as well as human-formed conditions that influence health and/or risk for injury.	Kansans ready access to information and health and social services to achieve the best health outcomes.			

Attachment L UC Payment Protocol

Effective Beginning DY9

The intent of the Kansas Uncompensated Care (UC) Pools is to provide a way to subsidize the actual costs incurred by hospitals for patient care services provided as charity care, including uninsured full or partial discounts that provide all or a portion of services free of charge to patients who meet the provider's charity care policy, to uninsured patients not reimbursed by Disproportionate Share for Hospitals (DSH) or other payments. All UC Pool Payments to hospitals must not exceed the cost of services provided to uninsured charity care patients as defined and discussed in this protocol. The facility unreimbursed cost of services for the uninsured charity care are reported on the Uncompensated Care Cost (UCC)/Disproportionate Share for Hospitals (DSH) Survey.

Providers Eligible for UC Pool Payments

Kansas Medical Assistance Program (KMAP) enrolled general or special hospitals as defined in State Statute 65-425.

- (a) "General hospital" means an establishment with an organized medical staff of physicians; with permanent facilities that include inpatient beds; and with medical services, including physician services, and continuous registered professional nursing services for not less than 24 hours of every day, to provide diagnosis and treatment for patients who have a variety of medical conditions.
- (b) "Special hospital" means an establishment with an organized medical staff of physicians; with permanent facilities that include inpatient beds; and with medical services, including physician services, and continuous registered professional nursing services for not less than 24 hours of every day, to provide diagnosis and treatment for patients who have specified medical conditions.

A hospital that is a state agency or a critical access hospital is not eligible.

The Medicaid coverage limitations under Section 1905 (a) of the Act, which exclude coverage for patients in an institution for mental diseases (IMD) who are under age 65, except for coverage of inpatient psychiatric hospital services for individuals under age 21, are applicable.

UC Pool Application

The UC Pool is made up of two sub-pools: The Heath Care Access Improvement Program (HCAIP) Pool and the Large Public Teaching Hospital/Border City Children's Hospital (LPTH/BCCH) Pool. Each pool has a separate single page application (Attachments E1-E2). The UC Pool Application will be used to document hospital eligible uninsured uncompensated costs.

The state sends the UC Pool Application to hospitals. The application must be signed by an individual legally responsible for the conduct of the contracted hospital such as the owner, a general partner, a specifically authorized corporation officer or a hospital administrator. The UC Pool Application with certifying signature must be submitted to the Kansas Department of Health

and Environment, Division of Health Care Finance by December 31 of each year to qualify for the UC Pool Payment for the demonstration year that begins on the following January 1.

Uncompensated Care (UC)

Hospitals must submit the UCC/DSH Survey to apply for a UC Pool Payment. Providers will input the information from Worksheet S-10 included in their Medicare 2552-10 Cost Report, on the UCC section of the UCC/DSH survey. Hospitals not required by Medicare to complete Worksheet S-10 will be required to report comparable information captured on Worksheet S-10 and provide support for the reported amounts.

Costs documented in the cost report ending two years retrospective to the demonstration year for the UC Payment being determined, are included in the UC Pool Application. Only costs associated with 1905a services approved in the state plan qualify as uncompensated care costs. The costs and other data included in the UCC/DSH Survey with the implementation of this protocol begin with DY 10 (1/1/2022 -12/31/2022) which should be representative of the latest hospital Medicare Cost Report with years ending between 9/30/2018 - 8/31/2019.

- A. The uninsured are those individuals who lack third party coverage for eligible services received.
- B. Uncompensated care used in the UC Pool Application includes charity care and discounts for the uninsured.
 - 1. Charity care and uninsured discounts result from a hospital's policy to provide all or a portion of services free of charge to patients who meet the hospital's charity care policy or financial assistance policy (FAP). Charity care and uninsured discounts can include full or partial discounts. If a patient is not eligible for discounts under the hospital's charity care policy or FAP, then any discounts or reductions given to the standard rate may not be included as charity care or an uninsured discount.
 - 2. Deductibles and coinsurance for insured patients written off to bad debt are not considered charity care charges.
 - 3. Adjustments to rates paid by other third parties, write offs, and or contractual adjustments are not considered charity care charges and should be excluded from the calculation of charity care.
 - 4. Self-pay clients that do not qualify for hospital charity care, FAP, or similar qualification standards are not charity care.
 - 5. Documentation to support charity care must be maintained by the hospital and is subject to review.

Uncompensated Care Cost (UCC)

Providers complete the Medicare 2552-10 Cost Report and Worksheet S-10 according to Medicare's respective instruction.

Calculation as reported in Worksheet S-10, Column 1:

Line 1: Cost to Charge Ratio (CCR)

Line 20, column 1: (Charges of Patients Approved for Charity Care) + (Uninsured Discounts for the Entire Facility)

Line 21, column 1: Approved Charity Care Cost = (Sum of Charges of Patients Approved for Charity Care + Uninsured Discounts) X (CCR)

Line 22, column 1: Payments Received from Patients for Amounts Previously Written Off as Charity Care

Line 23, column 1: Uncompensated Cost of Charity Care = (Approved Charity Care Cost) – (Payments Received from Patients for Amounts Previously Written Off as Charity Care)

HCAIP UC Pool Payment Calculation

The payment for each hospital is determined by their uncompensated costs and the type of services the hospital provides. Only general and specialty hospitals can apply for HCAIP UC Pool payments. Hospitals that are designated as critical access, a state agency, or a LPTH or BCCH are not eligible for this pool.

First, calculate the eligible uncompensated cost amount.

UCC as determined by Worksheet S-10 Charity Care Costs as reported on the S-10. Equals the UCC for Pool Calculation.

Second, application of each hospital's Criteria for Additional Uniform Percentage.

Hospitals attesting to provision of the following services/conditions during the cost report year listed on the UC Pool Application can receive additional percentage increases to the base UC Pool Payment:

- Does the hospital provide Level II or Level III NICU services?
- Does the hospital have a distinct inpatient psychiatric unit (beds)?
- Does the hospital provide Level I or Level II trauma services?
- Does the hospital system provide Level I, II and III NICU services?
- Does the hospital have less than \$300 million in Net Inpatient Revenue?

The state calculates aggregate uncompensated care costs of eligible HCAIP hospitals. The uniform percentage stated in Attachment J is multiplied by each hospital's UCC. Then, as applicable, the specialty service uniform percentage, the tri-level NICU services uniform percentage, and the tri-specialty uniform percentage from Attachment J is multiplied by each hospital's UCC. These additional amounts are added to the uniform percentage amount to determine the UC Pool Payment for the hospital. The total annual payment amount is split into quarterly payments. Specialty services are further defined in STC 53.

The pool amount for DY9 through DY11 is capped at \$41,000,000 (total computable) per demonstration year (STC 53).

LPTH/BCCH UC Pool Payment Calculation

The calculation for eligible uncompensated cost amount is:

UCC as determined by Worksheet S-10 Charity Care Costs as reported on the S-10.

Equals the UCC for Pool Calculation.

The pool amount for DY9 through DY11 is capped at \$9,856,550 (total computable) per demonstration year (STC 53). The pool is split with the LPTH designated hospital eligible to receive up to 75% of pool and the BCCH hospital eligible to receive 25% of the pool. LPTH/BCCH UC Pool Payments cannot exceed the hospital's uncompensated care costs.

Reconciliation of Payments for Uncompensated Care

The UC Pool Application verifies that the UC Pool Payment does not exceed the amount of UCC reported for the retrospective cost report year as listed above under Uncompensated Care (UC).

UCC as determined by Worksheet S-10 Charity Care Costs.

Equals the UCC for Pool Calculation.

If the amount of UCC for Pool Calculation is negative or zero, the hospital is not eligible to receive payments from the UC Pool.

The DSH calculation process includes a reconciliation of hospital claims data to Medicaid Management Information System (KMMS) claims data as a validating measure with an error rate of ten percent or greater considered statistically significant.

Providers complete the Medicare Cost Report 2552-10 and Worksheet S-10 in adherence with instructions as set forth by Medicare. Providers complete the UCC/DSH Survey in adherence with instructions as set forth in the survey which is aligned with the DSH State Plan Amendment. Providers complete the UC Pool Application in adherence with the UC Pool Protocol. The UCC/DSH Survey and UC Application use the hospital Medicare cost report 2552-10 and Worksheet S-10, as a source reference for revenue and cost information. Separate audits are completed on each component.

Attachment M Developing the Evaluation Design

Introduction

For states that are testing new approaches and flexibilities in their Medicaid programs through section 1115 demonstrations, evaluations are crucial to understand and disseminate what is or is not working and why. The evaluations of new initiatives seek to produce new knowledge and direction for programs and inform Medicaid policy for the future. While a narrative about what happened during a demonstration provides important information, the principal focus of the evaluation of a section 1115 demonstration should be obtaining and analyzing data on the process (e.g., whether the demonstration is being implemented as intended), outcomes (e.g., whether the demonstration is having the intended effects on the target population), and impacts of the demonstration (e.g., whether the outcomes observed in the targeted population differ from outcomes in similar populations not affected by the demonstration). Both state and federal governments need rigorous quantitative and qualitative evidence to inform policy decisions.

Expectations for Evaluation Designs


All states with Medicaid section 1115 demonstrations are required to conduct an evaluation, and the Evaluation Design is the roadmap for conducting the evaluation. The roadmap begins with the stated goals for the demonstration followed by the measurable evaluation questions and quantifiable hypotheses, all to support a determination of the extent to which the demonstration has achieved its goals. When conducting analyses and developing the evaluation reports, every effort should be made to follow the approved methodology. However, the state may request, and CMS may agree to, changes in the methodology in appropriate circumstances.

The format for the Evaluation Design is as follows:

- A. General Background Information;
- B. Evaluation Questions and Hypotheses;
- C. Methodology;
- D. Methodological Limitations;
- E. Attachments.

Submission Timelines

There is a specified timeline for the state's submission of Evaluation Design and Reports. (The graphic below depicts an example of this timeline). In addition, the state should be aware that section 1115 evaluation documents are public records. The state is required to publish the Evaluation Design to the state's website within 30 days of CMS approval, as per 42 CFR 431.424(e). CMS will also publish a copy to the Medicaid.gov website.



Required Core Components of All Evaluation Designs

The Evaluation Design sets the stage for the Interim and Summative Evaluation Reports. It is important that the Evaluation Design explain the goals and objectives of the demonstration, the hypotheses related to the demonstration, and the methodology (and limitations) for the evaluation. A copy of the state's Driver Diagram (described in more detail in paragraph B2 below) should be included with an explanation of the depicted information.

- **A. General Background Information** In this section, the state should include basic information about the demonstration, such as:
 - 1) The issue/s that the state is trying to address with its section 1115 demonstration and/or expenditure authorities, the potential magnitude of the issue/s, and why the state selected this course of action to address the issue/s (e.g., a narrative on why the state submitted an 1115 demonstration proposal).
 - 2) The name of the demonstration, approval date of the demonstration, and period of time covered by the evaluation;
 - 3) A brief description of the demonstration and history of the implementation, and whether the draft Evaluation Design applies to an amendment, extension, renewal, or expansion of, the demonstration;
 - 4) For renewals, amendments, and major operational changes: A description of any changes to the demonstration during the approval period; the primary reason or reasons for the change; and how the Evaluation Design was altered or augmented to address these changes.
 - 5) Describe the population groups impacted by the demonstration.
- **B.** Evaluation Questions and Hypotheses In this section, the state should:
 - 1) Describe how the state's demonstration goals are translated into quantifiable targets for improvement, so that the performance of the demonstration in achieving these targets could be measured.

- 2) Include a Driver Diagram to visually aid readers in understanding the rationale behind the cause and effect of the variants behind the demonstration features and intended outcomes. A driver diagram is a particularly effective modeling tool when working to improve health and health care through specific interventions. The diagram includes information about the goal of the demonstration, and the features of the demonstration. A driver diagram depicts the relationship between the aim, the primary drivers that contribute directly to achieving the aim, and the secondary drivers that are necessary to achieve the primary drivers for the demonstration. For an example and more information on driver diagrams:

 https://innovation.cms.gov/files/x/hciatwoaimsdrvrs.pdf.
- 3) Identify the state's hypotheses about the outcomes of the demonstration:
 - a. Discuss how the evaluation questions align with the hypotheses and the goals of the demonstration;
 - b. Address how the research questions / hypotheses of this demonstration promote the objectives of Titles XIX and/or XXI.
- C. Methodology In this section, the state is to describe in detail the proposed research methodology. The focus is on showing that the evaluation meets the prevailing standards of scientific and academic rigor, and the results are statistically valid and reliable, and that where appropriate it builds upon other published research (use references). This section provides the evidence that the demonstration evaluation will use the best available data; reports on, controls for, and makes appropriate adjustments for the limitations of the data and their effects on results; and discusses the generalizability of results. This section should provide enough transparency to explain what will be measured and how. Specifically, this section establishes:
 - 1) *Evaluation Design* Provide information on how the evaluation will be designed. For example, will the evaluation utilize a pre/post comparison? A post-only assessment? Will a comparison group be included?
 - 2) Target and Comparison Populations Describe the characteristics of the target and comparison populations, to include the inclusion and exclusion criteria. Include information about the level of analysis (beneficiary, provider, or program level), and if populations will be stratified into subgroups. Additionally discuss the sampling methodology for the populations, as well as support that a statistically reliable sample size is available.
 - 3) Evaluation Period Describe the time periods for which data will be included.
 - 4) Evaluation Measures List all measures that will be calculated to evaluate the demonstration. Include the measure stewards (i.e., the organization(s) responsible for the evaluation data elements/sets by "owning", defining, validating; securing; and submitting for endorsement, etc.) Include numerator and denominator information. Additional items to ensure:

- a. The measures contain assessments of both process and outcomes to evaluate the effects of the demonstration during the period of approval.
- b. Qualitative analysis methods may be used, and must be described in detail.
- c. Benchmarking and comparisons to national and state standards, should be used, where appropriate.
- d. Proposed health measures could include CMS's Core Set of Health Care Quality Measures for Children in Medicaid and CHIP, Consumer Assessment of Health Care Providers and Systems (CAHPS), the Initial Core Set of Health Care Quality Measures for Medicaid-Eligible Adults and/or measures endorsed by National Quality Forum (NQF).
- e. Proposed performance metrics can be selected from nationally recognized metrics, for example from sets developed by the Center for Medicare and Medicaid Innovation or for meaningful use under Health Information Technology (HIT).
- e. Among considerations in selecting the metrics shall be opportunities identified by the state for improving quality of care and health outcomes, and controlling cost of care.
- 5) *Data Sources* Explain where the data will be obtained, and efforts to validate and clean the data. Discuss the quality and limitations of the data sources.
 - If primary data (data collected specifically for the evaluation) The methods by which the data will be collected, the source of the proposed question/responses, the frequency and timing of data collection, and the method of data collection. (Copies of any proposed surveys must be reviewed with CMS for approval before implementation).
- 6) Analytic Methods This section includes the details of the selected quantitative and/or qualitative measures to adequately assess the effectiveness of the demonstration. This section should:
 - a. Identify the specific statistical testing which will be undertaken for each measure (e.g., t-tests, chi-square, odds ratio, ANOVA, regression). Table A is an example of how the state might want to articulate the analytic methods for each research question and measure.
 - b. Explain how the state will isolate the effects of the demonstration (from other initiatives occurring in the state at the same time) through the use of comparison groups.
 - c. A discussion of how propensity score matching and difference in differences design may be used to adjust for differences in comparison populations over time (if applicable).
 - d. The application of sensitivity analyses, as appropriate, should be considered.
- 7) *Other Additions* The state may provide any other information pertinent to the Evaluation Design of the demonstration.

Table A. Example Design Table for the Evaluation of the Demonstration

Research Question Hypothesis 1	Outcome measures used to address the research question	Sample or population subgroups to be compared	Data Sources	Analytic Methods	
Research question 1a	-Measure 1 -Measure 2 -Measure 3	-Sample e.g. All attributed Medicaid beneficiaries -Beneficiaries with diabetes diagnosis	-Medicaid fee- for-service and encounter claims records	-Interrupted time series	
Research question 1b	-Measure 1 -Measure 2 -Measure 3 -Measure 4	-sample, e.g., PPS patients who meet survey selection requirements (used services within the last 6 months)	-Patient survey	Descriptive statistics	
Hypothesis 2					
Research question 2a	-Measure 1 -Measure 2	-Sample, e.g., PPS administrators	-Key informants	Qualitative analysis of interview material	

- D. Methodological Limitations This section provides detailed information on the limitations of the evaluation. This could include the design, the data sources or collection process, or analytic methods. The state should also identify any efforts to minimize the limitations. Additionally, this section should include any information about features of the demonstration that effectively present methodological constraints that the state would like CMS to take into consideration in its review.
- E. Special Methodological Considerations CMS recognizes that there may be certain instances where a state cannot meet the rigor of an evaluation as expected by CMS. In these instances, the state should document for CMS why it is not able to incorporate key components of a rigorous evaluation, including comparison groups and baseline data analyses. Examples of considerations include:
 - 1) When the state demonstration is:
 - a. Long-standing, non-complex, unchanged, or
 - b. Has previously been rigorously evaluated and found to be successful, or
 - c. Could now be considered standard Medicaid policy (CMS published regulations or guidance)
 - 2) When the demonstration is also considered successful without issues or concerns that would require more regular reporting, such as:
 - a. Operating smoothly without administrative changes; and
 - b. No or minimal appeals and grievances; and
 - c. No state issues with CMS-64 reporting or budget neutrality; and
 - d. No Corrective Action Plans (CAP) for the demonstration.

F. Attachments

- 1) **Independent Evaluator.** This includes a discussion of the state's process for obtaining an independent entity to conduct the evaluation, including a description of the qualifications that the selected entity must possess, and how the state will assure no conflict of interest. Explain how the state will assure that the Independent Evaluator will conduct a fair and impartial evaluation, prepare an objective Evaluation Report, and that there would be no conflict of interest. The evaluation design should include "No Conflict of Interest" signed by the independent evaluator.
- 2) **Evaluation Budget.** A budget for implementing the evaluation shall be provided with the draft Evaluation Design. It will include the total estimated cost, as well as a breakdown of estimated staff, administrative, and other costs for all aspects of the evaluation. Examples include, but are not limited to: the development of all survey and measurement instruments; quantitative and qualitative data collection; data cleaning and analyses; and reports generation. A justification of the costs may be required by CMS if the estimates provided do not appear to sufficiently cover the costs of the draft Evaluation Design or if CMS finds that the draft Evaluation Design is not sufficiently developed.
- 3) **Timeline and Major Milestones.** Describe the timeline for conducting the various evaluation activities, including dates for evaluation-related milestones, including those related to procurement of an outside contractor, if applicable, and deliverables. The Final Evaluation Design shall incorporate an Interim and Summative Evaluation. Pursuant to 42 CFR 431.424(c)(v), this timeline should also include the date by which the Final Summative Evaluation report is due.

Attachment N: Preparing the Evaluation Report

Introduction

For states that are testing new approaches and flexibilities in their Medicaid programs through section 1115 demonstrations, evaluations are crucial to understand and disseminate what is or is not working and why. The evaluations of new initiatives seek to produce new knowledge and direction for programs and inform Medicaid policy for the future. While a narrative about what happened during a demonstration provide important information, the principal focus of the evaluation of a section 1115 demonstration should be obtaining and analyzing data on the process (e.g., whether the demonstration is being implemented as intended), outcomes (e.g., whether the demonstration is having the intended effects on the target population), and impacts of the demonstration (e.g., whether the outcomes observed in the targeted population differ from outcomes in similar populations not affected by the demonstration). Both state and federal governments need improved quantitative and qualitative evidence to inform policy decisions.

Expectations for Evaluation Reports

Medicaid section 1115 demonstrations are required to conduct an evaluation that is valid (the extent to which the evaluation measures what it is intended to measure), and reliable (the extent to which the evaluation could produce the same results when used repeatedly). To this end, the already approved Evaluation Design is a map that begins with the demonstration goals, then transitions to the evaluation questions, and to the specific hypotheses, which will be used to investigate whether the demonstration has achieved its goals. States should have a well-structured analysis plan for their evaluation. With the following kind of information, states and CMS are best poised to inform and shape Medicaid policy in order to improve the health and welfare of Medicaid beneficiaries for decades to come. When conducting analyses and developing the evaluation reports, every effort should be made to follow the approved methodology. However, the state may request, and CMS may agree to, changes in the methodology in appropriate circumstances. When submitting an application for renewal, the interim evaluation report should be posted on the state's website with the application for public comment. Additionally, the interim evaluation report must be included in its entirety with the application submitted to CMS.

Intent of this Attachment

Title XIX of the Social Security Act (the Act) requires an evaluation of every section 1115 demonstration. In order to fulfill this requirement, the state's submission must provide a comprehensive written presentation of all key components of the demonstration, and include all required elements specified in the approved Evaluation Design. This Attachment is intended to assist states with organizing the required information in a standardized format and understanding the criteria that CMS will use in reviewing the submitted Interim and Summative Evaluation Reports.

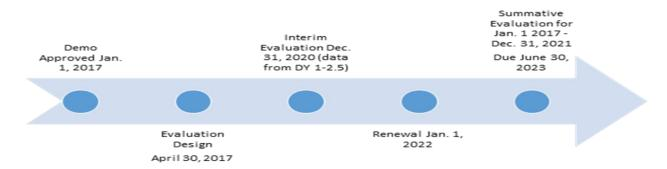
The format for the Interim and Summative Evaluation reports are as follows:

- A. Executive Summary;
- B. General Background Information;
- C. Evaluation Questions and Hypotheses;

- D. Methodology;
- E. Methodological Limitations;
- F. Results:
- G. Conclusions:
- H. Interpretations, and Policy Implications and Interactions with Other State Initiatives;
- I. Lessons Learned and Recommendations; and
- J. Attachment(s).

Submission Timelines

There is a specified timeline for the state's submission of Evaluation Designs and Evaluation Reports. These dates are specified in the demonstration Special Terms and Conditions (STCs). (The graphic below depicts an example of this timeline). In addition, the state should be aware that section 1115 evaluation documents are public records. In order to assure the dissemination of the evaluation findings, lessons learned, and recommendations, the state is required to publish the evaluation design and reports to the state's website within 30 days of CMS approval, as per 42 CFR 431.424(d). CMS will also publish a copy to the Medicaid.gov website.



Required Core Components of Interim and Summative Evaluation Reports

The section 1115 Evaluation Report presents the research about the section 1115 Demonstration. It is important that the report incorporate a discussion about the structure of the Evaluation Design to explain the goals and objectives of the demonstration, the hypotheses related to the demonstration, and the methodology for the evaluation. A copy of the state's Driver Diagram (described in the Evaluation Design Attachment) must be included with an explanation of the depicted information. The Evaluation Report should present the relevant data and an interpretation of the findings; assess the outcomes (what worked and what did not work); explain the limitations of the design, data, and analyses; offer recommendations regarding what (in hindsight) the state would further advance, or do differently, and why; and discuss the implications on future Medicaid policy. Therefore, the state's submission must include:

- **A.** Executive Summary A summary of the demonstration, the principal results, interpretations, and recommendations of the evaluation.
- **B.** General Background Information about the Demonstration In this section, the state should include basic information about the demonstration, such as:

- 1) The issues that the state is trying to address with its section 1115 demonstration and/or expenditure authorities, how the state became aware of the issue, the potential magnitude of the issue, and why the state selected this course of action to address the issues
- 2) The name of the demonstration, approval date of the demonstration, and period of time covered by the evaluation;
- 3) A brief description of the demonstration and history of the implementation, and if the evaluation is for an amendment, extension, renewal, or expansion of, the demonstration;
- 4) For renewals, amendments, and major operational changes: A description of any changes to the demonstration during the approval period; whether the motivation for change was due to political, economic, and fiscal factors at the state and/or federal level; whether the programmatic changes were implemented to improve beneficiary health, provider/health plan performance, or administrative efficiency; and how the Evaluation Design was altered or augmented to address these changes.
- 5) Describe the population groups impacted by the demonstration.

C. Evaluation Questions and Hypotheses – In this section, the state should:

- 1. Describe how the state's demonstration goals were translated into quantifiable targets for improvement, so that the performance of the demonstration in achieving these targets could be measured. The inclusion of a Driver Diagram in the Evaluation Report is highly encouraged, as the visual can aid readers in understanding the rationale behind the demonstration features and intended outcomes.
- 2. Identify the state's hypotheses about the outcomes of the demonstration;
 - a. Discuss how the goals of the demonstration align with the evaluation questions and hypotheses;
 - b. Explain how this Evaluation Report builds upon and expands earlier demonstration evaluation findings (if applicable); and
 - c. Address how the research questions / hypotheses of this demonstration promote the objectives of Titles XIX and XXI.
- **D. Methodology** In this section, the state is to provide an overview of the research that was conducted to evaluate the section 1115 demonstration consistent with the approved Evaluation Design. The evaluation Design should also be included as an attachment to the report. The focus is on showing that the evaluation builds upon other published research (use references), and meets the prevailing standards of scientific and academic rigor, and the results are statistically valid and reliable.

An interim report should provide any available data to date, including both quantitative and qualitative assessments. The Evaluation Design should assure there is appropriate data development and collection in a timely manner to support developing an interim evaluation.

This section provides the evidence that the demonstration evaluation used the best available data and describes why potential alternative data sources were not used; reported on, controlled for, and made appropriate adjustments for the limitations of the data and their effects on results; and discusses the generalizability of results. This section

should provide enough transparency to explain what was measured and how. Specifically, this section establishes that the approved Evaluation Design was followed by describing:

- 1) Evaluation Design Will the evaluation be an assessment of: pre/post, post-only, with or without comparison groups, etc?
- 2) *Target and Comparison Populations* Describe the target and comparison populations; include inclusion and exclusion criteria.
- 3) Evaluation Period Describe the time periods for which data will be collected
- 4) *Evaluation Measures* What measures are used to evaluate the demonstration, and who are the measure stewards?
- 5) *Data Sources* Explain where the data will be obtained, and efforts to validate and clean the data.
- 6) *Analytic Methods* Identify specific statistical testing which will be undertaken for each measure (t-tests, chi-square, odds ratio, ANOVA, regression, etc.).
- 7) *Other Additions* The state may provide any other information pertinent to the evaluation of the demonstration.

E. Methodological Limitations

This section provides sufficient information for discerning the strengths and weaknesses of the study design, data sources/collection, and analyses.

- **F. Results** In this section, the state presents and uses the quantitative and qualitative data to show to whether and to what degree the evaluation questions and hypotheses of the demonstration were achieved. The findings should visually depict the demonstration results (tables, charts, graphs). This section should include information on the statistical tests conducted.
- **G. Conclusions** In this section, the state will present the conclusions about the evaluation results.
 - 1) In general, did the results show that the demonstration was/was not effective in achieving the goals and objectives established at the beginning of the demonstration?
 - 2) Based on the findings, discuss the outcomes and impacts of the demonstration and identify the opportunities for improvements. Specifically:
 - a. If the state did not fully achieve its intended goals, why not? What could be done in the future that would better enable such an effort to more fully achieve those purposes, aims, objectives, and goals?
- H. Interpretations, Policy Implications and Interactions with Other State Initiatives In this section, the state will discuss the section 1115 demonstration within an overall Medicaid context and long range planning. This should include interrelations of the demonstration with other aspects of the state's Medicaid program, interactions with other Medicaid demonstrations, and other federal awards affecting service delivery, health outcomes and the cost of care under Medicaid. This section provides the state with an opportunity to provide interpretation of the data using evaluative reasoning to make

judgments about the demonstration. This section should also include a discussion of the implications of the findings at both the state and national levels.

- **I.** Lessons Learned and Recommendations This section of the Evaluation Report involves the transfer of knowledge. Specifically, the "opportunities" for future or revised demonstrations to inform Medicaid policymakers, advocates, and stakeholders is just as significant as identifying current successful strategies. Based on the evaluation results:
 - 1) What lessons were learned as a result of the demonstration?
 - 2) What would you recommend to other states which may be interested in implementing a similar approach?

J. Attachment

1) Evaluation Design: Provide the CMS-approved Evaluation Design

KanCare 2.0 Evaluation Design

Revised per CMS feedback January 17, 2020

Table of Contents

KanCare 2.0 Evaluation Design

A.	General Background Information	1
B.	Evaluation Questions and Hypotheses	2
	KanCare 2.0 Demonstration Goal	2
	KanCare 2.0 Demonstration Hypotheses	2
	KanCare 2.0 Demonstration Evaluation Questions	2
C.	Evaluation Design Methodology	5
	a. Methodology for the Evaluation of the Service Coordination Strategy	11
	b. Methodology for the Evaluation of OneCare Kansas	14
	c. Methodology for the Evaluation of Hypothesis 1	18
	d. Methodology for the Evaluation of Hypothesis 2	21
	e. Methodology for the Evaluation of Hypothesis 3	24
	f. Methodology for the Evaluation of Hypothesis 4	28
	g. SUD Evaluation	28
	h. Monitoring of the Overall KanCare 2.0 Performance Measures	28
	i. DSRIP Evaluation	29
D.	Methodological Limitations	29
E.	Special Methodological Considerations	31
Apj	pendices	32
	Appendix 1: Logic Model for KanCare 2.0 Demonstration	33
	Appendix 2: Detailed Summary of Performance Measures	34
	Appendix 3: Detailed Discussion of Data Sources	48
Att	achments	52
	Attachment 1: Independent Evaluator	53
	Attachment 2: Evaluation Budget	54
	Attachment 3: Timeline and Major Milestones	55
Ref	ferences	56

Table of Contents

KanCare 2.0 Evaluation Design

List of Tables and Figures

Tables:		
Table B1.	Evaluation Questions for Examination of Overall Service Coordination Among	
	KanCare 2.0 Demonstration Members	3
Table B2.	Evaluation Questions for Examination of the KanCare 2.0 Hypotheses	3
Table C1.	Design for the Evaluation of the KanCare 2.0 Demonstration	6
Figures		
Figure 1.	Evaluation Design for the KanCare 2.0 Service Coordination Strategy	. 13
Figure 2.	Evaluation Design for the OneCare Kansas Program	. 17
Figure 3.	Evaluation Design for the KanCare 2.0 Value-Based Provider Incentive Program Strategy	. 21
Figure 4.	Evaluation Design for the Intervention Providing Employment or Independent Living	
	Supports through Service Coordination to the KanCare 2.0 Members Living in the	
	Community and Receiving Behavioral Health Services or HCBS Services in the PD, I/DD,	
	and TBI Waiver Programs	. 24
Figure 5.	Evaluation Design for the Telehealth Services Strategy	28

A. General Background Information

KanCare, the Kansas statewide mandatory Medicaid managed care program, was implemented January 1, 2013, under authority of a waiver through Section 1115 of the Social Security Act. The initial demonstration was approved for five years, and the Centers for Medicare and Medicaid Services (CMS) approved a one-year extension on October 13, 2017. The State submitted the Section 1115 demonstration renewal application for the KanCare program, titled "KanCare 2.0," in December 2018.¹ CMS approved the renewal of the KanCare 2.0 demonstration for the period of January 1, 2019 through December 31, 2023.² The KanCare Evaluation Design was submitted within 180 days of the CMS approval, as required. The CMS review of the evaluation design was received November 18, 2019. This updated evaluation design submission incorporates modifications recommended by CMS. ³

KanCare 2.0 is an integrated managed care Medicaid program that serves the State of Kansas through a coordinated approach. KanCare is operating concurrently with the State's Section 1915(c) HCBS waivers, and together they provide the authority necessary for the State to require enrollment of almost all Medicaid members (including the aged, people with disabilities, and some individuals who are dually eligible). The KanCare managed care delivery system provides state plan and HCBS waiver services to Medicaid recipients statewide.⁴

The original goals of the KanCare demonstration focused on providing integrated and whole-person care, creating health homes, preserving or creating a path to independence, and establishing alternative access models with an emphasis on home and community-based services (HCBS). Building on the success of the current KanCare demonstration, the goal for KanCare 2.0 is to help Kansans achieve healthier, more independent lives by coordinating services and supports for social determinants of health and independence in addition to traditional Medicaid and Children's Health Insurance Program (CHIP) benefits. KanCare 2.0 aims to improve integration and coordination of care across the healthcare spectrum. Services related to social determinants of health include addressing safe housing; food sources; educational, economic, and job opportunities; access to health care services; transportation options; community-based resources in support of community living; and opportunities for recreational and leisure-time activities. Services that address social determinants of independence are tailored to an individual's vision for their life, including areas such as career, community participation and contribution, and social/emotional connections. Strategies to achieve the enhanced goals of KanCare 2.0 include service coordination, the OneCare Kansas (OCK) program, value-based models and purchasing strategies, increasing employment and independent living supports, and telehealth (e.g., telemedicine, telemonitoring, and telementoring) services.

KanCare 2.0 will expand upon care coordination to provide service coordination, which is a comprehensive, holistic, integrated approach to person centered care. It allows for maximum access to supports by coordinating and monitoring all of an individual's care (acute, behavioral health, and LTSS) through direct interventions, provider referrals, and linkages to community resources. Case management, disease management, discharge planning, and transition planning are also elements of service coordination.

OCK is a care management service model, based on the health home model, where all professionals involved in a member's care communicate with one another so that the member's medical and behavioral health and social service needs are addressed in a comprehensive manner. The coordination of a member's care is done through a dedicated care manager who oversees and coordinates access to all of the services a member requires in order to optimize member health.

Value-based models and purchasing strategies will include provider payment and/or innovative delivery system design methods between MCOs and their contracted providers, as well as the pay-for-performance (P4P) program between the State and contracted MCOs. Also, in 2021, the Delivery System Reform Incentive Payment (DSRIP) program will transition to an Alternative Payment Model (APM) approach, shifting from DSRIP project-based metrics to APM

provider-based quality and outcome metrics. Similar to the DSRIP program, the APM approach will require that providers meet or exceed predetermined quality and outcome improvements to receive incentive payments.¹ Increasing employment-related services in KanCare 2.0 includes the Employment Support Pilot. The pilot will provide access to pre-employment services for individuals that are ineligible for, or less likely to seek, existing post-employment services and benefits. The two disability groups served by the pilot are individuals with a behavioral health condition who are eligible for Supplemental Security Income (SSI) or Social Security Disability Insurance (SSDI) and individuals eligible for a Home and Community Based Services (HCBS) wait list or waiver and who are SSI eligible only. Services will include supported employment, personal assistant services, assistive technology, pre-vocational services (if not able to access Vocational Rehabilitation [VR] service), transportation, and independent living skill building.

B. Evaluation Questions and Hypotheses

KanCare 2.0 Demonstration Goal

The goal for KanCare 2.0 is to help Kansans achieve healthier, more independent lives by coordinating services and supports for social determinants of health and independence in addition to traditional Medicaid benefits.⁴

KanCare 2.0 Demonstration Hypotheses

- 1. Value-based models and purchasing strategies will further integrate services and eliminate the current silos between physical health services and behavioral health services, leading to improvements in quality, outcomes, and cost-effectiveness.
- 2. Increasing employment and independent living supports for members who have disabilities or behavioral health conditions, and who are living and working in the community, will increase independence and improve health outcomes.
- 3. Use of telehealth (e.g., telemedicine, telemonitoring, and telementoring) services will enhance access to care for KanCare members living in rural and semi-urban areas. Specifically:
 - a. Telemedicine will improve access to services such as speech therapy.
 - b. Telemonitoring will help members more easily monitor health indicators such as blood pressure or glucose levels, leading to improved outcomes for members who have chronic conditions.
 - c. Telementoring can pair rural and semi-urban healthcare providers with remote specialists to increase the capacity for treatment of chronic, complex conditions.
- 4. Removing payment barriers for services provided in Institutions for Mental Diseases (IMDs) for KanCare members will result in improved beneficiary access to substance use disorder (SUD) treatment services. The evaluation question and methodology are described in the SUD-specific evaluation design, *KanCare 2.0 Section 1115*Substance Use Disorder (SUD) Demonstration Evaluation Design (submitted separately), in accordance with the first research question noted in Table B.1 of Appendix B of CMS's Evaluation Design Guidance for Section 1115

 Demonstrations for Beneficiaries with Serious Mental Illness/Serious Emotional Disturbance and Substance Abuse Disorders:⁵

KanCare 2.0 Demonstration Evaluation Questions

As the focus of the evaluation is to examine whether the KanCare 2.0 Demonstration achieved its objectives, the proposed evaluation questions are developed in alignment with the demonstration's goal and hypotheses (Tables B1 and B2).

Table B1 describes two evaluation questions. The first evaluation question will examine the effectiveness of the overall *Service Coordination Strategy* of the KanCare 2.0 demonstration that is designed to enhance the quality of care and health outcomes and to reduce cost of care. A quasi-experimental evaluation design will be used to assess this question. The evaluation design for the overall *Service Coordination Strategy* of KanCare 2.0 demonstration will include an intervention group and appropriate comparison groups. The Intervention Group will include members who met a health risk assessment (HRA) threshold and receivedservice coordination (excluding those members who opted for the OneCare Kansas program). These members in the pre-intervention period will serve as the Comparison Group 1, whereas KanCare 2.0 members who scored 3 to 5 points below the HRA threshold and received traditional care instead of service coordination will serve as the Comparison Group 2. The Comparison Group 2 will also include KanCare 2.0 members who met the HRA threshold but opted not to receive service coordination and received traditional care. The further details of the evaluation design are described in the Methodology section.

The second evaluation question will evaluate the effectiveness of the *OneCare Kansas* program of KanCare 2.0 demonstration, a new Medicaid option based on the health home model. This program will be offered to KanCare 2.0 members with chronic conditions and is designed to apply a comprehensive and intense method of care coordination that will integrate and coordinate all services and supports to treat the "whole person" across the life span. A quasi-experimental evaluation design will be used to assess this question. The evaluation of the *OneCare Kansas* program of KanCare 2.0 demonstration will include an intervention group and appropriate comparison groups. The Intervention Group will include eligible members for the OneCare Kansas program who opted to participate in the program and received core services of the program. These members in the pre-intervention period will serve as the Comparison Group 1. The KanCare 2.0 members eligible for the OneCare Kansas program who did not opt to participate in the program and received traditional care will constitute the Comparison Group 2. Further details of the evaluation design are described in the Methodology section.

Table B1. Evaluation Questions for Examination of Overall Service Coordination Among KanCare 2.0 Demonstration Members

- 1) Did the *Service Coordination Strategy* of integrating physical and behavioral health services provided to KanCare members improve quality of care, health and cost outcomes?
- 2) Did the *OneCare Kansas* program that implements comprehensive and intense method of care coordination improve the quality of care, health and cost outcomes?

Table B2 describes evaluation questions related to four hypotheses of the KanCare 2.0 demonstration. Depending upon the availability of appropriate comparison groups for the evaluation of these hypotheses, the quasi-evaluation designs (with comparison groups) and non-experimental designs (without comparison groups) will be applied for the evaluation of these hypotheses. The further details of the evaluation designs are described in the Methodology section.

Table B2. Evaluation Questions for Examination of the KanCare 2.0 Hypotheses				
KanCare 2.0 Hypotheses	Evaluation Questions			
Hypothesis 1: Value-based models and purchasing strategies will further integrate services and eliminate the current silos between physical	Did the Value-Based Provider Incentive Program increase integration and reduce silos between physical and behavioral health services provided to KanCare members?			
health services and behavioral health services, leading to improvements in quality, outcomes, and cost-effectiveness.	2) Did the Value-Based Provider Incentive Program for integration between physical and behavioral health services improve quality of care, health, and cost outcomes?			

Table B2. Evaluation Questions for Examination	Table B2. Evaluation Questions for Examination of the KanCare 2.0 Hypotheses (Continued)				
KanCare 2.0 Hypotheses	Evaluation Questions				
Hypothesis 2: Increasing employment and independent living supports for members who have disabilities or behavioral health conditions, and who are living and working in the community, will increase independence and improve health outcomes.	1) Did provision of supports for employment and independent living to the KanCare 2.0 members with disabilities and behavioral health conditions who are living in the community improve their independence and health outcomes?				
Hypothesis 3: The use of telehealth (e.g., telemedicine, telemonitoring, and telementoring) services will enhance access to care for KanCare	Did use of telemedicine services increase over the five-year period for KanCare members living in rural or semi-urban areas?				
members living in rural and semi-urban areas. Specifically: a. Telemedicine will improve access to services such as speech therapy. b. Telemonitoring will help members more easily monitor health indicators such as blood pressure or glucose levels, leading to improved outcomes for members who have chronic conditions. c. Telementoring can pair rural and semi-	2) Did use of the tele-monitoring services increase over the five-year period for KanCare members with chronic conditions living in rural or semi-urban areas?				
	3) Evaluation question related to telementoring: Data sources for describing the baseline and five-year status of the use of telementoring to pair rural and semi-urban healthcare providers with remote specialists are currently not known; therefore, the related evaluation question and design will be developed later.				
urban healthcare providers with remote specialists to increase the capacity for treatment of chronic, complex conditions.	4) Did use of telemedicine increase access to services over the five-year period for KanCare members living in rural or semi-urban areas?				
Hypothesis 4: Removing payment barriers for services provided in Institutions for Mental Diseases (IMDs) for KanCare members will result in improved beneficiary access to substance use disorder (SUD) treatment services.	1) Did removing payment barriers for services provided in IMDs for KanCare members improve members' access to substance use disorder (SUD) treatment services. (See SUD-specific Evaluation Design) ⁶				

Logic Model for KanCare 2.0 Demonstration

See Appendix 1.

C. Evaluation Design Methodology

The detailed proposed methodologies for the evaluation of the Service Coordination Strategy, the OneCare Kansas program, and three KanCare 2.0 hypotheses are described in this section and summarized in Table C1. The proposed evaluation methodology for the KanCare 2.0 Hypothesis 4 is also summarized in Table C1, though a more detailed proposed methodology for this hypothesis is described in a separate evaluation design for the *KanCare 2.0 Section* 1115 SUD Demonstration.⁶

The present evaluation methodology is designed to meet the standards of scientific rigor that will assist in obtaining statistically valid and reliable evaluation results. The focus of the evaluation is to examine the effectiveness of demonstration strategies and policies on achievement of the goal of helping Medicaid members to live healthier, more independent lives by coordinating services and supports for social determinants of health and independence in addition to traditional Medicaid benefits. Where possible, measures are developed according to recognized measures from sources such as: *Adult Core Set*⁷ measures, including *Healthcare Effectiveness Data and Information Set*[®] (HEDIS) measures, stewarded by the National Committee for Quality Assurance (NCQA) and endorsed by the National Quality Forum (NQF).

The two final appendices to this evaluation design incorporate enhanced discussion on the performance measures and data sources that will be used for the evaluation of the KanCare 2.0 program. **Appendix 2** offers tables providing more detailed summaries of the performance measures in Table C1, including measure name, steward, numerator, denominator, unit of measure, and data source. **Appendix 3** offers tables providing further details on the data sources of the evaluation, including data source name, type of data provided by data source, description of data source, efforts for cleaning/validation of data, and quality/limitation of data source.

This area intentionally left blank

This area intentionally left blank

	ne Evaluation of the KanCare 2.0			
Evaluation Question	Outcome Measures	Sample or Population	Data Sources	Analytic
		Subgroups to be		Methods
Overell Camilian Camil	nation (Cantinual)	Compared		
Overall Service Coordi			- NANAIC	C
2. Did the OneCare	Quantitative Measures:	Intervention Group: All	• MMIS	Comparativ
Kansas program,	• Same as above.	members eligible for	Encounter database.	Interrupted Time Series
by implementing comprehensive	Qualitativa Magauras	OneCare Kansas program who opted to participate		Evaluation
and intense	Qualitative Measures:	in the program and	MMIS Eligibility	Design
method of care	 Learning needs identified by the OneCare Kansas 	received its core services.	and Enrollment database.	Design
coordination,	Learning Collaborative.	Comparison Group 1:	OneCare	
improve the	Processes to address the	Above mentioned	Kansas	
quality of care,	learning needs identified by	members in pre-	members'	
health, and cost	the OneCare Kansas	intervention period.	eligibility &	
outcomes?	Learning Collaborative.	Comparison Group 2: All	participation	
outcomes.	Factors that facilitated the	members eligible for	database.	
	implementation of the	OneCare Kansas program	• MCOs'	
	OneCare Kansas program to	who opted not to	Member-level	
	achieve its goal.	participate in the	case	
	Barriers encountered in	program and received	management	
	implementation of the	traditional care.	data systems.	
	OneCare Kansas program.	Potential Subgroups:	OneCare	
	Processes to further	Members with severe	Kansas	
	improve the quality of	bipolar disorder;	Learning	
	OneCare Kansas program.	members with paranoid	Collaborative	
	Observations about why this	schizophrenia; &	reports.	
	program was able to	members with asthma.	'	
	succeed or why it did not			
	meet its goals.			
Hypothesis 1	,			
1. Did the <i>Value</i> -	Potential list (to be finalized	Intervention Group: All	• MCOs'	Comparative
Based Provider	according to the specific	members seen by the	administrative	Interrupted
Incentive Program	programs):	providers who	databases on	Time Series
increase	Quantitative Measures:	participated in the Value-	Value-Based	Evaluation
integration and	• Same as above.	Based Provider Incentive	Provider	Design
reduce silos	• Identification of Alcohol and	Program will serve as the	Incentive	
between physical	Other Drug Services (HEDIS)	Intervention Group.	Programs.	
and behavioral	• Follow-Up Care for Children	Comparison Group 1:	 Medicaid 	
health services	Prescribed ADHD	Above-mentioned	Management	
provided to	Medication (HEDIS)	members in the pre-	Information	
KanCare	 Use of Opioids at High 	intervention period.	System (MMIS)	
members?	Dosage (HEDIS)	Comparison Group 2: All	Encounter	
2 Did the Value	Late Control Control	members seen by the	database.	
	Use of Opioids from Multiple	1.1		ı
Based Provider	Providers (HEDIS)	providers who did not	MMIS Eligibility	
Based Provider Incentive Program	Providers (HEDIS) • Mental Health Utilization	participate in the <i>Value</i> -	and Enrollment	
Based Provider Incentive Program for integration	Providers (HEDIS) • Mental Health Utilization (HEDIS)	participate in the Value- Based Provider Incentive	and Enrollment database.	
Based Provider Incentive Program for integration between physical	Providers (HEDIS) • Mental Health Utilization (HEDIS) • MCO-specified measures on	participate in the Value- Based Provider Incentive Program.	and Enrollment database. • MCOs'	
Incentive Program for integration between physical and behavioral	Providers (HEDIS) • Mental Health Utilization (HEDIS) • MCO-specified measures on effectiveness of their value-	participate in the Value- Based Provider Incentive Program. Potential Subgroups:	and Enrollment database. • MCOs' Member-level	
Based Provider Incentive Program for integration between physical and behavioral health services	Providers (HEDIS) • Mental Health Utilization (HEDIS) • MCO-specified measures on effectiveness of their valuebased provider incentive	participate in the Value- Based Provider Incentive Program. Potential Subgroups: Rural-urban groups, other	and Enrollment database. • MCOs' Member-level case	
Based Provider Incentive Program for integration between physical and behavioral health services improve quality of	Providers (HEDIS) • Mental Health Utilization (HEDIS) • MCO-specified measures on effectiveness of their valuebased provider incentive programs (to be	participate in the Value- Based Provider Incentive Program. Potential Subgroups:	and Enrollment database. • MCOs' Member-level case management	
Based Provider Incentive Program for integration between physical and behavioral health services improve quality of care, health, and	Providers (HEDIS) • Mental Health Utilization (HEDIS) • MCO-specified measures on effectiveness of their valuebased provider incentive	participate in the Value- Based Provider Incentive Program. Potential Subgroups: Rural-urban groups, other	and Enrollment database. • MCOs' Member-level case	
Based Provider Incentive Program for integration between physical and behavioral health services improve quality of care, health, and cost outcomes	Providers (HEDIS) • Mental Health Utilization (HEDIS) • MCO-specified measures on effectiveness of their valuebased provider incentive programs (to be	participate in the Value- Based Provider Incentive Program. Potential Subgroups: Rural-urban groups, other	and Enrollment database. • MCOs' Member-level case management	
Based Provider Incentive Program for integration between physical and behavioral health services improve quality of care, health, and	Providers (HEDIS) • Mental Health Utilization (HEDIS) • MCO-specified measures on effectiveness of their valuebased provider incentive programs (to be	participate in the Value- Based Provider Incentive Program. Potential Subgroups: Rural-urban groups, other	and Enrollment database. • MCOs' Member-level case management	

Evaluation Question	e Evaluation of the KanCare 2.0 Outcome Measures	Sample or Population Subgroups to be	Data Sources	Analytic Methods
		Compared		
Hypothesis 1 (Continu	•	T	1 4460	Г
	Qualitative Measures: Factors that facilitated the implementation of the Value-Based Provider Incentive Program. Barriers encountered in implementing the Value-Based Provider Incentive Program. Recommendations to further improve Value-Based Provider Incentive Program. Recommendations to remove barriers encountered in the implementation of the Value-Based Provider Incentive Program. Observations about why this program was able to succeed or why it did not meet its goals.		MCO databases/ tables for Value-based Provider Incentive Programs performance measures. Online provider survey. Key informant interviews of the providers.	
Hypothesis 2				
1. Did provision of supports for employment and independent living to the KanCare 2.0 members with disabilities and behavioral health conditions who are living in the community improve their independence and health outcomes?	Final list of outcomes will be determined based on data availability: • Current employment status • # of members who felt they were employed based on their skills and knowledge (If employed) • Increased stable housing – # of addresses member lived in the past year (and assess type of housing). • Decreased current legal problem (e.g., probation, parole, arrests) • # of days living in the community • # of members worried about paying bills • Decreased ED visits • Decreased inpatient hospitalizations	Study population: Members living in the community and receiving behavioral health services or HCBS services in the Physical Disability, Intellectual or Developmental Disability, and Brain Injury waiver programs who opted to receive service coordination and were identified as potentially needing employment or independent living supports. Target Intervention Group: Study population members who received employment or independent living supports through KanCare 2.0 service coordination.	MMIS Encounter database; MMIS Eligibility and Enrollment database; MCOs Member-level case management data systems (including HRA questionnaire).	Pretest- Posttest Design with Nonequivaled t Groups

Table C1. Design for th	e Evaluation of the KanCare 2.0	Demonstration (Continued)		
Evaluation Question	Outcome Measures	Sample or Population Subgroups to be Compared	Data Sources	Analytic Methods
Hypothesis 2 (Continu	ed)			
Hypothesis 3 1. Did use of telemedicine services increase over the five-year period for KanCare members living in rural or semi-	Quantitative Measures: Telemedicine: • % of telemedicine services received by the members living in rural or semi-urban areas. • # of receiving sites for telemedicine services in	Comparison Group: Study population members who did not receive supports through KanCare 2.0 service coordination. Potential subgroups: Members receiving behavioral health services; members receiving HCBS services in the PD, I/DD, & BI waiver programs. Intervention Group: All members living in the rural or semi-urban areas and the providers who participated in the telehealth strategies. No Comparison Group. Potential Subgroups:	MMIS Encounter database. MMIS Eligibility and Enrollment database. Other data sources for	Non- experimental method (One-Group Pretest- Posttest Design)
urban areas? 2. Did use of the telemonitoring services increase over the five-year period for KanCare members with chronic conditions living in rural or semiurban areas? 3. Evaluation question related to the telementoring: Evaluation question and design will be developed later	 rural or semi-urban areas % of members living in rural or semi-urban areas who received telemedicine services Telemonitoring: % of members living in rural or semi-urban areas who received telemonitoring services # of telemonitoring services provided to members living in rural or semi-urban areas (total number and by types of service or claims) # of providers monitoring health indicator data transmitted to them by the members living in rural or semi-urban counties receiving telemonitoring services Other measures (TBA) 	Telemedicine and/or telemonitoring service type; provider specialty type; specific chronic conditions; & geographic regions of the state	measures (will be identified later).	

Table C1. Design for the Evaluation of the KanCare 2.0 Demonstration (Continued)							
Evaluation Question	Outcome Measures	Sample or Population Subgroups to be Compared	Data Sources	Analytic Methods			
Hypothesis 3 (Continued)							
4. Did use of telemedicine increase access to services over the five-year period for KanCare members living in rural or semiurban areas?	 # of paid claims with selected procedure codes, stratified by area, mode of delivery, and service type. # of members with selected diagnosis (e.g., speechlanguage pathology) per 1,000 members. Qualitative Measures: Factors that facilitated the use of telemedicine and/or telemonitoring services for the Medicaid members. Barriers encountered in using telemedicine and/or telemonitoring services for the Medicaid members. Recommendations about how to further improve the use of telemedicine and/or telemonitoring services. Recommendations about how to remove barriers encountered in using telemedicine and/or telemonitoring services. Observations about why the use of telemedicine and/or telemonitoring services succeeded or did not succeed in increasing the access to care for the Medicaid members in rural and semi-rural areas. 	Area Strata: rural, semi- urban, urban counties. Mode Strata: telehealth, in-person. Service Type Strata: e.g., speech-language pathology, audiology, primary care, behavioral health.	MMIS Encounter database. Online provider survey and/or key-informant interviews with the providers who submitted claims for telemedicine and/or telemonitoring services.	Trending analysis; Independence of variables (Pearson's chisquare); Homogeneity of odd ratios (Breslow-Day)			
Hypothesis 4 1. Did removing	Number of IMDs providing	The evaluation will focus	• Provider	Non-			
payment barriers for services provided in IMDs for KanCare members improve member access to SUD treatment services.	SUD services. Number of geographic locations (by region/ county) for SUD treatment in IMDs. Number of admissions with SUD treatment services in IMDs. Average length of stay for SUD treatment services within IMDs.	on examining increased availability of IMD facilities providing SUD treatment services over the five-year period. No Intervention or Comparison groups will be examined.	Network Report MMIS encounter data Provider licensing data MCO utilization reports	experimental method (descriptive data)			

a. Methodology for the Evaluation of the Service Coordination Strategy

Evaluation Question

Did the **Service Coordination Strategy** of integrating physical and behavioral health services provided to KanCare members **improve quality of care**, **health**, **and cost outcomes**?

Demonstration Strategy

The *Service Coordination Strategy* implements health risk assessments (HRA), needs assessments, and development and implementation of plans of service (POS) or person-centered service plans (PCSP) among KanCare 2.0 members who meet HRA thresholds based on health screening scores.

Evaluation Design

Comparative Interrupted Time Series Evaluation Design will be used to examine the evaluation question.

To conduct *Comparative Interrupted Time Series* analysis, KanCare 2.0 members who met the HRA threshold based on health screening scores and received service coordination (excluding those who opted for the OneCare Kansas program) will serve as the **Intervention Group**. The program members in the pre-intervention period will serve as the **Comparison Group 1**. The design will also include **Comparison Group 2** that will be comprised of KanCare 2.0 members who received a health screening score 3 to 5 points below the threshold and received traditional care, as well as members who met the HRA threshold but opted not to receive service coordination and received traditional care. Outcome data for pre- and post-intervention periods will be compared to examine whether pre-post intervention change differed between these groups or not. This comparison will assist in examining whether the intervention changed the level of outcome or if it also impacted the long-term trend.

Target and Comparison Population

Study Population: KanCare 2.0 members who met the HRA threshold or had scores 3-5 points below the HRA threshold based on health screening scores.

Intervention Group: KanCare 2.0 members who met the HRA threshold based on health screening scores and received service coordination (e.g., HRA, needs assessments, and development and implementation of the POS or PCSP) will constitute the Intervention Group (excluding those who opted for the OneCare Kansas program). Their post-intervention outcome data for the period of five years will be examined (2019 through 2023).

Comparison Group 1: Above-mentioned members in the pre-intervention period will serve as the Comparison Group 1. The pre-intervention outcome data for the period of three years will be examined (2016 through 2018).

Comparison Group 2: This group will include: 1) KanCare 2.0 members whose health screening scores were 3-5 points below the HRA threshold and who received traditional care instead of service coordination; and 2) KanCare 2.0 members who met the HRA threshold but opted not to receive service coordination and received traditional care. The outcome data for the pre- and post-intervention periods for this group will be compared (pre-intervention period: 2016–2018; post-intervention period: 2019–2023).

Potential Subgroups:

In addition to assessing evaluation measures in overall Intervention and Comparison Groups described above, subgroup analyses will also be conducted within these groups to identify the benefit of the *Service Coordination Strategy* on any specific subpopulation group.

Subgroup analyses will be conducted among the following subpopulation groups depending upon the availability of sufficient sample size (members among Intervention and Comparison groups with the following conditions):

- Members with specific chronic conditions;
- Members with specific behavioral health conditions; and
- Members receiving HCBS services.

Evaluation Period

The total evaluation period will be 2016 through 2023.

Pre-Intervention Period: 2016–2018; and Post-Intervention Period: 2019–2023.

Evaluation Measures

The following outcomes will be assessed among Intervention and Comparison Groups to examine the evaluation question:

- Annual Dental Visit (ADV) (HEDIS measure Quality of Care outcome)
- Adults' Access to Preventive/Ambulatory Health Services (AAP) (HEDIS measure Quality of Care outcome)
- Adolescent Well-Care Visits (AWC) (HEDIS measure Quality of Care outcome)
- Follow-Up After Hospitalization for Mental Illness (FUH) (HEDIS measure Quality of Care outcome)
- Initiation and Engagement of Alcohol and Other Drug Abuse or Dependence Treatment (IET) (HEDIS measure Quality of Care outcome)
- Antidepressant Medication Management (AMM) (HEDIS measure Quality of Care/Adherence outcome)
- ED visits, observation stays, or inpatient admissions for following conditions (Administrative measure Health outcome)
 - o Diabetic Ketoacidosis/Hyperglycemia, or
 - o Acute severe asthma, or
 - o Hypertensive crisis, or
 - o Fall injuries, or
 - o SUD, or
 - o Mental health issues
- Outpatient or professional claims for following conditions (Administrative measure Health outcome):
 - o Diabetic retinopathy, or
 - o Influenza, or
 - o Pneumonia, or
 - o Shingles
- Emergency department visits (Administrative measure Cost outcome)
- Inpatient Utilization (IPU), excluding maternity admissions (HEDIS measure Cost outcome)

See Table A2.1 within Attachment 2 for enhanced discussion of these measures.

Data Sources

The following data sources will be used to collect data to determine outcomes of the Service Coordination Strategy:

- MMIS Encounter database;
- MMIS Eligibility and Enrollment database; and
- MCOs' Member-level case management data systems.

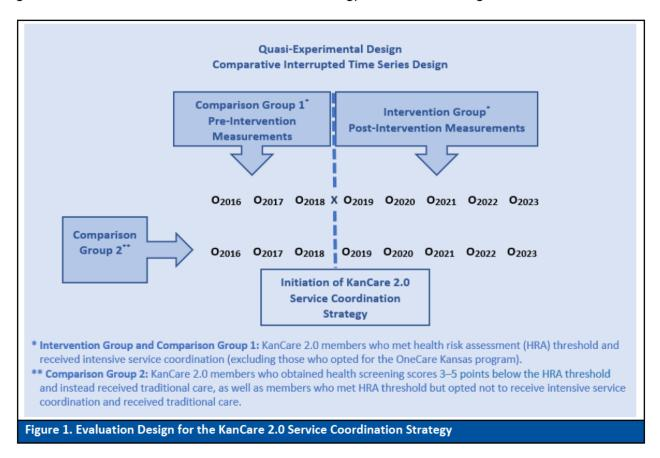
See **Table A3.1** within **Appendix 3** for enhanced discussion of these data sources.

Analytic Methods

The entire eligible populations for the Intervention and Comparison Groups will be included in the study, and any preand post-intervention changes will be examined. If samples are needed, then power calculations will be completed to ensure validity of the findings. The following analytical methods will be used to examine the evaluation question:

- Data obtained from various sources will be reviewed for missing values, inconsistent patterns, and outliers to
 ensure quality and appropriateness of data for analyses required by the evaluation design.
- For statistical procedures, a final dataset with all required variables will be created by merging data from various sources.
- Descriptive statistics will examine homogeneity of the demographic characteristics of the members in Intervention and Comparison Group 2.
- Trend analysis will be conducted using statistical tests such as a Mantel-Haenszel chi-square test with p<.05 indicating statistical significance.
- Comparative interrupted time series analysis will be conducted using aggregate data collected for equally-spaced intervals before and after the intervention. A time series of selected outcomes of interest will be used to establish underlying trends and examined to see if these trends are "interrupted" by the intervention at known points in time (longitudinal effects of intervention), through regression modelling. The covariates such as age, gender, and multimorbidity will also be included in the regression models to adjust for the confounding factors. If needed, adjustment will also be done for other appropriate confounding factors. The methodological issues related to the analytical method such as autocorrelation will be assessed by examining the plot of residuals and the partial autocorrelation function. Sensitivity analyses will be done to test the impact of a varying range of model assumptions, such as different lags and types of impact models.
- Subgroup analyses using above-mentioned statistical procedures will be conducted for subpopulation groups (members with specific chronic conditions, members with specific behavioral conditions, and members receiving HCBS services). These subgroup analyses will depend on availability of sufficient sample sizes.

Design for the evaluation of the Service Coordination Strategy is summarized in Figure 1.



b. Methodology for the Evaluation of OneCare Kansas

Evaluation Question

Did the *OneCare Kansas* program, by implementing comprehensive and intense method of care coordination, **improve** the quality of care, health, and cost outcomes?

Demonstration Strategy

The *OneCare Kansas* program will provide coordination of physical and behavioral care with long term services and supports for KanCare members with chronic conditions, like diabetes, asthma, or mental illness. The program will be an opt-in program for adults and children. The program expands upon medical home models to include links to community and social supports. OneCare Kansas will use a "team of health professionals" approach of the health home model. In this model, the three KanCare managed care organizations (MCOs) will serve as the Lead Entities (LEs) for OCK and will contract with community providers to be OneCare Kansas Partners (OCKPs). The OCKPs will provide all OCK services, and the MCO will not provide any direct services in this model. All the caregivers involved in a OneCare Kansas member's health will communicate with one another for addressing all needs of the patient in a comprehensive manner. OneCare Kansas will provide six core services that include comprehensive care management, care coordination, health promotion, comprehensive transitional care (including appropriate follow-up) from inpatient to other settings, members and family support, and referral to community and social support services.

Evaluation Design

Comparative Interrupted Time Series Evaluation Design will be used to examine the evaluation question.

To conduct *Comparative Interrupted Time Series* analysis, KanCare 2.0 members eligible for OneCare Kansas and opted to participate in the program and received core services of the program will serve as the **Intervention Group**. The program members in the pre-intervention period will serve as the **Comparison Group 1**. KanCare 2.0 members eligible for OneCare Kansas who did not opt to participate in the program and received traditional care instead of the OneCare Kansas services will constitute the **Comparison Group 2**. Outcome data for the pre- and post-intervention periods will be compared to examine whether pre-post intervention change differed between these groups or not. This comparison will assist in examining whether the intervention changed the level of outcome or if it also impacted the three-year trend.

Target and Comparison Population

Study Population: KanCare 2.0 members eligible for the OneCare Kansas program.

Intervention Group: KanCare 2.0 members eligible for the OneCare Kansas program who opted to participate in the program and received its core services will constitute the Intervention Group. The post-intervention outcome data for the period of four years will be examined (2020 through 2023). Please note, the length of post-intervention period will depend on the start date of the program. Currently, the program start date is planned as January 1, 2020.

Comparison Group 1: Program members in the pre-intervention period will serve as the Comparison Group 1. The pre-intervention outcome data for the period of three years will be examined (2016 through 2019). The pre-intervention period will depend on the start date of the program.

Comparison Group 2: KanCare 2.0 members eligible for the OneCare Kansas program who did not opt to participate in the program and received traditional care will serve as the Comparison Group 2. The outcome data for the pre- and post-intervention periods for this group will be compared with the Intervention Group data (pre-intervention period: 2016–2019; post-intervention period: 2020–2023). The pre- and post-intervention period will depend on the start date of the OneCare Kansas program.

Potential Subgroups:

In addition to assessing evaluation measures in overall Intervention and Comparison Groups described above, subgroup analyses will also be conducted within these groups to identify the benefit of the OneCare Kansas program on any specific subpopulation group.

Subgroup analyses will be conducted among the following subpopulation groups depending upon the availability of sufficient sample size (members among the Intervention and Comparison groups with the following conditions):

- Members with severe bipolar disorder,
- Members with Paranoid Schizophrenia, and
- Members with asthma that are also at risk for developing:
 - o Diabetes
 - o Hypertension
 - o Kidney Disease (not including Chronic Kidney Disease Stage 4 and ESRD)
 - o Cardiovascular Disease
 - o COPD
 - o Metabolic Syndrome
 - Mental Illness (not including Paranoid Schizophrenia and Severe Bipolar Disorder)
 - o Substance Use Disorder
 - Morbid Obesity (body weight 100lbs over normal body weight, BMI greater than 40, or BMI over 31 with obesity-related health problems)
 - Tobacco Use or exposure to second hand smoke

Evaluation Period

The tentative evaluation period will be 2016 through 2023.

Pre-Intervention Period: 2016–2019; and Post-Intervention Period: 2020–2023.

Please note, the pre- and post-intervention period will depend on the start date of the OneCare Kansas program.

Evaluation Measures

The following quantitative outcomes will be examined among Intervention and Comparison Groups to examine the evaluation question (tentative list, as it will depend on the final selection of chronic conditions to constitute eligibility criteria for the program):

- Annual Dental Visit (ADV) (HEDIS measure Quality of Care outcome)
- Adults' Access to Preventive/Ambulatory Health Services (AAP) (HEDIS measure Quality of Care outcome)
- Adolescent Well-Care Visits (AWC)) (HEDIS measure Quality of Care outcome)
- Follow-Up After Hospitalization for Mental Illness (FUH) (HEDIS measure Quality of Care outcome)
- Initiation and Engagement of Alcohol and Other Drug Abuse or Dependence Treatment (IET) (HEDIS measure Quality of Care outcome)
- Antidepressant Medication Management (AMM) (HEDIS measure Quality of Care outcome)
- ED visits, observation stays, or inpatient admissions for the following conditions (Administrative measure Health outcome)
 - o Diabetic Ketoacidosis/Hyperglycemia, or
 - o Acute severe asthma, or
 - o Hypertensive crisis, or
 - o Fall injuries, or
 - o SUD, or
 - o Mental health issues
- Outpatient or professional claims for following conditions (Administrative measure Health outcome):
 - o Diabetic retinopathy, or
 - o Influenza, or
 - o Pneumonia, or
 - o Shingles

- Emergency department visits (Administrative measure Cost outcome)
- Inpatient admissions (IPU), excluding maternity admissions (HEDIS measure Cost outcome)

In addition to the quantitative measures, qualitative information will be collected twice during the evaluation period (mid-year and the last year of the evaluation period) from the OneCare Kansas Learning Collaborative that will include KDHE, MCOs, OCK partners (OCKPs), and Association partners. The Learning Collaborative process will identify evolving learning needs, as well as ways to address those needs, allowing for continual quality improvement of the OCK system. This information will be categorized to examine similar and dissimilar themes to further understand the program.

Following is the potential list of qualitative measures:

- Learning needs identified by the OneCare Kansas Learning Collaborative.
- Processes to address the learning needs identified by the OneCare Kansas Learning Collaborative.
- Factors that facilitated the implementation of the OneCare Kansas program to achieve its goal.
- Barriers encountered in implementation of the OneCare Kansas program.
- Recommendations regarding how the quality of the OneCare Kansas program can be further improved.
- Observations why this program was able to succeed or why it did not meet its goals.

Additional qualitative measures will be examined based on the themes identified from the information obtained from the OneCare Kansas Learning Collaborative members.

See Table A2.2 and Table A2.3 within Appendix 2 for enhanced discussion of these measures.

Data Sources

The following data sources will be used to collect data to determine outcomes of the Service Coordination Strategy:

- MMIS Encounter database
- MMIS Eligibility and Enrollment database
- OneCare Kansas members' eligibility and participation database
- MCOs' Member-level case management data systems.
- OneCare Kansas Learning Collaborative reports

See **Table A3.1** within **Appendix 3** for enhanced discussion of these data sources.

Analytic Methods

The entire eligible populations for the intervention and comparison groups will be included in the study, and any preand post-intervention changes will be examined. If samples are needed, then power calculations will be done to ensure validity of the findings.

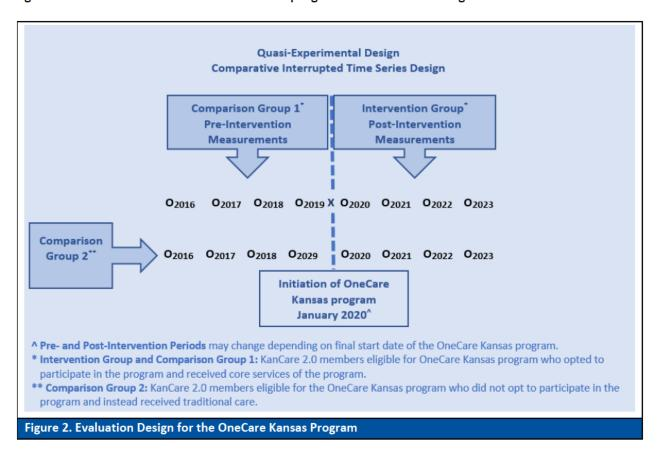
The following analytical methods will be used to examine the evaluation question:

- Data obtained from various sources will be reviewed for missing values, inconsistent patterns, and outliers to ensure quality and appropriateness of the data for analyses required by the evaluation design.
- For statistical procedures, a final dataset with all required variables will be created by merging data from various sources
- Descriptive statistics will examine homogeneity of the demographic characteristics of the members in the Intervention and Comparison Group 2.
- Trend analysis will be conducted using statistical tests such as a Mantel-Haenszel chi-square test with p<.05 indicating statistical significance.
- Comparative interrupted time series analysis will be conducted using aggregate data collected for equally spaced
 intervals before and after the intervention. A time series of selected outcomes of interest will be used to establish
 underlying trends and examined to see if these trends are "interrupted" by the intervention at known points in

time (longitudinal effects of intervention), through regression modelling. The covariates such as age, gender, and multimorbidity will be included in the regression models to adjust for the confounding factors. If needed, adjustment will also be done for other appropriate confounding factors. The methodological issues related to the analytical method such as autocorrelation will be assessed by examining the plot of residuals and the partial autocorrelation function. Sensitivity analyses will be done to test the impact of varying range of model assumptions, such as different lags, and types of impact models.

- Subgroup analyses using above-mentioned statistical procedures will be conducted for subpopulation groups
 (members with severe bipolar disorder, members with paranoid schizophrenia, and members with asthma and at
 risk for at least one other chronic condition). These subgroup analyses will depend on availability of sufficient
 sample sizes.
- Qualitative data analysis techniques will be used to analyze qualitative data collected through OneCare Kansas
 Learning Collaborative sessions/reports. The steps for qualitative data analysis will include: getting familiar with
 the data by looking for basic observations or patterns; revisiting research objectives to identify the questions that
 can be answered through the collected data; developing a framework (coding and indexing) to identify broad
 ideas, concepts, behaviors, or phrases, and assign codes for structuring and labeling data; identifying themes,
 patterns, and connections to answer research questions, and finding areas that can be explored further (Content
 and Narrative analyses); and summarization of the qualitative information to add to the overall evaluation results.

The design for the evaluation of the OneCare Kansas program is summarized in Figure 2.



c. Methodology for the Evaluation of Hypothesis 1

Evaluation Questions

- Did the *Value-Based Provider Incentive Program* increase integration and reduce silos between physical and behavioral health services provided to KanCare members?
- Did the *Value-Based Provider Incentive Program* for integration between physical and behavioral health services improve quality of care, health, and cost outcomes?

Demonstration Strategy

A **Value-Based Provider Incentive Program** for integration between physical health and behavioral health services designed by the MCOs will be used to engage providers to implement physical and behavioral health service coordination (value-based purchasing strategy).

Evaluation Design

Comparative Interrupted Time Series Evaluation Design will be used to examine the evaluation questions for Hypothesis 1.

To evaluate the effect of the *Value-Based Provider Incentive Program* on the quality of care, health, and cost outcomes, *Comparative Interrupted Time Series* analysis will be conducted, in which KanCare 2.0 members seen by the providers who participated in the program will serve as the **Intervention Group**.

The program members in the pre-intervention period will serve as the **Comparison Group 1.** KanCare 2.0 members seen by the providers who did not participate in the *Value-Based Provider Incentive Program* will serve as the **Comparison Group 2.** The pre- and post-intervention outcome data will be examined to assess whether changes differed between Intervention and Comparison Groups. This comparison will assist in examining whether the intervention changed the level of outcome or if it also changed the long-term trend.

Target and Comparison Population

Intervention Group: KanCare 2.0 members seen by the providers who participated in the *Value-Based Provider Incentive Program* promoting physical and behavioral health service coordination will constitute the Intervention Group. Their post-intervention outcome data for the period of five years will be examined (2019 through 2023).

Comparison Group 1: Program members in the pre-intervention period will serve as the Comparison Group 1. The pre-intervention outcome data for the period of three years will be examined (2016 through 2018).

Comparison Group 2: KanCare 2.0 members seen by the providers who did not participate in the *Value-Based Provider Incentive Program* will serve as the Comparison Group 2. The outcome data for the pre- and post-intervention periods for this group will be compared with the Intervention Group data. The pre-intervention period will be comprised of 2016 through 2018 (as data allows). The post-intervention period will be comprised of 2019 through 2023.

Potential Subgroups:

The Intervention and Comparison Groups will be examined to identify potential subpopulation groups, such as rural-urban subgroups. In addition to assessing evaluation measures in overall Intervention and Comparison Groups, subgroup analyses will also be conducted to identify the benefit of the *Value-Based Provider Incentive Program* among identified subpopulation groups (depending on availability of sufficient sample size).

Evaluation Period

The total evaluation period will be 2016 through 2023.

Pre-Intervention Period: 2016–2018; and Post-Intervention Period: 2019–2023.

Evaluation Measures

Following is the potential list of quantitative outcomes to examine the evaluation questions (**final list will be based on specific value-based provider incentive programs implemented by the MCOs**):

- Annual Dental Visit (ADV) (HEDIS measure Quality of Care outcome)
- Adults' Access to Preventive/Ambulatory Health Services (AAP) (HEDIS measure Quality of Care outcome)
- Adolescent Well-Care Visits (AWC) (HEDIS measure Quality of Care outcome)
- Follow-Up After Hospitalization for Mental Illness (FUH) (HEDIS measure Quality of Care outcome)
- Initiation and Engagement of Alcohol and Other Drug Abuse or Dependence Treatment (IET) (HEDIS measure Quality of Care outcome)
- Antidepressant Medication Management (AMM) (HEDIS measure Quality of Care/Adherence outcome)
- Identification of Alcohol and Other Drug Services (IAD) (HEDIS measure Quality of Care outcome)
- Follow-Up Care for Children Prescribed ADHD Medication (ADD) (HEDIS measure Quality of Care outcome)
- Use of Opioids at High Dosage (UOD) (HEDIS measure Quality of Care outcome)
- Use of Opioids from multiple providers (UOP) (HEDIS measure Quality of Care outcome)
- Mental Health Utilization (MPT) (HEDIS measure Quality of Care and Health outcome)
- ED visits, observation stays, or inpatient admissions for following conditions (Administrative measure Health outcome):
 - o Diabetic Ketoacidosis/Hyperglycemia, or
 - o Acute severe asthma, or
 - o Hypertensive crisis, or
 - o Fall injuries, or
 - o SUD, or
 - o Mental health issues
- Outpatient or professional claims for following conditions (Administrative measure Health outcome):
 - o Diabetic retinopathy, or
 - o Influenza, or
 - o Pneumonia, or
 - Shingles
- Emergency department visits (Administrative measure Cost outcome)
- Inpatient admission (IPU), excluding maternity admissions (HEDIS measure Cost outcome)
- MCO-specified measure on effectiveness of their value-based purchasing program on increasing physical and behavioral health service integration (to be determined)

In addition to the above-mentioned quantitative outcome measures, the qualitative information will also be collected twice during the evaluation period (mid-year and the last year of the evaluation period) to further assess whether the *Value-Based Provider Incentive Program* increased the integration between physical and behavioral services. The qualitative information will be collected by designing and conducting an online provider survey and/or key-informant interviews with the providers participating in the *Value-Based Provider Incentive Program*. The online survey will be designed using Survey Monkey software and will include open-ended questions. The survey questions will collect information from the providers on the facilitators and barriers related to the implementation of the *Value-Based Provider Incentive Program*. In addition, providers will be asked to provide recommendations for removing barriers and to further strengthen the program to make it successful in achieving its goals. The survey responses will be categorized to examine similar and dissimilar themes and finding areas that can be further explored through key informant interviews of the providers. Key informant interviews will be conducted from a random sample of the providers participating in the *Value-Based Provider Incentive Program* to collect in-depth information to assess the reasons why this program succeeded or why it did not meet its goals.

Following is the potential list of qualitative measures:

- Factors that facilitated the implementation of the Value-Based Provider Incentive Program.
- Barriers encountered in implementing the Value-Based Provider Incentive Program.

- Recommendation about how to further improve the Value-Based Provider Incentive Program.
- Recommendations about how to remove barriers encountered in the implementation of the Value-Based Provider Incentive Program.
- Observations regarding why this program was able to succeed or why it did not meet its goals.

Additional qualitative measures will be examined based on the themes identified from the survey and Key informant interviews.

See **Table A2.4** and **Table A2.5** within **Appendix 2** for enhanced discussion of these measures.

Data Sources

The following data sources will be used for the evaluation of Hypothesis 1:

- MCOs' administrative databases on Value-Based Provider Incentive Programs,
- MMIS Encounter database,
- MMIS Eligibility and Enrollment database,
- MCOs' member-level case management data systems,
- MCO databases/tables for Value-based Provider Incentive Program performance measures,
- Online provider survey to collect qualitative information from the providers participating in the *Value-Based Provider Incentive Program*, and
- Key informant interviews from a sample of the providers participating in the *Value-Based Provider Incentive Program*.

See **Table A3.1** within **Appendix 3** for enhanced discussion of these data sources.

Analytic Methods

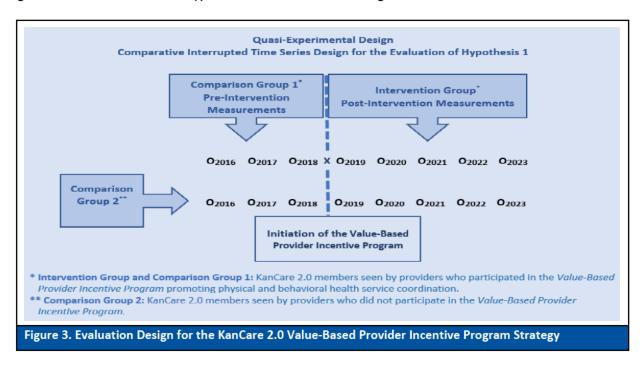
The entire eligible population for the intervention and comparison groups will be included in the study and any preand post-intervention changes will be examined. If samples are needed, then power calculations will be done to ensure validity of the findings.

The following analytical methods will be used to examine the evaluation questions:

- Data obtained from various sources will be reviewed for missing values, inconsistent patterns, and outliers to ensure quality and appropriateness of the data for analyses required by the evaluation design.
- For statistical procedures, a final dataset with all required variables will be created by merging data from various sources.
- Descriptive statistics will examine homogeneity of the demographic characteristics of the members in the Intervention Group and Comparison Group 2.
- Trend analysis will be conducted using statistical tests such as a Mantel-Haenszel chi-square test with p<.05 indicating statistical significance.
- Comparative interrupted time series analysis will be conducted using aggregate data collected for equally spaced intervals before and after the intervention. A time series of selected outcomes of interest will be used to establish underlying trends and examined to see if these trends are "interrupted" by the intervention at known points in time (longitudinal effects of intervention), through regression modelling. The covariates such as age, gender, and multimorbidity will be included in the regression models to adjust for the confounding factors. If needed, adjustment will also be done for other appropriate confounding factors. The methodological issues related to this analytical method such as autocorrelation will be assessed by examining the plot of residuals and the partial autocorrelation function. Sensitivity analyses will be done to test the impact of varying range of model assumptions, such as different lags and types of impact models.

- Subgroup analyses using above-mentioned statistical procedures will be conducted for identified subpopulation groups (such as rural-urban groups). These subgroup analyses will depend on availability of sufficient sample sizes.
- Qualitative data analysis techniques will be used to analyze qualitative data collected through online survey and
 key informant interviews of the providers participating in the Value-Based Provider Incentive Program. The steps
 for qualitative data analysis will include: getting familiar with the data by looking for basic observations or
 patterns; revisiting research objectives to identify the questions that can be answered through the collected data;
 developing a framework (coding and indexing) to identify broad ideas, concepts, behaviors, or phrases, and assign
 codes for structuring and labeling data; identifying themes, patterns, and connections to answer research
 questions, and finding areas that can be explored further (Content and Narrative analyses); and summarization of
 the qualitative information to add to the overall evaluation results.

The design for the evaluation of the Hypothesis 1 is summarized in Figure 3.



d. Methodology for the Evaluation of Hypothesis 2

Evaluation Question

Did provision of supports for employment and independent living to the KanCare 2.0 members with disabilities and the behavioral health conditions who are living in the community improve their independence and health outcomes?

Demonstration Strategy

Employment or independent living supports will be provided through KanCare 2.0 service coordination to the members who are living in the community and receiving behavioral health services or HCBS services in the Physical Disability (PD), Intellectual or Developmental Disability (I/DD), and Brain Injury (BI) waiver programs.

Evaluation Design

Pretest-Posttest Design with Nonequivalent Groups will be used to examine the evaluation question.

The Intervention and Comparison Groups will be derived from the study population. The study population will include members living in the community and receiving behavioral health services or HCBS services in the PD, I/DD, and BI waiver programs who opted to receive service coordination and were potentially needing employment or independent living supports, as indicated through a set of KanCare 2.0 health screening and HRA questions. The members from this

study population who received employment or independent living supports will constitute the **Intervention Group.** The members from the study population who did not receive employment or independent living supports will constitute the **Comparison Group**.

The outcome data for both groups obtained from the health screening and HRA conducted in 2019, as well as the 2019 encounter database will constitute the pre-test data. The 2020–2023 outcome data for both groups will constitute the post-test data. Pre- and post-test data for two groups will be compared.

Target and Comparison Population

Study Population: KanCare 2.0 members living in the community and receiving behavioral health services or HCBS services in the PD, I/DD, and BI waiver programs who opted for service coordination and were identified through a set of KanCare 2.0 health screening and HRA questions as potentially needing employment or independent living supports.

Intervention Group: Members in the study population receiving employment or independent living supports (as identified by billing procedure codes) through KanCare 2.0 service coordination will serve as the Intervention Group.

Comparison Group: Members in the study population not receiving employment or independent living supports through KanCare 2.0 service coordination will serve as the Comparison Group.

Potential Subgroups:

In addition to assessing evaluation measures in overall Intervention and Comparison Groups described above, subgroup analyses will be conducted within these groups to identify the benefit of the provision of employment or independent living supports among any specific subpopulation group.

Subgroup analyses will be conducted among the following subpopulation groups depending upon the availability of sufficient sample size (members among Intervention and Comparison groups in following subgroups):

- Members receiving behavioral health services,
- Members on HCBS wait lists, and
- Members receiving HCBS services in the PD, I/DD, and BI waiver programs.

Evaluation Period

The total evaluation period will be 2019 through 2023.

Pre-Intervention Period: 2019; and Post-Intervention Period: 2020–2023.

Evaluation Measures

The following outcomes will be assessed among Intervention and Comparison Groups to examine the evaluation question (Final list of outcomes will be determined based on data availability):

- Current employment status
- Number of members who felt they were employed based on their skills and knowledge (if employed)
- Number of members with stable housing number of addresses member lived in the past year;
- Current legal problems (e.g., probation, parole, arrests)
- Number of days in the community
- Number of members who worried about paying bills
- ED visits
- Inpatient hospitalizations

See **Table A2.6** within **Appendix 2** for enhanced discussion of these measures.

Data Sources

The following data sources will be used for the evaluation of Hypothesis 2:

- MMIS Encounter database
- MMIS Eligibility and Enrollment database
- MCOs' member-level case management data systems.

See **Table A3.1** within **Appendix 3** for enhanced discussion of these data sources.

Analytic Methods

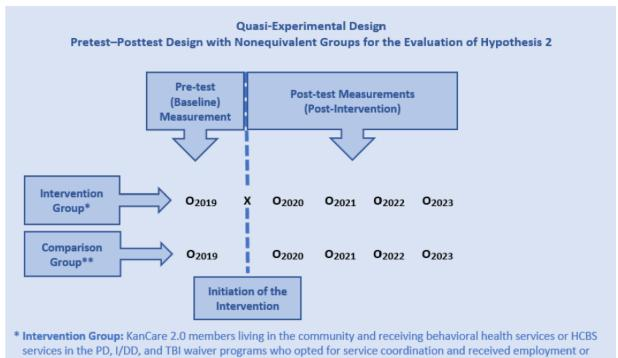
The entire eligible population for the Intervention and Comparison Groups will be included in the study, and any baseline and post-intervention changes will be examined. If samples are needed, then power calculations will be done to ensure validity of the findings.

The following analytical methods will be used to examine the evaluation questions:

- Data obtained from various sources will be reviewed for missing values, inconsistent patterns, and outliers to ensure quality and appropriateness of the data for analyses required by the evaluation design.
- For statistical procedures, a final dataset with all required variables will be created by merging data from various sources.
- Descriptive statistics will examine homogeneity of the demographic characteristics of the members in the Intervention Group and Comparison Group.
- Five-year trends for the outcomes will examined using statistical tests such as a Mantel-Haenszel chi-square test with p<.05 indicating statistical significance.
- Difference-in-differences (DID) statistical techniques will be used to analyze pre- and post-test data. By applying DID techniques, the impact of providing employment and independent living supports to the members will be measured as the pre-post difference in an outcome for the Intervention Group minus the pre-post difference for the Comparison Group. Assuming *parallel trends*, the amount by which outcomes changed in the Comparison Group over time is the amount by which outcomes in the Intervention Group would have changed over time in the absence of intervention. Given the differences in observed outcomes at the baseline, a similar pre-post difference in the post-intervention period would be considered normal. The additional difference between the Intervention and Comparison Groups (treatment effect) will be attributable to the intervention.
- Subgroup analyses using above-mentioned statistical procedures will be conducted for subpopulation groups (members receiving behavioral health services; members on HCBS wait lists; members receiving HCBS services in the PD, I/DD, and BI waiver programs). These subgroup analyses will depend on availability of sufficient sample sizes.

This area intentionally left blank

The design for the evaluation of the Hypothesis 2 is summarized in Figure 4.



- independent living supports through KanCare 2.0 service coordination.
- ** Comparison Group: KanCare 2.0 members living in the community and receiving behavioral health services or HCBS services in the PD, I/DD, and TBI waiver programs who opted for service coordination and did not receive employment or independent living supports through KanCare 2.0 service coordination.

Note: All members in both groups identified through a set of KanCare 2.0 Health Screening and HRA questions indicating a potential need for receiving employment or independent living supports.

Figure 4. Evaluation Design for the Intervention Providing Employment or Independent Living Supports through Service Coordination to the KanCare 2.0 Members Living in the Community and Receiving Behavioral Health Services or HCBS Services in the PD, I/DD, and BI Waiver Programs

e. Methodology for the Evaluation of Hypothesis 3

Evaluation Questions

- Did use of telemedicine services increase over the five-year period for KanCare members living in rural or semiurban areas?
- Did use of telemonitoring services increase over the five-year period for KanCare members with chronic conditions living in rural or semi-urban areas?
- Evaluation question related to the telementoring: Data sources are currently not known to describe the baseline and 5-year status for the use of telementoring pairing rural and semi-urban healthcare providers with remote specialists to increase the capacity for treatment of chronic, complex conditions, therefore the related evaluation question and design will be developed later.
- Did use of telemedicine increase access to services over the five-year period for KanCare members living in rural or semi-urban areas?

Demonstration Strategies

The State has asked KanCare 2.0 managed care organizations to utilize telehealth solutions in designing, establishing, and maintaining provider networks and to develop models to expand use and effectiveness of telehealth strategies, including telemedicine, telemonitoring, and telementoring, with a focus on enhancing access to services in rural or

semi-urban areas, access to behavioral health services, and support chronic pain management interventions.¹ The State document for MCOs titled "Kansas Medicaid Managed Care Request for Proposal for KanCare 2.0" has described telemedicine, telemonitoring, and telementoring as follows (pp. 106–107):¹²

- a) "Telemedicine: The State is interested in positively impacting member access by exploring telemedicine strategies that expand the full scope of practice by connecting network providers with members at distant sites for purposes of evaluation, diagnosis, and treatment through two-way, real time interactive communication. such projects can greatly enhance access, save time, money and improve outcomes in communities with limited access to health care." The state has defined telemedicine as "connecting participating providers with members at distant sites for purposes of evaluation, diagnosis, and treatment through two-way, real time interactive communication."
- b) "Telemonitoring: Technologies that target specific disease type (i.e. congestive heart failure) or high utilizers of health services, particularly ER services and medication regimen management. Technologies are available that measure health indicators of patients in their homes and transmit the data to an overseeing Provider. The provider, who might be a physician, nurse, social worker, or even a non-clinical staff member, can filter patient questions and report to a clinical team as necessary. The goal would be to reduce admission, ER utilization and improve overall health of the member."
- c) "Telementoring: Technologies such as the Project ECHO model to connect community PCPs with specialists remotely located to provide consultations, grand rounds, education, and to fully extend the range of care available within a community practice. The State is also interested in ways that the use of telementoring can attract and retain providers in rural health shortage areas. This could include creating learning and joint consultation strategies that may make working in more isolated environments or practices more attractive."

Evaluation Design

The demonstration strategies related to the three components of Hypothesis 3 will be developed during the five-year period by the MCOs as per State's guidelines and approval; currently no appropriate comparison group is available. Therefore, the *Non-experimental method (One-Group Pretest–Posttest Design)* will be used to examine the evaluation questions 1, 2, and 3 for Hypothesis 3. The evaluation design will include baseline and cross-year comparisons of the selected evaluation measures among the members living in rural or semi-urban areas who received telehealth strategies (Intervention Group). Assessment of trends over time will also be conducted.

The fourth evaluation question is designed to determine if the number of services received is increased by telehealth or if in-person visits are converted to telehealth visits with no overall increase in frequency or level of care received. The State approved a set of speech-language pathology or audiology codes for telehealth delivery effective January 1, 2019. Service delivery trends for these codes, and other codes approved for telehealth during the demonstration, will be monitored and comparisons between rural, semi-urban and urban rates studied. Trends for other services available by telehealth prior to 2018 will also be analyzed, but the impact of telehealth on access to services may already be established. Increase in access to evaluation services may lead to an increase in diagnosis of related conditions. Thus, number of members diagnosed with speech-language and audiology pathological conditions will be analyzed.

<u>Target and Comparison Population</u>

Target Population: KanCare 2.0 members living in the rural or semi-urban areas will constitute the target population.

Intervention Group: The members who received telehealth strategies (telemedicine and telemonitoring strategies) will constitute the intervention group.

Comparison Group: As described above, the **evaluation design will not include comparison group**. If it is possible to apply the *Pretest—Posttest Design with Non-Equivalent Comparison Groups* for any of the telehealth strategies implemented by the MCOs, then an appropriate comparison group with pre- and post-intervention data will be selected.

Potential Subgroups:

Subgroup analyses will also be conducted to identify the benefit of the use of telemedicine and/or telemonitoring services in any specific subgroup. The subgroups, depending upon the availability of sufficient sample size, will be based on:

- Telemedicine and/or telemonitoring service type,
- Provider specialty type,
- Specific chronic conditions, and
- Geographic regions of the state (Western, Central, Eastern regions).

Evaluation Period

The baseline year will depend on the start dates of the implementation of telemedicine and telemonitoring strategies. The evaluation period will be comprised of the intervention start year through 2023.

Evaluation Measures

The following quantitative performance measures for the members living in the rural and semi-urban areas will be assessed to examine the evaluation questions:

Telemedicine:

- Percentage of telemedicine services received by the members living in the rural or semi-urban areas. Potential stratification by service, specialty type, or diagnosis.
- Number and percentage of receiving sites for telemedicine services in the rural and semi-urban areas. Potential stratification by service, specialty type, or diagnosis.
- Number and percentage of members living in the rural or semi-urban areas who received telemedicine services. Potential stratification by service, specialty type, or diagnosis.
- Number of paid claims with selected procedure codes, stratified by area, mode of delivery, and provider specialty.
- Number of members with selected diagnosis (e.g., speech-language pathology) per 1,000 members.

Telemonitoring:

- Number and percentage of members living in the rural and semi-urban areas who received telemonitoring services. Potential stratification by service, specialty type, or diagnosis.
- Number of telemonitoring services provided to members living in the rural and semi-urban areas.
- Number of providers monitoring health indicator data transmitted to them by the members receiving telemonitoring services.
- Other appropriate measures related to specific telemonitoring strategies implemented for the members living in the rural and semi-urban areas (to be determined).

In addition to the above-mentioned quantitative outcome measures, qualitative information will be collected twice during the evaluation period (mid-year and the last year of the evaluation period) through an online provider survey and/or key-informant interviews with the providers who submitted claims for telemedicine and/or telemonitoring services. The online survey will be designed using Survey Monkey software and will include open-ended questions. The survey questions will collect information from the providers on the facilitators and barriers related to the use telemedicine and telemonitoring services, and whether the use of these services improved access to care among Medicaid members living in rural and semi-urban areas. In addition, providers will be asked to provide recommendations for removing barriers to increasing the use of these services and improving the access to care among Medicaid members. The survey responses will be categorized to examine similar and dissimilar themes and to find areas that can be further explored through key informant interviews of the providers. Key informant interviews will be conducted from a random sample of these providers to collect in-depth information regarding why the use of these services succeeded or did not succeed in increasing the access to care among Medicaid members in rural and semi-rural areas.

Following is the potential list of qualitative measures that will be examined:

- Factors facilitating the use of telemedicine and/or telemonitoring services for the Medicaid members.
- Barriers encountered in using telemedicine and/or telemonitoring services for the Medicaid members.

- Opinions about how to further improve the use of telemedicine and/or telemonitoring services.
- Opinion about how to remove barriers encountered in using telemedicine and/or telemonitoring services.
- Reasons why the use of telemedicine and/or telemonitoring services succeeded or did not succeed in increasing the access to care for the Medicaid members in rural and semi-rural areas.

Additional qualitative measures will be examined based on the themes identified from the survey and key informant interviews.

See Table A2.7 and Table A2.8 within Appendix 2 for enhanced discussion of these measures.

Data Sources

The following data sources will be used for the evaluation of Hypothesis 3:

- MMIS Encounter database,
- MMIS Eligibility and Enrollment database,
- Other appropriate data sources for measures identified later in accordance with specific telehealth strategies,
- Online provider survey to collect qualitative information from the providers using telemedicine and telemonitoring services (identified through claims submitted for telemedicine and telemonitoring services), and
- Key informant interviews from a sample of the providers using telemedicine and telemonitoring services (identified through claims submitted for telemedicine and telemonitoring services).

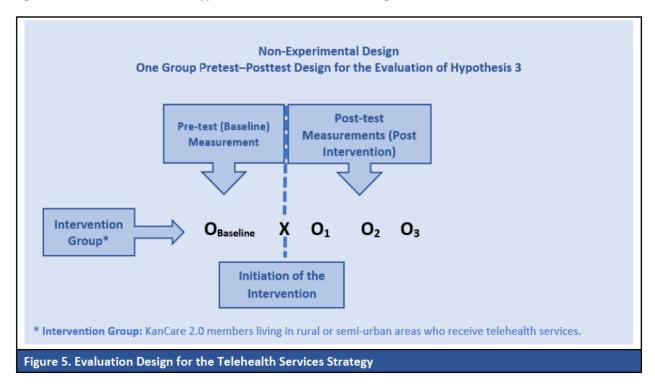
See **Table A3.1** within **Appendix 3** for enhanced discussion of these data sources.

Analytic Methods

The following analytical methods will be used to assess the evaluation questions:

- Data obtained from various sources will be reviewed for missing values, inconsistent patterns, and outliers to ensure quality and appropriateness of the data for analyses required by the evaluation design.
- For statistical procedures, a final dataset with all required variables will be created by merging data from various sources.
- Descriptive statistics will examine demographic characteristics of the members.
- The descriptive statistics (e.g., numbers and percentages or rates) of the selected evaluation measures will be calculated for baseline and subsequent years of the evaluation period.
- Appropriate statistical tests such as Fisher's Exact and Pearson chi-square tests with *p*<.05 will be used to compare percentages or rates for the baseline and subsequent years.
- Absolute improvement will be examined by comparing percentages or rates for the baseline year and most recent year (as per availability of data).
- Trend analysis will be conducted using statistical tests such as a Mantel-Haenszel chi-square test with p<.05 indicating significance.
- Difference of differences between subgroups will be tested using Breslow-Day tests for homogeneity of the odds ratio.
- Subgroup analyses using appropriate statistical procedures will also be conducted for subpopulation groups (telemedicine and/or telemonitoring service type; provider specialty type; specific chronic conditions; and geographic regions of the state). These subgroup analyses will depend on availability of sufficient sample sizes.
- Qualitative data analysis techniques will be used to analyze qualitative data collected through online survey and
 key informant interviews of the providers using telemedicine and/or telemonitoring services. The steps for
 qualitative data analysis will include: getting familiar with the data by looking for basic observations or patterns;
 revisiting research objectives to identify the questions that can be answered through the collected data;
 developing a framework (coding and indexing) to identify broad ideas, concepts, behaviors, or phrases, and assign
 codes for structuring and labeling data; identifying themes, patterns, and connections to answer research
 questions, and finding areas that can be explored further (Content and Narrative analyses); and summarization of
 the qualitative information to add to the overall evaluation results.

The design for the evaluation of the Hypothesis 3 is summarized in Figure 5.



f. Methodology for the Evaluation of Hypothesis 4

Evaluation Questions

Did removing payment barriers for services provided in Institutions for Mental Diseases (IMDs) for KanCare members improve beneficiary access to substance use disorder (SUD) treatment services.

<u>Demonstration Strategy</u>

The Kansas Medicaid IMD Exclusion has been removed allowing IMDs to bill for SUD treatment services with the expectation that access to SUD services will increase for members with behavioral health conditions.

Evaluation Design

As per CMS recommendation, evaluation of Hypothesis 4 will be conducted as part of the SUD Evaluation Design.⁶

g. SUD Evaluation

A separate evaluation design for the *KanCare 2.0 Section 1115 SUD Demonstration* is being developed to evaluate the approved Implementation Plan.^{6,13} This evaluation is in accordance with the CMS document, "SUD, Section 1115 Demonstration Evaluation Design, Technical Assistance," provided March 6, 2019.¹⁴

h. Monitoring of the Overall KanCare 2.0 Performance Measures

The final Evaluation of the KanCare Demonstration conducted for the first six years of the program (2013–2018) identified areas for improvement. The following potential performance measures related to a few of these areas will be monitored during the period of 2019 through 2023:

- Prenatal and Postpartum Care (HEDIS measure)
- Comprehensive Diabetes Care (HEDIS Measure)
- Smoking and Tobacco Cessation (CAHPS Measure)

- Improved ability to handle daily life and deal with crisis (MH Survey)
- Social and Community Engagement (HCBS CAHPS)

See **Table A2.9** within **Appendix 2** for enhanced discussion of these measures.

Data Sources

- HEDIS data from MCOs
- Consumer Assessment of the Healthcare Providers and Systems (CAHPS) Survey
- Mental Health Survey
- HCBS CAHPS Survey (potential data source)

See Table A3.2 within Appendix 3 for enhanced discussion of these data sources.

Analytical Methods

- The descriptive statistics (e.g., percentages or rates) of the selected evaluation measures will be calculated for baseline and subsequent years of the evaluation period.
- Comparison of the percentages or rates for the baseline year with the subsequent years will be done by applying appropriate statistical tests such as Fisher's Exact and Pearson chi-square tests with p<.05 indicating statistical significance.
- Absolute improvement will be examined by comparing percentages or rates for the baseline years with the most recent year (as per availability of data).
- Trend analysis will be conducted using statistical tests such as a Mantel-Haenszel chi-square test with p<.05 indicating significance.

i. DSRIP Evaluation

The Delivery System Reform Incentive Payment (DSRIP) program was implemented in 2015 and extends through 2020. In January 2021, an Alternate Payment Model (APM) program will replace DSRIP. The DSRIP evaluation plan, submitted to CMS separately, reflects an additional two years of DSRIP assessment and a final overall evaluation summary. Also, the evaluation report for 2020 will summarize the activities KDHE has completed throughout the state meeting with a wide range of stakeholders to define the APM goals and metrics to be implemented in 2021 through 2023. The APM evaluation plan, including specific metrics, will be developed and submitted to CMS by the end of 2020.

D. Methodological Limitations

Due to state-wide implementation of the KanCare 2.0 Demonstration, the evaluation of overall strategies (Service Coordination Strategy and OneCare Kansas program) and four hypotheses is limited by the lack of true comparison groups. All Medicaid clients in the state are subject to participation in the Demonstration. As a result, the evaluation design included comparisons among members in the Intervention and Comparison Groups (without true external comparison groups); therefore, the pre- and post-test evaluation design or comparisons to baselines may suggest overall improvements in outcomes due to the demonstration and observed associations may not imply causality due to a specific intervention. To address this limitation, the *Comparative Interrupted Time Series Evaluation Design* will be used for the evaluation of Overall Strategies (Service Coordination Strategy and OneCare Kansas program) and Hypothesis 1. This will provide a possibility to assess causal inference between interventions and outcomes for these evaluations. The *Pretest–Posttest Design with Nonequivalent Groups Design* will be used for the evaluation of Hypothesis 2. This will also provide a possibility to assess causal inference.

As the demonstration strategies related to the three components of the Hypothesis 3 will be developed during the five-year period by the MCOs (subject to State guidelines and approval) and appropriate comparison group is currently not available, **Non-experimental method (One-Group Pretest-Posttest Design)** will be used to examine the evaluation questions. This will limit the ability to assess any causal relationship between the use of telehealth services and access or health outcomes among members living in rural or semi-urban areas.

Due to changes in the data system, pre-demonstration data on the participating members' characteristics and outcomes will not be used. Therefore, **Non-experimental methods (descriptive data)** will be used for conducting the evaluation of Hypothesis 4. Only descriptive data will be examined for assessing the evaluation question; therefore, association between the intervention and improved beneficiary access to SUD treatment services within IMDs cannot be assessed.

The use of administrative claims and encounters data sources can be a limitation. These data sources are designed and collected for billing purposes but will be used in the evaluation to determine changes in access to services, quality of care, and health outcomes. However, most of the measures selected for assessment of the evaluation questions are validated and widely used for this purpose. While administrative data might be able to identify key cases and statistical trends, these are usually limited in providing detailed health and health behavior information, thus making it difficult to obtain information on possible covariates. Also, due to the use of population-level data, the effect size of measured differences represents true differences; however, this may or may not correspond to meaningful changes at the intervention or program levels.

Data lag also causes a challenge in measuring and reporting change in a timely manner. This can affect the availability of data for conducting the evaluation for the entire five-year period of the demonstration.

As evaluation is based on five-year period, the definitions and specifications of the evaluation measures, policies for data collection, and infrastructure of the data sources may change during the evaluation period, thus leading to unavailability of appropriate data for the analysis of multiple pre- and post- intervention evaluation points needed for comparative interrupted time series and one group pretest-posttest designs.

Comparison group options using members who are the members of the intervention's target population will be applied, therefore, there is a possibility of encountering methodological issues (such as selection bias due to differences in the characteristics of members opting-in for the participation in the intervention and those not opting-in, spillover effects, multiple treatment threats due to other interventions, effect of confounding variables, inadequate statistical power, and multiple comparisons issue) that will require application of appropriate techniques.^{15,16} Appropriate techniques will be applied to address these issues as much as possible.

To have an adequate number of members in the Intervention and comparison groups for the evaluation of overall service coordination strategies (Service Coordination Strategy and OneCare Kansas program) and Hypothesis 1, the entire eligible population for the intervention and comparison groups will be included in the study, and pre- and post-intervention changes will be examined. However, if the eligible population is very large, then samples of eligible members with power calculations may be used to ensure validity of the findings.

Over the five-year period, eligibility for receiving Medicaid services may change for some members and they may not be the part of Intervention or Comparison Groups. Also, during subsequent years, some members may opt in or opt out of the interventions. This issue will be monitored and addressed accordingly by applying appropriate techniques (Intent-to-treat analysis; exclusion from analysis, etc.).

E. Special Methodological Considerations

MCOs are in the process of developing strategies for the implementation of the value-based provider incentive program. Therefore, final evaluation design and measures may need modifications based on specific aspects of the program.

MCOs have not yet developed specific strategies for the use of telehealth services and an appropriate comparison group cannot be currently be identified, therefore, a rigorous scientific design with additional comparison group (such as a comparative interrupted time series design) could not be used for the evaluation of Hypothesis 3. As mentioned above, a less rigorous non-experimental method (One-Group Pretest–Posttest Design) will be used. This will limit the ability to examine any causal relationship between use of telehealth services and access or health outcomes among members.

As mentioned above, due to data system changes, pre-demonstration data will not be used limiting the ability to compare pre- and post-intervention outcomes, a scientifically rigorous design could not be used for the evaluation of Hypothesis 4. For this evaluation, only descriptive data will be examined over the demonstration period.

This area intentionally left blank

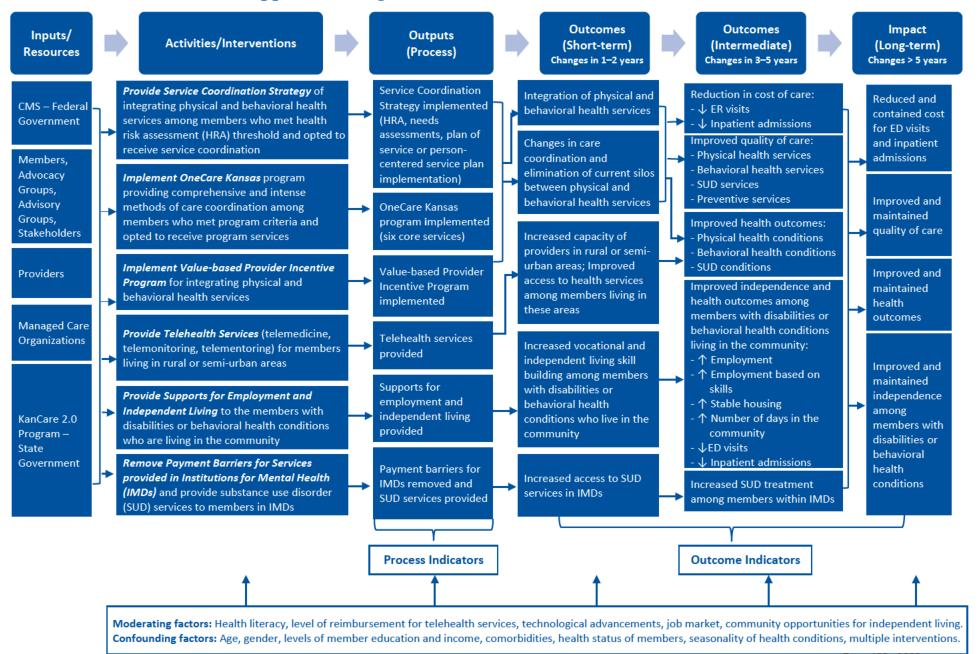
Appendices

Appendix 1: Logic Model for KanCare 2.0 Demonstration

Appendix 2: Detailed Summary of Performance Measures

Appendix 3: Detailed Discussion of Data Sources

Appendix 1: Logic Model for KanCare 2.0 Demonstration



Appendix 2: Detailed Summary of Performance Measures

Performance Measure	Steward	Denominator	Numerator	Unit of	Data Source
				Measure	
Annual Dental Visit (ADV)	NCQA	Medicaid members 2–20	Members 2–20 years of age who	Percentage	Medicaid Management
Percentage of members, 2–20 years, who had one or more		years of age.	had one or more dental visit with		Information System (MMIS)
dental visit with a dental practitioner during the			a dental practitioner during the		Encounter database; MMIS
measurement year.			measurement year.		Eligibility and Enrollment
					database; MCOs' member-
					level case management dat
					systems.
Adults' Access to Preventive/ Ambulatory Health Services	NCQA	Medicaid members 20 years	Members 20 years & older who	Percentage	Same as above.
(AAP)		& older.	had one or more ambulatory or		
Percentage of Medicaid members 20 years & older who had			preventive care visits during the		
an ambulatory or preventive care visit during the			measurement year.		
measurement year.					
Adolescent Well-Care Visits (AWC)	NCQA	Medicaid members 12–21	Members, 12–21 years, who had	Percentage	Same as above.
Percentage of Medicaid members, 12–21 years, who had at		years of age.	at least one comprehensive well-		
least one comprehensive well-care visit with a PCP or an			care visit with a PCP or an		
OB/GYN practitioner during the measurement year.			OB/GYN practitioner during the		
			measurement year.		
Follow-Up After Hospitalization for Mental Illness (FUH)	NCQA	Medicaid members, 6 years	A follow-up visit with a mental	Percentage	Same as above.
Percentage of discharges for members, 6 years & older, who		& older, who were	health practitioner within 7 days		
were hospitalized for treatment of selected mental illness or		hospitalized for treatment of	of discharge.		
intentional self-harm diagnoses & who had a follow-up visit		selected mental illness or			
with a mental health practitioner within 7 days after		intentional self-harm			
discharge.		diagnoses.			
Initiation and Engagement of Alcohol and Other Drug Abuse	NCQA	Initiation: Members who	Initiation: Members who began	Initiation:	Same as above.
or Dependence Treatment (IET)		were diagnosed with a new	initiation of AOD treatment	Percentage	
Percentage of adolescent and adult members with a new		episode of AOD abuse or	within 14 days of the index	Engagement:	
episode of alcohol or other drug (AOD) abuse or dependence		dependence during the first	episode start date (IESD).	Percentage	
who received:		10½ months of the	Engagement: Members who		
• Initiation of AOD treatment: % of members who initiate a		measurement year.	began initiation of AOD		
treatment through inpatient AOD admission, outpatient		Engagement: Members who	treatment within 14 days of IESD		
visit, intensive outpatient encounter or partial		were diagnosed with a new	& had two or more engagement		
hospitalization, telehealth or medication treatment within		episode of AOD during the	visits within 34 days after the		
14 days of the diagnosis.		first 10½ months of the	date of the initiation visit.		
 Engagement of AOD treatment: % of members who 		measurement year.	[Engagement visits will be		
initiated treatment and who are engaged in ongoing AOD			defined as per HEDIS		
treatment within 34 days of the initiation visit.			administrative specifications].		

Denominators and numerators will be defined and calculated as per *Healthcare Effectiveness Data and Information Set*® (HEDIS) 2020 Technical Specifications for Health Plans, NCQA, 2019. Performance Measures: Measures will be calculated for Intervention & Comparison Groups designed for the evaluation of *Service Coordination* strategy.

Table A2.1. Detailed Summary of Performance Performance Measure	Steward	Denominator	Numerator	Unit of Measure	Data Source
Antidepressant Medication Management (AMM)	NCQA	Effective Acute Phase Treatment:	Effective Acute Phase Treatment:	Percentage	MMIS Encounter
Percentage of members, 18 years and older, who	NCQA	Medicaid members, 18 years and	Medicaid members, 18 years and older,	Percentage	database; MMIS
were treated with antidepressant medication, had a		older, who were treated with	who were treated with antidepressant		Eligibility and
diagnosis of major depression & who remained on		antidepressant medication, had a	medication for at least 84 days (12 weeks),		Enrollment
an antidepressant medication treatment:		diagnosis of major depression.	beginning on the Index prescription Start		database; MCOs
• Effective Acute Phase Treatment: Percentage of		[Eligible population for	Date (IPSD) through 114 days after IPSD.		Member-level case
members who remained on an antidepressant		denominator will be defined as per	Effective Continuation Phase Treatment:		management data
medication for at least 84 days (12 weeks).		HEDIS administrative	Medicaid members, 18 years and older,		systems.
• Effective Continuation Phase Treatment:		specifications].	who were treated with antidepressant		,
Percentage of members who remained on an		Effective Continuation Phase	medication for at least 180 days (6		
antidepressant medication for at least 180 days (6		Treatment: Same as above.	months), beginning on IPSD through 231		
months).			days after IPSD.		
ED visits, observation stays, or inpatient	N/A	Members, 18 years & older,	Number (#) of ED visits, observation stays,	1,000 member-	Same as above.
admissions per 1,000 member-months for		enrolled in Medicaid for at least	or inpatient admissions for diabetic	months	
following conditions		one month (30 consecutive days)	ketoacidosis /hyperglycemia, or acute		
Diabetic Ketoacidosis/ Hyperglycemia, or		during the measurement period.	severe asthma, or hypertensive crisis, or		
Acute severe asthma, or			fall injuries, or substance use disorder, or		
Hypertensive crisis, or			mental health issues.		
Fall injuries, or					
• SUD, or					
Mental health issues					
Outpatient or professional claims for following	N/A	Members, 18 years & older,	# of Outpatient or professional claims for	1,000 member-	Same as above.
conditions:		enrolled in Medicaid for at least	diabetic retinopathy, or influenza, or	months	
Diabetic retinopathy, or		one month (30 consecutive days)	pneumonia, or shingles.		
Influenza, or		during the measurement period.			
Pneumonia, or					
• Shingles					
Emergency department visits per 1,000 member-	N/A	Members, 18 years & older,	# of ED visits during the measurement	1,000 member-	Same as above.
months		enrolled in Medicaid for at least	period.	months	
		one month (30 consecutive days)			
		during the measurement period.			
Inpatient Utilization—General	NCQA	Members, 18 years & older	# of acute inpatient discharges (excluding	Days per 1,000	Same as above.
Hospitalization/Acute Care (IPU), excluding		enrolled in Medicaid for at least	discharges for maternity admissions)	member-months	
maternity admissions		one month (30 consecutive days)	during the measurement period.		
		during the measurement period.			

Denominators and numerators will be defined and calculated as per *Healthcare Effectiveness Data and Information Set*® (HEDIS) 2020 Technical Specifications for Health Plans, NCQA, 2019. Performance Measures: Measures will be calculated for the Intervention and Comparison Groups designed for the evaluation of *Service Coordination Strategy*.

Table A2.2. Detailed Summary of Quantitative Perf				Harte of the	B-4- C
Performance Measure	Steward	Denominator	Numerator	Unit of Measure	Data Source
Annual Dental Visit (ADV)	NCQA	Medicaid members 2–20	Members 2–20 years of age	Percentage	MMIS Encounter database; MMIS
Percentage of Medicaid members, 2–20 years, who had		years of age.	who had one or more dental		Eligibility and Enrollment database;
one or more dental visit with a dental practitioner			visit with a dental practitioner		OneCare Kansas members' eligibility
during the measurement year.			during the measurement		participation database; MCOs
			year.		Member-level case management data
					systems.
Adults' Access to Preventive/Ambulatory Health	NCQA	Medicaid members 20	Members 20 years & older	Percentage	Same as above.
Services (AAP)		years & older.	who had one or more		
Percentage of Medicaid members 20 years & older who			ambulatory or preventive		
nad an ambulatory or preventive care visit during the			care visits during the		
measurement year.			measurement year.		
Adolescent Well-Care Visits (AWC)	NCQA	Medicaid members 12–21	Members, 12–21 years, who	Percentage	Same as above.
Percentage of Medicaid members, 12–21 years, who		years of age.	had at least one		
had at least one comprehensive well-care visit with a			comprehensive well-care visit		
PCP or an OB/GYN practitioner during the			with a PCP or an OB/GYN		
measurement year.			practitioner during the		
			measurement year.		
Follow-Up After Hospitalization for Mental Illness	NCQA	Medicaid members, 6 years	A follow-up visit with a	Percentage	Same as above.
(FUH)		& older, who were	mental health practitioner		
Percentage of discharges for members, 6 years & older,		hospitalized for treatment	within 7 days of discharge.		
who were hospitalized for treatment of selected mental		of selected mental illness			
Ilness or intentional self-harm diagnoses & who had a		or intentional self-harm			
follow-up visit with a mental health practitioner within		diagnoses.			
7 days after discharge. nitiation and Engagement of Alcohol and Other Drug	NICOA	Initiation: Members who	Initiation: Members who	Initiation:	Same as above.
Abuse or Dependence Treatment (IET)	NCQA		began initiation of AOD		Same as above.
Percentage of adolescent and adult members with a		were diagnosed with a new episode of AOD abuse from	treatment within 14 days of	Percentage	
new episode of alcohol or other drug (AOD) abuse or		January 1 – November 13	the index episode start date	Engagement: Percentage	
dependence who received:		of the measurement year.	(IESD).	Percentage	
Initiation of AOD treatment: Percentage of members		Engagement: Members	Engagement: Members who		
who initiate a treatment through inpatient AOD		who were diagnosed with a	began initiation of AOD		
admission, outpatient visit, intensive outpatient		new episode of AOD from	treatment within 14 days of		
encounter or partial hospitalization, telehealth or		January 1 – November 13	IESD & had two or more		
medication treatment within 14 days of the diagnosis.		of the measurement year.	engagement visits within 34		
• Engagement of AOD treatment: Percentage of		or the measurement year.	days after the date of the		
members who initiated treatment and who are			initiation visit. [Engagement		
engaged in ongoing AOD treatment within 34 days of			visits will be defined as per		
the initiation visit.			HEDIS administrative		
the initiation visit.			specifications].		

Denominators and numerators will be defined and calculated as per *Healthcare Effectiveness Data and Information Set*® (HEDIS) 2020 Technical Specifications for Health Plans, NCQA, 2019. Performance Measures: Measures will be calculated for the Intervention and Comparison Groups designed for the evaluation of *OneCare Kansas* program.

Table A2.2. Detailed Summary of Quantitativ			Performance Measure Steward Denominator Numerator Unit of Measure Data Source									
Antidepressant Medication Management	NCQA	Effective Acute Phase Treatment:	Effective Acute Phase Treatment:	Percentage	(MMIS Encounter							
AMM)	NCQA	Medicaid members, 18 years and	Medicaid members, 18 years and	Percentage	database; MMIS Eligibility							
Percentage of members, 18 years and older, who		older, who were treated with	older, who were treated with		and Enrollment database							
were treated with antidepressant medication,		antidepressant medication, had a	antidepressant medication for at least		OneCare Kansas member							
nad a diagnosis of major depression & who		diagnosis of major depression.	84 days (12 weeks), beginning on the		eligibility & participation							
remained on an antidepressant medication		[Eligible population for denominator	Index prescription Start Date (IPSD)		database; MCOs' membe							
treatment:		will be defined as per HEDIS	through 114 days after IPSD. Effective		level case management							
• Effective Acute Phase Treatment: Percentage		administrative specifications.]	Continuation Phase Treatment:		data systems.							
of members who remained on an		Effective Continuation Phase	Medicaid members, 18 years and		data systems.							
antidepressant medication for at least 84 days		Treatment: Same as above.	older, who were treated with									
(12 weeks).		Treatment same as above.	antidepressant medication for at least									
• Effective Continuation Phase Treatment:			180 days (6 months), beginning on									
Percentage of members who remained on an			IPSD through 231 days after IPSD.									
antidepressant medication for at least 180			in ob timough 251 days arter in 55.									
days (6 months).												
ED visits, observation stays, or inpatient	N/A	Members, 18 years & older, enrolled	Number (#) of ED visits, observation	1,000 member-	Same as above.							
admissions per 1,000 member-months for	IV/A	in Medicaid for at least one month	stays, or inpatient admissions for	months	Same as above.							
following conditions (Administrative):		(30 consecutive days) during the	diabetic ketoacidosis /hyperglycemia,	months								
Diabetic Ketoacidosis/ Hyperglycemia, or		measurement period.	or acute severe asthma, or									
• Acute severe asthma, or		medsarement periodi	hypertensive crisis, or fall injuries, or									
Hypertensive crisis, or			substance use disorder, or mental									
Fall injuries, or			health issues.									
SUD, or												
• Mental health issues												
Outpatient or professional claims for following	N/A	Members, 18 years & older, enrolled	# of Outpatient or professional claims	1,000 member-	Same as above.							
conditions:	IN/A	in Medicaid for at least one month	for diabetic retinopathy, or influenza,	months	Same as above.							
Diabetic retinopathy, or		(30 consecutive days) during the	or pneumonia, or shingles.	months								
Influenza, or		measurement period.	or prieditionia, or stilligies.									
Pneumonia, or		medsdrement period.										
-												
o Shingles Emergency department visits per 1,000	N/A	Members, 18 years & older, enrolled	# of ED visits during the measurement	1,000 member-	Same as above.							
member-months	IN/A	in Medicaid for at least one month	period.	months	Same as above.							
member-months		(30 consecutive days) during the	period.	IIIOIIIIIS								
		measurement period.										
nnationt Utilization—Conoral	NCOA	Members, 18 years & older, enrolled	# of acute inpatient discharges	Days por 1 000	Samo as abovo							
npatient Utilization—General Hospitalization/Acute Care (IPU), excluding	NCQA	in Medicaid for at least one month	(excluding discharges for maternity	Days per 1,000 member-	Same as above.							
			admissions) during the measurement	member- months								
maternity admissions.		(30 consecutive days) during the measurement period.	period.	months								

Denominators and numerators will be defined and calculated as per *Healthcare Effectiveness Data and Information Set*® (HEDIS) 2020 Technical Specifications for Health Plans, NCQA, 2019. Performance Measures: Measures will be calculated for the Intervention and Comparison Groups designed for the evaluation of OneCare Kansas program.

Table A2.3. Detailed Summary of Qualitative Performance Measures for OneCare Kansas Program								
Performance Measure	Steward	Unit of Measure	Data Source					
Learning needs identified by the OneCare Kansas Learning Collaborative.	N/A	Similar and dissimilar themes based on content and narrative analyses	OneCare Kansas Learning Collaborative reports.					
Processes to address the learning needs identified by the OneCare Kansas Learning Collaborative.	N/A	Similar and dissimilar themes based on content and narrative analyses	Same as above.					
Factors that facilitated the implementation of the OneCare Kansas program to achieve its goal.	N/A	Similar and dissimilar themes based on content and narrative analyses	Same as above.					
Barriers encountered in implementation of the OneCare Kansas program.	N/A	Similar and dissimilar themes based on content and narrative analyses	Same as above.					
Recommendations about how the quality of OneCare Kansas program can be further improved.	N/A	Similar and dissimilar themes based on content and narrative analyses	Same as above.					
Observations why this program was able to succeed or why it did not meet its goals.	N/A	Similar and dissimilar themes based on content and narrative analyses	Same as above.					
Additional qualitative measures will be examined based on the themes identified from the information obtained from the OneCare Kansas Learning Collaborative members.	N/A	Similar and dissimilar themes based on content and narrative analyses	Same as above.					
Qualitative data will be collected through OneCare Kansas Learning Collaborative reports.	•		•					

Qualitative data analysis procedures will be applied.

Table A2.4. Detailed Summary of Quantitative Performance Measures for KanCare 2.0 Hypothesis 1 – Value-Based Provider Incentive Program									
Performance Measure	Steward	Denominator	Numerator	Unit of Measure	Data Source				
Annual Dental Visit (ADV)	NCQA	Medicaid members 2–20	Members 2–20 years of age	Percentage	MCOs' administrative databases on				
Percentage of Medicaid members, 2–20 years, who had		years of age.	who had one or more dental		Value-Based Provider Incentive				
one or more dental visit with a dental practitioner			visit with a dental practitioner		Programs; MMIS Encounter database				
during the measurement year.			during measurement year.		MMIS Eligibility and Enrollment				
					database; MCOs' member-level case				
					management data systems; MCO				
					databases/ tables for Value-based				
					Provider Incentive Programs				
					performance measures.				
Adults' Access to Preventive/Ambulatory Health	NCQA	Medicaid members 20	Members 20 years & older	Percentage	Same as above.				
Services (AAP)		years & older.	who had one or more						
Percentage of Medicaid members 20 years & older who			ambulatory or preventive						
had an ambulatory or preventive care visit during the			care visits during the						
measurement year.			measurement year.						
Adolescent Well-Care Visits (AWC)	NCQA	Medicaid members 12-	Members, 12–21 years, who	Percentage	Same as above.				
Percentage of Medicaid members, 12–21 years, who		21 years of age.	had at least one						
had at least one comprehensive well-care visit with a			comprehensive well-care visit						
PCP or an OB/GYN practitioner during the			with a PCP or an OB/GYN						
measurement year.			practitioner during the						
			measurement year.						
Follow-Up After Hospitalization for Mental Illness	NCQA	Medicaid members, 6	A follow-up visit with a	Percentage	Same as above.				
(FUH)		years & older, who were	mental health practitioner						
Percentage of discharges for members, 6 years & older,		hospitalized for	within 7 days of discharge.						
who were hospitalized for treatment of selected mental		treatment of selected							
illness or intentional self-harm diagnoses & who had a		mental illness or							
follow-up visit with a mental health practitioner within		intentional self-harm							
7 days after discharge.		diagnoses.							
Initiation and Engagement of Alcohol and Other Drug	NCQA	Initiation: Members who	Initiation: Members who	Initiation:	Same as above.				
Abuse or Dependence Treatment (IET)		were diagnosed with a	began initiation of AOD	Percentage					
Percentage of adolescent and adult members with a		new episode of AOD	treatment within 14 days of	Engagement:					
new episode of alcohol or other drug (AOD) abuse or		abuse or dependence	the index episode start date	Percentage					
dependence who received:		during the first 10½	(IESD). Engagement:						
• Initiation of AOD treatment: Percentage of members		months of the	Members who began						
who initiate a treatment through inpatient AOD		measurement year.	initiation of AOD treatment						
admission, outpatient visit, intensive outpatient		Engagement: Members	within 14 days of IESD & had						
encounter or partial hospitalization, telehealth or		who were diagnosed	two or more engagement						
medication treatment within 14 days of the diagnosis.		with a new episode of	visits within 34 days after the						
 Engagement of AOD treatment: Percentage of 		AOD during the first 10½	date of the initiation visit.						
members who initiated treatment and who are		months of the	[Engagement visits defined as						
engaged in ongoing AOD treatment within 34 days of		measurement year.	per HEDIS administrative						
the initiation visit.			specifications].						

Denominators and numerators will be defined and calculated as per *Healthcare Effectiveness Data and Information Set*® (HEDIS) 2020 Technical Specifications for Health Plans, NCQA, 2019. Performance Measures: Measures will be calculated for the Intervention and Comparison Groups designed for the evaluation of Hypothesis 1.

Table A2.4. Detailed Summary of Quantit	Performance Measure Steward Denominator Numerator Unit of Measure Data Source									
Antidepressant Medication Management	NCQA	Effective Acute Phase Treatment: Medicaid	Effective Acute Phase	Percentage	MCOs' administrative					
AMM)	NCQA	members, 18 years and older, who were treated	Treatment: Medicaid	reiteiltage	databases on Value-Base					
Percentage of members, 18 years and older,		with antidepressant medication, had a diagnosis	members, 18 years and older,		Provider Incentive					
who were treated with antidepressant		of major depression. [Eligible population for	who were treated with		Programs; MMIS					
•		denominator will be defined as per HEDIS	antidepressant medication for		Encounter database;					
medication, had a diagnosis of major			•							
depression & who remained on an		administrative specifications].	at least 84 days (12 weeks),		MMIS Eligibility and					
antidepressant medication treatment:		Effective Continuation Phase Treatment: Same	beginning on the Index		Enrollment database;					
• Effective Acute Phase Treatment:		as above.	prescription Start Date (IPSD)		MCOs Member-level case					
Percentage of members who remained on			through 114 days after IPSD.		management data					
an antidepressant medication for at least			Effective Continuation Phase		systems; MCO databases,					
84 days (12 weeks).			Treatment: Medicaid		tables for Value-based					
• Effective Continuation Phase Treatment:			members, 18 years and older,		Provider Incentive					
Percentage of members who remained on			who were treated with		Programs performance					
an antidepressant medication for at least			antidepressant medication for		measures.					
180 days (6 months).			at least 180 days (6 months),							
			beginning on IPSD through 231							
			days after IPSD.							
ED visits, observation stays, or inpatient	N/A	Members, 18 years & older, enrolled in	Number (#) of ED visits,	1,000 member-	Same as above.					
admissions per 1,000 member-months for		Medicaid for at least one month (30 consecutive	observation stays, or inpatient	months						
following conditions:		days) during the measurement period.	admissions for diabetic							
o Diabetic Ketoacidosis/ Hyperglycemia, or			ketoacidosis /hyperglycemia,							
o Acute severe asthma, or			or acute severe asthma, or							
o Hypertensive crisis, or			hypertensive crisis, or fall							
o Fall injuries, or			injuries, or substance use							
o SUD, or			disorder, or mental health							
o Mental health issues			issues.							
Outpatient or professional claims for	N/A	Members, 18 years & older, enrolled in	# of Outpatient or professional	1,000 member-	Same as above.					
following conditions:	'	Medicaid for at least one month (30 consecutive	claims for diabetic retinopathy,	months						
Diabetic retinopathy, or		days) during the measurement period.	or influenza, or pneumonia, or							
o Influenza, or		, , ,	shingles.							
o Pneumonia, or										
o Shingles										
Emergency department visits per 1,000	N/A	Members, 18 years & older, enrolled in	# of ED visits during the	1,000 member-	Same as above.					
member-months	,	Medicaid for at least one month (30 consecutive	measurement period.	months						
		days) during the measurement period.								
Inpatient Utilization—General	NCQA	Members, 18 years & older, enrolled in	# of acute inpatient discharges	Days per 1,000	Same as above.					
Hospitalization/Acute Care (IPU), excluding		Medicaid for at least one month (30 consecutive	(excluding discharges for	member-	Same as above.					
maternity admissions.		days) during the measurement period.	maternity admissions) during	months						
muterinty administrations.		days, daring the measurement period.	the measurement period.	months						
	1 1 1 1	I ed as per Healthcare Effectiveness Data and Informa		10 11 6 11	lul pl					

Denominators and numerators will be defined and calculated as per Healthcare Effectiveness Data and Information Set® (HEDIS) 2020 Technical Specifications for Health Plans, NCQA, 2019. Performance Measures: Measures will be calculated for the Intervention and Comparison Groups designed for the evaluation of Hypothesis 1.

Performance Measure	Steward	Denominator	Numerator	Unit of Measure	Data Source
Identification of Alcohol and Other Drug Services (IAD) Percentage of members with an alcohol and other drug (AOD) claim who received chemical dependency services during the measurement year.	NCQA	Medicaid members with an AOD diagnosis during the measurement year.	Medicaid members with an AOD diagnosis who received a specific AOD-related service including inpatient, intensive outpatient or partial hospitalization, outpatient or medication treatment, ED visit, telehealth, or any service during the measurement year.	Percentage	MCOs' administrative databases on Value-Base Provider Incentive Programs; MMIS Encounter database; MMIS Eligibility and Enrollment database; MCOs' member-level cas management data systems; MCO databases tables for Value-based Provider Incentive Programs performance measures.
Follow-Up Care for Children Prescribed ADHD Medication (ADD) Percentage of children newly prescribed ADHD medication who had at least 3 follow-up care visits within 10-month period: • Initiation Phase: Percentage of members 6–12 years as of IPSD with an ambulatory prescription dispensed for ADHD medication, who had one follow-up visit with practitioner with prescribing authority during 30-day Initiation Phase. • Continuation & Maintenance (C&M) Phase: Percentage of members 6–12 years as of IPSD with an ambulatory prescription dispensed for ADHD medication, who remained on medication for at least 210 days and in addition to a visit in Initiation Phase, had at least two follow-up visits with practitioner within 270 days (9 months) after Initiation Phase ended.	NCQA	Initiation Phase: Children 6–12 years as of IPSD, with an ambulatory prescription dispensed for ADHD medication, and continually enrolled in Medicaid (120 days before IPSD through 30 days after IPSD). C&M Phase: Children 6–12 years as of IPSD, continually enrolled in Medicaid (120 days before IPSD through 300 days after IPSD) with an ambulatory prescription dispensed for ADHD medication, & who remained on medication for at least 210 days.	Initiation Phase: Eligible members with an outpatient, intensive outpatient or partial hospitalization follow-up visit with practitioner with prescribing authority within 30 days after the IPSD. C&M Phase: Eligible members with an outpatient, intensive outpatient or partial hospitalization follow-up visit with practitioner with prescribing authority within 30 days after the IPSD and at least two follow-up visits on different dates of service with any practitioner, from 31- 300 days (9 months) after IPSD.	Percentage	Same as above.
Use of Opioids at High Dosage (HDO) Proportion of members, 18 years and older, who received prescription opioids at a high dosage (average morphine milligram equivalent dose [MME] ≥90) for ≥15 total days during measurement period. Denominators and numerators will be defined and calculate	NCQA	Medicaid members, 18 years and older, who met following criteria: • Two or more opioid dispensing events on different dates of service; and • ≥15 total days covered by opioids.	Number of members whose average MME was ≥90 during treatment period.	Percentage	Same as above.

Denominators and numerators will be defined and calculated as per Healthcare Effectiveness Data and Information Set® (HEDIS) 2020 Technical Specifications for Health Plans, NCQA, 2019. Performance Measures: Measures will be calculated for the Intervention and Comparison Groups designed for the evaluation of Hypothesis 1.

Table A2.4. Detailed Summary of Quantitative Per	Table A2.4. Detailed Summary of Quantitative Performance Measures for KanCare 2.0 Hypothesis 1 – Value-Based Provider Incentive Program (Continued)									
Performance Measure	Steward	Denominator	Numerator	Unit of Measure	Data Source					
Use of Opioids from multiple providers (UOP)	NCQA	Medicaid members, 18 years and	Members who	Percentage	MCOs' administrative databases on					
Proportion of members, 18 years and older, receiving		older, who met following criteria:	received		Value-Based Provider Incentive					
prescription opioids for ≥15 days during measurement		 Two or more opioid dispensing 	prescriptions for		Programs; MMIS Encounter database;					
period who received opioids from multiple providers.		events on different dates of	opioids from four or		MMIS Eligibility and Enrollment					
Multiple Prescribers: Proportion of members		service; and	more different		database; MCOs' member-level case					
receiving prescriptions for opioids from four or more		 ≥15 total days covered by 	providers during the		management data systems; MCO					
different providers during the measurement year.		opioids.	measurement year		databases/ tables for Value-based					
					Provider Incentive Program performance					
					measures.					
Mental Health Utilization (MPT)	NCQA	Medicaid members with a	Members who	Percentage	Same as above					
Percentage of members receiving mental health		diagnosis of mental illness during	received mental							
services (inpatient, intensive outpatient or partial		the measurement year.	health services)							
hospitalization, outpatient, ED, telehealth, or any			during the							
service) during the measurement year.			measurement year.							
MCO-specified measures on effectiveness of their	TBD	TBD	TBD	TBD	MCO measured data.					
value-based purchasing program on increasing										
physical and behavioral health service integration.										
To be Determined (TBD)										
		0.00 60 0 0 0 0	(.' 0 .0 (UEDIO)	0000 T 1 10 10	the first telephone and a					

Denominators and numerators will be defined and calculated as per Healthcare Effectiveness Data and Information Set® (HEDIS) 2020 Technical Specifications for Health Plans, NCQA, 2019. Performance Measures: Measures will be calculated for the Intervention and Comparison Groups designed for the evaluation of Hypothesis 1.

Table A2.5. Detailed Summary of Qualitative Performance Measures fo	or KanCare	2.0 Hypothesis 1 – Value-Based Provider Ind	centive Program
Performance Measure	Steward	Unit of Measure	Data Source
Factors that facilitated the implementation of the Value-Based Provider	N/A	Similar and dissimilar themes based on	Online provider survey and key informant
Incentive Program.		content and narrative analyses	interviews of the providers participating in the
			Value-Based Provider Incentive Program.
Barriers encountered in implementing the Value-Based Provider Incentive	N/A	Similar and dissimilar themes based on	Same as above.
Program.		content and narrative analyses	
Recommendations about ways to further improve the Value-Based Provider	N/A	Similar and dissimilar themes based on	Same as above.
Incentive Program.		content and narrative analyses	
Recommendations about ways to remove barriers encountered in the	N/A	Similar and dissimilar themes based on	Same as above.
implementation of the Value-Based Provider Incentive Program.		content and narrative analyses	
Observations why this program was able to succeed or why it did not meet its	N/A	Similar and dissimilar themes based on	Same as above.
goals.		content and narrative analyses	
Additional qualitative measures based on the themes identified from the	N/A	Similar and dissimilar themes based on	Same as above.
survey and Key informant interviews.		content and narrative analyses	
•		content and narrative analyses	

Qualitative data will be collected through online provider survey and/or key-informant interviews with the providers participating in the Value-Based Provider Incentive Program. Qualitative data analysis procedures will be applied.

Table A2.6. Detailed Summary of Performance Measures for KanCare 2.0 Hypothesis 2 – Provision of Supports for Employment & Independent Living to the Members with Disabilities and the Behavioral Health Conditions who are Living in the Community

Performance Measure	Steward	Denominator	Numerator	Unit of Measure	Data Source
Current employment status.	N/A	Study Population (members living in the community & receiving behavioral health services or HCBS services in the PD, I/DD, and BI waiver programs who opted for service coordination & potentially needing employment or independent living supports).	Members in study population who are currently employed.	Percentage	MMIS Encounter database; MMIS Eligibility and Enrollment database; MCOs' member-level case management data systems.
Percentage of members who felt they were employed based on their skills and knowledge (if employed).	N/A	Members in study population who are currently employed.	Members who are currently employed & felt they were employed based on their skills and knowledge.	Percentage	Same as above.
Percentage of members with stable housing – number of addresses member lived in the past year.	N/A	Members in study population.	Members with one or two addresses in the past year.	Percentage.	Same as above.
Current legal problems (e.g., probation, parole, arrests).	N/A	Members in study population.	Members with no current legal problems.	Percentage	Same as above.
Number of days in the community.	N/A	N/A	Average # of days members live in the community.	Days in the community	Same as above.
Percentage of members who worried about paying bills.	N/A	Members in study population.	Members who worried about paying bills.	Percentage	Same as above.
ED visits per 1,000 member-months.	N/A	Members in study population (enrolled in Medicaid for at least 30 consecutive days during the measurement period).	# of ED visits during the measurement period.	1,000 member- months	Same as above.
Inpatient hospitalizations (excluding discharges for maternity admissions) per 1,000 member-months.	N/A	Members in study population (enrolled in Medicaid for at least 30 consecutive days during the measurement period).	# of acute inpatient discharges during the measurement period.	1,000 member- months	Same as above.

Study Population includes members living in the community & receiving behavioral health services or HCBS services in the PD, I/DD, and BI waiver programs who opted for service coordination & potentially needing employment or independent living supports.

Performance Measure	Steward	Denominator	Numerator	Unit of Measure	Data Source
Telemedicine					
Percentage of telemedicine services received by the	N/A	Medicaid members	Number (#) of telemedicine	Percentage	MMIS Encounter database;
members living in the rural or semi-urban areas (potential		living in the rural or	services received by the members		MMIS Eligibility and Enrollment
stratification by service, specialty type, or diagnosis).		semi-urban areas.	living in the rural or semi-urban		database.
			areas.		
Number of receiving sites for telemedicine services in the	N/A	N/A	# of receiving sites for	Sites	Same as above.
rural and semi-urban areas. (potential stratification by			telemedicine services in the rural		
service, specialty type, or diagnosis).			and semi-urban areas.		
Percentage of members living in the rural or semi-urban	N/A	Medicaid members	Medicaid members living in the	Percentage	Same as above.
areas who received telemedicine services (potential		living in the rural or	rural or semi-urban areas who		
stratification by service, specialty type, or diagnosis).		semi-urban areas.	received telemedicine services.		
Number of paid claims with selected procedure codes	N/A	N/A	Number of paid claims with	Paid claims	Same as above.
(stratified by area, mode of delivery, and provider specialty).			selected procedure codes.		
Number of members with selected diagnosis (e.g., speech-	N/A	Medicaid members	Number of members with	1,000 members	Same as above.
language pathology) per 1,000 members.		living in the rural or	selected diagnosis (e.g., speech-		
		semi-urban areas.	language pathology).		
Telemonitoring					
Percentage of members living in the rural and semi-urban	N/A	Medicaid members	Medicaid members living in the	Percentage	Same as above.
areas who received telemonitoring services (stratification by		living in the rural or	rural or semi-urban areas who		
service, specialty type, or diagnosis).		semi-urban areas.	received telemonitoring services.		
Number of telemonitoring services provided to members	N/A	N/A	# of telemonitoring services	Telemonitoring	Same as above.
living in the rural and semi-urban areas.			received by the members living in	services	
			the rural or semi-urban areas.		
Number of providers monitoring health indicator data	N/A	N/A	# of providers monitoring health	Providers	Same as above.
transmitted to them by the members receiving			indicator data transmitted to		
telemonitoring services.			them by the members receiving		
			telemonitoring services.		
Other appropriate measures related to specific	To be	TBD	TBD	TBD	TBD
telemonitoring strategies implemented for the members	determined				
living in the rural and semi-urban areas.	(TBD)				

Table A2.8. Detailed Summary of Qualitative Performance Measures for KanCare 2.0 Hypothesis 3 – Use of Telehealth Services (Telemedicine; Telemonitoring)					
Performance Measure	Steward	Unit of Measure	Data Source		
Factors that facilitated the use of telemedicine and/or	N/A	Similar and dissimilar themes based	Online provider survey and/or key-informant interviews with the providers		
telemonitoring services for the Medicaid members.		on content and narrative analyses.	who submitted claims for telemedicine and/or telemonitoring services.		
Barriers encountered in using telemedicine and/or	N/A	Similar and dissimilar themes based	Online provider survey and/or key-informant interviews with the providers		
telemonitoring services for the Medicaid members.		on content and narrative analyses.	who submitted claims for telemedicine and/or telemonitoring services.		
Recommendations about how to further improve the use of	N/A	Similar and dissimilar themes based	Online provider survey and/or key-informant interviews with the providers		
telemedicine and/or telemonitoring services.		on content and narrative analyses.	who submitted claims for telemedicine and/or telemonitoring services.		
Recommendations about how to remove barriers encountered in	N/A	Similar and dissimilar themes based	Online provider survey and/or key-informant interviews with the providers		
using telemedicine and/or telemonitoring services.		on content and narrative analyses.	who submitted claims for telemedicine and/or telemonitoring services.		
Observations why the use of telemedicine and/or telemonitoring	N/A	Similar and dissimilar themes based	Online provider survey and/or key-informant interviews with the providers		
services succeeded or did not succeed in increasing the access to		on content and narrative analyses.	who submitted claims for telemedicine and/or telemonitoring services.		
care for the Medicaid members in rural and semi-rural areas.					
Additional qualitative measures based on the themes identified	N/A	Similar and dissimilar themes based	Online provider survey and/or key-informant interviews with the providers		
from the survey and key informant interviews.		on content and narrative analyses.	who submitted claims for telemedicine and/or telemonitoring services.		

Qualitative data will be collected through online provider survey and/or key-informant interviews with the providers who submitted claims for telemedicine and/or telemonitoring services. Qualitative data analysis procedures will be applied.

Performance Measure	Steward	Denominator	Numerator	Unit of Measure	Data
					Source
Prenatal and Postpartum Care (PPC) Percentage of deliveries of live births on or between October 8 of the year prior to measurement year and October 7 of the measurement year: • Timeliness of Prenatal Care: Percentage of deliveries that received a prenatal care visit in the first trimester, on or before the enrollment start date or within 42 days of enrollment in the organization. • Postpartum Care: Percentage of deliveries that had a postpartum visit on or between 7 & 84 days after delivery.	NCQA	Number (#) of deliveries of live births on or between October 8 of the year prior to measurement year and October 7 of the measurement year among women continually enrolled in Medicaid.	 A prenatal care visit in the first trimester, on or before the enrollment start date or within 42 days of enrollment. A postpartum care visit on or between 7 and 84 days after delivery. 	Percentage	MCO HEDIS
Comprehensive Diabetes Care (CDC) Percentage of members 18-75 years of age with diabetes (type 1 and type 2) who had each of the following: • Hemoglobin A1c (HbA1c) testing; • HbA1c poor control (>9.0%); • HbA1c control (<8.0%); • Eye exam (retinal) performed; • Medical attention for Nephropathy; • BP control (<140/90 mm Hg).	NCQA	Members 18- 75 years of age with diabetes (type 1 and type 2) enrolled in Medicaid during the measurement year.	HbA1c testing: A HbA1c test performed during the measurement year. HbA1c poor control (>9.0%): Most recent HbA1c level is >9.0% or is missing a result, or if test was not done during the measurement year. HbA1c control (<8.0%): Most recent HbA1c level is <8.0%. Eye exam (retinal) performed: A retinal or dilated eye exam by eye care professional in the measurement year or a negative retinal or dilated eye exam in the year prior to measurement year or bilateral eye enucleation any time during the member's history through December 31 of the measurement year. Medical attention for Nephropathy: a nephropathy screening or monitoring test or evidence of nephropathy documented. BP control (<140/90 mm Hg): a member with most recent reading of BP <140/90 mm Hg taken during outpatient visit or a nonacute inpatient encounter during the measurement year.	Percentage	Same as above.

Denominators and numerators will be defined and calculated as per Healthcare Effectiveness Data and Information Set® (HEDIS) 2020 Technical Specifications for Health Plans, NCQA, 2019. HEDIS Measures: Measures will be calculated for the eligible KanCare 2.0 population and associated strata. CAHPS, MH and HCBS-CAHPS Survey measures will be calculated for eligible KanCare 2.0 population.

Table A2.9. Detailed Summary of Performance Measures for Monitoring of Overall KanCare 2.0 Program (Continued)					
Performance Measure	Steward	Denominator	Numerator	Unit of Measure	Data Source
Smoking and Tobacco Cessation	N/A	Number of	Advice to quit smoking or using tobacco by a doctor or	Percentage	CAHPS
Measure is based on the following Consumer Assessment of the		survey	other health provider: Current smokers who		Survey.
Healthcare Providers and Systems (CAHPS) Survey questions:		respondents	always/usually receive the advice.		
• Do you now smoke cigarettes or use tobacco: every day, some		who currently	Medication recommended or discussed by a doctor or		
days, or not at all?		smoke	health provider to assist with quitting smoking or using		
If response is "every day" or "some days":		cigarettes or	tobacco: Current smokers to whom a doctor or health		
• In the last 6 months, how often were you advised to quit		use tobacco	provider always/usually/sometimes recommended or		
smoking or using tobacco by a doctor or other health provider in		every day or	discussed medication.		
your plan?		some days.	Doctor or health provider discussed or provided methods		
• In the last 6 months, how often was medication recommended			and strategies other than medication to assist with		
or discussed by a doctor or health provider to assist you with			quitting smoking or using tobacco: Current smokers with		
quitting smoking or using tobacco?			whom a doctor or health provider		
• In the last 6 months, how often did your doctor or health			always/usually/sometimes discussed or provided methods		
provider discuss or provide methods and strategies other than			and strategies other than medication.		
medication to assist you with quitting smoking or using tobacco?					
Improved ability to handle daily life and deal with crisis	N/A	Number of	My child is better at handling daily life: Number of	Percentage	MH Survey.
Measure is based on the following Mental Health (MH) Survey		survey	responses marked "Strongly Agree" or "Agree."		
questions:		respondents	My child is better to cope when things go wrong:		
Youth: As a direct result of the services my child and/or family		with	Number of responses marked "Strongly Agree" or		
received:		responses	"Agree."		
My child is better at handling daily life.		"Strongly	I deal effectively with daily problems: Number of		
My child is better to cope when things go wrong.		Agree,"	responses marked "Strongly Agree" or "Agree."		
Adults: As a direct result of the services I received:		"Agree,"	I am better able to deal with crisis: Number of responses		
I deal effectively with daily problems.		"Disagree," or	marked "Strongly Agree" or "Agree."		
I am better able to deal with crisis.		"Strongly			
		Disagree."			
Social and Community Engagement	N/A	Number of	Ability to get together with family who live nearby:	Percentage	HCBS -
Measure is based on the following HCBS – CAHPS Survey		eligible	Number of responses marked "Always"		CAHPS
questions:		survey	Ability to get together with friends who live nearby:		Survey.
 Ability to get together with family who live nearby; 		respondents.	Number of responses marked "Always"		
 Ability to get together with friends who live nearby; 			Ability to do things in the community: Number of		
Ability to do things in the community;			responses marked "Always"		
Have enough help from staff to do things in the community;			Have enough help from staff to do things in the		
Decided what to do with your time each day;			community: Number of responses marked "Yes"		
Decided when to do things each day.			Decided what to do with your time each day: Number		
			of responses marked "Yes"		
			Decided when to do things each day: Number of		
			responses marked "Yes"		

Denominators and numerators will be defined and calculated as per Healthcare Effectiveness Data and Information Set® (HEDIS) 2020 Technical Specifications for Health Plans, NCQA, 2019. HEDIS Measures will be calculated for the KanCare 2.0 population and associated strata. CAHPS, MH and HCBS-CAHPS Survey measures will be calculated for eligible KanCare 2.0 population.

Appendix 3: Detailed Discussion of Data Sources

Table A3.1. Detailed Discussion of Data Sources for KanCare 2.0 Evaluation Design (Service Coordination Strategy; OneCare Kansas program; Hypothesis 1, Hypothesis 2 and Hypothesis 3) **Data Source** Type of Data Provided Description of Data Efforts for Cleaning/Validation of Data Quality/Limitations of Data Source by the Data Source Source Medicaid Claims and Encounter/claims • MMIS member demographics, enrollment, & encounter Encounters submitted to the State by MCOs are records of data submitted to Management Encounters. data obtained from the database will be reviewed for the billed claims MCOs receive from providers for service Information the State by MCOs missing values, duplicate values, inconsistent patterns, & payment. Administrative claims and encounter data are System (MMIS) used to support outliers to ensure quality & appropriateness of data for routinely used in HEDIS and other performance Encounter HEDIS® and HEDIS®analyses of performance measures required by the measurement. These data sources will be used in the database. like performance, evaluation design. evaluation to determine changes in access to services, Medication Assisted • Encounter data related pay-for-performance metrics are quality of care, and health outcomes. Most of the measures Treatment, service validated annually by KFMC as a part of their validation of selected for assessment of the evaluation questions are utilization, and cost all pay-for-performance metrics. validated and widely used for this purpose. metrics for all · For applying statistical procedures for analysis of Data are generally considered complete if one quarter is enrollees. performance measures, a final dataset with all required allowed for claims processing and encounter submission. variables will be created by merging data variables There are known gaps in MCO submission of pharmacy obtained from the MMIS database with data from other encounters. data sources. There is known inconsistency in the population of the MCO claim status field for zero-dollar paid claims. Medicaid Eligibility & Eligibility & MMIS Eligibility • Data variables obtained from MMIS Eligibility and • Enrollment records include beginning and end dates for and Enrollment Enrollment data. enrollment detail Enrollment database will be merged with data from other eligibility periods. database. for Medicaid data sources to create a final database for applying MCOs receive updated MMIS Eligibility and Enrollment data members used to statistical procedures for analysis of performance daily. determine enrollee measures. aid category and stratify data into subgroups. MCOs' member-Administrative data on Member-level data • Data on health screening scores & service coordination In the first year, MCOs are establishing the health screening level case health screening maintained by obtained from the MCOs will be reviewed for missing and service coordination strategies; the database may not scores & service management MCOs within their values, duplicate values, inconsistent patterns, and capture information on all members. coordination. data systems. specific case outliers to ensure quality and appropriateness of data. MCOs have different case management systems, which may management data The data will be used for creation of intervention and be a barrier to aggregating data. systems. comparison groups, as well as for analyses of performance measures required by the evaluation design. • Data variables obtained from MCOs' member-level case management data systems will be merged with data from other data sources to create a final database for applying statistical procedures for analysis of performance measures.

Data Sources will provide data for creation of intervention and comparison groups, stratification into subgroups, and calculation of denominators & numerators of the performance measures for

implementation of one or multiple components of KanCare Evaluation Design.

Appendix 3: Detailed Discussion of Data Sources (Continued)

Table A3.1. Detailed Discussion of Data Sources for KanCare 2.0 Evaluation Design (Service Coordination Strategy; OneCare Kansas program; Hypothesis 1, Hypothesis 2 and Hypothesis 3) – Continued

Hypothesis 3) – Con	Type of Data Provided	Description of Data Source	Efforts for Cleaning/Validation of Data	Quality/Limitations of Data Source	
Data Source	by the Data Source	Description of Data Source	Enorts for Cleaning, validation of Data	Quanty/Elimitations of Data Source	
OneCare Kansas eligibility & participation database.	Administrative data on OneCare Kansas eligibility and participation.	Eligibility and participation details for KanCare 2.0 members for the OneCare Kansas program used for determining groups.	Record counts will be trended to assess data completeness. Data variables obtained from database will be merged with data from other data sources to create a final database for applying statistical procedures for analysis of performance measures.	In the first year, the OneCare Kansas program will be establishing the data collection system and the database may not capture all information for members.	
OneCare Kansas Learning Collaborative reports	Qualitative data will be collected from the OneCare Kansas Learning Collaborative.	The Learning Collaborative reports will provide information on evolving learning needs for continual quality improvement of OneCare Kansas system. Learning Collaborative will include multiple program components to support provider implementation of OneCare Kansas program.	 Information from the OneCare Kansas Learning Collaborative reports will be reviewed for completeness and clarity. Themes will be identified to understand learning needs of the partners and ways to improve the quality of program. 	Over the five-year period, changes may occur in the collection process for the report information.	
MCOs' administrative databases on Intervention and comparison Provider Incentive Programs.	Data on providers participating and not participating in the Intervention and comparison Provider Incentive Program	MCOs' administrative databases providing detailed provider data for identification of providers participating and not participating in the Intervention and comparison Provider Incentive Program for creation of the intervention & comparison groups & for subgroup stratification.	Record counts will be trended to assess data completeness. Data variables obtained from database will be merged with data from other data sources to create a final database for applying statistical procedures for analysis of performance measures.	 In the first year, MCOs are establishing the Intervention and comparison Provider Incentive Program and the database may not capture information on all members. MCOs have different case management systems, which may be a barrier to aggregating data. 	
MCO databases/ tables for the intervention and comparison Provider Incentive Program performance measures.	MCO measured effectiveness measures for intervention and comparison Provider Incentive Programs.	MCO databases/tables providing data for performance measures assessing effectiveness of the intervention and comparison Provider Incentive Programs.	 Data validation will be a responsibility of the MCOs. Data variables obtained from MCO databases/tables for intervention and comparison Provider Incentive Program performance measures will be merged with data from other data sources to create a final database for applying statistical procedures for analysis of performance measures. 	Each MCO may have different provider incentives, metrics, and reporting periods. This may prevent aggregation of results across MCOs.	
Online provider survey of the providers participating in intervention and comparison Provider Incentive Programs.	Qualitative data to understand the facilitating factors & barriers and recommendations from providers to make the program successful in achieving its goal.	Online provider survey will be conducted to collect qualitative information from the providers participating in the intervention and comparison Provider Incentive Programs.	 Information from the online provider survey will be reviewed for completeness & clarity. Themes will be identified to understand facilitating factors & barriers and ways make the program successful in achieving its goal. 	Low response rate of the survey is a potential barrier to evaluation. Three MCOs may not start the program at the same time, therefore all providers may not have same amount of time and experience with the program. This may cause complexity in identifying similar and dissimilar themes from the survey data.	

Data Sources will provide data for creation of intervention and comparison groups, stratification into subgroups, and calculation of denominators & numerators of the performance measures for implementation of one or multiple components of KanCare Evaluation Design.

Appendix 3: Detailed Discussion of Data Sources (Continued)

Table A3.1. Detailed Discussion of Data Sources for KanCare 2.0 Evaluation Design (Service Coordination Strategy; OneCare Kansas program; Hypothesis 1, Hypothesis 2 and Hypothesis 3) - Continued **Data Source** Type of Data **Description of Data Source** Efforts for Cleaning/Validation of Data Quality/Limitations of Data Source Provided by the Data Source **Key informant** Qualitative data to Key informant interviews will · Information from the key informant interviews will be • Few providers may participate in the interviews from a explore reasons why explore further in-depth the reviewed for completeness & clarity. interviews. sample of the this program themes identified through the · The in-depth information on the themes identified • Three MCOs may not start the program at providers succeeded or why it provider survey to assess the through provider interviews will be summarized. the same time, therefore all providers may participating in the did not meet its reasons why this program not have same amount of time and intervention and goals. succeeded or why it did not experience with the program. This may comparison Provider meet its goals. cause complexity in identifying similar and Incentive Programs. dissimilar themes from the survey data. Appropriate data TBD TBD TBD TBD sources for measures identified later in accordance with specific telehealth strategies Online Provider Qualitative data on Online Provider Survey will be Information from the Online Provider Survey will be Few providers may participate in the Survey to collect facilitators & barriers conducted to collect qualitative reviewed for completeness & clarity. survev. qualitative in using telemedicine information on facilitators & Themes will be identified to understand facilitating factors • Time consuming process. information from the &/or telemonitoring barriers encountered by the & barriers and ways make the program successful in As providers may not start using providers using services & how the providers in using telemedicine achieving its goal. telemedicine &/or telemonitoring services telemedicine &/or use of these services &/or telemonitoring services at the same time, therefore may not have telemonitoring increases access to among members living in rural same amount of time and experience in or semi-urban areas; & how the services care in rural or semiusing these services. This may cause use of these services increases urban areas. complexity in identifying similar and the access to care in rural or dissimilar themes from the survey data. semi-urban areas. Key informant Qualitative data to Key Informant interviews will • Information from the key informant interviews will be Inadequate number of providers interviews from a explore reasons why explore further in-depth the reviewed for completeness & clarity. participating in the survey. sample of the use of telemedicine themes identified through The in-depth information on the themes identified Time-consuming process. providers using &/or telemonitoring provider survey to assess the through provider interviews will be summarized. • As all three MCOs may not start the telemedicine &/or was succeeded or reasons why telemedicine &/or program at the same time, therefore all telemonitoring not succeeded in telemonitoring was succeeded providers may not have same amount of services increasing the access or not succeeded in increasing time and experience with the program. the access to care. to care. This may cause complexity in exploring indepth information of the program.

Data Sources will provide data for creation of intervention and comparison groups, stratification into subgroups, and calculation of denominators & numerators of the performance measures for implementation of one or multiple components of KanCare Evaluation Design.

Appendix 3: Detailed Discussion of Data Sources (Continued)

Data Source	Type of Data Provided by the Data Source	Description of Data Source	Efforts for Cleaning/Validation of Data	Quality/Limitations of Data Source
HEDIS data from MCOs.	Data for HEDIS performance measures.	Member-level detail tables for HEDIS measures submitted by the MCOs.	Comparison of numerator and denominator counts to NCQA-certified compliance audit results. Files provide numerator and denominator values for stratified HEDIS results. The MCOs subcontract with HEDIS Certified Auditors to validate their HEDIS data for NCQA submission. KFMC subcontracts with a different HEDIS Certified Auditor to conduct validation of MCO HEDIS data; CMS validation protocols are followed.	 Data Quality is closely monitored by the MCOs and EQRO. MCOs use NCQA Certified HEDIS software to calculate HEDIS measures and submit data to NCQA as part of their NCQA accreditation requirement. Data become available seven months after the measurement year. This can affect the availability of data for conducting the evaluation for the entire five-year period of the demonstration.
Consumer Assessment of the Healthcare Providers and Systems (CAHPS) Survey	Member survey data	Survey results on consumer reported experiences with healthcare. Member-level data are not available.	 Validated by KFMC following CMS protocols. Trend analysis will be performed. 	 MCOs use NCQA Certified CAHPS vendors to conduct the survey and submit data to NCQA as part of their NCQA accreditation requirement. Member-level results are not available.
Mental Health Survey	Member survey data	Member-level data are available.	Trend analysis will be performed.	Member-level data are available. However, sample sizes restrict subgroup analysis.
HCBS- CAHPS Survey	Member survey data	Member-level data are available.	Trend analysis will be performed.	Member-level data are available. However, sample sizes restrict subgroup analysis.

Attachments

Attachment 1: Independent Evaluator

Attachment 2: Evaluation Budget

Attachment 3: Timeline and Major Milestones

Attachment 1: Independent Evaluator

KDHE has arranged to contract with the Kansas External Quality Review Organization (EQRO), Kansas Foundation for Medical Care (KFMC), to conduct the evaluation of KanCare 2.0 at the level of detail needed to research the approved hypotheses. They have agreed to conduct the demonstration

evaluation in an independent manner in accord with the CMS-approved draft Evaluation Design. KFMC has over 45 years of demonstrated success in carrying out both Federal and State healthcare quality related contracts. They have provided healthcare quality improvement, program evaluation, review, and other related services including the following:

- Kansas Medicaid Managed Care EQRO since 1995 (over 24 years).
- CMS quality improvement organization (QIO) or QIO-Like entity since 1982 (38 years).
- Utilization Review/Independent Review Organization for the Kansas Insurance Department since 2000 (19 years) and for five other states.

KFMC is accredited as an Independent Review Organization (IRO) through URAC (formerly known as the Utilization Review Accreditation Commission). The URAC Accreditation process is a rigorous, independent evaluation, ensuring that organizations performing IRO services are free from conflicts of interest and have established qualifications for reviewers. Furthermore, through their sub-contract with the Great Plains Quality Innovation Network (a prime CMS contractor), KFMC submits an annual Organizational Conflict of Interest (OCI) certificate to CMS. KFMC considers ethics and compliance an integral part of all their business decisions and the services they provide. The KFMC Corporate Compliance Program supports the commitment of KFMC to conduct its business with integrity and to comply with all applicable Federal and State regulations, including those related to organizational and personal conflicts of interest. The KFMC compliance program ensures potential, apparent, and actual organizational and personal conflicts of interest (PCI) will be identified, resolved, avoided, neutralized, and/or mitigated.

Prior to entering into any contract, KFMC evaluates whether the identified entity or the work presents an actual, potential, or apparent OCI with existing KFMC contracts. KFMC will not enter into contracts that are an OCI. If it is undetermined whether the new work could be a conflict of interest with their EQRO and independent evaluation responsibilities, KFMC will discuss the opportunity with KDHE, to determine whether a conflict would exist. In some cases, an approved mitigation strategy may be appropriate.

All Board members, managers, employees, consultants and subcontractors receive education regarding conflicts of interest and complete a CMS developed PCI Disclosure Form. Disclosures include the following:

- Relationships with Insurance Organizations or Subcontractor of Insurance Organizations
- Relationships with Providers or Suppliers Furnishing Health Services Under Medicare
- Financial Interests in Health Care Related Entities
- Investments in Medical Companies, Healthcare or Medical Sector Funds
- Governing Body Positions

This area intentionally left blank

Attachment 2: Evaluation Budget

Job Description	Description of Services	FTE	Cost
Researchers: • Epidemiologist Consultant (MBBS, PhD, MPH) • Senior Health Data Analyst (PhD, MA)	 Work with State and MCOs defining and developing measures (>65 measures with multiple indicators each). Work with State and MCOs on data collection tools, databases, and reports. Obtain data; review for missing values, inconsistent patterns, and outliers to ensure quality and appropriateness of data. Create final dataset for each measure merging data from various sources. Examine homogeneity of the demographic characteristics of the members in Intervention and Comparison Group 2 for applicable study. Conduct analysis according to the design, including trend, comparison, and regression analysis as appropriate. Interpret analysis at least annually and create interim and summative reports. 	.93	\$120,000
Analyst and Programmers Ouality Review Analyst (RN) Programmer	Assists Researchers with steps noted above. Assist with case record review as needed, ensuring inter-rater-reliability. DSRIP evaluation.	.29	\$35,680
Contract and Project Managers: • EQRO Director (RN, BSN, MSW, CCEP) • Project Manager (LMSW) Project Specialist • Administrative support	 Work with State and MCOs defining and developing measures. Work with State and MCOs on data collection tools, databases, and reports. Oversee evaluation operations and timelines to ensure deliverables are met. Provider routine monthly or quarterly updates to KDHE regarding evaluation progress. Assist with interpretation of data findings. Assist with interim and summation report writing, Facilitate communications with the Researchers, State, and MCOs as needed. Assist with case record review as needed, ensuring inter-rater-reliability. DSRIP evaluation. Provide administrative support for report development and submission. 	.13	\$22,681
Administrative supportData entry	 development and submission. Assist with data abstraction or data entry as needed/appropriate. 		
	n June 2025 (6 years); June 2025 is the due date of Draft after the end of the demonstration date of December	1.5	\$189,856

Attachment 3: Timeline and Major Milestones

Deliverable/Activity	Due Date(s)
Initiate meetings with EQRO/State/MCOs to finalize study measures, determining data sources.	July 31, 2019
Conduct meetings at least quarterly (more frequently in first year) with EQRO/State/MCOs to review and discuss data sources, reports, and findings.	To be determined
Quarterly update of KanCare 2.0 Evaluation progress.	August 31; November 30; February 28; May 31
Annual progress report of KanCare 2.0 Evaluation and key findings.	By April 1
Draft Interim Evaluation Report, in accordance with Attachment N (Preparing the Evaluation Report) of the STCs, will discuss evaluation progress and findings to date.	One year prior to the end of the demonstration (December 2022), or with renewal application (to be determined)
Final Interim Evaluation Report.	60 days after receipt of CMS comments
Draft Summative Evaluation Report in accordance with Attachment N of the STCs.	18 months from the end of the demonstration (June 2025)
Final Summative Evaluation Report.	60 calendar days after receipt of CMS comments

This area intentionally left blank

References

- Kansas Department of Health & Environment. KanCare 2.0 Section 1115 Demonstration Renewal Application: Final Submission to CMS. Topeka, KS: KDHE; 2018. Submitted December 20, 2017.
 <a href="https://www.kancare.ks.gov/docs/default-source/about-kancare/kancare-renewal-forums/kancare-renewal-forums/kancare-renewal-kancare-2-0-demonstration-renewal-application-(002).pdf?sfvrsn=76194a1b 4.
- 2. Mayhew M. *Approval letter for KanCare 2.0 Section 1115 Demonstration* (Proj. No. 11-W-00283/7). Baltimore, MD: CMS; 2018. https://www.kancare.ks.gov/docs/default-source/policies-and-reports/section-1115-waiver-comments/ks-kancare-2-0-approval-letter-final-to-ks.pdf?sfvrsn=9ed84c1b
- 3. Trieger M. CMS Review: Kansas "KanCare 2.0" Section 1115 Demonstration Evaluation Design (without SUD & DSRIP). Baltimore, MD: CMS; 2019.
- 4. Kansas Department of Health & Environment. *KanCare 2.0 Quality Management Strategy*. https://www.kancare.ks.gov/docs/default-source/policies-and-reports/quality-measurement/kancare-2-0---quality-mgmt-strategy final-cms-submission.pdf?sfvrsn=25484d1b 4. Topeka, KS: KDHE; 2018.
- 5 Centers for Medicare & Medicaid Services. Evaluation Design Guidance for Section 1115 Demonstrations for Beneficiaries with Serious Mental Illness/Serious Emotional Disturbance and Substance Abuse Disorders. Baltimore, MD: CMS; 2019.
- 6. Kansas Department for Aging and Disability Services. *Section 1115 Substance Use Disorder (SUD) Demonstration:* Evaluation Design. Topeka, KS: KDADS. Under development as of January 16, 2020.
- 7. Centers for Medicare & Medicaid Services. *Core Set of Adult Health Care Quality Measures for Medicaid (Adult Core Set): Technical Specifications and Resource Manual for Federal Fiscal Year 2019 Reporting*. Baltimore, MD: CMS; 2019.
- 8. National Committee for Quality Assurance. *HEDIS® 2020 Volume 2: Technical Specifications for Health Plans*. Washington, DC: NCQA; 2019.
- Kansas Department of Health & Environment. OneCare Kansas (OCK) Program Manual. Ver 2019-1. Topeka, KS: KDHE; draft under development as of November 15, 2019. https://www.kancare.ks.gov/docs/default-source/providers/ock/draft-onecare-kansas-program-manual.pdf?sfvrsn=242e4c1b 12
- 10. Kansas Department of Health & Environment. OneCare Kansas: Contracted OneCare Kansas Partners. KanCare Website. https://www.kancare.ks.gov/providers/onecare-ks-providers/contracted-onecare-kansas. Topeka, KS: KDHE; 2019.
- 11. Kansas Department of Health & Environment. What does OneCare Kansas mean for hospitals and other providers? https://www.kancare.ks.gov/docs/default-source/providers/ock/hospitals-and-other-providers-1-15-19dg.pdf?sfvrsn=a4fe4c1b 10. Topeka, KS: KDHE; 2019.
- 12. State of Kansas. *Kansas Medicaid Managed Care Request for Proposal for KanCare 2.0* (Bid Event No. EVT0005464). Topeka, KS: Kansas Department of Administration; 2017.
- 13. Kansas Department for Aging and Disability Services. *Section 1115 Substance Use Disorder (SUD) Demonstration: Implementation Plan.* Topeka, KS: KDADS. Submitted June 14, 2019; approved August 07, 2019.
- 14. Centers for Medicare & Medicaid Services. Substance Use Disorder (SUD) Section 1115 Demonstration Evaluation Design Technical Assistance. Baltimore, MD: CMS; 2019.
- 15. Contreary K, Bradley K, Chao S. *Best practices in causal inference for evaluations of Section 1115 eligibility and coverage demonstrations*. Washington, DC: Mathematica Policy Research; 2018.
- 16. Reschovsky JD, Heeringa J, Colby M. *Selecting the best comparison group and evaluation design: a guidance document for state Section 1115 demonstration evaluations.* Washington, DC: Mathematica Policy Research; 2018.



Delivery System Reform Incentive Payment (DSRIP) Pool Evaluation Plan

Contract Number: 46100

Initial Submission Date: May 15, 2015

Revised Submission Date: September 25, 2020

Review Team: Lynne Valdivia, MSW,BSN, RN, CCEP, Vice President, Director of

Quality Review, and Compliance Officer

Ghazala Perveen, MBBS, PhD, MPH, Epidemiologist Consultant

John McNamee, Ph.D., MA, Senior Health Data Analyst

Jason Orr, MPH, Health Quality Data Analyst

Prepared for:





Kansas Delivery System Reform Incentive Payment pool (DSRIP) Evaluation Plan

The Delivery System Reform Incentive Payment (DSRIP) pool program is a component of the Kansas Section 1115 demonstration waiver, KanCare, which was approved for renewal from January 1, 2019 through December 31, 2023. The Kansas DSRIP projects were implemented in 2015 and now extend through 2020. An Alternate Payment Model (APM) program will replace DSRIP. This updated evaluation plan reflects an additional two years of DSRIP assessment and a final overall evaluation summary. The State will use the insights gained from DSRIP when determining metrics to test during the 2021 Bridge year. Experiences from DSRIP and the Bridge year will help inform the development of the APM program, effective 2022.

The DSRIP program supports hospital efforts to enhance access to health care, quality of care, and the health of patients and families they serve. The program aims to advance the goals of access to services and healthy living by specifically focusing on incentivizing projects that increase access to integrated delivery systems and projects that expand successful models for prevention and management of chronic and complex diseases. Participating hospitals work with community partners statewide to implement projects that have measurable milestones for improvements in infrastructure, processes, and healthcare quality.

The DSRIP program in Kansas includes two hospitals, Children's Mercy Hospital (CMH) and the University of Kansas Health System (UKHS) that are major medical service providers to Kansas residents. The CMH projects are, "Expansion of Patient Centered Medical Homes and Neighborhood," and "Implementation of Beacon Program to Improve Care for Children with Medical Complexity (CMC)." The UKHS projects are "Supporting Personal Accountability and Resiliency for Chronic Conditions (SPARCC)," and "STOP Sepsis: Standard Techniques, Operations, and Procedures for Sepsis." As the DSRIP funding is based on provision of services to Medicaid and uninsured Kansas residents, the approved metrics and the overall DSRIP evaluation focus on Kansas populations. The Kansas Foundation for Medical Care, Inc., (KFMC) is the External Quality Review Organization (EQRO) for the State's Medicaid program (KanCare) and the independent evaluator of the DSRIP program.

UKHS and CMH have specific semi annual reporting requirements and timelines that are monitored by the Kansas Department of Health and Environment, Division of Health Care Finance, (KDHE-DHCF) and evaluated by KFMC. Reports are submitted to CMS accordingly. The 2020 DSRIP year has been impacted by the COVID-19 pandemic, with UKHS, CMH, and their identified project participants focused on the pandemic response and ongoing non-COVID patient care. Patterns of availability and utilization of health care services have been altered, and quality measure data collection and reporting are affected.

Furthermore, methods for collecting additional DSRIP evaluation data are impacted by the need to help reduce administrative burden for the DSRIP hospitals and identified project participants, as they focus on the pandemic response.

The evaluation will identify lessons learned and achievements from 2015 through 2020 for each project and the DSRIP program overall. Data sources include quantitative and qualitative data from the following:

- UKHS and CMH DSRIP reports
- KFMC DSRIP evaluation reports
- KDHE key informant interviews/surveys

The evaluation will be structured by the phases of the DSRIP project, including:

- Pre-DSRIP implementation program planning (including development of metric specifications, application templates, and reporting templates) and project proposal approval processes.
- Project implementation learning collaborative and overlapping stages of defined activities and metrics (Appendix A):
 - Infrastructure milestones (Category 1) laying the foundation for delivery system transformation through investments in technology, tools, and human resources that will strengthen the ability of providers to serve populations and continuously improve services.
 - o **Process milestones (Category 2)** process changes and improvements.
 - Quality and outcomes milestones (Category 3) Metrics associated with these milestones address the impact of the project on quality metrics and beneficiary outcomes.
 - Population focused improvement milestones (Category 4) Metrics associated with the broader impact of the selected projects.
- Reporting and evaluation DSRIP hospital reporting (semiannual and annual), State feedback, KFMC evaluation and recommendations, DSRIP hospital follow-up to recommendations, and overall DSRIP evaluation.

The following key evaluation themes will be addressed for the DSRIP phases noted above:

- Process and outcome successes
- Strengths
- Characteristics that facilitated success
- Process and outcome deficiencies
- Barriers to success
- Ability to spread/transfer successful processes
- Ability to sustain successes
- Other lessons learned
- Suggestions for future projects

Table 1 includes examples of specific topics to be considered when addressing the key evaluation themes.

This area intentionally left blank

Table 1. Potential Topics for Evaluation

Changes to the health care system overall

Growth of Partnerships/collaboration – hospital to community providers/ and with clinical and community partners

Successes and challenges regarding DSRIP planning, implementation, and operation

Facilitation of DSRIP hospitals to address innovative population health efforts that Medicaid would not typically reimburse

Data sharing to improve quality of care and population health

Challenges associated with ongoing program maintenance and expansion and required policy changes

Strengthening perceived value and effectiveness of patient care models structured for population health management

Strategies used to address policy, legal, and business operation issues

Strategies for recruiting partners by type of partner (physician practices, other hospitals, NFs, EMS, non-clinical community organizations)

Connection with other programs and services received by participants

Hospital data collection and analytic capacity for meeting data reporting requirement and data exchanges with community partners

Organizational characteristics that had the most influence, positive or negative, on the ability to implement HIT strategies for data sharing

Use of rapid-cycle evaluation tools/PDSA

Progress by providers in building infrastructure to support redesigned processes of care delivery Improvement in quality of care and health

Changes in data capabilities of reporting partners

Appendix A

Delivery System Reform Incentive Payment (DSRIP) Pool Evaluation Plan

CMS-Approved Project Metrics

For Categories 1 to 4



Table A1: Supporting Personal Accountability and Resiliency for Chronic Conditions (SPARCC)

Category	5	Metric	Data source	Baseline Performance Level (include numerator/denominator)	Target	Completion Date
Category	1					
1.1		Number of participating community partners (hospitals, nursing facilities, clinics, etc.	UKHS	Number of community partners interested/Total potential partners Number of community partners fully engaged/Total potential partners	10% of potential community partners	ongoing
1.2	Conduct assessment of readmission for HF patients with the participating	Identify patients eligible for SPARCC training	UKHS	Number of HF patients identified/Number of potential HF patients in the 43 identified counties	<u>≥</u> 30%	ongoing
Category	2					
2.1	Develop train-the-trainer modules	Number of trainers prepared	UKHS	Number of trainers trained/Number of trainers required	75% of required trained for first 6 months	ongoing
2.2	Identify mechanisms by which to contact and disseminate information about the SPARCC	# patients who respond or indicate interest	UKHS	Number of patients identified/Total target number of patients	<u>≥</u> 30%	ongoing
2.3	Patients participating	Number of patients participating in SPARCC/resilience training program and	UKHS	Number of patients that participate/Number of patients that are eligible	<u>≥</u> 25%	ongoing
2.4	Develop virtual method to deliver and monitor program	Ability to deliver and monitor training remotely	UKHS	Beta test completed 6 months	Beta version validated	ongoing
Category	3					
3.1	Monitor HF/DM patients' blood glucose (BG)	Number of patients in HF training with comorbid DM/HF	UKHS	Number of patients with HF/DM reporting well-controlled or adequately controlled BG/Number of patients with poorly controlled BG	50% reporting well or adequately controlled BG	ongoing
3.2	Quality of life and functional health status	Measured by Patient Reported Outcomes Measurement Information System (PROMIS-29) Survey responses	UKHS	Baseline score/Post-intervention score	≥10% improvement	ongoing

Table A1: Supporting Personal Accountability and Resiliency for Chronic Conditions (SPARCC) (Continued)

Category	Measure	Metric	Data source	Baseline Performance Level (include numerator/denominator)	Target	Completion Date
Category	3 (Continued)					
3.3	Depression Assessment/Screening	Measured by the PROMIS Anxiety and Depression Form	CMS	Baseline score/post intervention score	≥10% improvement	ongoing
3.4	Daily Weight Monitoring	Measured by weekly weight and blood pressure readings as well as self-report (daily tracking) to the health professional. PROMIS-29 captures compliance via the functional health	UKHS	Enrolled patients weighing/# total patients enrolled	≥10% improvement	ongoing
3.5		Measured by the average time between admissions for patients who have gone through SPARCC training	DAI	Rate of readmission for patients in the program/national readmission rate	≥10% improvement	ongoing
Category	4					
			Medicaid	Numerator: Number of ED visits	10% improvement in the the metric each time	"n/a (ongoing; likely beyond
4.1a		# ED visits	claims data statewide	Denominator: Population of the state (same reporting period)	reported for purposes of payment	initial DSRIP period)"
4.1b	Reduce overall ED utilization 4.1b	# of frequent upors of ED	Medicaid claims data	Numerator: Number of patients visiting the ED four times a year or more	10% improvement in the the metric each time	"n/a (ongoing; likely beyond
4.10		# of frequent users of ED	statewide	Denominator: Number of total ED visits	reported for purposes of payment	initial DSRIP period)"

Table A1: Supporting Personal Accountability and Resiliency for Chronic Conditions (SPARCC) (Continued)

Category	Measure	Metric	Data source	Baseline Performance Level (include numerator/denominator)	Target	Completion Date	
Category	4 (Continued)						
4.2	Decrease 30-day, readmission rate following	# of patients readmitted to the index	Medicaid	Numerator: Number of readmissions	10% improvement in the the metric each time	"n/a (ongoing; likely beyond	
	hospitalization	hospital following a hospitalization	claims data statewide	Denominator: Total hospital admissions	reported for purposes of payment	initial DSRIP period)"	
4.3	Controlling high blood	Percentage of patients 18-85 years of age who had a diagnosis of hypertension and whose blood	CMC	Numerator: Number of patients diagnosed with HBP whose BP was adequately controlled	10% improvement in the the metric each time	"n/a (ongoing; likely beyond	
4.3	pressure (HBP)	pressure was adequately controlled (<140/90 mm Hg) during the measurement period	CMS	CMS	Denominator: Number of patients with a diagnosis of HBP	reported for purposes of payment	initial DSRIP period)"
4.4	Preventive Care and Screening: Tobacco Use:	Percentage of patients aged 18 years and older who were screened for tobacco use one or more times within	CMS	Numerator: Number of patients age 18+ screened and counseled if identified as a tobacco user	10% improvement in the the metric each time	"n/a (ongoing; likely beyond	
4.4	Screening and Cessation Intervention	24 months AND who received cessation counseling intervention if identified as a tobacco user	CIVIS	Denominator: Total tobacco users identified	reported for purposes of payment	initial DSRIP period)"	

Table A2: STOP Sepsis: Standard Techniques, Operations, and Procedures for Sepsis

Category	Measure	Metric	Data source	Baseline Performance Level (include numerator/denominator)	Target	Completion Date
Category	1					
1.1	Identify community partners	Nursing homes Long-Term Care Facilities	UKHS	Numerator: Number of facilities participating in sepsis initiative	10% reduction in Gap or 10% increase	2017
1.1	identify community partners	Community Hospitals EMS	OKHS	Denominator: Total number of potential facilities & EMS in designated areas	in participation?)	2017
1.2	Database development	Number of community partners utilizing data to track sepsis and	UKHS	Numerator: Number of registered facilities entering data	10% increase in completion of data	ongoing
	-	protocol activities		Denominator: Number of facilities that register with database	base	
1.3		Number of staff in participating facilities that are surveyed for their knowledge of the early signs and	UKHS	Numerator: Number of healthcare staff surveyed	10% reduction in Gap or 10% increase	ongoing
1.5	baseline Awareness Survey	symptoms of sepsis and proper application escalation of care processes for the specific facility	OKIS	Denominator: Number of applicable healthcare staff in facility	in participation?)	ongomg
Category	2					
2.1	LCA Engagement	Submission of monthly of data into the	UKHS	Numerator: Number of registered facilities entering data	10% increase in completion of data	ongoing
2.1	LCA Engagement	database	OKIIS	Denominator: Number of facilities that register with database	base	
2.2a	Educational curriculum	Complete professional web-based modules	UKHS	Draft of Curriculum at start of project	BETA Curriculum 1.0 June 30, 2015	6/30/2015
2.2b	development	Complete Curriculum specific for nursing facilities	UKHS	Draft of Curriculum at start of project	BETA Curriculum 1.0 June 30, 2015	6/30/2015
Category						
	Improved in-hospital implementation of sepsis management bundles as	Number of in-hospital documented, appropriate interventions using sepsis	Kansas Sepsis	Numerator: Number of hospitals following sepsis protocol	10% reduction in	ongoing
3.1	defined by the Surviving Sepsis Campaign	management bundles as defined by the Surviving Sepsis Campaign	Project Database	Denominator: Number of hospitals with a protocol	Gap	ongoing
		Number of ED patients identified as	Kansas Sepsis Database with	Numerator: Number of patients identified with severe sepsis/septic shock at onset	10% reduction in	ongoing
3.2	septic patients at any state	septic pre- and post-implementation at each facility	DAI substantiation	Denominator: Number of actual sepsis patients (identified at onset + identified retrospectively)	Gap	

Table A2: STOP Sepsis: Standard Techniques, Operations, and Procedures for Sepsis (Continued)

Category	Measure	Metric	Data source	Baseline Performance Level (include numerator/denominator)	Target	Completion Date
Category	3 (Continued)					
	Increased ED identification of	Number of ED patients identified as	Kansas Sepsis	Numerator: Number of patients identified with early onset of sepsis	10% reduction in	
3.3	septic patients in early stages of sepsis	septic at early stages at each facility	Project Database	Denominator: Number of actual early stage sepsis patients (identified at onset + identified retrospectively)	Gap	ongoing
3.4	Increased ED identification of septic patients with severe	Number of ED patients diagnosed initially with severe sepsis at each	Kansas Sepsis Database with	Numerator: Number of patients identified with severe sepsis/septic shock at onset- early	10% reduction in Gap	ongoing
	sepsis	facility	DAI substantiation	Denominator: Number of actual early stage sepsis patients (identified at onset + identified retrospectively)		ongoing
3.5	Increased ED identification of	Number of ED patients diagnosed initially with septic shock at each	Kansas Sepsis	Numerator: Number of patients identified with septic shock		ongoing
3.3	septic patients	facility	Project Database	Denominator: Number of actual ED patients with septic shock (baseline)		
3.6	Improved ED implementation of sepsis management bundles as	Number of ED documented, appropriate interventions using sepsis	Kansas Sepsis	Numerator: Number of EDs following sepsis protocol	10% reduction in	ongoing
3.0	defined by the Surviving Sepsis Campaign	management bundles as defined by the Surviving Sepsis Campaign	Project Database	Denominator: Number of EDs with a protocol	Gap	Oligoliig
	Decrease in transfer of septic	Number of septic patients transferred	Kansas Sepsis Database with	Numerator: Number of septic patients transferred from a hospital		
3.7	patients to a higher level facility	to a higher level facility	DAI substantiation	Denominator: Total number of transferring hospital septic patients in timeframe	10% reduction	ongoing
	Increased identification of septic patients transferred to	Number of septic patients transferred to the hospital from a long-term care	Kansas Sepsis Database with	Numerator: Septic patients transferred in time to hospitals	Increase in	
3.8	the hospital from a long- term care facility	facility who are identified as septic pre- and post-implementation at each participating facility	DAI Substantiation	Denominator: Patients identified with severe sepsis or septic shock at the facility	appropriate transfers	ongoing
3.9	Decrease in proportion of septic patients progressing to septic shock after 12	Ratio of septic shock patients to number of total of identified septic	Kansas Sepsis Database with	Numerator: Total number of septic shock patients	10% reduction	ongoing
5.3	months of facility participation	patients	DAI substantiation	Denominator: Total # of severe sepsis + septic shock patients	10% reduction	

Table A2: STOP Sepsis: Standard Techniques, Operations, and Procedures for Sepsis (Continued)

Category	Measure	Metric	Data source	Baseline Performance Level (include numerator/denominator)	Target	Completion Date			
Category	4								
			Medicaid claims	Numerator: Number of ED visits	10% improvement in the the metric each	"n/a (ongoing; likely beyond			
4.1a	Reduce overall ED utilization	# ED visits	data statewide	Denominator: Population of the state (same reporting period)	time reported for purposes of payment	initial DSRIP period)"			
4.1b		# of frequent users of ED	Medicaid claims	Numerator: Number of patients visiting the ED four times a year or more	10% improvement in the the metric each	"n/a (ongoing; likely beyond			
4.10		# Of frequent users of ED	data statewide	Denominator: Number of total ED visits	time reported for purposes of payment	initial DSRIP period)"			
4.2	Decrease 30-day, readmission rate following	# of patients readmitted to the index	Medicaid claims	Numerator: Number of readmissions	10% improvement in the the metric each	"n/a (ongoing; likely beyond			
4.2	hospitalization	hospital following a hospitalization	data statewide	data statewide	data statewide	data statewide	Denominator: Total hospital admissions	time reported for purposes of payment	initial DSRIP period)"
4.3	Controlling high blood	Percentage of patients 18-85 years of age who had a diagnosis of hypertension and whose blood	CMS	Numerator: Number of patients diagnosed with HBP whose BP was adequately controlled	10% improvement in the the metric each time reported for	"n/a (ongoing; likely beyond			
4.5	pressure (HBP)	pressure was adequately controlled (<140/90 mm Hg) during the measurement period	CIVIS	Denominator: Number of patients with a diagnosis of HBP	purposes of payment	initial DSRIP period)"			
4.4	Preventive Care and Screening: Tobacco Use:	Percentage of patients aged 18 years and older who were screened for tobacco use one or more times within	CMS	Numerator: Number of patients age 18+ screened and counseled if identified as a tobacco user	10% improvement in the the metric each time reported for	"n/a (ongoing; likely beyond			
	Screening and Cessation Intervention	24 months AND who received cessation counseling intervention if identified as a tobacco user		Denominator: Total tobacco users identified	purposes of payment	initial DSRIP period)"			

Table A3: Expansion of Patient Centered Medical Homes and Neighborhood

Category	Measure	Metric	Data source	Baseline Performance Level (include numerator/denominator)	Target	Completion date
Category	1					
11	Build and define PCMH implementation team	Identification of a multidisciplinary team from each practice site to conduct an initial assessment of the practice readiness	Report	N/A	Documentation of PCMH implementation team	Q1 2015
1 1 2	NCQA PCMH Gap assessment of clinic(s)	Develop and implement a work plan to complete gap analysis against NCQA PCMH recognition criteria	Report	N/A	Report of gap assessment	Q3 2015
1 1 2	Build and define a Medical Neighborhood Support Team	Identification of Team Members representing network primary care practices and Children's Mercy Specialists	Report	N/A	Documentation of Medical Neighborhood Support Team	N/A
		Develop and implement a work plan to address gaps that will focus on the following elements:	Report		Report of gap	Q4 2015
	Gap assessment of processes necessary for specialty	* Establish Collaborative Service Agreements (CSA) with primary care clinicians to exchange key information		N/A		
	support of PCMH	* Systematic approach to identify and track patients to coordinate care			assessment	
		* Improve processes related to transitions to primary care from outpatient, ED, and inpatient services				
Category	2					
2.1	Develop and implement action plan for NCQA PCMH recognition and track processes associated with PCMH implementation	Documentation submission of the PCMH implementation work plan with periodic updates of progress in the areas described above	Report	N/A	Four practices with complete work plans	Q4 2017

Category		Metric	Data source	Baseline Performance Level (include numerator/denominator)	Target	Completion date
Category	2 (Continued)					
					Year 3 - Application period	Q4 2015
2.2	Percentage of Targeted Practices recognized as PCMH	Percent of selected clinics recognized PCMH	Report	N/A	Year 4 - 2 practices NCQA PCMH Level 1 or Higher	Q4 2016
					Year 5 - 3 Practices NCQA Level 1 or Higher	Q4 2017
					Year 3 - Plan for implementation in place	Q4 2015
	Implement the action plan for Medical Neighborhood support of PCMH	_	Report	N/A	Year 4 - 10% of selected practice referrals to CMH contain CSA	Q4 2016
					Year 5 - 25% of selected practice referrals to CMH contain CSA	Q4 2017
Category	3					
				BMI	Year 3 - 39.2%	Q4 2015
				Baseline 34.7%	Year 4 - 10% reduction in gap to goal in number of patients in targeted	Q4 2016
3.1.a	Height/Weight/BMI screening with Counseling for Nutrition and Physical	Height/Weight/BMI screeningchildren 3-17 yoa	EHR/Claims	National benchmark - 90th	population will have documented Weight Assessment	Q12010
	Activity	5 17 you		Numerator: Number of patients 3-17 yoa who had height, weight, BMI documented during the measurement year.	Year 5 - 10% reduction in gap to goal in number of patients in targeted	Q4 2017
				Denominator: Number of patients 3-17 yoa	population will have documented Weight Assessment	Q12011

Table A3: Expansion of Patient Centered Medical Homes and Neighborhood (Continued)

Category	Measure	Metric	Data source	Baseline Performance Level (include numerator/denominator)	Target	Completion date
Category	3 (Continued)					
				Counseling for Nutrition	Year 3 - 50%	Q4 2015
				Baseline 46.9%	V4 100/ dusting	
3.1.b	Height/Weight/BMI screening with Counseling for Nutrition and Physical	Counseling for Nutrition for children 3-17 yoa	N EHR/Claims	National benchmark - 90th	Year 4 - 10% reduction in gap to goal in number of patients in targeted population will have documented Counseling for Nutrition	Q4 2016
	Activity	Numerator: Number of patients who had nutritional counseling of measurement year.	Numerator: Number of patients 3-17 yoa who had nutritional counseling during the measurement year.	Year 5 - 10% reduction in gap to goal in number of patients in targeted population will have documented Counseling	Q4 2017	
				Denominator: Number of patients 3-17 yoa	for Nutrition	
				Counseling for Physical Activity	Year 3 - 47%	Q4 2015
				Baseline 44%	Year 4 - 10% reduction	
	Height/Weight/BMI screening with Counseling for Nutrition and Physical Activity Counseling for Physical Activity for children 3-17 yoa	EHR/Claims	National benchmark - 90th	in gap to goal in number of patients in targeted population will have documented Counseling for Physical Activity	Q4 2016	
			Numerator: Number of patients 3-17 yoa who had counseling for physical activity during the measurement year.	Year 5 - 10% reduction in gap to goal in number of patients in targeted population will have documented Counseling	Q4 2017	
				Denominator: Number of patients 3-17 yoa	for Physical Activity	

Category	Measure	Metric	Data source	Baseline Performance Level (include numerator/denominator)	Target	Completion date
Category	3 (Continued)			Baseline: 69% of patients aged 2 yoa have completed recommended HEDIS Combo 2 immunizations National benchmark - 90th	patients age 2 yoa have completed recommended HEDIS Combo 2 recommended HEDIS	Q4 2015
27 1	Increase Immunization Rate in Children	Percent of patients who have completed recommended HEDIS combination 2 immunizations - children age 2 yoa	EHR/Claims	Numerator: The number of patients who received each of the following vaccines on or before their 2nd birthday: 4 DTaP; 3 IPV; 1 MMR; 3 HIB; 3 HepB; 1 VZV; 2 Influenza; and 2 Rotavirus (on or before 8 months of age)	Year 4 - 10% reduction in the gap to goal of HEDIS Combo 2 immunization rate in targeted population	Q4 2016
				Denominator: The number of patients who turn 2 years old during the measurement period	Year 5 - 10% reduction in the gap to goal of HEDIS Combo 2 immunization rate in targeted population	Q4 2017
				Baseline: 42.7% of children age 2 yrs have at least one capillary of venous blood test National benchmark - 90th	Year 3 - 45.7% of patients age 2 yoa have one or more blood lead tests	Q4 2015
3.3	years of age during the measurer Lead Screening year with at least one capillary or	Percentage of children who turn two years of age during the measurement year with at least one capillary or venous blood lead test on or before	Hybrid Measure - Claims Data and Chart Review	Numerator: Children who turn two years of age during the measurement year with at least one capillary or venous blood lead test on or before the child's second birthday.	Year 4 - 10% reduction in the gap to goal of lead screening rate in targeted population	Q4 2016
		the child's second birthday		Denominator: Children who turn 2 years old during the measurement period	Year 5 - 10% reduction in the gap to goal of lead screening rate in targeted population	Q4 2017

Table A3: Expansion of Patient Centered Medical Homes and Neighborhood (Continued)

Category	Measure	Metric	Data source	Baseline Performance Level (include numerator/denominator)	Target	Completion date
Category	3 (Continued)					
		Percentage of children who turn two years of age who had hemoglobin and/or hematocrit testing for anemia screening by their second birthday		Baseline:	Year 3 - 40% of children age two years of age will have one or more blood tests for anemia	Q4 2015
3.4	Anemia in Children		Hybrid Measure - Claims Data and Chart Review	Numerator: Children who turn two years of age during the measurement year with a hemoglobin and/or hematocrit test on or before the child's second birthday	Year 4 - 10% reduction in the gap to goal of screening rate in targeted population	Q4 2016
				Denominator: Children who turn 2 years old during the measurement period	Year 5 - 10% reduction in the gap to goal of screening rate in targeted population	Q4 2017
				Baseline: 42.3% of adolescents have at least one comprehensive well-care visit	Year 3 - 44.6% of adolescents will have	Q4 2015
				National benchmark - 90th: 65%	well-care visit	
3.5	Adolescent Well-Care Visits	Percentage of patients 12-21 years of age who had at least one comprehenxive well-care visit.	Claims Data	Numerator: Number of adolescent patients with two or more chronic conditions or one chronic condition that had a well-care visit.	Year 4 - 10% reduction in the gap to goal in well care visit rate in targeted population	Q4 2016
				Denominator: Number of adolescent patients with two or more chronic conditions or one chronic condition at risk for a second in the measurement period.	Year 5 - 10% reduction in the gap to goal in well care visit rate in targeted population	Q4 2017

Table A3: Expansion of Patient Centered Medical Homes and Neighborhood (Continued)

Category	Measure	Metric	Data source	Baseline Performance Level (include numerator/denominator)	Target	Completion date
Category	3 (Continued)					
	Reduce ED Visits for patients with asthma	Percentage of patients 2-17 yoa with diagnosis of asthma that have had an ED visit for asthma in the last 6 months. (Exclude pregnancy, childbirth, transfer from other institution, additional diagnosis of cystic fibrosis or anomalies of the respiratory system).	DAI	Baseline: need to be determined	Year 3 - Baseline data collection	Q4 2015
3.6				Numerator: Number of patients 2-17 yrs with a diagnosis of asthma who have one or more ED visits in the last 6 months		Q4 2016
				Denominator: Number of patients 2-17 yrs with a diagnosis of asthma	Year 5 - 10% reduction from baseline ED visit rate in targeted population	Q4 2017
Category	4					
		X CMH ED visits with primary diagnosis of asthma/1,000 CMH patients with Kansas Medicaid and diagnosis of asthma	Report/EHR	Baseline rate 305/1,000	Year 3 - 300/1,000	Q4 2015
4.1	ED utilization for asthma			Numerator: Number of CMH patients 2-17 yoa with a diagnosis of asthma who have 1 or more ED visits with primary diagnosis of asthma in the last 6 months	Year 4 - 2.5% decrease from baseline	Q4 2016
				Denominator	Year 5 - 5% decrease from baseline	Q4 2017
				Numerator: Number of CMH inpatient hospitalizations among Kansas Medicaid	Year 3 - Baseline data collection	Q4 2015
4.2	Decrease readmissions	30 day all-cause readmission rate following hospitalization for patients with Kansas Medicaid		patients that occur within 30 days of admission to the hospital after an inpatient stay	Year 4 - 1% decrease from baseline	Q4 2016
				Denominator: The number of Kansas Medicaid patients admitted to CMH that had an inpatient hospital stay during the evaluation period	Year 5 - 2% decrease from baseline	Q4 2017

Category		tered Medical Homes and Neighborh Metric	Data source	Baseline Performance Level (include numerator/denominator)	Target	Completion date
Category	4 (Continued)			(morade numerator) acriominator)		uute
				ВМІ	Year 3 - 39.2%	Q4 2015
				Baseline 34.7%	Year 4 - 10% reduction in gap to goal in number of patients in targeted	
4.3.a	Weight Assessment and Counseling for Nutrition and	Percentage of patients 3-17 years of age with Kansas Medicaid who had an outpatient visit with a CMH Primary Care Physician (PCP) in a Children's Mercy	EHR/Claims	National benchmark - 90th	population will have documented Weight Assessment	Q4 2016
4.J.d	Physical Activity for Children and Adolescents	Primary Care clinic with: *Height, weight, and body mass index (BMI) percentile documentation	LITYCIAIIIS	Numerator: Number of patients 3-17 yoa who had height, weight, BMI documented during the measurement year.	Year 5 - 10% reduction in gap to goal in number of patients in targeted population will have documented Weight	Q4 2017
				Denominator: Number of patients 3-17 yoa	Assessment	
		Percentage of patients 3-17 years of age with Kansas Medicaid who had an outpatient visit with a CMH Primary Care Physician (PCP) in a Children's Mercy Primary Care clinic with: *Counseling for nutrition	EHR/Claims	Counseling for Nutrition	Year 3 - 50%	Q4 2015
	Weight Assessment and Counseling for Nutrition and			Baseline 46.9%	Year 4 - 10% reduction in gap to goal in number of patients in targeted population will have documented Counseling for Nutrition Year 5 - 10% reduction in gap to goal in number of patients in targeted population will have documented Counseling for Nutrition	
4.3.b				National benchmark - 90th		Q4 2016
	Physical Activity for Children and Adolescents			Numerator: Number of patients 3-17 yoa who had nutritional counseling during the measurement year.		
				Denominator: Number of patients 3-17 yoa		Q4 2017
				Counseling for Physical Activity	Year 3 - 47%	Q4 2015
				Baseline 44%		Q4 2016
		Percentage of patients 3-17 years of age		National benchmark - 90th	Year 4 & Year 5 - 10%	Q4 2017
4.3.c	Weight Assessment and Counseling for Nutrition and Physical Activity for Children and Adolescents	with Kansas Medicaid who had an outpatient visit with a CMH Primary Care Physician (PCP) in a Children's Mercy Primary Care clinic with: *Counseling for physical activity	EHR/Claims	Numerator: Number of patients 3-17 yoa who had counseling for physical activity during the measurement year.	reduction each year in gap to goal in number of patients in targeted population will have documented Counseling for Physical Activity	
	and Adolescents			Denominator: Number of patients 3-17 yoa		

Category	Measure	Metric	Data source	Baseline Performance Level (include numerator/denominator)	Target	Completion date
Category	4 (Continued)					
				Baseline: 51.6%	Year 3 = 55.9%	Q4 2015
4.4	Appropriate Testing for Children with Pharyngitis	The percentage of children 2-18 years of age who were diagnosed with pharyngitis, dispensed an antibiotic and received a group A streptococcus (strep) test for the episode	EHR/Claims	National benchmark- 90th	Year 4 - 10% reduction in the gap to goal in the number of patients in targeted population will have Appropriate Testing for Children with Pharyngitis	Q4 2016
				Numerator: A group A streptococcus test in the seven-day period from three days prior to the Index Episode Start Date (IESD) through three days after the IESD	Year 5 - 10% reduction in the gap to goal in the number of patients in targeted population will have Appropriate Testing for Children with Pharyngitis	Q4 2017
				Denominator: The number of children 2-18 years of age who were diagnosed with pharyngitis and dispensed an antibiotic		
		Percentage of children with Kansas Medicaid who had an outpatient well- child visit with a CMH Primary Care Physician (PCP) in a Children's Mercy Primary Care clinic who turn two years of age during the measurement year with at least one capillary or venous blood lead test on or before the child's second birthday	EHR/Claims	Baseline: 42.7% of children age 2 yrs have at least one capillary of venous blood test	Year 3 - 45.7% of patients age 2 yoa have one or more blood lead	Q4 2015
4.5	Lead Testing			National benchmark - 90th Numerator: Children who turn two years of age during the measurement year with at least one capillary or venous blood lead test on or before the child's second birthday that have a well-child visit with a CMH Primary Care Physician.	Year 4 - 10% reduction in the gap to goal of lead screening rate in targeted population	Q4 2016
				Denominator: Children who turn 2 years old during the measurement period that have a well-child visit with a CMH Primary Care PHysician	Year 5 - 10% reduction in the gap to goal of lead screening rate in targeted population	Q4 2017

Category		Metric	Data source	Baseline Performance Level (include numerator/denominator)	Target	Completion Date
Category	1					
1.1	Build and define Beacon's PCMH implementation team	Identification of a multidisciplinary team from Beacon to conduct an initial assessment of the clinic's readiness assessement of the practice readiness	Report	N/A	Documentation of Beacon implementation team	Q1 2015
1.2	Beacon Program against NCQA	Develop and implement a work plan to complete gap analysis against NCQA PCMH recognition criteria	Report	N/A	Report of gap assessment	Q3 2015
1.3	comprehensive care	Develop a multi-disciplinary team to implement and expand teh Beacon Program for Kansas Medicaid CMC	Report	N/A	Submission of annual FTE report	Q4 2015 Q4 2016 Q4 2017
1.4	Create reporting mechanisms/Electronic Care Plan Template	Submission of Care Plan delivered to internal and community based PCPs	Report	N/A	Care Plan Report Submission	Q4 2015
1.5	• • • • • • • • • • • • • • • • • • • •	Completion of electronic documentation templates and order sets	Report	N/A	Order sets report submission	Q4 2015 Q4 2016
Category	2					
2.1	Develop and implement action plan for NCQA PCMH recognition and track processes associated with	Documentation submission of the PCMH implementation work plan with periodic updates of progress in the areas described above	Report	N/A	Work plan submission	Q4 2015
2.2		Beacon Program is recognized as a Level	Report	N/A	Year 3 - Application period	Q4 2015
	NCQA PCMH	III PCMH	-	,	Year 4 - Beacon receives Level 3	Q4 2016

Table A4: Implementation of Beacon Program to Improve Care for CMC (Continued)

Category		Metric	Data source	Baseline Performance Level (include numerator/denominator)	Target	Completion Date
Category :	2 (Continued)					
	action plan for Medical Neighborhood support of	Collaborative Service Agreements (CSA) use by Beacon with initial referral to CMH Specialists	Report	ort N/A	Year 3 - Plan for implementation of Care Service Agreements	Q4 2015
2.3					Year 4 - Implement the Plan for executing CSAs including significant changes to the EMR as well as staff training on use of CSAs to effectuate medical neighborhoods	Q4 2016
					Year 5 - 10% of Beacon referrals to Children's Mercy specialists and subspecialists contain CSAs	Q4 2017
Category	3		•			
		Increase Immunization Rates for Children 2 years of age	DAI	Baseline: 38% for Beacon patients	Year 3 - Increase percentage by at least 10% annually, or a 10% reduction to the gap to goal (90th percentile) (90th percentile for HHS Region 7 - 86%)	Q4 2015
3.1.a				Numerator: The number of patients assigned to Beacon primary care provider who received each of the following vaccines on or before their 2nd birthday: 4 DTap; 3 IPV; 1 MMR; 3 HIB; 3 HepB; 1 VZV; 2 Influenza; and 2 Rotavirus (on or before 8 months of age)	Year 4 - Increase percentage by at least 10% annually, or a 10% reduction to the gap to goal (90th percentile)	Q4 2016
				Denominator: The number of patients assigned to Beacon primary care provider who turn 2 years old during the measurement period	Year 5 - Increase percentage by at least 10% annually, or a 10% reduction to the gap to goal (90th percentile)	Q4 2017

Category	Measure	Metric	Data source	Baseline Performance Level (include numerator/denominator)	Target	Completion Date
Category	3 (Continued)			Baseline: 75% for Beacon patients	Year 3 - Increase percentage by at least 10% annually or a total goal of at least 90%.	
3.1.b	Increase Immunization Rate in Children	Increase Immunization Rates for Children 6 years of age	DAI	Numerator: The number of patients who are up-to-date on the following immunizations, including boosters: MMR, VZV, DTaP, IPV, Hep A, Hep B	Year 4 - Increase percentage by at least 10% annually or a total goal of at least 90%.	Q4 2016
				Denominator: The number of patients assigned to Beacon primary care provider who turn 6 years old during the measurement period	Year 5 - Increase percentage by at least 10% annually or a total goal of at least 90%.	Q4 2017
	Increase Immunization Rate in Adolescents and Adults	Increase the percent of patients assigned to Beacon primary care provider who have completed recommended immunizations - adolescents	DAI	Baseline: 75% for Beacon patients	Year 3 - Increase percentage by at least 10% annually, or a 10% reduction to the gap to goal (90th percentile)	Q4 2015
3.2.a				Numerator: The number of patients that have each of the following on or before their 13th birthday: 1 MCV, 1 Tdap or 1 Td	Year 4 - Increase percentage by at least 10% annually, or a 10% reduction to the gap to goal (90th percentile)	Q4 2016
				Denominator: The number of patients assigned to Beacon primary care provider who turn 13 years old during the measurement period	Year 5 - Increase percentage by at least 10% annually, or a 10% reduction to the gap to goal (90th percentile)	Q4 2017
				Baseline: 18% for Beacon patients	Year 3 - Increase percentage by at least 10% annually or a total goal of at least 50%.	

Category	Measure	Metric	Data source	Baseline Performance Level (include numerator/denominator)	Target	Completion Date
Category	3 (Continued)					
3.2.b Cont'd.	Increase Immunization Rate in Adolescents and Adults	Increase the percent of patients assigned to Beacon primary care provider who have		Numerator: The number of patients assigned to Beacon primary care provider who receive the meningococcal vaccine (MCV) booster between their 16th and 18th birthdays	Year 4 - Increase percentage by at least 10% annually or a total goal of at least 50%.	Q4 2016
cont a.		completed recommended immunizations - adolescents		Denominator: The number of patients assigned to Beacon primary care provider who turn 17 or 18 years old during the measurement period	Year 5 - Increase percentage by at least 10% annually or a total goal of at least 50%.	Q4 2017
		Increase the percent of patients assigned to Beacon primary care provider with a diagnosis of asthma who receive an annual influenza vaccination		Baseline: 68% for Beacon patients	Year 3 - Increase percentage by at least 10% annually or a total goal of at least 90%	Q4 2015
3.3	Asthma Influenza Vaccine		Claims, Vaccine Registry	Numerator: Number of patients assigned to Beacon primary care provider with diagnosis of asthma who have a record of influenza immunization in the previous 12 months.	Year 4 - Increase percentage by at least 10% annually or a total goal of at least 90%	Q4 2016
				Denominator: Number of patients assigned to Beacon primary care provider with a diagnosis of asthma	Year 5 - Increase percentage by at least 10% annually or a total goal of at least 90%	Q4 2017
				Baseline: 88% for Beacon patients	Year 3 - Increase percentage by at least 10% annually or a total goal of at least 98%	Q4 2015
3.4	Anemia in Children	Increase the percentage of children two years of age who had hemoglobin/hematocrit testing by their second birthday	Hybrid Measure - Claims Data and Chart Review	Numerator: Children assigned to Beacon primary care provider who turn two years of age during the measurement year with a hemoglobin and/or hematocrit test on or before the child's second birthday	Year 4 - Increase percentage by at least 10% annually or a total goal of at least 98%	Q4 2016
				Denominator: Children assigned to Beacon primary care provider who turn 2 years old during the measurement period	Year 5 - Increase percentage by at least 10% annually or a total goal of at least 98%	Q4 2017

Category		Metric	Data source	Baseline Performance Level (include numerator/denominator)	Target	Completion Date
Category	3 (Continued)					
				Baseline: 68.2% for Beacon patients	Year 3 - Increase percentage by at least 10% annually, or a total goal of at least 80%	Q4 2015
3.5	Patient/Family Experience Coordination of Care	Improve the patient/family experience Coordination of Care; "If your provider ordered labs/x-rays, or other studies, did someone call to follow up the results in a timely manner?" (Yes 90% of time)	Survey	Numerator: Number of adolescent patients with two or more chronic conditions or one chronic condition at risk for a second that receive depression screening with a standardized tool.	Year 4 - Increase percentage by at least 10% annually, or a total goal of at least 80%	Q4 2016
		emery manner: (res sow or ame)	1	Denominator: Number of adolescent patients with two or more chronic conditions or one chronic condition at risk for a second in the measurement period.	Year 5 - Increase percentage by at least 10% annually, or a total goal of at least 80%	Q4 2017
	Establish Emergency Information Form (EIF)	Increase the percent of Beacon patients who have an Emergency Information Form for use by EMS and receiving health organizations	Medical I Record V Review f	Baseline: 3% for Beacon patients	Year 3 - Increase percentage by at least 25% annually or a total goal of at least 90%	Q4 2015
3.6				Numerator: Number of Beacon patients who have a Pediatric Information Form for EMS completed in a 12 month period	Year 4 - Increase percentage by at least 25% annually or a total goal of at least 90%	Q4 2016
				Denominator: Number of Beacon patients	Year 5 - Increase percentage by at least 25% annually or a total goal of at least 90%	Q4 2017
				Baseline: 0% since "Health and Services computerized template is not completed"	Year 3 - Increase percentage by at least 30% annually or a total goal of at least 90%	Q4 2015
3.7	Care Plan Development	Improve the number of Beacon patients who receive effective care coordination of healthcare services when needed	Medical Record Review	Numerator: Number of eligible Beacon patients with a documented Health and Services care plan in the previous 13 months	Year 4 - Increase percentage by at least 30% annually or a total goal of at least 90%	Q4 2016
				Denominator: Number of eligible Beacon patients	Year 5 - Increase percentage by at least 30% annually or a total goal of at least 90%	Q4 2017

Category		Metric	Data source	Baseline Performance Level (include numerator/denominator)	Target	Completion Date
Category	4 			Baseline rate 305/1,000	Year 3 - 300/1,000	Q4 2015
4.1	ED utilization for asthma	X CMH ED visits with primary diagnosis of asthma/1,000 CMH patients with Kansas Medicaid and diagnosis of asthma	Papart/EUD	Numerator: Number of CMH patients 2- 17 yoa with a diagnosis of asthma who have 1 or more ED visits with primary diagnosis of asthma in the last 6 months	Year 4 - 2.5% decrease from baseline	Q4 2016
				Denominator - Number of CMH patients ages 2-17 who have had a diagnosis of asthma in the previous six months	Year 5 - 5% decrease from baseline	Q4 2017
	Decrease readmissions	30 day all-cause readmission rate following hospitalization for patients with Kansas Medicaid		Numerator: Number of CMH inpatient hospitalizations among Kansas Medicaid	Year 3 - Baseline data collection	Q4 2015
4.2				patients that occur within 30 days of admission to the hospital after an inpatient stay	Year 4 - 1% decrease from baseline	Q4 2016
				Denominator: The number of Kansas Medicaid patients admitted to CMH that had an inpatient hospital stay during the evaluation period		Q4 2017
				BMI	Year 3 - 39.2%	Q4 2015
		Percentage of patients 3-17 years of age with Kansas Medicaid who had an		Baseline 34.7%	goal in number of patients in targeted population will have	Q4 2016
	Weight Assessment and Counseling for Nutrition and	outpatient visit with a CMH Primary Care		National benchmark - 90th	documented Weight	
4.3.a	Dhysical Activity for Children	Physician (PCP) in a Children's Mercy Primary Care clinic with: *Height, weight, and body mass index (BMI) percentile documentation		Numerator: Number of patients 3-17 yoa who had height, weight, BMI documented during the measurement year. Denominator: Number of patients 3-17 yoa	Year 5 - 10% reduction in gap to goal in number of patients in targeted population will have documented Weight Assessment	Q4 2017

Category	Measure	Metric	Data source	Baseline Performance Level (include numerator/denominator)	Target	Completion Date
Category	4 (Continued)					
				Counseling for Nutrition	Year 3 - 50%	Q4 2015
		Percentage of patients 3-17 years of age with Kansas Medicaid who had an outpatient visit with a CMH Primary Care Physician (PCP) in a Children's Mercy		Baseline 46.9%	Year 4 - 10% reduction in gap	
4.3.b	Weight Assessment and Counseling for Nutrition and Physical Activity for Children		EHR/Claims	National benchmark - 90th	to goal in number of patients in targeted population will have documented Counseling for Nutrition	Q4 2016
	and Adolescents	Primary Care clinic with: *Counseling for nutrition		Numerator: Number of patients 3-17 yoa who had nutritional counseling during the measurement year.	Year 5 - 10% reduction in gap to goal in number of patients in targeted population will have	Q4 2017
				Denominator: Number of patients 3-17 yoa	documented Counseling for Nutrition	
	Weight Assessment and Counseling for Nutrition and Physical Activity for Children and Adolescents	Percentage of patients 3-17 years of age with Kansas Medicaid who had an outpatient visit with a CMH Primary Care Physician (PCP) in a Children's Mercy Primary Care clinic with: *Counseling for physical activity	EHR/Claims	Counseling for Physical Activity	Year 3 - 47%	Q4 2015
				Baseline 44%		Q4 2016
				National benchmark - 90th	Year 4 & Year 5 - 10% reduction each year in gap to goal in number of patients in targeted population will have documented Counseling for Physical Activity	Q4 2017
4.3.c				Numerator: Number of patients 3-17 yoa who had counseling for physical activity during the measurement year. Denominator: Number of patients 3-17		
				yoa		
				Baseline: 51.6%	Year 3 - 55.9%	Q4 2015
		The percentage of children 2-18 years of age who were diagnosed with pharyngitis, dispensed an antibiotic and received a group A streptococcus (strep) test for the episode	EHR/Claims	National benchmark- 90th	Year 4 - 10% reduction in the gap to goal in the number of patients in targeted population will have Appropriate Testing for Children with Pharyngitis	Q4 2016
4.4	Appropriate Testing for Children with Pharyngitis			Numerator: A group A streptococcus test in the seven-day period from three days prior to the Index Episode Start Date (IESD) through three days after the IESD Denominator: The number of children 2-	patients in targeted population	Q4 2017
				18 years of age who were diagnosed with pharyngitis and dispensed an antibiotic	for Children with Pharyngitis	

Category	Measure	Metric	Data source	Baseline Performance Level (include numerator/denominator)	Target	Completion Date
Category	4 (Continued)					
	Medi child Physi Lead Testing Prima age d least test c			Baseline: 42.7% of children age 2 yrs have at least one capillary of venous blood test	Year 3 - 45.7% of patients age 2 yoa have one or more blood lead tests	Q4 2015
		December of all large with Kenner		National benchmark - 90th		
4.5		Percentage of children with Kansas Medicaid who had an outpatient well- child visit with a CMH Primary Care Physician (PCP) in a Children's Mercy Primary Care clinic who turn two years of age during the measurement year with at least one capillary or venous blood lead test on or before the child's second birthday	EHR/Claims	Numerator: Children who turn two years of age during the measurement year with at least one capillary or venous blood lead test on or before the child's second birthday that have a well-child visit with a CMH Primary Care Physician.	Year 4 - 10% reduction in the gap to goal of lead screening rate in targeted population	Q4 2016
				Denominator: Children who turn 2 years old during the measurement period that have a well-child visit with a CMH Primary Care Physician	Year 5 - 10% reduction in the gap to goal of lead screening rate in targeted population	Q4 2017

ATTACHMENT P:

<u>Section 1115 Substance Use Disorder (SUD) Demonstration:</u> <u>Implementation Plan</u>

Introduction:

Although Kansas is still below the national average rate for drug overdose mortality, Opioid overdose deaths in Kansas have risen significantly in recent years, and the State is acting strategically to address the crisis as reported in the Kansas State Opioid Response Grant to Substance Abuse and Mental Health Services Administration (SAMSHA) (TI-18-015. P. 1) based on Kansas vital statistics data for age adjusted drug poisoning mortality rates, 2012-2016. Based this vital statistics data, some key facts include:

- The age adjusted drug poisoning mortality rate was 10.9 deaths per 100,000 Kansans.
- From 2012 to 2016, there were a total of 1,583 drug poisoning deaths in Kansas. From 1999 to 2014, drug poisoning death rates have tripled-placing deaths from poisoning the leading cause of injury related deaths in Kansas.
- Drugs, including prescription, over the counter and illicit drugs, account for more than 80% of all poisoning deaths.
- Seventy-five percent of the drug poisoning deaths in 2014 were unintentional, 17% were due to suicide and 7% were of an undetermined intent.
- Kansans aged 45 years old had the highest rate of drug poisoning deaths involved a prescription pain reliever such as hydrocodone or oxycodone.
- Almost 85% (84.3%) of those deaths involved either a pharmaceutical opioid (e.g., Oxycodone, Hydrocodone), a Methamphetamine/Amphetamine drug (e.g., illicit meth or Adderall), or a Benzodiazepine (e.g. Xanax, Valium). It is of note that, individuals born between 1955 and 1970 experienced a disproportionately higher drug poisoning mortality rate as compared to younger generations.

In addition to prescription opioid death, Kansas has also seen an increase in heroin related and synthetic opioid deaths since 2010. Specifically:

- In 2014, there were 56 drug deaths involving either heroin or a synthetic opioid, such as fentanyl, (age adjusted rate 2.0 deaths per 1000,000 population) representing about 34% of all drug deaths involving an opioid-a 200% increase since 2010 (age adjusted rate: 1.1 deaths per 100,000 population). These rates are likely under estimates of the drug deaths caused by narcotic agents since there are a number of drug deaths where the deaths do not mention a drug specifically.
- Along with an increase in heroin and synthetic opioid deaths is an estimated increase in the number of Kansans 26 years and older who have misused a prescription opioid pain reliever in the past year from 2010 (3.26% to 2014(3.49%).

This Substance Use Disorders (SUD) Demonstration Implementation Plan outlines the State's strategy to provide a full continuum of services for SUD treatment to KanCare members. This waiver request is consistent with Kansas' current strategy to combat the epidemic and builds off

its system of care in Medicaid to provide more complete services, particularly in areas of limited coverage and service gaps such as higher levels of care. The KanCare Section 1115 Waiver Demonstration Renewal Application, submitted to Center for Medicare and Medicaid Services (CMS) on December 20, 2017 (Attachment #1, KanCare 2.0 Section 1115 Waiver Demonstration Renewal Application, Final Submission, Dec 2017, page 25) includes this waiver request.

Kansas' SUD Crisis

National studies suggest that patients with a higher dose of opioids, multiple prescribers and several pharmacies are more likely to die from an opioid overdose. Experts have attributed the rise in opioid use disorders (OUD) and the overdose crisis to the increased rate of prescription opioids dispensed since the 1990s. According to the Centers for Disease Control (CDC), the number of prescription opioids dispensed in the U.S. has nearly quadrupled in the past decade. Concurrently, the rate of opioid-related deaths has more than doubled in the United States since 2005. Opioid overdoses accounted for a considerable number of Kansas's drug poisoning deaths from 2012 to 2016. Though the rate of overdose deaths in Kansas remains below the national average, 2016 Kansas vital statistics data indicates that the age-adjusted drug poisoning mortality rate was 10.9 deaths per 100,000 Kansans. From 2012 to 2016, there were a total of 1,583 drug poisoning deaths in Kansas. Almost eighty-five percent (84.3%) of those deaths involved either a pharmaceutical opioid (e.g., Oxycodone, Hydrocodone), a Methamphetamine/Amphetamine drug (e.g., illicit meth or Adderall), or a Benzodiazepine (e.g. Xanax, Valium).

An important factor associated with the increase in drug poisoning deaths in Kansas is the supply of prescription opioids. Kansas's Prescription Drug Monitoring Program, K-TRACS, tracks and monitors Schedule II through IV controlled substances, such as prescription opioids, and other drugs of concern dispensed in Kansas. K-TRACS provides public health and public safety professionals with dispensation data of these drugs statewide. In 2017, there were at least 2,579,058 opioid prescriptions and 189,525,054 opioid units (i.e., pills, patches, films, or vials) dispensed to Kansas patients. This corresponds to a rate of 88.5 prescriptions per 100 Kansans and 65.1 opioid units per Kansan. This is equivalent to dispensing an approximate 14-day supply of an opioid prescription to 8 out of 10 Kansas residents in 2017. Experts estimate that about 100,000 Kansans, or 3 out of every 10, have misused prescription pain medication in a way other than as directed by a doctor or more than the prescribed amount. There was an approximate 9 percent decrease in opioid dispensing statewide from 2016 to 2017 in Kansas, or approximately 249,942 fewer opioid prescriptions. This reduction is consistent with national trends. However, the use of opioids among young adults is a major concern. The Kansas Communities that Care Student Survey (KCTC) assesses prescription drug misuse among Kansas youth in addition to other health risk and protective factors. According to 2017 KCTC data, 3.7 percent of Kansas youth in grades 6, 8, 10 and 12 report using prescription medications not prescribed to them. Of those, more than 75 percent reported that they received, bought or stole them from a friend or relative. The Kansas

¹ CDC Wonder Online Database, released December 2016. Sourced from: https://www.kmap-state-ks.us/Documents/Content/Bulletins/18027%20-%20General%20-%20Opioid 2.pdf.

² National Institute on Drug Abuse, revised January 2019. Available at: https://www.drugabuse.gov/drugs-abuse/opioids/opioid-overdose-crisis.

Young Adult Survey also measures prescription and illicit drug use among Kansas young adults ages 18 to 25. In 2017, 6.8 percent of young adults reported using prescription pain medication at least once in the past 30 days, 40 percent did not have a prescription for it. Of the people that report the misuse of prescription pain medications, more than 91 percent reported that they received, purchased or stole them from a friend or relative.

Kansas' Strategic Response to the Opioid Overdose Crisis

Kansas Department for Aging and Disability Services (KDADS) serves as both the State Mental Health Authority (SMHA) and Single State Agency (SSA) for Substance Abuse in Kansas. The Strategic Opioid Response set forth by the SSA with SAMSHA in the State Opioid Response Grant (SOR TI-18-015) will utilize a statewide strategic plan developed through a multidisciplinary statewide process. The strategic plan builds upon existing opioid efforts and tools to combat the opioid epidemic, including the SAMHSA funded State Targeted Response to the Opioid Crisis (STR) Grant, focused on OUD treatment, prevention, and recovery. Kansas was also a recipient of a Partnership For Success 2015 Grant to strategically address prescription drug misuse and abuse in four sites across the State. The Kansas Department of Health and Environment (KDHE) was the recipient of Prescription Drug Overdose (PDO): Data-Driven Prevention Initiative (DDPI) Grant from the Centers for Disease Control (CDC). The Kansas Foundation for Medical Care (KFMC) is the recipient of funds from CMS to coordinate a pain management project at multiple locations across the State. The Statewide Prescription Drug Workgroup serves as a means of coordination and collaboration for these multiple initiatives and will continue to function in this capacity for the SOR grant as well. As part of these federally funded efforts, Kansas will expand access to medication-assisted treatment (MAT) by using a regional approach. The State will require regional grantees to promote primary care provider enrollment in buprenorphine or buprenorphine/ naloxone combination medication prescribing accompanied by education on evidence-based best practices for prescribing opioids and the importance of behavioral health treatment with MAT. The Opioid SOR Grant Access to Care Project Coordinator in each region will be responsible for the development and expansion of MAT services in partnership with clinics, providers, and hospitals. Regional grantees will identify gaps in care specific to their regions and populations with strategies to address these gaps.

In September 2018, the Governor's Task Force on Substance Abuse set strategic priorities to combat the opioid epidemic. These strategies include expanding access to treatment and recovery support, as well as increasing the use of data and health information technology, particularly in reducing opioid prescribing and opioid dependence. These strategies are consistent with this SUD Demonstration request.

The Current Delivery System

KanCare currently integrates medical, behavioral, and long-term care health delivery systems and covers mandatory and optional services under the approved Medicaid State Plan. KanCare provides access to all critical levels of care for opioid use disorder (OUD) and SUD. KanCare contracts with three MCOs statewide to provide access to the American Society of Addiction Medicine (ASAM) levels. The KanCare criteria for treatment is a fidelity-based adaptation of the ASAM Patient Placement Criteria. The Kansas Department for Aging and Disability

Services (KDADS) provide required licenses to KanCare-enrolled SUD treatment providers. Currently State law also requires licenses for any provider who delivers SUD treatment services in a facility setting.

KanCare delivers the outpatient benefits described below pursuant to the service requirements in the Kansas Medicaid State Plan - Attachment 3.1-A, 13.d. The State Plan requires the provision of inpatient and detoxification (withdrawal management) services in State certified facilities. The Kansas Medical Assistance Program Substance Use Disorder Services Provider Manual (KMAP-SUD-PM) details eligibility and service requirements for all KanCare OUD and SUD services by ASAM level. The Manual (Attachment #2, KMAP-SUD-PM) provides eligible Medicaid recipients who need SUD or OUD treatment with the full spectrum of care, including outpatient treatment, peer recovery support, intensive outpatient services, medication assisted treatment (MAT), intensive inpatient services, withdrawal management, and residential treatment. MCO network providers include specialty providers such as Women's Treatment Centers for woman and children, which offers prenatal services and services to meet the developmental needs of children. KanCare requires the provision of Person-Centered Case Management as a one-on-one goal-directed service for individuals with a SUD, to assist individuals in obtaining access to needed family, legal, medical, employment, educational, psychiatric, and other services. For individuals served by an MCO, this service must be a part of the treatment plan developed and determined medically necessary by the MCO.

Access to treatment varies by region; western Kansas, a rural, frontier area has very little access to opioid use disorder treatment, including MAT (methadone clinics and buprenorphine prescribers). There are currently nine Methadone Maintenance Treatment clinics in Kansas located primarily in the largest urban areas of the State. These clinics provide non-residential services of long-term methadone maintenance and other medication assistance to support and sustain recovery. Most patients who access these services pay out of pocket for methadone maintenance treatment. Since KanCare does not pay for methadone as a MAT (it covers methadone only for use in pain management), there is currently only one methadone dispensing provider who is in the KanCare network. KanCare will revisit the issue of covering methadone for MAT and make a recommendation of policy within the first half of 2019. This policy will consider the requirement that all inpatient residential treatment centers (including all those currently excluded as IMDs) provide access to MAT through direct provision of the KanCare approved MAT formularies or by coordinated referral and treatment initiation to a KanCare MAT provider.

SUD Demonstration Goals

Kansas will use this 1115 demonstration authority to pursue the following goals:

1. <u>Increased rates of identification, initiation, and engagement in treatment for OUD and other SUDs</u>: Kansas receives federal funds through SAMSHA, including State Opioid Response and Strategic Targeted Response grants, to run awareness campaigns on the availability of treatment. Kansas continues to support expanding screening, brief intervention, and referral to treatment (SBIRT) as a SUD mitigation practice. Increasing outreach and community education efforts will, in turn, increase need for provider capacity for SUD services, particularly for residential treatment services. Kansas will need to engage facilities of 16 beds

or more (IMDs) to have the appropriate capacity for services at the residential and inpatient level.

- 2. <u>Reductions in overdose deaths</u>, <u>particularly those due to opioids</u>: Kansas continues its efforts toward reduction of opioid overdose deaths, and the addition of services under this IMD waiver exclusion is a crucial step in assuring access to treatment at all needed levels of care for Medicaid beneficiaries. KDADS currently provides ongoing certification training to SUD providers for Persons Centered Case Management based on the principals and practices of Strength Based Case Management as developed at the University of Kansas. KanCare delivers this service at all levels of care in SUD programs, and training outcomes reflect increased engagement and retention in services. Beginning in 2019, KanCare plans to require inpatient residential treatment facilities to:
 - Offer and initiate MAT to all patients who would be clinical candidates for MAT; and
 - Improve care coordination and transition of care to the community.

MCOs will report readmission rates and the State will work with KanCare MCOs to develop incentives and/or financial measures to hold residential treatment providers accountable for demonstrating effective engagement of all patients in long term recovery services and reducing readmissions.

- 3. Reduce utilization of emergency departments and inpatient hospital settings for OUD and other SUD treatment where the utilization is preventable or medically inappropriate through improved access to other continuum of care services: KDADS contracts with three existing Community Crisis Centers (CCCs) that support and stabilize individuals and engage them in community-based treatment. Services include assessment, sobering, withdrawal management and referral to treatment. Medicaid pays CCCs for crisis intervention and counseling services (but not sobering or withdrawal management) for its beneficiaries. Early data show CCCs have been successful in diverting clients served from incarceration as well as admission to emergency rooms and hospitals. Continued expansion of MAT services, peer supported recovery services, and increased care coordination between community and hospital providers are outlined in the tables below as future actions to be taken in this waiver implementation.
- 4. <u>Fewer readmissions to the same or higher level of care where readmissions are preventable or medically inappropriate for OUD and other SUDs:</u> The KanCare program has taken measures to promote appropriate admissions for OUD and SUD treatment based on ASAM guidelines (see milestone tables below for more information). Beginning in 2019, KanCare MCOs will have to meet additional care coordination requirements for SUD, OUD and behavioral health conditions that specifically require MCOs to coordinate care with an aim toward reducing readmissions (see table 6 below).
- 5. <u>Improved access to care for physical health conditions among beneficiaries with OUD or other SUDs</u>: KanCare has made the integration of physical healthcare and behavioral healthcare a focus for the new contracts in effect in 2019. These provisions will improve care coordination and the physical health of beneficiaries with OUD. The State will require MCOs

to work with inpatient and residential facilities to facilitate care transitions and care coordination. The State is also encouraging new payment models to encourage better health outcomes through integration. (Attachment, #1, KanCare 2.0 Section 1115 Waiver Demonstration Renewal Application, Final Submission, Dec 2017).

Milestone 1: Access to Critical Levels of Care for OUD and Other SUDs- The spectrum of care required in Milestone 1 is summarized in the Table below.

Milestone Criteria	Current State	Future State	Summary of Actions Needed
Criteria for completion of milestone	Provide an overview of current SUD treatment services covered by the state in each level of care. For services currently covered in the state plan, list the benefit category and page location; for services currently covered in a demonstration, include the program name and Special Term and Condition number.	Provide an overview of planned SUD treatment services to be covered by the state in each level of care: indicate whether planned services will be added to the state plan or authorized through the 1115.	Provide a list of action items needed to be completed to meet milestone requirements, if any. Include persons or entities responsible for completion of each action item. Include timeframe for completion of each action item.
Coverage of outpatient services	The State covers outpatient non-residential treatment consisting of group, individual, and/or family counseling, community psychiatric support, crisis intervention, and peer support. The State requires an individualized treatment plan, based on ASAM criteria, to be completed within 30 days of admission, updated every 90 days (Kansas Medicaid State Plan 3.1-A, 13.d. Page I).	No changes.	None

of
eded
•
CO
d/or
licies
IAT
nation
tings
on of
g of
_
e by
ark.
Caddillana land land land land land land land

Milestone Criteria	Current State	Future State	Summary of Actions Needed
		State Plan amendment process by the end of calendar year 2019.	
Coverage of intensive levels of care in residential and inpatient settings	Coverage of 24-hour medically directed evaluation and treatment services for SUD, with the availability of support services for co-occurring medical and mental disorders. (Attachment #2, KMAP-SUD-PM) The State currently covers ASAM levels 1, 2, 3.1, 3.3, 3.5, and 3.7 per the State Plan.	Coverage of SUD treatment includes IMDs with 16 or more beds that: (1) meet KDADS' licensing and certification requirements and (2) participate in MCO provider networks and meet appropriate credentialing requirements. Authorization for services will remain the same as MCOs' current procedure for residential SUD treatment (see Table 2 below).	Revision of Medicaid payment policies, and managed care contracts. Licensing and credentialing of IMDs as SUD residential providers by 12- month mark. Payment live by 12-month mark due to the time needed to license and credential IMDs as SUD providers.
Coverage of medically supervised withdrawal management	Per the Medicaid State Plan, covered for individuals whose withdrawal signs and symptoms are sufficiently severe to require primary medical and nursing care services. Includes 24-hour observation, monitoring, and counseling. (Attachment #2 KMAP- SUD-PM)	No changes.	None

2. Use of Evidence-based, SUD-specific Patient Placement Criteria

Milestone Criteria	Current State	Future State	Summary of Actions Needed
Criteria for completion of milestone	Provide an overview of current state use of evidence-based, SUD-specific patient placement criteria and utilization management approach to ensure placement in appropriate level of care and receipt of services recommended for that level of care.	Provide an overview of planned state implementation of requirement that providers use an evidence-based, SUD-specific patient placement criteria and use of utilization management to ensure placement in appropriate level of care and receipt of services recommended for that level of care.	Specify a list of action items needed to be completed to meet milestone requirements. Include persons or entities responsible for completion of each action item. Include timeframe for completion of each action item.
Implementation of requirement that providers assess treatment needs based on SUD-specific, multi-dimensional assessment tools that reflect evidence-based clinical treatment guidelines	The KanCare criteria for treatment is a fidelity-based adaptation of the ASAM Patient Placement Criteria. Contracted KanCare MCOs require their network providers to use ASAM criteria to assess patient treatment needs. Providers submit a common form to the KanCare MCOs to request authorization for residential treatment services. Each MCO uses its own criteria based on ASAM to make a determination to authorize treatment.	KDADS will work with MCOs and providers to develop one standardized placement criteria that has fidelity to the ASAM placement criteria and uses a multi-dimensional assessment by 2021.	Revise the current Kansas State Approved Placement Criteria (currently not in use at the MCOs) with a new KDADS approved criteria, available online to both MCOs and all providers by 2021. All MCOs and providers will be required to use the revised assessment tool.

Milestone Criteria	Current State	Future State	Summary of Actions Needed
Implementation of a utilization management approach such that (a) beneficiaries have access to SUD services at the appropriate level of care	KanCare MCO contracts require the implementation of a utilization management approach than ensures timely access to necessary services at the appropriate level of care. KanCare requires assessment, individual treatment plans and documentation of services. State monitoring of compliance is regular and ongoing. (Attachment #3-Current KanCare Contract EVT 0001028, Sections 2.2.40-2.2.40.14)	No changes.	None
Implementation of a utilization management approach such that (b) interventions are appropriate for the diagnosis and level of care	MCOs must have in place and follow, written policies, procedures, and practice guidelines for processing requests for prior authorization and authorization for requests for continuing services. The policies, procedures, and practice guidelines shall include requirements for use of the Kansas medical necessity definition and the ASAM criteria. (Attachment #3-Current KanCare Contract EVT 0001028, Sections 2.2.40-2.2.40.16)	No changes.	None
Implementation of a utilization management approach such that (c) there is an	MCOs are responsible for the development of utilization management for residential treatment. The State reviews and	No changes.	None

Milestone Criteria	Current State	Future State	Summary of Actions Needed
independent process for reviewing placement in residential treatment settings	approves MCO utilization management policies. The State also monitors grievances and appeals.		
	The decision or request shall be made by a health care professional who has appropriate clinical expertise in treating the Member's condition or disease. (Attachment #3-Current KanCare Contract EVT 0001028, Sections 2.2.40-2.2.40.16)		

3. Use of Nationally Recognized SUD-specific Program Standards to Set Provider Qualifications for Residential Treatment Facilities

Milestone Criteria	Current State	Future State	Summary of Actions Needed
Criteria for completion of milestone	Provide an overview of current provider qualifications for residential treatment facilities and how these compare to nationally recognized SUD-specific program standards, e.g., the ASAM Criteria	Provide an overview of planned use of nationally recognized SUD-specific program standards in improving provider qualifications for residential treatment facilities.	Specify a list of action items needed to be completed to meet milestone requirements. Include persons or entities responsible for completion of each action item. Include timeframe for completion of each action item
Implementation of residential treatment provider qualifications in licensure requirements, policy manuals,	KDADS licenses all provider organizations delivering SUD services, including all residential treatment facilities (IMD and others). Licensing regulations include standards for program	KanCare contracts effective in on 1/1/19 and in subsequent years will specify ASAM program compliant (or other national standards i.e. CARF) as the credentialing	Implementation of KanCare contracts effective on January 1, 2019. Development and use of ASAM program criteria compliant

Milestone	Current State	Future State	Summary of Actions
Criteria managed care	management, clinical	standards for MCO	Needed credentialing
contracts, or	hours, clinical and	provider agreements	standards for
other guidance.	supportive services,	(Attachment #5,	residential care by all
Qualification	staffing ratios, staff	Kansas Medicaid	MCOs within 12
should meet	qualifications, facility	Managed Care	months.
program	regulations, medication	(KanCare 2019) RFP	months.
standards in the	control, treatment	EVT0005464 p.66-67).	Revision (as needed)
ASAM Criteria	planning, record keeping,	[L7 10003 10 1 p.00 07).	of licensing standards
or other	client rights,	The State will revise	for residential care to
nationally	confidentiality, and	licensing standards	comply with ASAM
recognized,	quality improvement.	within 12-24 months.	program criteria and
SUD-specific	(Attachment #4	To complete this step,	other national
program	Standards for Licensure/	the State will review	standards within 12-24
standards	Certification of Alcohol	MCO contract	months.
regarding, in	and/or Other Drug	requirements for	
particular, the	Abuse Programs, rev.	credentialing and is in	
types of	<i>1/1/06)</i> . The standards	the process of	
services, hours	need to be reviewed and	comparing current state	
of clinical care,	revised to meet ASAM	licensing regulations to	
and credentials	program criteria and	ASAM criteria to	
of staff for	other national standards	identify the extent of	
residential	(i.e. CARF). See Future	changes that will be	
treatment	State for goals regarding	required.	
settings	revision.		
		Subsequently, the State	
	The Kansas Behavioral	will need to draft	
	Sciences Regulatory	regulations for public	
	Board (KSBSRB)	comment and follow	
	licenses individual (non-	relevant state	
	agency) Addiction	requirements before	
	Counselors as Licensed	they are effective.	
	Addiction Counselors or Licensed Masters		
	Addiction Counselors.		
	Standards and		
	procedures are set forth		
	in KAS 65-6607-6620		
	and KSBSRB regulations		
	102-7-1:12. (see		
	https://ksbsrb.ks.gov)		
	Under KanCare		
	contracts, MCOs are		
	responsible for assuring		

Milestone Criteria	Current State	Future State	Summary of Actions Needed
	the licensure and qualifications of providers according to the above established State licensure standards and Medicaid credentialing policies. (Attachment #6 KanCare 2.0 RFP EVT 0005464-Attachment C- 3.0-SUD Services p. 11-13 and section 4.3.1.1.2-SUD Treatment and MAT p.14)		
Implementation of a state process for reviewing residential treatment providers to ensure compliance with these standards	KDADS completes initial and periodic licensing surveys every 1-3 years, depending on compliance. (Attachment #4 Standards for Licensure/ Certification of Alcohol and/or Other Drug Abuse Programs, rev. 1/1/06 and Attachment #7 KDADS Licensing Surveyor Tool)	KDADS reviews and licenses IMDs in accordance with the Current State column of this row. By the 12-month mark, MCOs will credential them in their networks according to credentialing policies that conform to ASAM program criteria or other national standards for staffing, hours, access, training, and other relevant standards.	Development and use of ASAM program criteria compliant credentialing standards for residential care by all MCOs within 12 months. Update of licensing survey tool to examine provider compliance with any new program standards (e.g., types of services offered, hours of clinical care, staff credentials) within 12-18 months.
Implementation of requirement that residential treatment facilities offer MAT on-site or facilitate access off site	There is currently no requirement that residential treatment facilities offer MAT onsite. The State requires them to assess and refer as appropriate.	KanCare will require residential treatment providers to assess clients and initiate MAT onsite for willing clients. To complete this step, the State will review MCO contract requirements for	The State will update the licensing requirements within 12-24 months to require residential treatment providers to assess clients and initiate MAT onsite for willing clients.

Milestone Criteria	Current State	Future State	Summary of Actions Needed
		credentialing and is in the process of comparing current state licensing regulations to ASAM criteria to identify the extent of changes that will be required. Subsequently, the State will need to draft regulations for public comment and follow relevant state requirements before they are effective.	MCOs will implement provision by 18-month mark.

4. Sufficient Provider Capacity at Critical Levels of Care including for Medication Assisted Treatment for OUD

Milestone Criteria	Current State	Future State	Summary of
			Actions
			Needed
Criteria for completion of	Provide an overview of current provider capacities	Provide an overview of	Specify a list of action
milestone	throughout the State to	planned	items needed
	provide SUD treatment at each of the critical levels of	improvements to provider	to be completed to
	care listed in Milestone 1.	availability and	meet
		capacity intended to improve Medicaid	milestone requirements.
		beneficiary access	Include
		to treatment throughout the	persons or entities
		State at each of the	responsible
		critical levels of	for
		care listed in Milestone 1.	completion of each action
		minestone 1.	item. Include
			timeframe for
			completion of

Milestone Criteria	Current State	Future State	Summary of Actions Needed
			each action item.
Completion of assessment of the availability of providers enrolled in Medicaid and accepting new patients in the following critical levels of care throughout the state (or at least in participating regions of the state) including those that offer MAT: Outpatient Services; Intensive Outpatient Services; Medication Assisted Treatment (medications as well as counseling and other services); Intensive Care in Residential and Inpatient Settings; Medically Supervised Withdrawal Management.	The MCOs submit Geo Mapping reports to the State each quarter. The reports include sub-reports by specialty (including SUD providers), provider access and availability reports, including distance to nearest provider, urgent access standards, county breakdowns, and trended access data. KDHE has established processes to monitor and manage the Reports. Provider network access standards require the MCOs to meet requirements for licensed outpatient, inpatient, intensive outpatient, residential treatment, and withdrawal management. (Attachment #8 KanCare Network Adequacy Standards revised 8/6/18, p.9) If the State identifies a provider network deficiency, the State will work with the MCO to develop a plan of action to meet the standards and/or if an exception is necessary. The State may also issue a corrective action plan or liquidated damages, as appropriate.	The State will require MCOs to expand the existing infrastructure of MAT providers to improve member access to MAT, particularly in rural areas. The State will use Geo Mapping reports to monitor compliance. MCO will provide semi-annual reports outlining the network adequacy of each MCO for all levels of SUD service, by geographic region. These semi-annual reports will also include the number of providers accepting new patients for each level of care. Where Geo mapping does not provide this level of granularity, MCOs will be required to gather data for credentialing and provider network	The State will revise the provider network standards to include MAT by the 12-month mark. KDADS will implement MAT access assessment, training, and network development according to the SOR State plan submitted to SAMSHA for the 2019 project period.
	KDADS has assessed the needs and gaps in access to treatment, particularly MAT.	databases and report it to the State.	

Milestone Criteria	Current State	Future State	Summary of Actions Needed
	Gaps vary by region and are most severe in rural and frontier regions of the State.	(Attachment #5 Kansas Medicaid Managed Care (KanCare 2019) RFP EVT0005464 section 5.5.7 and section 5.8.3.2) The KDADS SOR coordinator will work closely with KDHE and its contracted MCOs to address MAT service gaps in rural and western regions of the State using its assessment summary for each region. KDADS will provide training to providers for increasing MAT capacity.	

5. Implementation of Comprehensive Treatment and Prevention Strategies to Address Opioid Abuse and OUD

Milestone Criteria	Current State	Future State	Summary of Actions Needed
Criteria for completion of milestone	Provide an overview of current treatment and prevention strategies to reduce opioid abuse and OUD in the State.	Provide an overview of planned strategies to prevent and treat opioid abuse and OUD.	Specify a list of action items needed to be completed to meet milestone requirements as detailed above. Include persons or entities responsible for

Milestone	Current State	Future State	Summary of
Implementation of opioid prescribing guidelines along with other interventions to prevent opioid abuse	KDHE issued KMAP General Bulletin 18101- effective June 1, 2018, to amend its prescribing guidelines for Opioid Products Indicated for Pain Management to require prior authorization for all patients covered under Kansas Medicaid for any prescription of long acting opioids and any prescription of short acting opioids exceeding a 7-day supply, with exceptions. (Attachment #9 KMAP General Map Bulletin 18101)	Though the Governor's SUD task force recommends requiring use of the prescription drug monitoring program (PDMP) K-TRACS by all clinicians authorized to prescribe medications subject to abuse and recommends all pharmacists register with K-TRACS, use is currently voluntary. Mandatory Registration with K-TRACS is currently under review by the KS AG as an administrative	Summary of Actions Needed completion of each action item. Include timeframe for completion of each action item. Final review of mandatory K- TRACS registration (currently before the AG) by 06/19. Implementation of regulation by 12/19.
		regulation. Once approved, the Board will implement the regulation. K-TRACS is integrating with the EHRs of large group providers, hospitals and pharmacies (Walmart and Sam's pharmacies are currently linked). K-TRACS is working to have 100% of all pharmacies in the system.	
Expanded coverage of, and access to, naloxone for	Medicaid covers Naloxone in certain forms without prior authorization and it is available at pharmacies	No changes.	None
overdose reversal	without a prescription (K.A.R. 68-7-23)		

Milestone	Current State	Future State	Summary of
Criteria			Actions Needed
Implementation of strategies to increase utilization and improve functionality of prescription drug monitoring programs	Kansas remains a national leader for PDMPs. The Board created and hosted the first PDMP Administrators Roundtable in August 2017. K-TRACS includes all retail and outpatient dispensing records for any controlled substance or drug of concern dispensed in Kansas or to a Kansas resident, regardless of whether the pharmacy is in Kansas. The only exception is for quantities dispensed in the emergency room for 48 hours or less. The software accommodates large chains, independent and small pharmacies, and works seamlessly with the NABP PMP Interconnect® at no charge by NABP. PMPi facilitates the transfer and availability of PDMP data to all 41 participating states. Kansas is currently sharing data with 30 states. Prescriber E-Recap (PERx) is a convenient way for the PDMP to provide prescribers with a snapshot of their prescribing practices regarding controlled substances.	K-TRACS is expanding capabilities to provide interoperability services for all prescribers and pharmacists in Kansas to access K-TRACS through the PDMP Gateway®. This Statewide integration increases availability, ease of access, and use of a patient's controlled substance prescription history for making critical and informed prescribing and dispensing decisions. This integration creates one-stop-shop making K-TRACS data directly available in the patient's electronic record. Increase utilization of K-TRACS for surveillance and intervention.	None Needed

6. Improved Care Coordination and Transitions between Levels of Care

Milestone	Current State	Future State	Summary of
Criteria			Actions
			Needed
Criteria for completion of milestone	Provide an overview of current care coordination services and transition services across levels of care.	Provide an overview of planned improvements to care coordination services and transition services across levels of care.	Specify a list of action items needed to be completed to meet milestone requirements. Include persons or entities responsible for completion of each action item. Include timeframe for completion of each action item.
Implementation of policies to ensure residential and inpatient facilities link beneficiaries with community-based services and supports following stays in these facilities.	The State Opioid Response Grant includes activities of a State Opioid Coordinator to work with providers on care coordination and transition services across levels of care. MCOs are responsible to link beneficiaries with community-based services and providers that will coordinate transitions of care.	The current 1115 waiver expands the responsibilities of MCOs to ensure individualized care coordination and links with community-based recovery support for beneficiaries. (Attachment #1 KanCare 2.0 Section 1115 Waiver Demonstration Renewal Application, Final Submission, Dec 2017)	KDHE and KDADS will implement at coordinated approach to increasing service coordination across the spectrum of care, according to activities outlined in the State Opioid Response Grant and the KanCare 1115 wavier. These activities will be completed in a 12-month timeframe.

Milestone Criteria	Current State	Future State	Summary of Actions Needed
Additional policies to ensure coordination of care for co-occurring physical and mental health conditions	KanCare requires the provision of Person-Centered Case Management as a one-on-one goal-directed service for individuals with a SUD, to assist individual in obtaining access to needed family, legal, medical, employment, educational, psychiatric, and other services. For individuals served by an MCO, this service must be a part of the treatment plan developed and determined medically necessary by the MCO or by the contracted ASO for all others.	The current 1115 waiver under review at CMS (Attachment #1 KanCare 2.0 Section 1115 Waiver Demonstration Renewal Application, Final Submission, Dec 2017) increases support for individuals with behavioral health needs (including SUD) and expands MCO service coordination to assist individuals with accessing housing, food, employment, and other social needs. MCOs will also manage transitions of care between hospital and emergency room admissions to reduce readmission and adverse outcomes. (Attachment #5 Kansas Medicaid Managed Care (KanCare 2019) RFP EVT0005464 p.11,31-35,56, 59-63)	KDHE will implement Future State activities in accordance with the 1115 waiver implementation timetable within 12 months of waiver approval.

Section II - Implementation Administration

Please provide the contact information for the state's point of contact for the Implementation Plan.

Name and Title Andy Brown, Commissioner of Behavioral Health Services

Telephone Number: 785-291-3359 Email Address: Andrew.Brown@ks.gov

Section III - Relevant Documents

Please provide any additional documentation or information that the state deems relevant to successful execution of the implementation plan.

Included under a separate cover are the following attached documents, referenced throughout this text:

- 1. KanCare Section 2.0 1115 Waiver Demonstration Renewal Application, Final Submission, Dec 2017
- 2. The Kansas Medical Assistance Program Substance Use Disorder Services Provider Manual (KMAP-SUD-PM)
- 3. Current KanCare MCO Contract EVT 0001028
- 4. Standards for Licensure/Certification of Alcohol and/or Other Drug Abuse Programs, rev. 1/1/06
- 5. Kansas Medicaid Managed Care (KanCare 2019) RFP EVT0005464
- 6. KanCare 2.0 RFP EVT 0005464 Attachment C- 3.0-SUD Services
- 7. KDADS Licensing Surveyor Tool
- 8. KanCare Network Adequacy Standards revised 8/6/18
- 9. KMAP General Map Bulletin 18101

ATTACHMENT Q:

Medicaid Section 1115 SUD Demonstration Monitoring Protocol – Part B Kansas - KanCare Submitted on March 3, 2020

Medicaid and CHIP State Plan, Waiver, and Program Submissions

PRA Disclosure Statement - This information is being collected to assist the Centers for Medicare & Medicaid Services in program monitoring of Medicaid Section 1115 Substance Use Disorder Demonstrations. This mandatory information collection (42 CFR § 431.428) will be used to support more efficient, timely and accurate review of states' SUD 1115 demonstrations monitoring reports submissions to support consistency of monitoring and evaluation of SUD 1115 Demonstrations, increase in reporting accuracy, and reduce timeframes required for monitoring and evaluation. Under the Privacy Act of 1974 any personally identifying information obtained will be kept private to the extent of the law. An agency may not conduct or sponsor, and a person is not required to respond to, a collection of information unless it displays a currently valid Office of Management and Budget (OMB) control number. The OMB control number for this project is **0938-1148 (CMS-10398 #57)**." If you have comments concerning the accuracy of the time estimate(s) or suggestions for improving this form, please write to: CMS, 7500 Security Boulevard, Attn: PRA Reports Clearance Officer, Mail Stop C4-26-05, Baltimore, Maryland 21244-1850.

1. Transmittal Title Page for the State's SUD Demonstration or SUD Components of Broader Demonstration

The state should complete this Transmittal Title Page as part of its SUD Monitoring Protocol. This form should be submitted as the title page of all Monitoring Reports. The content of this transmittal table should stay consistent over time.

State	Kansas
Demonstration Name	KanCare
Approval Date	August 7, 2019
Approval Period	January 1, 2019 – December 31, 2023
SUD (or if broader demonstration, then SUD Related) Demonstration Goals and Objectives	Under this SUD Demonstration, KanCare beneficiaries will have access to high quality, evidence-based OUD and other SUD treatment services ranging from medically supervised withdrawal management to on-going chronic care for these conditions in cost-effective settings while also improving care coordination and care for comorbid physical and mental health conditions.

2. Proposed Modifications to SUD Narrative Information on Implementation, by Reporting Topic

Summary of proposed	Related metric	Justification for modification			
modification	(if any)				
1. Assessment of Need and Qualif	ication for SUL	Services			
☐ The state has reviewed the corresponding to the model of the model		ts for narrative information in the SUD Monitoring Report Template and confirms that it will report the bed above.			
☐ The state has reviewed the corre narrative information as requested (its for narrative information in the SUD Monitoring Report Template and confirms that it will report the s).			
2. Access to Critical Levels of Car	re for OUD and	other SUDs (Milestone 1)			
☐ The state has reviewed the corresponding to the corresponding to the model of the corresponding to the correspo		ts for narrative information in the SUD Monitoring Report Template and confirms that it will report the bed above.			
☑ The state has reviewed the corresponding prompts for narrative information in the SUD Monitoring Report Template and confirms that it will report the narrative information as requested (no modifications).					
3. Use of Evidence-based, SUD-sp	ecific Patient P	Placement Criteria (Milestone 2)			
☐ The state has reviewed the corresponding prompts for narrative information in the SUD Monitoring Report Template and confirms that it will report the narrative information with the modifications described above.					
☑ The state has reviewed the corresponding prompts for narrative information in the SUD Monitoring Report Template and confirms that it will report the narrative information as requested (no modifications).					
4. Use of Nationally Recognized SUD-specific Program Standards to Set Provider Qualifications for Residential Treatment Facilities (Milestone 3)					

☐ The state has reviewed the correst narrative information with the modified		ts for narrative information in the SUD Monitoring Report Template and confirms that it will report the bed above.				
☐ The state has reviewed the corresponding to the		ts for narrative information in the SUD Monitoring Report Template and confirms that it will report the s).				
5. Sufficient Provider Capacity at	Critical Levels	s of Care including for Medication Assisted Treatment for OUD (Milestone 4)				
☐ The state has reviewed the correst narrative information with the modified		ts for narrative information in the SUD Monitoring Report Template and confirms that it will report the bed above.				
☐ The state has reviewed the corresponding information as requested (its for narrative information in the SUD Monitoring Report Template and confirms that it will report the s).				
6. Implementation of Comprehen	sive Treatment	and Prevention Strategies to Address Opioid Abuse and OUD (Milestone 5)				
☐ The state has reviewed the corresponding prompts for narrative information in the SUD Monitoring Report Template and confirms that it will report the narrative information with the modifications described above.						
\boxtimes The state has reviewed the corresponding prompts for narrative information in the SUD Monitoring Report Template and confirms that it will report the narrative information as requested (no modifications).						
7. Improved Care Coordination and Transitions between Levels of Care (Milestone 6)						
☐ The state has reviewed the corresponding prompts for narrative information in the SUD Monitoring Report Template and confirms that it will report the narrative information with the modifications described above.						

☑ The state has reviewed the corresponding prompts for narrative information in the SUD Monitoring Report Template and confirms that it will report the				
narrative information as requested (no modifications).				
8. SUD Health Information Technology (Health IT)				
☐ The state has reviewed the corre- narrative information with the mod		its for narrative information in the SUD Monitoring Report Template and confirms that it will report the bed above.		
☐ ☐ ☐ ☐ ☐ ☐ ☐ ☐ ☐ ☐ ☐ ☐ ☐ ☐ ☐ ☐ ☐ ☐ ☐		ots for narrative information in the SUD Monitoring Report Template and confirms that it will report the as).		
9. Other SUD-Related Metrics				
☐ The state has reviewed the corresponding information with the model.		ts for narrative information in the SUD Monitoring Report Template and confirms that it will report the bed above.		
☐ The state has reviewed the corre narrative information as requested (ots for narrative information in the SUD Monitoring Report Template and confirms that it will report the as).		
10. Budget Neutrality				
☐ The state has reviewed the corresponding prompts for narrative information in the SUD Monitoring Report Template and confirms that it will report the narrative information with the modifications described above.				
⊠ The state has reviewed the corresponding prompts for narrative information in the SUD Monitoring Report Template and confirms that it will report the narrative information as requested (no modifications).				
11. SUD-Related Demonstration Operations and Policy				

☐ The state has reviewed the corresponding prompts for narrative information in the SUD Monitoring Report Template and confirms that it will report the narrative information with the modifications described above.				
	☐ The state has reviewed the corresponding prompts for narrative information in the SUD Monitoring Report Template and confirms that it will report the narrative information as requested (no modifications).			
12. SUD Demonstration Evaluation	on Update			
☐ The state has reviewed the correst narrative information with the modi		is for narrative information in the SUD Monitoring Report Template and confirms that it will report the bed above.		
☐ The state has reviewed the corre- narrative information as requested (ts for narrative information in the SUD Monitoring Report Template and confirms that it will report the s).		
13. Other Demonstration Reporti	ng			
☐ The state has reviewed the corresponding prompts for narrative information in the SUD Monitoring Report Template and confirms that it will report the narrative information with the modifications described above.				
⊠ The state has reviewed the corresponding prompts for narrative information in the SUD Monitoring Report Template and confirms that it will report the narrative information as requested (no modifications).				
14. Notable State Achievements a	nd/or Innovatio	ons		
☐ The state has reviewed the corresponding prompts for narrative information in the SUD Monitoring Report Template and confirms that it will report the narrative information with the modifications described above.				
\boxtimes The state has reviewed the corresponding prompts for narrative information in the SUD Monitoring Report Template and confirms that it will report the narrative information as requested (no modifications).				

3. Acknowledgement of Budget Neutrality Reporting-

☑ The state has reviewed the Budget Neutrality workbook provided by the project officer and understands the expectations for quarterly and annual monitoring reports. The state will provide the requested budget neutrality information (no modifications).

4. SUD Demonstration Monitoring Reporting Schedule

Dates of reporting quarter	Broader 1115 DY	SUD DY	Reports due (per STCs schedule)	Measurement period associated with SUD information in report, by reporting category
08/07/2019- 09/30/2019	DY7 Q3	DY1 Q3	11/30/2019	Protocol in development
10/01/2019- 12/31/2019	DY7 Q4	DY1 Q4	2/29/2020	Protocol in development
01/01/2020- 03/31/2020	DY8 Q1	DY 2 Q1	5/31/2020	 Narrative information for SUD DY2 Q1 Grievances and appeals for SUD DY2 Q1 Other monthly and quarterly metrics for SUD DY1 Q4 Other annual metrics for SUD DY1
04/01/2020- 6/30/2020	DY8 Q2	DY 2 Q2	8/31/2020	 Narrative information for SUD DY2 Q2 Grievances and appeals for SUD DY2 Q2 Other monthly and quarterly metrics for SUD DY2 Q1 Annual metrics that are established quality measures for CY 2019 Retrospective metrics: (1) grievances for SUD DY1 Q3 and Q4 and (2) other monthly and quarterly metrics for SUD DY1 Q3
7/01/2020- 09/30/2020	DY8 Q3	DY 2 Q3	11/30/2020	 Narrative information for SUD DY2 Q3 Grievances and appeals for SUD DY2 Q3 Other monthly and quarterly metrics for SUD DY2 Q2
10/1/2020- 12/31/2020	DY8 Q4	DY 2 Q4	2/28/2021	 Narrative information for SUD DY2 Q4 Grievances and appeals for SUD DY2 Q4 Other monthly and quarterly metrics for SUD DY2 Q3

01/01/2021- 03/31/2021	DY 9 Q1	DY 3 Q1	05/31/2021	 Narrative information for SUD DY3 Q1 Grievances and appeals for SUD DY3 Q1 Other monthly and quarterly metrics for SUD DY2 Q4 Other annual metrics for SUD DY2
04/01/2021- 06/30/2021	DY9 Q2	DY3 Q2	08/31/2021	 Narrative information for SUD DY3 Q2 Grievances and appeals for SUD DY3 Q2 Other monthly and quarterly metrics for SUD DY3 Q1 Annual metrics that are established quality measures for CY 2020
07/01/2021- 09/30/2021	DY9 Q3	DY3 Q3	11/30/2021	 Narrative information for SUD DY3 Q3 Grievances and appeals for SUD DY3 Q3 Other monthly and quarterly metrics for SUD DY3 Q2
10/01/2021- 12/31/2021	DY9 Q4	DY3 Q4	02/28/2022	 Narrative information for SUD DY3 Q4 Grievances and appeals for SUD DY3 Q4 Other monthly and quarterly metrics for SUD DY3 Q3
01/01/2022- 03/01/2022	DY10 Q1	DY4 Q1	05/31/2022	 Narrative information for SUD DY4 Q1 Grievances and appeals for SUD DY4 Q1 Other monthly and quarterly metrics for SUD DY3 Q4 Other annual metrics for SUD DY 3
04/01/2022- 6/30/2022	DY10 Q2	DY4 Q2	08/31/2022	 Narrative information for SUD DY4 Q2 Grievances and appeals for SUD DY4 Q2 Other monthly and quarterly metrics for SUD DY4 Q1 Annual metrics that are established quality measures for CY 2021

07/01/2022- 09/30/2022	DY10 Q3	DY4 Q3	11/30/2022	 Narrative information for SUD DY4 Q3 Grievances and appeals for SUD DY4 Q3 Other monthly and quarterly metrics for SUD DY4 Q2
10/01/2022- 12/31/2022	DY10 Q4	DY4 Q4	2/28/2023	 Narrative information for SUD DY4 Q4 Grievances and appeals for SUD DY4 Q4 Other monthly and quarterly metrics for SUD DY4 Q3
01/01/2023- 03/31/2023	DY11 Q1	DY5 Q1	05/31/2023	 Narrative information for SUD DY5 Q1 Grievances and appeals for SUD DY5 Q1 Other monthly and quarterly metrics for SUD DY4 Q4 Other annual metrics for SUD DY 4
04/01/2023- 06/30/2023	DY11 Q2	DY5 Q2	08/31/2023	 Narrative information for SUD DY5 Q2 Grievances and appeals for SUD DY5 Q2 Other monthly and quarterly metrics for SUD DY5 Q1 Annual metrics that are established quality measures for CY 2022
07/01/2023- 09/30/2023	DY11 Q3	DY5 Q3	11/30/2023	 Narrative information for SUD DY5 Q3 Grievances and appeals for SUD DY5 Q3 Other monthly and quarterly metrics for SUD DY5 Q2
10/01/2023- 12/31/2023	DY11 Q4	DY5 Q4	2/29/2024	 Narrative information for SUD DY5 Q4 Grievances and appeals for SUD DY5 Q4 Other monthly and quarterly metrics for SUD DY5 Q3

ubmi t d n	01 01 2020										
							Per land MANAGED VVVVV			Migrating to action the province of the province of the province of the limit of the province of the limit of	
À se umani a mani e	refer to at on a SUS	Distingui ess s									
	A commend of	Landa d'edite e di g ed	Aumier is in me o a mono e ned in 1920 i alem mone dous rigar la da de di e moi glace de righ e m ana membre ad	Medical exact evenue cales	Mare In	One e v					
	A commend of	Medica differencia i such hii why ni ia edillidi T na meni G agran is	Number o la merca an arth a SUD dia non canda SUD a ari dise ni adur ngi a merca na migar i di salnat niha hi amo disilara a thama co mingar i di	Com							
	Seed of	3. Medicard Bernerick Louis N. S. Dannerick House N. J.		Com.	March.	Date of	01.01 019	Did to me	0.1 495		0.00
	S mal mil	6. Medica differencia i soni h US Dan mis arm al vi	Sumbre a la re se es esta Súbila nos senta Súbiras dos si dos si esta nel e	Sam.	Dan I		0.00 000	201 22	21.20		D 200
v			me sa m nigeri di mila nihe 2 man hakea e hemas a em nigeriad. Aumbe a la ne sa manifassi inca materi itanam ni a SiD inan Milakung			manus for	0.00 000	****		v .	n see
v	A qui ed	5. Medica di Benerola i s Tust di mani MD er 5. D.	to the terminal and the second control of th	Com		manual for	12 12 222			*	n 900
	Andre	5. As IDT sizes	Analysis of the control of a factor of the control	Cam.			01 01 01h				
Y	S mal mil				Mare In	Date # 1	01 01 019 12 11 019	DE no many		¥	D 308
Y		7 Seyermin	Number o la resta resolvana di a spin aversi in e in sipi obbaspio ederendo a una artificia la Titali un homessa meri seriodi. Nel Titali un homessa meri seriodi. Alla Titali un homessa meri seriodi. Alla Monder o la resta seriodica di dipi serio di una serio di serio di pi serio di artificia di una serio comendo la appro si pi una alla andienza la serio di una serio di serio di pi serio di una serio di		Mare In	Date # 1	01 01 019 12 11 019	DE no many		¥	0.308
	K qui ed	8. Ou parier tiler oven	man ergo mail at one with commit to appeal to prosent a erand man to long a	Cam	March		01.01.019			v	0.500
	S malest	et novelbet at mit nelPa (a Hespita) a lan Bernin	Number o uniquelo melo a symbous dilinera vera typa i miamile partial. In galari at anno escore e 1990, sehano per l'ambou pari mi 1901 e a ye stre l'anno escore de service se consensation and	Cam.			01.01.010				
	S mal mil	22 Asi misi ndisa tenderum	Surface to the company of the state of patient or the state of the sta		Mare to	n	01 01 010				n wa
*		11. Whitesal Meson in it	Surface on the second state with another agence or of the Lachanau paint		March March	·	01.01 019	70			0.100
		13. Medical and all a benefit	Sunter a transaction of the second of the se		March.		00.00 000	***			0.00
		N Assessment to a Nile	The same age angle is a symbol and a last shall also got the MD as don't be as much		Mare b	A	00.00.000	w			F. 1685
		16 Avanualis tay nikib	- 500	per 1160		manual for	01.01 010	Mr. o ata			6.444
		na logatemi paramania i arra na na loga og maramia da na migrande quili skom na na									ė .
		l a milagrag ma ambiada a migrando quili atom o a a milo la e l i tas lo also su e la l digra media tomas i leditas m ni									#
				Paralle submed							
	K qui ed	13 S D Provide A of all by	homories a pla idea who servine a list all all all and and qualitational live. Like in side against any exemption and	d tols or		man in	01.01 019	700			0.000
			herander a seriel calcular en est el elle distante al relació (se 10)	Parete sales							
	Repaired	16 S D Provide Aniability MAT									
Y		urt ainest of a restancia mentica decimal but		Cam SAMSA d to th		mean by	01 01 019 12 11 019	100	TO 1804	v .	130
			Contract of the second								
		of it toward Eng generics A solution and Other D log $_{11}=\Delta OO(Dep \ nde\ self-alone\ I(E))$	h aghan in at and CD admin on usign tent is till an inner type i min source or ye let out to i at an tent of his MET with n Littleys or held agree is.								
	K qui ed	15 ACC(Day rule self alone ((ET) ACC(A RQ & CCA Medica dibble Core (e)	2 E gag m min ADDT nom nit-years tagen been siz m who in to edit selm nit a dishah di wan me end i lian I ADD orni m.v MAZwi hin Idda s.u. he								
		NCQL NQ # 000 Med to #Adu (Co e le)					01.01 019 12.11 019				
*		S en Opi life at high De agein Pe s es With an	A tree 10.0 mm; is in an illustrate or used in broke mount of host	Com		mouse iv	12 15 619	DE no neur	no manur	¥	0.300
	Repaired	18 C nor PQLNQ # 960 Med ox d data (Creder)	ame with military and property of the state				01.01 019				
*			a and many relati			manus to	1111 414				n wa
	A commend of	29 Wilhood areas POA NO at 9501	A large 10.0 met is i s nould a wheal namin in with what we who not not p are plant a specials are a none op me bessed on a me ephant of s	Com	**	messa Ty					
		30	precipione a opisión, som se o merp me ilense d'une o merphem el s. 8 toppe 10 0 ment les is no sel d'inhed monto les sels séna se ables reste precipione a opisión para e han 120 egen phi e que sentire (1912) a 10 sons siturde se 1 toppe and son ou a maray se tile sand ou a mar e a mara.			man by					
N .		30 U en Opi ids at High De age non Mu t y e P no de s e Pe non W t mot Ca ne POU NO & MUI	and divide to lings and an out a many to destand out a many								
	Repaired	25 YOU IN SHOW Open a reliable set asymmetry	a a man m. Per ni gen bere sa mage 8 nd libe with annu intunen per pion n induandise melangi mi atam swith an mer lag mise inho pi na e				01 01 019 12 11 019				0.00
	A qui ed	C nt no type P a man the app in Opinid Due Disorde	Per ni gra ad it nife muni also withy a man thropy o CUDs or areas			anaa n	01.01.010	10.01 22	21.20	•	D July
	for room finalism to	22 KAND NO 1070] At material terror laws	ne i 180dep o con in mont ne ment			manual for	1111 414			*	n 900
			USS for Partie to whomat a steed and all has all and any sound not determine the steed								
		E B.L. colou and Other DisgliberD on de Tina mont Flow ded in Oil end all Ducha grad of USF all condi 16 and Other DisgliberD on a Finance mind One ange	e seald se a grap mei ton e. Oba pand mediatom e a cobe e d'ug u edia de Offishe, seven e u ea en al a additionni e tempt								
	A commend of	in a district of agreement of the minimum of the angle	Utiliza ante Pari esta sebasa erabe si estasi basin hadio ali aggitina i eraben i seraera								
						man to					0.100
			Per ni gen Sivis a bene sia minhahavan pinapal la massa men al Line sa ASS laures di per encrandula hada si ser piloti a men al Li essa								
		I manage at the St. of a great the Strengton y	The time and indicates in pair international materials in series of the time and tim								
	Equi ed	D par ment in Mental Health in the old in D he D ag 17 D panel med) NCDS NO # 605 Med on status Constal	motod a law specifies? do nother Dist Bodidos). Para mia e 2 Paramages (Duits o metal lines o substitutione stay								
		NCQS NQ # 605 Med or dilate t Co # Se]	m iv die lase specifie 10 de vertielle i it 11 teel digs). Peu elas 13 Peum agen 10 vi i vie schich belone sia y investa e sarup								
			is to mental if man ADD within Diagram held to vil (II standary). For a standard Person ages (Divi is a with helder standard y created a strong is to make all Person ages (Divi is a standard or in a standard or				01.01.010				0.00
W	m to honeyy 500 hos	oth I) in a total and a second met open sylventh Topen	non a menor in man ADD with a 7 d year the ED with E to all dival			messa Iv	12 15 410	25 m mm	N 860		4
_	Repaired	Old New site or miles I showage hit go white invalence for a real property of the last in a party of the contract of the contr	stamente e DRPs es i tal um e e her s	2000	Y 4	emas ly	ALAN ALAN 11 10 10	_	11 1904		1
	E qui ed	Now all our death of the angle is go within at		Cam	**	mouse by			11 1000		
						-man ny					å
0 to 0.0 to			ata number a 1 alone top and a withy tent energical of blad on lands 1 tel."	to enterior on 13		meas by	01 01 01 019 12 11 20	15 m mm	N 804		1.10
v	A qui ed	25 Medica differential o	ala numbe e. 0 i i s.e. 5 Dye 1 00 bene sia i sint em aus ementye ad	Com.	Mars Is	One e v	01 01 010 12 11 010	1541 00	0.00	v.	0.301
v	A qui ed	26 Paris of Early of SEC per 1000 Medica of	ala numbe e npa entsapape 1000 bere sia i s in hero assument e sal	Com.	Man b	Date of the	01 01 010 12 11 010	1541 00	0.000	v.	0.304
		25. A sales of exchange lane or a record SSD	hermoder is any ellip their tays in righteer stalls such 100 is righter menus in starr i d'information and uter authors an action 10 dais.			manus for	01.01.010	This ex	0	v.	0.400
	S mal mil	26. Our de ribre he in unit	Number or a end sender hands ing hermanas amon per unlamang libed and is notice into it ing one may aph to one underlay in measure at in Selts and notes appell to open to be seen and other mach is personal at a special of a								
	- 64 88	romaji wij		to relations		manus for	01.01.010	30	0	v.	0.400
		11 0-4-0-141	A ten or mande thous i gharmon or major indiamong shid Midis id Is not not including not may aph so not notify the imment of in Catholic								
v	- 4	N Interior	none aged at ages thereas are now do at each a per tour y appeals of a named at most 1 in administration of the state of the state of the state of the state of t	to relations success such		messa iv	01 01 010 12 11 010	100	0 1 444	v.	0.300
-	A comment of	28 S.D.S. ending William Mills	ata M dia id SSD up relegion e ide t al t su mente the SSDs during be								
	A comment of	30 Per Construction for males	Per case to E. Dis and contact the hormouse arrans are not	33	9	mous ly					
		TO BE ASSESSED AS A SECOND CO.	Account to advantable to a contract of			manus to					
	A qui ed	12 A sess of F vent in Androvate yites th Service in A still Medica differencial associations	hepe mages life to disse or mail hill/or a alianam size yo per nivera evol de ngi em aurometipe ni				0.01.02				
*		33 - G in any official width? when they in	Aurile or gi van 's India agiterna a majerial hata e exeditatio	Cam Americal ser		mouse by	01 01 010 12 11 010 01 01 010	20% no es e	no more	¥	0.300
v	A comment of	33 - G in any sited and a SUDT adminstration on 34 - A page site admin a SUDT adminstration on	to learn and on a control of the con	A month of the	Close ter	Date of the	01 01 010 12 11 010 01 01 010	1541 44	0 + 444	¥	0.304
×		35 A personal and SECT at the first in 155 C (1 at 1 a		American	A	n	01.01 019	1541 44	0 + 444	¥	
_	A commend of	as a contract of the contract of the	Of a last and a		A-r	A					

The SUD Monitoring Protocol Workbook (Part A) is also available in spreadsheet format on Medicaid.gov

Attachment R – SUD Health Information Technology (IT) Plan

The Kansas State Board of Pharmacy is responsible for administration of the Kansas Prescription Drug Monitoring Program (PDMP), known as K-TRACS, which tracks and monitors Schedule II through IV controlled substances and other drugs of concern in Kansas. The goal of the PDMP is to prevent the misuse, abuse, and diversion of controlled substances and drugs of concern, while ensuring continued availability of these medications for legitimate medical use. The Board requires each dispenser (pharmacy) to electronically submit information to the central data collection system for each controlled substance prescription or drug of concern dispensed in an outpatient setting. Prescribers and pharmacists may register for K-TRACS through the Board prior to utilizing the system. K-TRACS is a real-time, web-based system, and users can obtain patient information instantly from any location at any time with the proper login credentials.³

The Board employs a Director and a program manager to oversee and administer the PDMP and an epidemiologist in a grant-funded position through August 2019 to analyze K-TRACS data and provide necessary reporting under the federal grants. Additional administrative support is provided by Board of Pharmacy licensing staff.

The Board contracts directly with Appriss for the K-TRACS software. Appriss is the PDMP vendor for 44 other states and provides a strong PDMP solution. The software accommodates large chains, independent and small pharmacies, and works seamlessly with the National Association of Boards of Pharmacy (NABP) - PMP Interconnect® (PMPi) which facilitates the transfer of PDMP data to the 47 participating states. Kansas is currently sharing data with 31 states, including Colorado, Oklahoma, and Texas and recently began sharing with the St. Louis, Missouri PDMP which covers 71 participating jurisdictions. Together these include 84% of the population of Missouri and 85% of the pharmacies.

The Board received a grant in 2012 from the Substance Abuse and Mental Health Services Administration (SAMSHA) through the U.S. Department of Health and Human Services which funded integration of K-TRACS data into the Lewis and Clark Information Exchange (LACIE) and Via Christi Health Systems, enabling a single sign-on for access to a patient's medical record and K-TRACS history. The Board, in conjunction with KDHE, is now expanding that project to provide interoperability services for all prescribers and pharmacists in Kansas to access K-TRACS through the PDMP Gateway®. The project is funded by a grant from the Centers for Disease Control awarded to KDHE. INTEGRx.8 makes K-TRACS data directly available in the patient's electronic record. As of January 2019, 33 hospital corporations (with multiple sites statewide) 130 pharmacy chains and independent pharmacies (with multiple locations statewide) and 11 physicians' offices are integrated with K-TRACS in Kansas.

NarxCare is the newest upgrade to the K-TRACS system beginning January 2019. NarxCare provides patient and clinical decision support beyond the state produced patient's prescription

³January 2018 Report to Legislature: https://pharmacy.ks.gov/docs/default-source/ktracs/reports/2018-pdmp-legislative-report---final.pdf?sfvrsn=d9caa501_2

history by: 1) Compiling multiple state reports into one cohesive profile; 2) Analyzing data to provide reports, use scores, predictive scores, red flags, visualizations, and K TRACS data including narcotics, sedatives, and stimulants; 3) Including Medication Assisted Treatment (MAT) locators and CDC printable educational handouts; and finally 4) The Care Team Communications, a powerful tool within NarxCare for the prevention and treatment of substance use disorder provides coordination of care.

K-TRACS was implemented and operated using federal grant funds through June 30, 2016. The Board has now exhausted available grant funding to sustain the program, and the only remaining grant funding is for program enhancements. While the Board continues to pursue grant opportunities, funding presents the largest obstacle to maintaining a PDMP in Kansas. A permanent funding solution will be required prior to July 1, 2019 to ensure program continuation.

Table 1. State Health IT / PDMP Assessment & Plan

Milestone Criteria	Current State	Future State	Summary of Actions Needed
Implementation of	Provide an overview of current	Provide an overview	Specify a list of
comprehensive	PDMP capabilities, health IT	of plans for	action items needed
treatment and	functionalities to support the	enhancing the state's	to be completed to
prevention strategies to	PDMP, and supports to	PDMP, related	meet the HIT/PDMP
address Opioid Abuse	enhance clinicians' use of the	enhancements to its	milestones identified
and OUD, that is:	state's health IT functionality to	health IT	in the first column.
Enhance the state's	achieve the goals of the PDMP.	functionalities, and	Include persons or
health IT functionality		related enhancements	entities responsible
to support its PDMP;		to support clinicians'	for completion of
and		use of the health IT	each action item.
Enhance and/or		functionality to	Include timeframe for
support clinicians in		achieve the goals of	completion of each
their usage of the		the PDMP.	action item.
state's PDMP.			
	itoring Program (PDMP) Function		
Enhanced interstate	K-TRACS accommodates large	Since Missouri has	Staff at the State
data sharing to better	chains, independent and small	not been able to pass	Board of Pharmacy is
track patient specific	pharmacies, and works	statewide legislation	responsible for K-
prescription data.	seamlessly with the NABP	establishing a PDMP,	TRACS coordinating
	PMP Interconnect® (PMPi),	Kansas is actively	with neighboring
	provided by the National	working connect St.	states. It is in the
	Association of Boards of	Louis county and the	process of
	Pharmacy at no charge. PMPi is	other counties that	establishing PMPi
	a system which facilitates the	have established a	links with PDMP
	transfer and availability of	PDMP. St. Louis	active counties in

Milestone Criteria	Current State	Future State	Summary of Actions
Willestone Criteria	Current State	T didre State	Needed
	PDMP data to all participating	County launched its	Missouri and will go
	states (48 available). Kansas is	PDMP in April 2017.	live with data
	currently sharing data with 32	Fourteen other	exchange by October
	states.	jurisdictions	2019.
		participate, and more	Kansas will continue
		are joining. Currently	to support efforts
		84% of Missouri's	with the Nebraska
		population live in	legislature to share
		county participating	PDMP data, but no
		the PDMP program.	timeframe for
		Kansas will be	completion can be
		sharing data with	established yet.
		those PDMPs by	
		October 2019.	
Enhanced "ease of use"	K-TRACS disseminates	K-TRACS is in the	The Board of
for prescribers and	materials, created under CDC	process of	Pharmacy staff is
other state and federal	guidelines, to healthcare	implementing ease of	responsible for
stakeholders.	providers and students as well	use functionality for	adding functionality
	as NGOs and academic	specialists.	to the K-TRACS
	instructors. MAT and pain	Specialists will be	system, working with
	management trainings also	able to see	the State's vendor(s).
	includes K-TRACS materials.	prescribing patterns	The enhanced
	An enhancement generates a	for other specialists	features for
	"pop-up" in K-TRACS when a	in the same field,	specialists will be
	prescriber or pharmacist queries	which will provide	live by August 31,
	a threshold patient. Threshold	them with decision	2019.
	patients are individuals who	support on	
	received at least five controlled	prescribing. and this	
	substance prescriptions from	enhanced feature is	
	prescribers and visited at least	going live soon,	
	five pharmacies to fill those	funded by KDHE.	
	prescriptions in a 90-day period.		
	The Board also maintains a	NarxCare went live	
	website for K-TRACS at	in January 2019, and	
	www.ktracs.ks.gov, with	provides patient and	
	updated forms, frequently asked	clinical decision	
	questions/answers, and other	support through	
	helpful resources for healthcare	reports, use scores,	
	workers and the public. In	predictive scores, red	
	addition, the Board publishes	flags and	
	articles on best practices and	visualizations and	

Milestone Criteria	Current State	Future State	Summary of Actions Needed
Enhanced connectivity between the state's PDMP and any statewide, regional, or local health information exchange.	reminders in a quarterly newsletter available on the Board website. In 2012, K-TRACS integrated with the Lewis and Clark Information Exchange (LACIE) and Via Christi Health Systems, enabling a single sign-on for access to a patient's medical record and K-TRACS history. The project, known as INTEGRx8, has expanded to provide interoperability services for all prescribers and pharmacists in Kansas to access K-TRACS through the PDMP Gateway®. The Kansas Health Information Network is actively pursuing a K-TRACS connection through the PDMP Gateway®.	care coordination tools. It also includes MAT locators and CDC handouts. K-TRACS is currently integrated with 33 hospital corporations (which have multiple additional locations statewide) 130 pharmacies and pharmacy chains (with multiple additional locations statewide), and 11 physician offices. K- TRACS will continue to work on integrating with more pharmacies (including CVS, which is not currently integrated) and more outpatient practices (including dentists and specialists).	The Board of Pharmacy staff is responsible for adding any new functionality to the K-TRACS system, working with the State's vendor(s).
Enhanced identification of long-term opioid use directly correlated to clinician prescribing patterns ⁴ (see also "Use of PDMP" #2 below).	In December 2017, the Board announce the first Prescriber E-Recap (PERx). PERx is a quick, convenient way for K-TRACS to provide prescribers with a snapshot of their prescribing practices regarding controlled substances. The PERx covers the previous six-month period and includes: (1) How many patients the prescriber has	The Board recently received additional CDC grant funding through KDHE to add advanced clinical alerts to the K-TRACS system. The system provides clinical alerts directly to K-TRACS users and use indicators	The Board of Pharmacy staff will continue to pursue future funding opportunities with the Federal agencies (in conjunction with KDADS and KDHE as appropriate), but Kansas' efforts have been limited by

⁴ Shah A, Hayes CJ, Martin BC. Characteristics of Initial Prescription Episodes and Likelihood of Long-Term Opioid Use — United States, 2006–2015. MMWR Morb Mortal Wkly Rep 2017;66:265–269. DOI: http://dx.doi.org/10.15585/mmwr.mm6610a1.

Milestone Criteria	Current State	Future State	Summary of Actions
winestone Criteria	Current State	1 didie State	Needed Needed
	prescribed opioids to, as well as	that a patient may	recent requirements
	a comparison to other	have multiple	of several federal
	prescribers within the	provider episodes,	agencies to use RX
	prescriber's specialty; (2)	previous overdose	Check (the Federal
	Morphine Milligram Equivalent	history, prescriptions	PDMP data hub
	(MME) information is broken	for dangerous drug	being used by BJA,
	out so the prescriber can readily	combinations, or high	CDC and other
	see where their opioid	prescription	Federal Agencies).
	prescribing falls within multiple	milligram morphine	The terms and
	MME ranges; (3) Opioid	equivalents.	conditions for RX
	treatment duration shows the	INTEGRx8 delivers a	Check are in conflict
	percentage of their patients who	more efficient and	with Kansas' data use
	have been prescribed opioids	patient-oriented	policy. Until such
	for fewer than 7 days, 7 to 28	program, saves users	issues are resolved,
	days, 29 to 90 days, or more	4.22 minutes per	(i.e. RX Check
	than 90 days; (4) K-TRACS	patient on average,	conforms its data
	usage shows how much the	and increases the	disclosure policy with
	prescriber and their delegate(s)	utilization of K-	law enforcement to
	are using K-TRACS; (5)	TRACS by a factor of	conform with the
	Multiple Provider Episodes	seven. A	more restrictive
	(MPE) provide a look at the	supplemental	policies in most
	number of the prescriber's	FY2019 CDC grant	states), Kansas will
	patients who have met or	award will allow the	not seek federal funds
	exceeded the K-TRACS	Board to deploy the	for new grant
	threshold – five prescribers and	NARxCARE®	initiatives that require
	five pharmacies within 90 days;	enhancement, which	use of RX Check.
	and (6) Dangerous Combination	provides additional	
	Therapy provides the prescriber	metrics, tools, and	
	with details of their patients'	risk scores for	
	combination therapies that may	patients prescribed	
	increase a patient's risk for	controlled substances	
	overdose. ⁵	and drugs of concern.	
Current and Future DD	 MP Query Capabilities		
Current and Future FD	Will Query Capabilities		

⁵ January 2018 Report to Legislature: https://pharmacy.ks.gov/docs/default-source/ktracs/reports/2018-pdmp-legislative-report---final.pdf?sfvrsn=d9caa501_2

Milastana Cuitania	Commant State	Future State	Common of Actions
Milestone Criteria	Current State	Future State	Summary of Actions Needed
Facilitate the state's	The use of K-TRACS is not	The K-TRACS staff	The Board of
ability to properly	mandatory in Kansas. As the	will continue to work	Pharmacy staff is
match patients	Board launches statewide	closely with State	responsible for
receiving opioid	integration of K-TRACS data	partners from other	adding any new
prescriptions with	into hospital and pharmacy	agencies and	functionality to the
patients in the PDMP	electronic health records	providers to increase	K-TRACS system,
(i.e. the state's master	systems, use of the Gateway is	utilization of the	working with the
patient index (MPI)	expected to increase queries	system. The Board	State's vendor(s).
strategy regarding the	substantially. These systems	envisions that	
PDMP query).	can check a patient's controlled	expansion of the	
1 27	substance prescription history	Gateway is the best	
	more than one time per second	way to increase use	
	and counts may represent	and allow providers	
	multiple checks per patient.	to properly match	
		opioid prescriptions	
		for their patients in	
		the PDMP.	
		The State will	
		explore feasibility	
		and options of	
		developing a shared	
		Master Patient Index.	
Use of PDMP - Support	ting Clinicians with Changing Of	ffice Workflows / Busin	ess Processes
Develop enhanced	The integration of K-TRACS,	INTEGRx.8 makes	The Board of
provider workflow/	LACIE, and Via Christi Health	K-TRACS data	Pharmacy staff is
business processes to	Systems enabling a single sign-	directly available in	responsible for
better support clinicians	on for patient medical record	the patient's	adding any new
in accessing the PDMP	access in conjunction with the	electronic record. As	functionality to the
prior to prescribing an	PDMP Gateway® gives Kansas	of January 2019, 33	K-TRACS system,
opioid or other	an opportunity to deliver a more	hospital corporations	working with the
controlled substance to	efficient and patient-oriented	(with multiple sites	State's vendor(s).
address the issues	program. This integration	statewide) 130	
which follow.	allows prescribers and	pharmacy chains and	
	pharmacists to log into one	independent	
	program instead of separate	pharmacies (with	
	system to query patient data	multiple locations	
	which takes valuable time away	statewide) and 11	
	from patient care and	physicians' offices are	
	interaction. This integration	integrated with K-	
	simplifies the process by	TRACS in Kansas.	

supports for clinician review of the patients' history of controlled announce the first Prescriber E-Recap (PERx). PERx is a quick, the convenient way for the PDMP clinical convenient way for the	ne Board will ontinue to expand e use of PERx with inicians using the	The Board of Pharmacy staff will be responsible for
PDMP—prior to the issuance of an opioid prescription. practices regarding controlled substances. The PERx covers the previous six-month period and includes: (1) How many patients the prescriber has prescribed opioids to, as well as a comparison to other prescribers within the prescriber's specialty. (2) The system provides Morphine Milligram Equivalent (MME) information broken out so the prescriber can readily see where their opioid prescribing falls within multiple MME ranges. (3) Opioid treatment duration shows prescribers the percentage of their patients prescribed opioids for fewer than 7 days, 7 to 28 days, 29 to 90 days, or more than 90 days. (4) K-TRACS usage, which	DMP and will tablish daily MME adelines and ompliance with ose guidelines to oviders using the DMP. TEGRX.8 makes TRACS data rectly available in e patient's ectronic record. As a spital corporations with multiple sites atewide) 130 marmacy chains and dependent marmacies (with multiple locations atewide) and 11 mysicians' offices are tegrated with K-RACS in Kansas.	adding functionality to the K-TRACS system, working with the State's vendor(s).

Milestone Criteria	Current State	Future State	Summary of Actions Needed
	have met or exceeded the K-		Tiedaca
	TRACS threshold of 5/5/90 –		
	five prescribers and five		
	pharmacies within 90 days. (6)		
	Dangerous Combination		
	Therapy provides the prescriber		
	with details of their patients'		
	combination therapies that may		
	increase a patient's risk for		
	overdose.6		
Master Patient Index / 1	 dentity Management		
Enhance the master	The Kansas Eligibility	The State will	The Board of
patient index (or master	Enforcement System (KEES)	explore feasibility	Pharmacy staff will
data management	system includes a master person	and options of	be responsible for
service, etc.) in support	index (MPI) for each person	developing a shared	adding this
of SUD care delivery.	that applies for Medicaid. The	Master Patient Index.	functionality to the
	MPI serves as the system of		K-TRACS system,
	record for all person-based		working with the
	information throughout KEES.		State's vendor(s).
	The MPI issues a "client ID		The Board will
	number" that identifies a person		identify: (1)
	throughout KEES.		facilitators and
			barriers, and (2)
	The State recognizes limitations		options to link
	in currently supported patient		Patient Identifiers and
	matching in the PDMP and		across different
	intends to find ways to link this		systems.
	issue to improve data linkage		
	and identity mapping.		
Overall Objective for E	nhancing PDMP Functionality &	Interoperability	

⁶ January 2018 Report to Legislature: https://pharmacy.ks.gov/docs/default-source/ktracs/reports/2018-pdmp-legislative-report---final.pdf?sfvrsn=d9caa501_2

Milestone Criteria	Current State	Future State	Summary of Actions Needed
Leverage the above	Through the integration	Continuation of all	. The Board of
functionalities /	described in milestone	initiatives stated in	Pharmacy staff will
capabilities / supports	objectives above, K-TRACS	the milestones above.	continue to pursue
(in concert with any	providers, including those		future funding
other state health IT,	treating Medicaid beneficiaries		opportunities with the
TA, or workflow effort)	are using the tools and methods		Federal agencies (in
to implement effective	supported in the PDMP to		conjunction with
controls to minimize	minimize inappropriate opioid		KDADS and KDHE
the risk of inappropriate	prescribing.		as appropriate), but
opioid			Kansas' efforts have
overprescribing—and			been limited by
to ensure that Medicaid			recent requirements
does not			of several federal
inappropriately pay for			agencies to use RX
opioids.			Check (the Federal
			PDMP data hub
			being used by BJA,
			CDC and other
			Federal Agencies).

Attachment A, Section II - Implementation Administration

Please provide the contact information for the state's point of contact for the SUD Health IT Plan.

Name and Title: Lori K. Haskett, Assistant Director, K-TRACS

Telephone Number: 785-296-4040 Email Address: lori.k.haskett@ks.gov

Attachment A, Section III - Relevant Documents

Please provide any additional documentation or information that the state deems relevant to successful execution of the implementation plan.

- 1. January 2018 Report to Legislature: https://pharmacy.ks.gov/docs/default-source/ktracs/reports/2018-pdmp-legislative-report---final.pdf?sfvrsn=d9caa501_2
- Presentation by Board of Pharmacy in December 2017 (contains great background on the PDMP):
 - https://qioprogram.org/sites/default/files/editors/141/KS PDMP Recording 508.pdf
- 3. Presentation by Board of Pharmacy in March 2017:
 https://www.deadiversion.usdoj.gov/mtgs/pharm_awareness/conf_2017/march_2017/wichita/kenton.pdf

2nd Quarter 2018 K-TRACS Quarterly Review: https://pharmacy.ks.gov/docs/default-source/ktracs/reports/july-20-2018.pdf?sfvrsn=ecba501_2
outer mass reported fair no noto partitive to the original fair and the fair and th

Attachment S: SUD Evaluation Design

KanCare 2.0 Section 1115 Substance Use Disorder Demonstration Evaluation Design

Revised per CMS Feedback

May 22, 2020

A.	General Background Information	1
Ka	Care 2.0 Section 1115 SUD Demonstration Goals	2
В.	Evaluation Questions and Hypotheses	2
Ka	Care 2.0 Section 1115 SUD Demonstration Driver Diagram	2
Ka	Care 2.0 Section 1115 SUD Demonstration Goals, Evaluation Questions and Hypotheses	3
Ka	Care 2.0 Section 1115 SUD Demonstration Process and Outcome Summary	5
C.	valuation Design Methodologies	16
a.	Evaluation Methodology for SUD Demonstration Goal 1	18
b.	Evaluation Methodology for SUD Demonstration Goal 2:	20
c.	Evaluation Methodology for SUD Demonstration Goal 3:	23
d.	Evaluation Methodology for SUD Demonstration Goal 4	26
e.	Evaluation Methodology for SUD Demonstration Goal 5	29
f.	Methodology for the Evaluation of KanCare 2.0 Hypothesis 4	30
g.	Methodology for the Evaluation of Cross-Cutting Cost Measures	31
D.	Attachments	36
1.	Detailed Design Methodology and Limitations	36
2.	Independent Evaluator	41
3.	EQRO Evaluation Budget	42
4.	Timeline and Major Milestones	43
F	References	11

List of Figures and Tables

144	~	441	20		•
F1	,			. >	_
	_	•	-		۰

Figure B-1.	KanCare 2.0 Section 1115 SUD Demonstration Driver Diagram	3
-	Interrupted Time Series Evaluation Design for Evaluation of KanCare SUD stration	17
•	One-Group Pretest-Posttest Evaluation Design for Evaluation of KanCare SUD stration	18
Tables:		
Table B-1. Hypoth	KanCare 2.0 Section 1115 SUD Demonstration Goals, Evaluation Questions, and eses	4
Table B-2.	KanCare 2.0 Section 1115 Demonstration Hypothesis 4 and Evaluation Question	4
Table B-3. <i>Evaluat</i>	Summary of Measures and Analytic Approach for Primary Driver 1 (Outcome ion)	5
Table B-4. <i>Evaluat</i>	Summary of Measures and Analytic Approach for Primary Driver 2 (<i>Outcome ion</i>)	6
	Summary of Measures and Analytic Approach for Primary Driver 3 (<i>Outcome ion</i>)	7
	Summary of Measures and Analytic Approach for Primary Driver 4 (<i>Outcome ion</i>)	8
	Summary of Measures and Analytic Approach for Primary Driver 5 (<i>Outcome ion</i>)	9
	Summary of Measures and Analytic Approach for Secondary Driver 1 (<i>Process ion</i>)	10
	Summary of Measures and Analytic Approach for Secondary Driver 2 (<i>Process</i>	10
	Summary of Measures and Analytic Approach for Secondary Driver 3 (<i>Process ion</i>)	12
	Summary of Measures and Analytic Approach for Secondary Driver 4 (<i>Process</i>	13
	Summary of Measures and Analytic Approach for Secondary Driver 5 (<i>Process</i>	14
	Summary of Measures and Analytic Approach for Secondary Driver 5 (<i>Process ion</i>)	15
	Summary of Measures and Analytic Approach for Secondary Driver 6 (<i>Process ion</i>)	15

	Summary of Measures and Analytic Approach for KanCare 2.0 Section 1115 stration Hypothesis 4	16
Table C-1.	Drivers and Associated Performance Measures for SUD Demonstration Goal 1	20
Table C-2.	Drivers and Associated Performance Measures for SUD Demonstration Goal 2	22
Table C-3.	Drivers and Associated Performance Measures for SUD Demonstration Goal 3	25
Table C-4.	Drivers and Associated Performance Measures for SUD Demonstration Goal 4	28
Table C-5.	Primary Driver and Associated Performance Measures for SUD Demonstration Goal 5	30
Table C-6.	Type of Care Cost Drivers	32
Table C-7.	SUD Cost Drivers	33
Table C-8.	Total KanCare 2.0 SUD Demonstration Costs	34
Table D-1.	Data Sources for Evaluation of the SUD Demonstration	37
Table D-2.	Evaluation Budget for the KanCare 2.0 Section 1115 SUD Demonstration	42
Table D-3.	Evaluation Budget for the KanCare 2.0 Section 1115 SUD Demonstration	43

A. General Background Information

The State of Kansas submitted the KanCare 2.0 Section 1115 Substance Use Disorder (SUD) Demonstration Implementation Plan ("Implementation Plan") to the Centers for Medicare & Medicaid Services (CMS) on June 14, 2019. CMS approved the Implementation Plan on August 20, 2019, for the period of January 1, 2019 through December 31, 2023.

The Implementation Plan is in alignment with the goals and objectives of the state's mandatory Medicaid managed care program: KanCare. The Implementation Plan outlines the State's strategy to provide a full continuum of services for SUD treatment to KanCare members. The KanCare program was implemented January 1, 2013, under authority of a waiver through Section 1115 of the Social Security Act. The initial demonstration was approved for five years and CMS approved a one-year extension on October 13, 2017. The State submitted the Section 1115 demonstration renewal application for the KanCare program, titled "KanCare 2.0," in December 2018. CMS approved the renewal of the KanCare 2.0 demonstration for the period of January 1, 2019 through December 31, 2023.3 KanCare 2.0, an integrated managed care program, serves populations covered by the Kansas Medicaid and Children's Health Insurance Programs (CHIP) through a coordinated approach. KanCare 2.0 is designed to provide efficient and effective health care services and to ensure coordination of care and integration of physical health (PH) and behavioral health (BH) services and Home and Community Based Services (HCBS). KanCare operates concurrently with the State's section 1915(c) HCBS waivers and together provides the authority necessary for the State to require enrollment of almost all Medicaid members (including the aged, people with disabilities, and those with dual Medicare-Medicaid eligibility) across Kansas into a managed care delivery system to receive state plan and waiver services.³

KanCare 2.0 provides access to all critical levels of care for SUD and opioid use disorder (OUD). 13 The State of Kansas contracts with three statewide managed care organizations (MCOs) to provide access to a range of services across much of the American Society of Addiction Medicine (ASAM) levels of care. The KanCare criteria for treatment are a fidelity-based adaptation of the ASAM Patient Placement Criteria. The Kansas Department for Aging and Disability Services (KDADS) provides required licenses to KanCare-enrolled SUD treatment providers. KanCare 2.0 delivers the outpatient benefits pursuant to the service requirements in the Kansas Medicaid State Plan. 1 The State Plan requires the provision of inpatient and detoxification (withdrawal management) services in State-certified facilities. The spectrum of care - which includes outpatient treatment, peer recovery support, intensive outpatient services, medication-assisted treatment (MAT), intensive inpatient services, withdrawal management, and residential treatment – is provided to eligible Medicaid and CHIP recipients who need SUD or OUD treatment. MCO network providers include specialty providers such as designated women's treatment programs, which offer prenatal services for women and children. KanCare 2.0 requires the provision of person-centered case management, as a one-on-one goal-directed service for individuals with a SUD, to assist individuals in obtaining access to needed family, legal, medical, employment, educational, psychiatric, and other services. For individuals served by an MCO, this service must be a part of the treatment plan developed and determined medically necessary by the MCO.3 Additionally, KanCare will cover methadone for MAT as required by the SUPPORT Act during the 2020, though coverage was explored in 2019. Through the Implementation Plan, Kansas will amend state licensing standards to include the requirement that all inpatient residential treatment centers, including all those currently excluded as Institutions for Mental Disease (IMDs), provide access to MAT through direct provision or by coordinated referral and treatment initiation to a MAT provider.¹

CMS's July 2016 regulation (Federal Rule 42 C.F.R. 438.6(e) as amended) prohibits the State from claiming federal financial participation for a monthly payment made by the State to a member's MCO responsible for all care of the member when the member's stay in an IMD is longer than 15 days during any given month. This exclusion causes a loss of Medicaid coverage for members requiring inpatient psychiatric care and limits provider innovation.³ In its renewal application for KanCare 2.0, the State requested and received approval from CMS for a waiver of the authority to provide coverage under KanCare 2.0 for otherwise-covered services provided to Medicaid-eligible individuals aged 21 through 64 who are enrolled in a Medicaid MCO and who are receiving services in a publicly-owned or non-public IMD.^{3,4} This approval will enable the State of Kansas to better address OUD and other SUDs and will assist the SUD program to improve access to high-quality addiction services that are critical to addressing SUD in the state. Under this program, all Medicaid members will continue to have access to all current mental health and SUD benefits. In addition, all members ages 19 through 64 will have access to additional covered services, authorized under section 1115(a)(2) of the Social Security Act, including SUD treatment services provided to individuals with SUD who are short-term residents in residential treatment facilities that meet the definition of an IMD. These services would otherwise be excluded from federal reimbursement due to the statutory restrictions on coverage of services provided in an IMD setting.3,4

KanCare 2.0 Section 1115 SUD Demonstration Goals

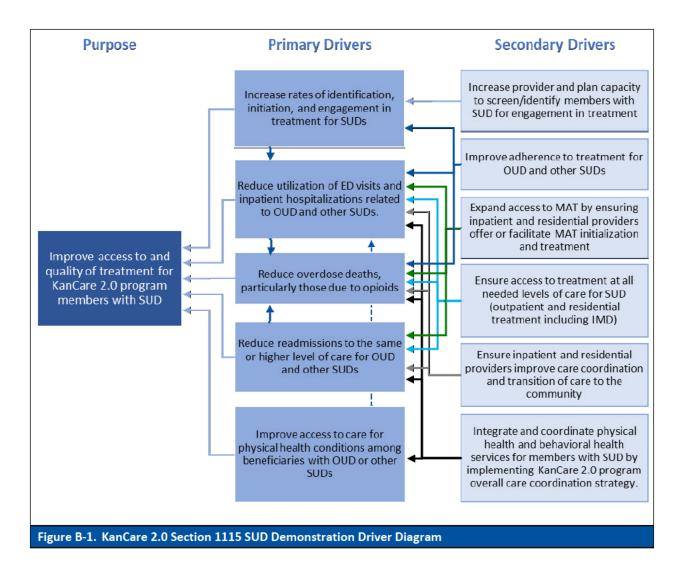
Kansas will use the 1115 demonstration authority to pursue the following goals to improve access to and quality of treatment for KanCare 2.0 program members with SUD:

- 1. Increased rates of identification, initiation, and engagement in treatment for OUD and other SUDs.
- 2. Reduced utilization of emergency departments (EDs) and inpatient hospital settings for OUD and other SUD treatment where the utilization is preventable or medically inappropriate through improved access to other continuum of care services.
- 3. Reduction in overdose deaths, particularly those due to opioids.
- 4. Fewer readmissions to the same or higher level of care where readmissions are preventable or medically inappropriate for OUD and other SUDs.
- Improved access to care for physical health conditions among members with OUD or other SUDs.

B. Evaluation Questions and Hypotheses

KanCare 2.0 Section 1115 SUD Demonstration Driver Diagram

The following driver diagram for the overall SUD demonstration (Figure B-1) shows the relationship between the demonstration's purpose, the primary drivers that contribute directly to achieve the purpose, and the secondary drivers necessary to achieve the primary drivers.



KanCare 2.0 Section 1115 SUD Demonstration Goals, Evaluation Questions and Hypotheses

As the focus of the KanCare 2.0 Section 1115 SUD Demonstration evaluation is to examine whether the demonstration achieved its goals, the following proposed evaluation questions are designed in alignment with the five goals and related hypotheses (Table B-1). This evaluation is in accordance with the CMS document, "SUD, Section 1115 Demonstration Evaluation Design, Technical Assistance," provided on March 6, 2019.⁵

Table B-1. KanCare 2.0 Section 1115 SUD Demonstration Goals, Evaluation Questions, and Hypotheses							
Goals	Evaluation Questions	Hypotheses					
Increased rates of identification, initiation, and engagement in treatment for OUD and other SUDs.	Does the demonstration increase access to and utilization of SUD treatment services?	The demonstration will increase the percentage of members who are referred and engaged in treatment for SUDs.					
2. Reduced utilization of emergency departments and inpatient hospital settings for OUD and other SUD treatment where the utilization is preventable or medically inappropriate through improved access to other continuum of care services.	2. Does the demonstration decrease the rate of emergency department visits and inpatient hospitalizations related to SUD within the member population?	The demonstration will decrease the rate of emergency department visits and inpatient hospitalizations related to SUD within the member population.					
Reductions in overdose deaths, particularly those due to opioids.	3. Are rates of opioid-related overdose deaths impacted by the demonstration?	The demonstration will decrease the rate of overdose deaths due to opioids.					
4. Fewer readmissions to the same or higher level of care where readmissions are preventable or medically inappropriate for OUD and other SUDs.	4. Do enrollees receiving SUD services experience reduction in readmissions to the same or higher level of care for OUD and other SUDs?	4. Among members receiving care for SUD, the demonstration will reduce readmissions to SUD treatment.					
5. Improved access to care for physical health conditions among members with OUD or other SUDs.	5. Do enrollees receiving SUD services experience improved access to care for physical health conditions?	5. The demonstration will increase the percentage of members with SUD who access care for physical health conditions.					

<u>KanCare 2.0 Demonstration Hypothesis 4 (associated with SUD Demonstration Evaluation Design Question 1)</u>

Within the CMS' November 18, 2019 review of the Kansas KanCare 2.0 Section 1115 Demonstration Evaluation Design, CMS noted that removing payment barriers for services provided in IMDs for KanCare members was a strategy in both the KanCare 2.0 Demonstration and SUD Demonstration.⁶ To avoid duplicating evaluation for the activity, CMS recommended that the State remove evaluation of Hypothesis 4 and related questions from that evaluation design and address those components within the evaluation of the SUD Demonstration. Thus, the KanCare 2.0 Demonstration Hypothesis 4 has been reproduced within this document (see Table B-2 and Table B-15 and Subsection C.f).

Table B-2. KanCare 2.0 Section 1115 Demonstration Hypothesis 4 and Evaluation Question					
KanCare 2.0 Demonstration Hypothesis 4	Evaluation Question for KanCare 2.0 Demonstration Hypothesis 4				
Removing payment barriers for services provided in Institutions for Mental Diseases (IMDs) for KanCare members will result in improved member access to substance use disorder (SUD) treatment services.	Did removing payment barriers for services provided in IMDs for KanCare members improve member access to SUD treatment services?				

This evaluation question corresponds to the SUD Demonstration Evaluation Question 1, "Does the demonstration increase access to and utilization of SUD treatment services?"

KanCare 2.0 Section 1115 SUD Demonstration Process and Outcome Summary

As shown in the driver diagram for the overall SUD Demonstration (Figure B-1, above), the five *primary drivers* and six *secondary drivers* support the hypotheses for the five evaluation questions to the performance of the SUD Demonstration. An additional question related to KanCare 2.0 Demonstration Hypothesis 4, as a part of the first evaluation question, will also be examined within the SUD Demonstration evaluation. The hypotheses for the five SUD Demonstration evaluation questions, as well as the evaluation question for KanCare 2.0 Demonstration Hypothesis 4, will be assessed according to both processes and outcomes of the SUD Demonstration. Measures which may be investigated for inclusion of comparison groups are noted as 'candidate measures' within Analytic Approach. The SUD Demonstration evaluation questions and hypotheses are matched to their respective drivers and measure details within the following tables:

- Tables B-3 to B-7 provide information on the outcome evaluation component of the SUD Demonstration Evaluation Design according to the five primary drivers;
- Tables B-8 to B-14 provide information on the process evaluation component of the SUD Demonstration Evaluation Design according to the six secondary drivers; and
- Table B-15 provides information specific to KanCare 2.0 Demonstration Hypothesis 4.

Outcome Evaluation – Primary Drivers

Table B-3. Summary of Measures and Analytic Approach for Primary Driver 1 (Outcome Evaluation)

 $\underline{\textbf{Demonstration Goal 1:}} \textit{Increased rates of identification, initiation, and engagement in treatment for OUD and other SUDs.}$

Evaluation Question 1: Does the demonstration increase access to and utilization of SUD treatment services?

Evaluation Hypothesis 1: The demonstration will increase the percentage of members who are referred and engaged in treatment for SUDs.

Measure Description	Steward	Denominator	Numerator	Data Source	Analytic Approach
Initiation and Engagement of Alcohol and Other Drug Dependence Treatment (IET)	NQF #0004 NCQA	Initiation: Members who were diagnosed with a new episode of alcohol or drug dependency during the first 10½ months of the measurement year	Initiation: Number of members who began initiation of treatment through an inpatient admission, residential, outpatient visits, intensive outpatient encounter, or partial hospitalization within 14 days of the index episode start date	HEDIS data from MCOs	Descriptive statistics; Interrupted Time Series (ITS) design (pre- & post- intervention period comparison); Trend analysis (Mantel- Haenszel X ²)
Initiation and Engagement of Alcohol and Other Drug Dependence Treatment (IET)	NQF #0004 NCQA	Engagement: Members who were diagnosed with a new episode of alcohol or drug dependency during the first 10½ months of the measurement year	Engagement: Initiation of treatment and two or more engagement events (inpatient admissions, residential, outpatient visits, intensive outpatient encounters or partial hospitalizations) with any alcohol or drug diagnosis within 34 days after the initiation event	HEDIS data from MCOs	Descriptive statistics; ITS design; Trend analysis

Table B-4. Summary of Measures and Analytic Approach for Primary Driver 2 (Outcome Evaluation)

<u>Demonstration Goal 2</u>: Reduced utilization of emergency departments and inpatient hospital settings for OUD and other SUD treatment where the utilization is preventable or medically inappropriate through improved access to other continuum of care services.

Evaluation Question 2: Does the demonstration decrease the rate of emergency department visits and inpatient hospitalizations related to SUD within the member population?

Evaluation Hypothesis 2: The demonstration will decrease the rate of emergency department visits and inpatient hospitalizations related to SUD within the member population.

Measure Description	Steward	Denominator	Numerator	Data Source	Analytic Approach
ED utilization for SUD per 1,000 Medicaid beneficiaries (CMS Metric #23)	None	Beneficiaries enrolled in Medicaid for at least one month (30 consecutive days) during the measurement period divided by 1,000.	Number of ED visits for SUD during the measurement period	MMIS Encounter data from MCOs; State Medicaid Eligibility and Enrollment data	Descriptive statistics; Interrupted Time Series (ITS) design (pre- & post- intervention period comparison); Trend analysis (Mantel- Haenszel X²)
ED utilization for OUD per 1,000 Medicaid beneficiaries (CMS Metric #23, OUD stratum)	None	Beneficiaries enrolled in Medicaid for at least one month (30 consecutive days) during the measurement period divided by 1,000.	Number of ED visits for OUD during the measurement period.	Encounter, eligibility, and enrollment data	Descriptive statistics; ITS design; Trend analysis
Inpatient stays for SUD per 1,000 Medicaid beneficiaries (CMS Metric #24)	None	Beneficiaries enrolled in Medicaid for at least one month (30 consecutive days) during the measurement period divided by 1,000.	Number of inpatient discharges related to a SUD stay during the measurement period.	Encounter, eligibility, and enrollment data	Descriptive statistics; ITS design; Trend analysis; candidate for block grant comparison
Inpatient stays for OUD per 1,000 Medicaid beneficiaries (CMS Metric #24, OUD stratum)	None	Beneficiaries enrolled in Medicaid for at least one month (30 consecutive days) during the measurement period divided by 1,000.	Number of inpatient discharges related to an OUD stay during the measurement period.	Encounter, eligibility, and enrollment data	Descriptive statistics; ITS design; Trend analysis; candidate for block grant comparison

Table B-5. Summary of Measures and Analytic Approach for Primary Driver 3 (Outcome Evaluation)

<u>Demonstration Goal 3</u>: Reduction in overdose deaths, particularly those due to opioids.

Evaluation Question 3: Are rates of opioid-related overdose deaths impacted by the demonstration?

Evaluation Hypothesis 3: The demonstration will decrease the rate of overdose deaths due to opioids.

Measure Description	Steward	Denominator	Numerator	Data Source	Analytic Approach
Opioid Drug	None	Number of adult	Number of overdose	Mortality	Descriptive statistics;
Overdose Deaths.		beneficiaries enrolled	deaths due to Opioids	data (Vital	Trend analysis via
(CMS Metric #27,		in Medicaid for at	among eligible	Statistics);	Mantel-Haenszel
OUD Stratum)		least one month (30	beneficiaries	State	(MH) chi-square test
		consecutive days)		Medicaid	or Fisher's Exact test
		during the		Eligibility	for comparison of
		measurement		and	percentages for final
		period.		Enrollment	year (2022) and
				data	baseline year (2019).
Use of Opioids at	NQF	Number of adult	Number of beneficiaries	MMIS	Descriptive statistics;
High Dosage in	#2940	beneficiaries without	with opioid prescription	Encounter	Interrupted Time
Persons without	(Adult	cancer divided by	claims with daily dosage	data from	Series (ITS) design
Cancer per 1,000	Core Set)	1,000.	greater than 120	MCOs;	(pre- & post-
Medicaid	PQA	Note: Hospice	morphine milligram	HEDIS data	intervention period
beneficiaries.	NCQA	patients will be	equivalents for 90	from MCOs	comparison); Trend
(CMS Metric #18)		excluded.	consecutive days or		analysis (Mantel-
			longer.		Haenszel X ²)
Concurrent use	PQA	Number of adult	Number of beneficiaries	MMIS	Descriptive statistics;
of opioids and	(Adult	beneficiaries without	with concurrent use of	Encounter	Trend analysis via
benzodiazepines	Core Set)	cancer divided by	prescription opioids and	data from	Mantel-Haenszel
per 1,000		1,000.	benzodiazepines for at	MCOs	(MH) chi-square test
Medicaid		Note: Excludes	least 30 days		or Fisher's Exact test
beneficiaries.		patients in hospice			for comparison of
(CMS Metric #21)		care and those with			percentages for final
		cancer.			year (2023) and
					baseline year (2018).

Table B-6. Summary of Measures and Analytic Approach for Primary Driver 4 (Outcome Evaluation)

<u>Demonstration Goal 4</u>: Fewer readmissions to the same or higher level of care where readmissions are preventable or medically inappropriate for OUD and other SUDs.

Evaluation Question 4: Do enrollees receiving SUD services experience reduction in readmissions to the same or higher level of care for OUD and other SUDs?

Evaluation Hypothesis 4: Among members receiving care for SUD, the demonstration will reduce readmissions to the same or higher level of care where readmissions are preventable or medically inappropriate for OUD and other SUDs.

Measure	Steward	Denominator	Numerator	Data	Analytic Approach
Description	Steward	Denominator	Numerator	Source	Analytic Approach
-					
30-Day	None	Number of	Number of discharges	MMIS	Descriptive statistics;
Readmission for		discharges from a	with a subsequent	Encounter	Interrupted Time
SUD treatment		residential or	admission to a residential	data from	Series (ITS) design
		inpatient facility for	or inpatient facility for	MCOs	(pre- & post-
		SUD treatment.	SUD treatment at the		intervention period
			same or higher level of		comparison); Trend
			care within 30 days (i.e.,		analysis (Mantel-
			inpatient-to-inpatient,		Haenszel X2);
			inpatient-to-residential,		candidate for block
			and residential-to-		grant comparison
			residential)		
30-Day	None	Number of	Number of discharges	MMIS	Descriptive statistics;
Readmission for		discharges from a	with a subsequent	Encounter	ITS design; Trend
SUD treatment		residential or	admission to a residential	data from	analysis; candidate
(among		inpatient facility for	or inpatient facility for	MCOs	for block grant
discharges from		OUD treatment.	SUD treatment at the		comparison
a residential or			same or higher level of		
inpatient facility			care within 30 days (i.e.,		
for OUD			inpatient-to-inpatient,		
treatment)			inpatient-to-residential,		
			and residential-to-		
			residential)		

Table B-7. Summary of Measures and Analytic Approach for Primary Driver 5 (Outcome Evaluation)

<u>Demonstration Goal 5</u>: Improved access to care for physical health conditions among members with OUD or other SUDs.

Evaluation Hypothesis 5: The demonstration will increase the percentage of members with SUD who access care for physical health conditions.

Evaluation Question: Do enrollees receiving SUD services experience improved access to care for physical health conditions?

Measure Description	Steward	Denominator	Numerator	Data Source	Analytic Approach
Annual Dental Visits (ADV) (SUD stratum).	NCQA	Eligible beneficiaries 2–20 years of age with SUD diagnosis enrolled in Medicaid	Number of members 2–20 years of age who had one or more dental visits with a dental practitioner during the measurement year.	HEDIS data from MCOs	Descriptive statistics; ITS design; Trend analysis
Adults' Access to Preventive/ Ambulatory Health Services (AAP) (SUD stratum).	NCQA	Eligible beneficiaries 20 years and older with SUD diagnosis enrolled in Medicaid	Number of members 20 years and older who had an ambulatory or preventive care visit during the measurement year.	HEDIS data from MCOs	Descriptive statistics; ITS design; Trend analysis
Adolescent Well-Care Visits (AWC) (SUD stratum).	NCQA	Eligible beneficiaries 12–21 years of age with SUD diagnosis enrolled in Medicaid	Number of members 12– 21 years of age who had at least one comprehensive well-care visit with a PCP or an OB/GYN practitioner during the measurement year.	HEDIS data from MCOs	Descriptive statistics; ITS design; Trend analysis
Prenatal and Postpartum Care (PPC) – Timeliness of Prenatal Care (SUD stratum).	NCQA	Number of deliveries with live births for eligible members with SUD diagnosis	Number of deliveries that received a prenatal care visit in first trimester, on or before enrollment start date, or within 42 days of enrollment in the organization.	HEDIS data from MCOs	Descriptive statistics; ITS design; Trend analysis
Prenatal and Postpartum Care (PPC) – Postpartum Care (SUD stratum).	NCQA	Number of deliveries with live births for eligible members with SUD diagnosis	Number of deliveries that had a postpartum visit on or b/w 7 & 84 days after delivery.	HEDIS data from MCOs	Descriptive statistics; ITS design; Trend analysis

<u>Process Evaluation – Secondary Drivers</u>

Table B-8. Summary of Measures and Analytic Approach for Secondary Driver 1 (Process Evaluation)

<u>Secondary Driver 1 (Related to Goal 1)</u>: Increase provider and plan capacity to screen/ identify members with SUD for engagement in treatment

Measure Description	Steward	Denominator	Numerator	Data Source	Analytic Approach			
Percentage of physical health and behavioral health service providers that billed SBIRT services.	None	The number of distinct performing provider NPIs on claims. Measured on dental, outpatient and professional claims; see policy for provider types.	The number of distinct performing provider NPIs on claims for Screening, Brief Intervention, and Referral to Treatment (SBIRT) services	MMIS Encounter data from MCOs	Descriptive statistics; Interrupted Time Series (ITS) design (pre- & post- intervention period comparison); Trend analysis (Mantel- Haenszel X ²)			
Receipt of care for SUD after SBIRT service.	None	Number of beneficiaries who received SBIRT services. (CMS Metric #1)	Number of beneficiaries who received SBIRT services with evidence of SUD service within 60 days after SBIRT service.	MMIS Encounter data from MCOs	Descriptive statistics; ITS design; Trend analysis			

Table B-9. Summary of Measures and Analytic Approach for Secondary Driver 2 (Process Evaluation)

Secondary Driver 2 (Related to Goal 1, Goal 2 and Goal 3): Improve adherence to treatment for OUD and other SUDs

Measure Description	Steward	Denominator	Numerator	Data Source	Analytic Approach
Continuity of Pharmacotherapy for OUD (POD) – (CMS Metric #22).	NCQA	Number of beneficiaries age 18 to 64 with an OUD diagnosis (excluding adults initiating pharmacotherapy after 6/30/20 and those deliberately phased out of MAT prior to the 180 days).	Number of beneficiaries with at least 180 days of continuous pharmacotherapy with a medication prescribed for OUD without a gap of more than seven days.	MMIS Encounter data from MCOs; HEDIS data from MCOs	Descriptive statistics; Interrupted Time Series (ITS) design (pre- & post- intervention period comparison); Trend analysis (Mantel- Haenszel X ²)
Follow-Up After ED Visit for Alcohol and Other Drug Abuse or Dependence (FUA).	NCQA	ED visits for members years of age 13 or older with a principal diagnosis of alcohol or other drug abuse (AOD) or dependence in the measurement year.	A follow-up visit with any practitioner after a principal diagnosis of AOD within 7/30 days of the ED visit.	HEDIS data from MCOs	Descriptive statistics; ITS design; Trend analysis; candidate for block grant comparison

^{*} Service Type Strata: early intervention, e.g., SBIRT (CMS Metric #7); outpatient services (CMS Metric #8); intensive outpatient and partial hospitalization (CMS Metric #9); residential and inpatient services (CMS Metric #10); withdrawal management (CMS Metric #11); medication-assisted treatment (MAT) (CMS Metric #12)

Table B-9. Summary of Measures and Analytic Approach for Secondary Driver 2 (Process Evaluation) (cont.)

Secondary Driver 2 (Related to Goal 1, Goal 2 and Goal 3): Improve adherence to treatment for OUD and other SUDs

		I .			
Measure	Steward	Denominator	Numerator	Data	Analytic Approach
Description				Source	
Percentage of	None	Number of enrollees	Number of beneficiaries	MMIS	Descriptive statistics;
beneficiaries		with a SUD diagnosis	with a SUD diagnosis who	Encounter	ITS design; Trend
with SUD who		(CMS Metric #3).	receive any SUD	data from	analysis
used SUD			treatment service (CMS	MCOs	
treatment			Metric #6).		
services during			Stratified by service type*		
the monthly					
measurement					
period,					
stratified by					
service type.					
Percentage of	None	Number of enrollees	Number of beneficiaries	MMIS	Descriptive statistics;
beneficiaries		with an OUD	with an OUD diagnosis	Encounter	Interrupted Time
with OUD		diagnosis (CMS	who receive any SUD	data from	Series (ITS) design
diagnosis who		Metric #3, OUD	treatment service (CMS	MCOs	(pre- & post-
used SUD		stratum).	Metric #6; OUD stratum).		intervention period
treatment			Stratified by service type*		comparison); Trend
services during					analysis (Mantel-
the monthly					Haenszel X ²)
measurement					
period,					
stratified by					
service type.					
Percentage of	None	Number of enrollees	Number of beneficiaries	MMIS	Descriptive statistics;
beneficiaries		with a SUD diagnosis	with a SUD diagnosis who	Encounter	ITS design; Trend
with SUD		(CMS Metric #3).	receive peer support	data from	analysis
diagnosis who			service (HCPCTS Codes:	MCOs	
received peer			H0038, H0038 HQ)		
support services					
during the					
monthly					
measurement					
period					

^{*} Service Type Strata: early intervention, e.g., SBIRT (CMS Metric #7); outpatient services (CMS Metric #8); intensive outpatient and partial hospitalization (CMS Metric #9); residential and inpatient services (CMS Metric #10); withdrawal management (CMS Metric #11); medication-assisted treatment (MAT) (CMS Metric #12)

Table B-10. Summary of Measures and Analytic Approach for Secondary Driver 3 (Process Evaluation)

Secondary Driver 3 (Related to Goal 2, Goal 3, and Goal 4): Expand access to medication-assisted treatment (MAT) by ensuring inpatient and residential providers offer or facilitate MAT initialization and treatment.

Measure Description	Steward	Denominator	Numerator	Data Source	Analytic Approach
Residential OUD discharges with MAT claim	None	Number of residential discharges for SUD treatment with OUD diagnosis.	Number of denominator discharges with MAT claim during the stay or within 15 days of discharge.	MCO Encounter data from MCOs	Descriptive statistics; Trend analysis via Mantel-Haenszel (MH) chi-square test or Fisher's Exact test for comparison of percentages for final year (2023) and baseline year (2019); candidate for block grant or rural/urban comparison
Inpatient OUD discharges with MAT claim	None	Number of inpatient discharges for SUD treatment with OUD diagnosis.	Number of denominator discharges with MAT claim during the stay or within 15 days of discharge.	MCO Encounter data from MCOs	Descriptive statistics; Trend analysis via Mantel-Haenszel (MH) chi-square test or Fisher's Exact test for comparison of percentages for final year (2023) and baseline year (2019); candidate for block grant or rural/urban comparison
Percentage of members with OUD diagnosis who have a MAT claim for OUD during the measurement period	None	Number of members with OUD diagnosis (CMS Metric #3, OUD stratum).	Number of members with a claim for MAT for OUD (CMS Metric #12, OUD stratum).	MMIS Encounter data from MCOs	Descriptive statistics; Interrupted Time Series (ITS) design (pre- & post- intervention period comparison); Trend analysis via Mantel- Haenszel (MH) chi- square test; candidate for block grant or rural/urban comparison

Table B-11. Summary of Measures and Analytic Approach for Secondary Driver 4 (Process Evaluation)

Secondary Driver 4 (Related to Goal 2, Goal 3, and Goal 4): Ensure access to treatment at all needed levels of care for SUD (outpatient and residential treatment including IMD).

Measure Description	Steward	Denominator	Numerator	Data Source	Analytic Approach
Percentage of Medicaid beneficiaries with SUD diagnosis who were treated in an IMD for SUD during the measurement year.	None	Number of beneficiaries with a SUD diagnosis and a SUD-related service during the measurement period and/or in the 12 months before the measurement period (CMS Metric #4).	Number of beneficiaries with a claim for residential treatment in an IMD (CMS Metric #5).	MMIS Encounter data from MCOs	Descriptive statistics; Interrupted Time Series (ITS) design (pre- & post- intervention period comparison); Trend analysis (Mantel- Haenszel X ²)
Average length of stay for SUD treatment services within IMDs (CMS Metric #36).	None	Total number of discharges from an IMD for beneficiaries with a residential treatment stay for SUD.	Total number of days in an IMD for all beneficiaries with an identified SUD.	MMIS Encounter data from MCOs	Descriptive statistics; ITS design; Trend analysis
Number of beneficiaries in residential and inpatient treatment for SUD per 1,000 members with SUD diagnosis	None	Number of beneficiaries with SUD diagnosis divided by 1,000. (CMS Metric #3)	Total number of beneficiaries in residential and inpatient treatment (refer to CMS Metric #10).	MMIS Encounter data from MCOs	Descriptive statistics; ITS design; Trend analysis; candidate for block grant comparison
Number of beneficiaries in outpatient, intensive outpatient, & partial hospitalization SUD treatment per 1,000 members with SUD diagnosis.	None	Number of beneficiaries with SUD diagnosis divided by 1,000. (CMS Metric #3)	Total number of members in outpatient, intensive outpatient or partial hospitalization treatment (refer to CMS Metrics #8 & #9). Note: Partial hospitalization in KS has same service code as inpatient.	MMIS Encounter data from MCOs	Descriptive statistics; ITS design; Trend analysis; candidate for block grant comparison

Table B-12. Summary of Measures and Analytic Approach for Secondary Driver 5 (Process Evaluation)

Secondary Driver 5 (Related to Goal 2, Goal 3, and Goal 4): Ensure inpatient & residential providers improve care coordination & transition of care to the community.

Measure Description	Steward	Denominator	Numerator	Data Source	Analytic Approach
30-Day Readmission for SUD treatment	None	Number of discharges from a residential or inpatient facility for SUD treatment.	Number of discharges with a subsequent admission to a residential or inpatient facility for SUD treatment at the same or higher level of care within 30 days.	MMIS Encounter data from MCOs	Descriptive statistics; Interrupted Time Series (ITS) design (pre- & post- intervention period comparison); Trend analysis (Mantel- Haenszel X²); candidate for block grant comparison
ED utilization for SUD per 1,000 beneficiaries (CMS Metric #23)	None	Beneficiaries enrolled for at least one month (30 consecutive days) during the measurement period divided by 1,000.	Number of ED visits for SUD during the measurement period	MMIS Encounter data from MCOs	Descriptive statistics; ITS design; Trend analysis
ED utilization for OUD per 1,000 beneficiaries (CMS Metric #23, OUD stratum)	None	Beneficiaries enrolled in Medicaid for at least one month (30 consecutive days) during the measurement period divided by 1,000.	Number of ED visits for OUD during the measurement period.	MMIS Encounter data from MCOs	Descriptive statistics; ITS design; Trend analysis
Inpatient stays for SUD per 1,000 beneficiaries (CMS Metric #24)	None	Beneficiaries enrolled in Medicaid for at least one month (30 consecutive days) during the measurement period divided by 1,000.	Number of inpatient discharges related to a SUD stay during the measurement period.	MMIS Encounter data from MCOs	Descriptive statistics; ITS design; Trend analysis; candidate for block grant comparison
Inpatient stays for OUD per 1,000 beneficiaries (CMS Metric #24, OUD stratum)	None	Beneficiaries enrolled in Medicaid for at least one month (30 consecutive days) during the measurement period divided by 1,000.	Number of inpatient discharges related to an OUD stay during the measurement period.	MMIS Encounter data from MCOs	Descriptive statistics; ITS design; Trend analysis; candidate for block grant comparison
Follow-Up After ED Visit for Alcohol and Other Drug Abuse/ Dependence (FUA).	NCQA	ED visits for members 13 years or older with a principal diagnosis of alcohol or other drug abuse (AOD) or dependence in the measurement year.	A follow-up visit with any practitioner after a principal diagnosis of AOD within 7/30 days of the ED visit.	HEDIS data from MCOs	Descriptive statistics; ITS design; Trend analysis; candidate for block grant comparison

Table B-13. Summary of Measures and Analytic Approach for Secondary Driver 5 (Process Evaluation)

Secondary Driver 5 (Related to Goal 2, Goal 3, and Goal 4): Ensure inpatient & residential providers improve care coordination & transition of care to the community

Measure Description	Steward	Denominator	Numerator	Data Source	Analytic Approach
Follow-Up After High-Intensity Care for SUD (FUI)	NCQA	# of inpatient hospitalizations, residential treatment or detoxification visits for a SUD diagnosis among members age 13 or older	# of visits or discharges that result in a follow-up visit or service for SUD within 7/30 days.	HEDIS data from MCOs	Descriptive statistics; Trend analysis; Differences between final and baseline years (Fisher's Exact or X ²)
Initiation &	NQF	Initiation: See above	Initiation: See	HEDIS data	Descriptive
Engagement of	#0004	Table B-3 – Primary	Table B-3— Primary	from MCOs	statistics; ITS
Alcohol & Other	NCQA	Driver, Goal 1.	Driver 1.		design; Trend
Drug Dependence		Engagement: See	Engagement: See Table		analysis
Treatment (IET)		Table B-3 – Primary	B-3 – Primary Driver 1.		
		Driver, Goal 1			

Table B-14. Summary of Measures and Analytic Approach for Secondary Driver 6 (Process Evaluation)

Secondary Driver 6 (Related to Goal 2, Goal 3, Goal 4, and Goal 5): Integrate and coordinate physical health and behavioral health services for members with SUD by implementing KanCare 2.0 program overall care coordination strategy.

Measure Description	Steward	Denominator	Numerator	Data Source	Analytic Approach
Percentage of Medicaid beneficiaries with SUD diagnosis who have an assigned MCO Care Manager.	None	Number of Medicaid beneficiaries with SUD diagnosis	Number of Medicaid beneficiaries with SUD diagnosis who have an assigned MCO Care Manager.	MCO case management data (available for 2019 onwards)	Descriptive statistics; Trend analysis (Mantel- Haenszel X²); Differences between final and baseline years (Fisher's Exact or X²)
Percentage of Medicaid beneficiaries with SUD diagnosis who have an assigned MCO Care Manager and have service/treatment plan or person- centered service plan (PCSP).	None	Number of Medicaid beneficiaries with SUD diagnosis.	Number of Medicaid Beneficiaries with SUD diagnosis who have an assigned MCO Care Manager and service/treatment plan or PCSP.	MCO case management data (available for 2019 onwards)	Descriptive statistics; Trend analysis

KanCare 2.0 Section 1115 Demonstration Hypothesis 4 Evaluation

Table B-15. Summary of Measures and Analytic Approach for KanCare 2.0 Section 1115 Demonstration Hypothesis 4

<u>KanCare 2.0 Section 1115 Demonstration Hypothesis 4</u>: Removing payment barriers for services provided in Institutions for Mental Diseases (IMDs) for KanCare members will result in improved member access to substance use disorder (SUD) treatment services.

KanCare 2.0 Hypothesis 4 Evaluation Question: Did removing payment barriers for services provided in IMDs for KanCare members improve member access to SUD treatment services?

Performance Measure Description	Steward	Denominator	Numerator	Data Source	Analytic Approach
Number of IMDs providing SUD services.	None	NA	Number of IMDs providing SUD services.	Provider Network reports; MMIS Encounter data; Provider licensing data; MCO utilization reports.	Descriptive statistic (count).
Number of geographic locations by region for SUD treatment in IMDs.	None	NA	Number of geographic locations by Kansas Department for Children and Families (DCF) region for SUD treatment in IMDs.	Network reports, encounter data, licensing data, utilization reports	Descriptive statistic (count).
Number of admissions with SUD treatment services in IMDs.	None	NA	Number of admissions with SUD treatment services in IMDs.	Network reports, encounter data, licensing data, utilization reports	Descriptive statistic (count).
Average length of stay for SUD treatment services within IMDs.	None	NA	Average length of stay for SUD treatment services within IMDs.	Network reports, encounter data, licensing data, utilization reports	Descriptive statistic (average).

Where applicable, measures were developed according to recognized measures from sources such as:

- 1115 Substance Use Disorder Demonstrations: Technical Specifications for Monitoring Metrics ("CMS Metrics")⁷;
- Adult Core Set measures including those endorsed by the National Quality Forum (NQF) and stewarded by the National Committee for Quality Assurance (NCQA), and the Pharmacy Quality Alliance (PQA)⁸; and
- Healthcare Effectiveness Data and Information Set® (HEDIS) measures.⁹

C. Evaluation Design Methodologies

The evaluation design methodologies are designed to meet the standards of scientific rigor that will assist in obtaining statistically valid and reliable evaluation results. The focus of the evaluation is to examine the effectiveness of demonstration strategies and policies on achievement of the overall goal of helping Medicaid members with SUD to have improved access to and quality of treatment. The following sections present an overview of methods and rationale for the Demonstration evaluation, followed by sections detailing evaluation questions, evaluation hypotheses, and strategies for each goal of the Demonstration as well as the KanCare 2.0 Program Hypothesis 4 and the overall cost evaluation. See Attachment 1- Detailed Design Methodology and Limitations for additional methods discussions.

Evaluation Design Overview

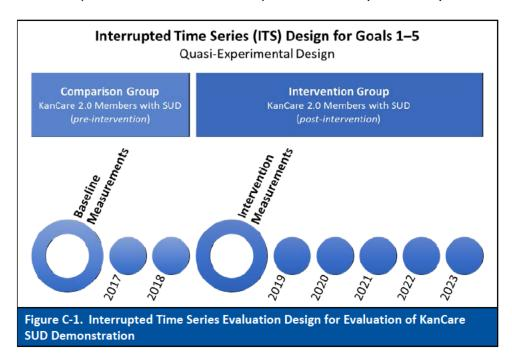
Evaluation of the Demonstration is primarily focused on the subset of KanCare 2.0 members with a SUD diagnosis will be the primary participants ("study population"). In certain cases, members without an

SUD diagnosis may access services (e.g., SBIRT or assessment) and will be included within the target population for certain measures or hypotheses. Due to state-wide implementation of the SUD Demonstration, the evaluation of overall strategies and hypotheses is hindered by the lack of true comparison groups as all KanCare 2.0 members will be eligible for the same benefits. Several potential comparison populations have been identified that may provide additional perspective for certain measures or drivers, such as the Beacon program block grant recipients (external comparison) and an internal comparison of access between rural and urban regions of the state (see Attachment 1). Target and comparison populations for each goal are described within that goal's evaluation methodology, discussed in the sections below.

The difference-in-differences evaluation design was considered for use with identified internal or external comparison populations but was ultimately determined to be infeasible due to lack of comparability of populations (see Attachment 1). To address those limitations, the Interrupted Time Series (ITS) and One-Group Pretest-Posttest (OGPP) evaluation designs will be used throughout the majority of the evaluation. The evaluation of KanCare 2.0 Hypothesis 4 focuses on increasing availability of IMD facilities providing SUD services following the removal of the Kansas Medicaid IMD Exclusion. Though, due to changes in data systems, pre-demonstration data will not be available. Therefore, non-experimental methods (descriptive statistics) will be used for conducting the evaluation of KanCare 2.0 Hypothesis 4. Specific to cost analyses, the Kansas Medicaid managed care model hinders the ability to investigate costs with the same precision that would be possible in fee-for-service models due to capitation arrangements. Further discussions on how to best evaluate SUD Demonstration costs will be held to determine alternative approaches such as a "shadow pricing" retrospective cost analysis.

Interrupted Time Series (ITS) Evaluation Design

The ITS is performed as a continuous series of measurements on a population based on the variable of interest within a treatment or intervention to determine trends 'interrupted' by application of the treatment or intervention at those times. The quasi-experimental ITS evaluation design was selected for Evaluation Hypothesis 1 and the Demonstration Cost Hypothesis, in their entirety, and for subsets of Evaluation Hypotheses 2 through 5. As shown in Figure C-1, below, the two-year baseline measurements will be for years 2017–2018 and the five-year intervention period will span 2019–2023.




We will estimate ITS models using the following segmented linear regression equation:

$$Y_t = \beta_0 + \beta_1 T + \beta_2 X_t + \beta_3 T X_t$$

Where Y_t is the outcome at time t, T represents the time elapsed since the start of the program, β_0 represents the baseline (where T=0), X_t is a dummy variable indicating the pre-intervention period, β_1 represents the increment change per time unit before intervention (i.e., baseline trend), β_2 is the level change following the intervention, and β_3 indicates the slope change following the program.

One Group Pretest-Posttest (OGPP) Evaluation Design

As some demonstration strategies are currently in development (subject to State guidelines and approval) and appropriate comparison groups may not be available, the OGPP non-experimental evaluation design will be used. The OGPP is performed for a single population based on the variable of interest within a treatment or intervention with initial (pre-) and subsequent (post-) measurements. Where possible, the quasi-experimental OGPP with non-equivalent comparison groups will be applied with an appropriate comparison group and pre- and post-intervention data. The OGPP evaluation design was selected to examine the evaluation questions for subsets of Hypotheses 2 through 5. As shown in Figure C-2, below, the one-year baseline pretest measurement will be taken from 2019 and the four-year posttest period will span 2020–2023.



a. Evaluation Methodology for SUD Demonstration Goal 1

<u>Demonstration Goal 1</u>

Increased rates of identification, initiation, and engagement in treatment for OUD and other SUDs.

Evaluation Question for Goal 1

Does the demonstration increase access to and utilization of SUD treatment services?

Evaluation Hypothesis for Goal 1

The demonstration will increase the percentage of members who are referred and engaged in treatment for SUDs.

Demonstration Strategies for Goal 1

Two strategies contributing to the primary and secondary drivers for Goal 1 will be implemented over the demonstration period. The strategies include:

- Support the expansion of Screening, Brief Intervention, and Referral to Treatment (SBIRT) among
 physical health and behavioral health service providers to identify members at different risk levels
 for OUD or other SUDs and provide the appropriate level of referral to SUD providers. This support
 will be provided by:
 - o Increasing training opportunities for the physical health and behavioral health service providers to become credentialed to bill for SBIRT services;
 - o Working with the MCOs to expand their network of SBIRT-credentialed providers; and
 - o Working with the MCOs to increase the utilization of SBIRT.
- Run a statewide media campaign to increase member and general population awareness of primary prevention and availability of treatment (utilizing funding from the federal State Opioid Response (SOR) grant).

The two strategies described here will contribute to the following two secondary drivers, which in turn will increase the rates of identification, initiation, and engagement in treatment for OUD and other SUDs (Primary Driver 1 for Goal 1):

- Increase provider and plan capacity to screen/identify members with SUD for engagement in treatment (Secondary Driver 1);
- Improve adherence to treatment for OUD and other SUDs (Secondary Driver 1).

Drivers and Performance Measures for Goal 1

The primary and secondary drivers for Goal 1 and their associated performance measures are shown in Table C-1.

This area intentionally left blank

Table C-1. Drivers and Associated Performan	Table C-1. Drivers and Associated Performance Measures for SUD Demonstration Goal 1					
Primary Driver	Performance Measure					
Increase rates of identification, initiation, and engagement in treatment for SUDs	Initiation and Engagement of Alcohol and Other Drug Dependence Treatment (IET). (2017–2022)*					
Secondary Drivers	Performance Measures					
Increase provider and plan capacity to screen/ identify members with SUD for engagement in treatment.	 Percentage of physical health and behavioral health service providers that billed Screening, Brief Intervention, and Referral to Treatment (SBIRT) services. (2017–2023)* Receipt of care for SUD and/or OUD after SBIRT service. (2017–2023)* 					
Improve adherence to treatment for OUD and other SUDs.	 Continuity of Pharmacotherapy for OUD (POD). (CMS Metric #22). (2017–2023)* Follow-Up After ED Visit for Alcohol and Other Drug Abuse or Dependence (FUA). (2017–2022)*¹ Percentage of beneficiaries with OUD diagnosis who used SUD treatment services during the monthly measurement period, stratified by service type. (2017–2023)*^ Percentage of beneficiaries with SUD who used SUD treatment services during the monthly measurement period, stratified by service type. (2017–2023).*^ Percentage of beneficiaries with SUD diagnosis who used SUD peer support services during the monthly measurement period.* 					

^{*} Interrupted Time Series Design will be used for the assessment of the performance measure.

All eight performance measures will be examined using the interrupted time series design. The post-intervention observation period for six performance measures will be 2019 through 2023. The remaining two performance measures are based on HEDIS data (IET and FUA). HEDIS data for 2022 will be available in the final year of the demonstration period (2023); therefore, the post-intervention observation period for the performance measures based on HEDIS data (IET and FUA) will be 2019 through 2022. The FUA measure may be investigated for feasibility of comparison group analysis (Beacon block grant recipients).

b. Evaluation Methodology for SUD Demonstration Goal 2:

Demonstration Goal 2

Reduced utilization of emergency departments and inpatient hospital settings for OUD and other SUD treatment where the utilization is preventable or medically inappropriate through improved access to other continuum of care services.

Evaluation Question for Goal 2

Does the demonstration decrease the rate of emergency department visits and inpatient hospitalizations related to SUD within the member population?

[^] Service Type Strata: early intervention, e.g., SBIRT (CMS Metric #7); outpatient services (CMS Metric #8); intensive outpatient and partial hospitalization (CMS Metric #9); residential and inpatient services (CMS Metric #10); withdrawal management (CMS Metric #11); medication-assisted treatment (MAT) (CMS Metric #12)

[†] Candidate measure to investigate feasibility of comparison group (Beacon block grant recipients).

Evaluation Hypothesis for Goal 2

The demonstration will decrease the rate of emergency department visits and inpatient hospitalizations related to SUD within the member population.

Demonstration Strategies for Goal 2

Four strategies contributing to the Primary and Secondary Drivers for Goal 2 will be implemented over the demonstration period. The strategies include:

- The five Community Crisis Centers (CCCs) across the state became operational in 2019 and provide support and stabilization services for Kansans in crisis and engage with them in community-based services. Early indicators show the Crisis Centers to be effective in diverting members from admission to hospitals and emergency rooms. Groundbreaking on a sixth CCC occurred in late 2019 and it is expected that more CCCs will become operational.
- Expansion of medication-assisted treatment (MAT). This includes:
 - o Changing licensing requirements for all residential providers
 - Coverage of methadone maintenance by Medicaid.
- Expand of the use of peer-supported rehabilitation and recovery services ("peer support services"). This includes:
 - o Increasing the number of peer mentors credentialed
 - o Increasing utilization of peer support services.
- Improve transitions between levels of care related to SUD treatment.

The four strategies described here will contribute to the following five secondary drivers, which in turn will reduce the utilization of preventable or medically inappropriate emergency department visits and inpatient hospital admissions related OUD and other SUD (Primary Driver 2 for Goal 2):

- Improve adherence to treatment for OUD and other SUDs (Secondary Driver 2);
- Expand access to MAT by ensuring inpatient and residential providers offer or facilitate MAT
 initialization and treatment for those who meet the need criteria and choose treatment (Secondary
 Driver 3);
- Ensure access to services at all needed levels of care for SUD, including outpatient treatment (group, individual, and/or family counseling, community psychiatric support, crisis intervention), residential treatment (including coverage of SUD treatment in IMDs), and peer support services (Secondary Driver 4);
- Ensure inpatient and residential providers improve care coordination and transition of care to the community (Secondary Driver 5); and
- Integrate and coordinate physical health and behavioral health services for members with SUD by implementing KanCare 2.0 program overall care coordination strategy (Secondary Driver 6).

Drivers and Performance Measures for Goal 2

The evaluation of this goal involves assessment of twenty-five performance measures for its primary and secondary drivers. Interrupted time series evaluation design will be used to evaluate twenty-two outcome and process measures related to the primary and secondary drivers, whereas one-group pretest—posttest design will be used to examine three process measures related to its secondary drivers. The primary and secondary drivers for Goal 2 and their associated performance measures are shown in Table C-2.

Drimony Driver	Performance Measures
Primary Driver	
Reduce utilization of ED visits and	• ED utilization for SUD per 1,000 Medicaid beneficiaries. (CMS
inpatient hospitalizations related to	Metric #23; 2017–2023)*
OUD and other SUDs.	• ED utilization for OUD per 1,000 Medicaid beneficiaries. (CMS
	Metric #23, OUD stratum; 2017–2013)*
	 Inpatient stays for SUD per 1,000 Medicaid beneficiaries. (CMS Metric #24; 2017–2023)*^
	 Inpatient stays for OUD per 1,000 Medicaid beneficiaries. (CMS Metric #24, OUD stratum; 2017–2023)*^
Secondary Drivers	Performance Measures
Improve adherence to treatment for OUD and other SUDs.	 Continuity of Pharmacotherapy for OUD (POD). (CMS Metric #22; 2017–2023)*
	 Follow-Up After ED Visit for Alcohol and Other Drug Abuse or Dependence (FUA). (2017–2022)*^
	Percentage of beneficiaries with OUD diagnosis who used SUD
	treatment services during the monthly measurement period,
	stratified by service type. (2017–2023).*†
	Percentage of beneficiaries with SUD who used SUD treatment
	services during the monthly measurement period, stratified by service type. (2017–2023)* [†]
	• Percentage of beneficiaries with SUD diagnosis who used SUD peer
	support services during the monthly measurement period. (2017–2023)*
Expand access to medication-assisted	• Residential OUD discharges with MAT claim. (2017–2023) ^{^‡}
treatment (MAT) by ensuring inpatient	• Inpatient OUD discharges with MAT claim. (2017–2023) ^‡
and residential providers offer or	• Percentage of members with OUD diagnosis who have a MAT claim
facilitate MAT initialization and treatment.	for OUD during the measurement period. (2017–2023)*^
Ensure access to treatment at all	Percentage of Medicaid beneficiaries with SUD diagnosis who were
needed levels of care for SUD	treated in an IMD for SUD during the measurement year. (2017–
(outpatient and residential treatment	2023)*
including IMD).	Average length of stay for SUD treatment services within IMDs.
	(CMS Metric #36; 2017–2023)*
	Number of beneficiaries in residential and inpatient treatment for
	SUD per 1,000 members with SUD diagnosis. (2017–2023)*
	Number of outpatient, intensive outpatient, & partial
	hospitalization days of SUD treatment per 1,000 members with
	SUD diagnosis.(2017–2023)* Note : Partial hospitalization in KS has

^{*} Interrupted Time Series Design will be used for the assessment of the performance measure.

[^] Candidate measure to investigate feasibility of comparison group (Beacon block grant recipients, rural/urban comparison).

[†] Service Type Strata: early intervention, e.g., SBIRT (CMS Metric #7); outpatient services (CMS Metric #8); intensive outpatient and partial hospitalization (CMS Metric #9); residential and inpatient services (CMS Metric #10); withdrawal management (CMS Metric #11); medication-assisted treatment (MAT) (CMS Metric #12).

[‡] One-group Pretest–Posttest Design will be used for the assessment of the performance measure.

Table C-2. Drivers and Associated Performance Measures for SUD Demonstration Goal 2 (cont.)					
Secondary Driver	Performance Measures				
Ensure inpatient and residential	• 30-Day Readmission for SUD treatment. (2017–2023)*^				
providers improve care coordination and transition of care to the	• ED utilization for SUD per 1,000 beneficiaries. (CMS Metric #23; 2017–2023)*				
community.	• ED utilization for OUD per 1,000 beneficiaries. (CMS Metric #23, OUD stratum; 2017–2023)*				
	• Inpatient stays for SUD per 1,000 beneficiaries. (CMS Metric #24; 2017–2023)*^				
	• Inpatient stays for OUD per 1,000 beneficiaries. (CMS Metric #24, OUD stratum; 2017–2023)*^				
	 Follow-Up After ED Visit for Alcohol and Other Drug Abuse/ Dependence (FUA). (2017–2022)*^ 				
	 Initiation & Engagement of Alcohol & Other Drug Dependence Treatment (IET). (2017–2022)* 				
	• Follow-Up After High-Intensity Care for SUD (FUI). (2019–2022)‡				
Integrate and coordinate physical	Percentage of Medicaid beneficiaries with SUD diagnosis who have				
health and behavioral health services	an assigned MCO Care Manager (2019–2023)‡				
for members with SUD by implementing	Percentage of Medicaid beneficiaries with SUD diagnosis who have				
KanCare 2.0 program overall care	an assigned MCO Care Manager and have a service/treatment plan				
coordination strategy	or person-centered service plan (PCSP). (2019–2023)‡				

^{*} Interrupted Time Series Design will be used for the assessment of the performance measure.

Twenty-two performance measures will be examined using the interrupted time series design. The post-intervention observation period for nineteen performance measures will be 2019 through 2023. The remaining three performance measures are based on HEDIS data (FUA and IET). HEDIS data for 2022 will be available in the final year of the demonstration period (2023); therefore, the post-intervention observation period for the performance measures based on HEDIS data (FUA and IET) will be 2019 through 2022.

Three process measures will be examined using the one group pretest—posttest design. The post-intervention observation period for two performance measures will be 2019 through 2023. The remaining one performance measure is based on HEDIS data (FUI). HEDIS data for 2022 will be available in the final year of the demonstration period (2023); therefore, the post-intervention observation period for this performance measure (FUI) will be 2019 through 2022.

Several measures may be investigated for feasibility of comparison group analysis such as readmission and inpatient stays (Beacon block grant recipients) and MAT claim measures (Beacon recipients and rural/urban comparisons).

c. Evaluation Methodology for SUD Demonstration Goal 3:

Demonstration Goal 3

Reduction in overdose deaths, particularly those due to opioids.

[^] Candidate measure to investigate feasibility of comparison group (Beacon block grant recipients, rural/urban comparison).

¹ Service Type Strata: early intervention, e.g., SBIRT (CMS Metric #7); outpatient services (CMS Metric #8); intensive outpatient and partial hospitalization (CMS Metric #9); residential and inpatient services (CMS Metric #10); withdrawal management (CMS Metric #11); medication-assisted treatment (MAT) (CMS Metric #12).

[‡] One-group Pretest–Posttest Design will be used for the assessment of the performance measure.

Evaluation Question for Goal 3

Are rates of opioid-related overdose deaths impacted by the demonstration?

Evaluation Hypothesis for Goal 3

The demonstration will decrease the rate of overdose deaths due to opioids.

Demonstration Strategies for Goal 3

Two strategies contributing to the primary and secondary drivers for Goal 3 will be implemented over the demonstration. The strategies include:

- Expansion of medication-assisted treatment (MAT). This includes:
 - o Changing licensing requirements for all residential providers; and
 - o Coverage of methadone maintenance by Medicaid.
- Care coordination requirements by the MCOs to improve transitions to the community and participation in community-based recovery services.

These two strategies will contribute to the following three secondary drivers, which in turn will lead to the reduction in overdose deaths, particularly those due to opioids (Primary Driver 3 for Goal 3):

- Improve adherence to treatment for OUD and other SUDs (Secondary Driver 2);
- Expand access to MAT by ensuring inpatient and residential providers offer or facilitate MAT initialization and treatment for those who meet the need criteria and choose treatment (Secondary Driver 3);
- Ensure inpatient and residential providers improve care coordination and transition of care to the community (Secondary Driver 5).

In addition to the above-mentioned secondary drivers and strategies, the following secondary drivers and their related strategies (described for Goal 2) will also contribute in achieving the Goal 3.

- Ensure access to services at all needed levels of care for SUD, including outpatient treatment (group, individual, and/or family counseling, community psychiatric support, crisis intervention), residential treatment (including coverage of SUD treatment in IMDs), and peer support services (Secondary Driver 3);
- Integrate and coordinate physical health and behavioral health services for members with SUD by implementing KanCare 2.0 program overall care coordination strategy (Secondary Driver 5).

Drivers and Performance Measures for Goal 3

The evaluation of this goal involves assessment of eighteen performance measures for its primary and secondary drivers. Interrupted time series evaluation design will be used to evaluate fifteen outcome and process measures related to the primary and secondary drivers, whereas the one-group pretest—posttest design will be used to examine three outcome and process measures related to Goal 3's primary and secondary drivers. The primary and secondary drivers for Goal 3 and their associated performance measures are shown in Table C-3.

Table C-3. Drivers and Associated Performance Measures for SUD Demonstration Goal 3				
Primary Driver	Performance Measures			
Reduce overdose deaths, especially those due to opioids.	 Opioid Drug Overdose Deaths. (CMS Metric #27, OUD Stratum; 2019–2022)* Use of Opioids at High Dosage in Persons without Cancer. (CMS Metric #18; 2017–2023)^ Concurrent Use of Opioids and Benzodiazepines. (CMS Metric #21; 2018–2023)* 			
Secondary Drivers	Performance Measures			
Improve adherence to treatment for OUD and other SUDs.	 Continuity of Pharmacotherapy for OUD (POD). (CMS Metric #22; 2017–2023)^ Follow-Up After ED Visit for Alcohol and Other Drug Abuse or Dependence (FUA). (2017–2022)^T Percentage of beneficiaries with OUD diagnosis who used SUD treatment services during the monthly measurement period, stratified by service type. (2017–2023)^‡ Percentage of beneficiaries with SUD who used SUD treatment services during the monthly measurement period, stratified by service type. (2017–2023)^‡ Percentage of beneficiaries with SUD diagnosis who used SUD peer support services during the monthly measurement period. (2017–2023)^ 			
Expand access to medication- assisted treatment (MAT) by ensuring inpatient and residential providers offer or facilitate MAT initialization and treatment.	 Residential OUD discharges with MAT claim. (2017–2023)^{A†} Inpatient OUD discharges with MAT claim. (2017–2023)^{A†} Percentage of members with OUD diagnosis who have a MAT claim for OUD during the measurement period. (2017–2023)^{A†} 			
Ensure inpatient and residential providers improve care coordination and transition of care to the community.	 30-Day Readmission for SUD treatment. (2017–2023)^A ED utilization for SUD per 1,000 beneficiaries (CMS Metric #23). (2017–2023)^A ED utilization for OUD per 1,000 beneficiaries (CMS Metric #23, OUD stratum; 2017–2023)^A Inpatient stays for SUD per 1,000 beneficiaries (CMS Metric #24; 2017–2023)^{A†} Inpatient stays for OUD per 1,000 beneficiaries (CMS Metric #24, OUD stratum; 2017–2023)^{A†} Follow-Up After ED Visit for Alcohol and Other Drug Abuse or Dependence (FUA). (2017–2022)^{A†} Initiation & Engagement of Alcohol & Other Drug Dependence Treatment (IET). (2017–2022)^A Follow-Up After High-Intensity Care for SUD (FUI). (2019–2022)* will be used for the assessment of the performance measure. 			

^{*} One-group pretest-posttest design will be used for the assessment of the performance measure.

Fifteen performance measures will be examined using the interrupted time series design. The post-intervention observation period for twelve performance measures will be 2019 through 2023. The post-intervention period for three performance measures are based on HEDIS data. Since HEDIS data for 2023 is not expected to be available for analysis, the post-intervention observation period for the

[^] Interrupted time series design will be used for the assessment of the performance measure.

[†]Candidate measure to investigate feasibility of comparison group (Beacon block grant recipients, rural/urban comparison).

^{*} Service Type Strata: early intervention, e.g., SBIRT (CMS Metric #7); outpatient services (CMS Metric #8); intensive outpatient and partial hospitalization (CMS Metric #9); residential and inpatient services (CMS Metric #10); withdrawal management (CMS Metric #11); medication-assisted treatment (MAT) (CMS Metric #12).

performance measures based on HEDIS data will be 2019 through 2022.

Three outcome measures will be examined using the one-group pretest—posttest design. The evaluation periods will vary by measure, as discussed below.

The baseline observation period for the Concurrent Use of Opioids and Benzodiazepines measure will be 2018; the post-intervention data points will be 2019 through 2023.

The Opioid Drug Overdose Deaths measure of overdose deaths due to any opioid is related to the primary driver of this goal. Currently, KDHE is in the process of developing a warehouse, "HealtheIntent Data Warehouse," to link birth and death data to Medicaid members. The development of this warehouse will assist in death-Medicaid data linking. This system will be used to provide data for calculating the rates of overdose deaths due to any opioid. It is anticipated that these data will be available for 2019 through 2022 for analysis; therefore, the one-group pretest—posttest evaluation design will be used. If this system can provide opioid overdose death data for the years 2017 and 2018, then the interrupted time series design will be applied to examine this measure.

Follow-Up After High-Intensity Care for SUD (FUI) became a HEDIS measure starting with measurement year 2019. Since HEDIS data for 2023 may not be available for analysis, the pre-intervention year for FUI will be 2019, and the post-intervention period will be 2020 through 2022.

Several measures may be investigated for feasibility of comparison group analysis such as readmission and inpatient stays (Beacon block grant recipients) and MAT claim measures (Beacon recipients and rural/urban comparisons).

d. Evaluation Methodology for SUD Demonstration Goal 4

Demonstration Goal 4

Fewer readmissions to the same or higher level of care where readmissions are preventable or medically inappropriate for OUD and other SUDs.

Evaluation Question for Goal 4

Do enrollees receiving SUD services experience reduction in readmissions to the same or higher level of care for OUD and other SUDs?

Evaluation Hypothesis for Goal 4

Among members receiving care for SUD, the demonstration will reduce readmissions to the same or higher level of care where readmissions are preventable or medically inappropriate for OUD and other SUDs.

Demonstration Strategy for Goal 4

Two strategies contributing to the primary and secondary drivers for Goal 4 will be implemented over the demonstration period. The strategies include:

- To ensure admission of members with SUD to the appropriate level of care, documentation of an assessment which follows ASAM criteria will be required.
 - o Licensing standards for all providers across the network will be aligned with the ASAM criteria.
- Care coordination requirements will aim to decrease readmission to the same or higher level of care where readmissions are preventable or medically inappropriate for OUD and other SUDs.

The two strategies described here will contribute to the following two secondary drivers, which in turn will lead to the reduced readmissions to the same or higher level of care for OUD and other SUDs (primary driver for Goal 4):

- Ensure access to services at all needed levels of care for SUD, including outpatient treatment (group, individual, and/or family counseling, community psychiatric support, crisis intervention), residential treatment (including coverage of SUD treatment in IMDs), and peer support services;
- Ensure inpatient and residential providers improve care coordination and transition of care to the community;

In addition to the above-mentioned secondary drivers and strategies, the following secondary drivers and their related strategies (described for Goal 2) will also contribute in achieving Goal 4.

- Expand access to MAT by ensuring inpatient and residential providers offer or facilitate MAT initialization and treatment for those who meet the need criteria and choose treatment.
- Integrate and coordinate physical health and behavioral health services for members with SUD by implementing KanCare 2.0 program overall care coordination strategy.

Drivers and Performance Measures for Goal 4

The evaluation of this goal involves assessment of fourteen performance measures for its primary and secondary drivers. Interrupted time series evaluation design will be used to evaluate thirteen performance measures related to the primary and secondary drivers, whereas the one-group pretest—posttest design will be used to examine one performance measure related to one of its secondary drivers. The primary and secondary drivers for Goal 4 and their associated performance measures are shown in Table C-4.

This area intentionally left blank

Table C-4. Drivers and Associated Performance Measures for SUD Demonstration Goal 4		
Primary Driver	Performance Measure	
Reduce readmissions to the same or higher level of care for OUD and other SUDs.	 30-Day Readmission for SUD treatment. (2017–2013)*^ 30-Day Readmission for SUD treatment (among discharges from a residential or inpatient facility for OUD treatment). (2017–2023)*^ 	
Secondary Drivers	Performance Measures	
Ensure access to treatment at all needed levels of care for SUD (outpatient and residential treatment including IMD).	 Percentage of Medicaid beneficiaries with SUD diagnosis who were treated in an IMD for SUD during the measurement year. (2017–2023)* Average length of stay for SUD treatment services within IMDs (CMS Metric #36; 2017–2023)* Number of beneficiaries in residential and inpatient treatment for SUD per 1,000 members with SUD diagnosis. (2017–2023)* Number of outpatient, intensive outpatient, & partial hospitalization days of SUD treatment per 1,000 members with SUD diagnosis. (2017–2023)* Note: Partial hospitalization in KS has same service code as inpatient. 	
Ensure inpatient and residential providers	• 30-Day Readmission for SUD treatment. (2017–2023)*^	
improve care coordination and transition of care to the community.	 ED utilization for SUD per 1,000 beneficiaries. (CMS Metric #23; 2017–2023)* ED utilization for OUD per 1,000 beneficiaries (CMS Metric #23, OUD stratum; 2017–2023)* 	
	 Inpatient stays for SUD per 1,000 beneficiaries (CMS Metric #24; 2017–2023)*^ Inpatient stays for OUD per 1,000 beneficiaries (CMS Metric #24, OUD stratum; 2017–2023)*^ Follow-Up After ED Visit for Alcohol and Other Drug Abuse/ Dependence (FUA). (2017–2022)*^ Initiation & Engagement of Alcohol & Other Drug Dependence Treatment (IET). (2017–2022)* Follow-Up After High-Intensity Care for SUD (FUI). (2019–2022)¹ 	

^{*} Interrupted Time Series Design will be used for the assessment of the performance measure.

Thirteen performance measures will be examined using the interrupted time series design. The post-intervention observation period for eleven performance measures will be 2019 through 2023. The remaining two performance measures are based on HEDIS data (FUA and IET). As 2022 HEDIS data will be available in the final year of the demonstration period (2023), therefore, the post-intervention observation period for the performance measures based on HEDIS data (FUA and IET) will be 2019 through 2022.

One performance measure will be examined using the one-group pretest-posttest design. The post-intervention observation period for this performance measure will be 2019 through 2022. The performance measure with data availability for 2019 through 2022 is based on HEDIS data (FUI). HEDIS data for 2022 will be available in the final year of the demonstration period (2023); therefore, the post-intervention observation period for this performance measure (FUI) will be 2019 through 2022.

[^] Candidate measure to investigate feasibility of comparison group (Beacon block grant recipients, rural/urban comparison).

¹One-group Pretest–Posttest Design will be used for the assessment of the performance measure.

Several measures may be investigated for feasibility of comparison group analysis such as readmission and inpatient stays (Beacon block grant recipients).

e. Evaluation Methodology for SUD Demonstration Goal 5

Demonstration Goal 5

Improved access to care for physical health conditions among beneficiaries with OUD or other SUDs.

Evaluation Question for Goal 5

Do enrollees receiving SUD services experience improved access to care for physical health conditions?

Evaluation Hypothesis for Goal 5

The demonstration will increase the percentage of beneficiaries with SUD who access care for physical health conditions.

Demonstration Strategy for Goal 5

The **strategy** contributing to the primary and secondary drivers for Goal 5 will be implemented over the demonstration period. The strategy includes:

- KanCare 2.0 contracts with MCOs will focus on the integration of behavioral health and physical health among members with SUDs.
 - Care coordination includes health screening, health risk assessment, needs assessment, and development and implementation of service/treatment plan or person-centered service plan (PCSP).

The strategy described here will contribute to the following secondary driver, which in turn will lead to improved access to care for physical health conditions among members with OUD or other SUDs (primary driver for Goal 5):

• Integrate and coordinate physical health and behavioral health services for members with SUD by implementing KanCare 2.0 program overall care coordination strategy.

Drivers and Performance Measures for Goal 5

The evaluation of this goal involves assessment of six performance measures for its primary and secondary drivers. Interrupted time series evaluation design will be used to evaluate five performance measures related to the primary and secondary drivers, whereas the one-group pretest—posttest design will be used to examine two performance measure related to its secondary driver. The primary and secondary drivers for Goal 3 and their associated performance measures are shown in Table C-5.

Table C-5. Primary Driver and Associated Performance Measures for SUD Demonstration Goal 5	
Primary Driver	Performance Measures
Improve access to care for physical health conditions among members with OUD or other SUDs.	 Annual Dental Visits (ADV). (SUD stratum; 2017–2022)* Adults' Access to Preventive/Ambulatory Health Services (AAP). (SUD stratum; 2017–2022)* Adolescent Well-Care Visits (AWC). (SUD stratum; 2017–2022)* Prenatal and Postpartum Care (PPC). (SUD stratum; 2017–2022)*
Secondary Driver	Performance Measure
Integrate and coordinate physical health and behavioral health services for members with SUD by implementing KanCare 2.0 program overall care coordination strategy.	 Percentage of Medicaid beneficiaries with SUD diagnosis who have an assigned MCO Care Manager (2019–2023)^ Percentage of Medicaid beneficiaries with SUD diagnosis who have an assigned MCO Care Manager and have Service/Treatment plan or PCSP. (2019–2023)^

^{*} Interrupted Time Series Design will be used for the assessment of the performance measure.

Four performance measures will be examined using the interrupted time series design. Each of the four performance measures are based on HEDIS data (ADV, AAP, AWC, and PPC). HEDIS data for 2022 will be available in the final year of the demonstration period (2023); therefore, the post-intervention observation period for the performance measures based on HEDIS data (ADV, AAP, AWC, and PPC) will be 2019 through 2022.

Two performance measure will be examined using the one-group pretest-posttest design. The post-intervention observation period for this performance measure will be 2019 through 2023.

f. Methodology for the Evaluation of KanCare 2.0 Hypothesis 4

KanCare 2.0 Hypothesis 4 Evaluation Question

Did removing payment barriers for services provided in Institutions for Mental Diseases (IMDs) for KanCare members improve member access to substance use disorder (SUD) treatment services.?

This question corresponds to the SUD Demonstration Evaluation Question 1, "Does the demonstration increase access to and utilization of SUD treatment services?"

KanCare 2.0 Hypothesis 4

Removing payment barriers for services provided in IMDs for KanCare members will result in improved member access to SUD treatment services.

Demonstration Strategy for KanCare 2.0 Hypothesis 4

The Kansas Medicaid IMD Exclusion has been removed allowing IMDs to bill for SUD treatment services with the expectation that access to SUD services will increase for members with behavioral health conditions.

Evaluation Design for KanCare 2.0 Hypothesis 4

Non-experimental methods (descriptive data) will be used for assessing the evaluation question. Due to changes in data systems, pre-demonstration data will not be used.

[^] One-group Pretest-Posttest Design will be used for the assessment of the performance measure.

¹ Care Coordination Includes: health screening, health risk assessment, needs assessment and development and implementation of service/treatment plan or person-centered service plan (PCSP)

Target and Comparison Population

The evaluation for this hypothesis will focus on increasing the availability of IMD facilities providing SUD treatment services over the five-year period. **No intervention and comparison groups will be examined**.

Evaluation Period

2019–2023 will be the evaluation period.

Evaluation Measures for KanCare 2.0 Hypothesis 4

- Number of IMDs providing SUD services
- Number of geographic locations of IMDs providing SUD services (by region/county)
- Number of admissions with SUD treatment services in IMDs
- Average length of stay for SUD treatment services within IMDs

g. Methodology for the Evaluation of Cross-Cutting Cost Measures

The investigation of costs for the KanCare 2.0 SUD Demonstration is a separate but cross-cutting element of the demonstration evaluation. Cost studies investigate both granular (i.e., specific treatment costs) and macro aspects of the KanCare program unique to the SUD demonstration. The SUD demonstration is designed to maintain budget neutrality while improving the effectiveness of services delivered to the Medicaid population. The intent of cost studies is not to identify statistically significant increases or decreases in program costs but to understand how spending within different categories may contribute to enhanced program effectiveness. This is, in large part, due to how Medicaid managed care capitation payments obscure true administrative spending versus a fee-for-service paradigm.

Goal for Costs of SUD Demonstration

Improved impact of the KanCare 2.0 program via provision of a full continuum of services for SUD treatment to members.

Evaluation Question for Demonstration Cost

Does the SUD demonstration maintain or decrease total KanCare 2.0 SUD expenditures?

Evaluation Hypothesis for Demonstration Cost

The SUD demonstration will maintain or decrease total KanCare 2.0 SUD expenditures.

Demonstration Strategy for Demonstration Cost

Each of the strategies within the Evaluation Design Methodology, that support the primary and secondary drivers, are also utilized in the investigation of program costs. The outcomes of these strategies are anticipated to contribute to enhanced program efficiency and effectiveness. Enhancements to efficiency may include reductions to admissions (or readmissions) and other burdens related to treatment of preventable or medically inappropriate encounters as well as any other outcomes which reduce unnecessary utilization or duplication of efforts. This may also shift costs associated with the transition from formal treatment to community recovery services. See subsections C.a through C.e for detailed discussion on evaluation strategies.

Evaluation Measures for Demonstration Cost

The SUD demonstration cost measures are stratified into three interrelated cost categories, each expressed in terms of dollars per member per month (\$PMPM):

• Type of Care Cost Drivers (*Table C-6*): treatment costs for members with SUD diagnosis, stratified by types of care using claims data;

- SUD Cost Drivers (Table C-7): treatment costs for members, stratified by services rendered within IMDs and other SUD-related costs for members with and without SUD diagnosis; and
- Total KanCare 2.0 SUD Demonstration Costs (*Table C-8*): treatment costs from the cost drivers listed above as well as administrative costs associated with the demonstration.

Table C-6. Type of Care Cost Drivers		
Measure Description	Numerator and Denominator Specification	
ED Outpatient SUD spending	Numerator: Spending on SUD treatment services in emergency	
during the measurement period.	department (ED) outpatient settings during the measurement period (CMS	
Expressed in dollars per member	Metric #28, outpatient ED stratum)	
per month (\$PMPM).	Denominator : Number of beneficiaries with a SUD diagnosis and a SUD	
	treatment during the measurement period and/or in the 12 months	
	before the measurement period. (paid claims, only; CMS Metric #4,	
	outpatient non-ED stratum)	
Non-ED Outpatient SUD spending	Numerator: Spending on SUD treatment services and peer support in	
during the measurement period.	non-ED outpatient settings during the measurement period. (CMS Metric	
(\$PMPM)	#28, outpatient stratum)	
	Denominator : Number of beneficiaries with a SUD diagnosis and a SUD treatment or peer support service during the measurement period and/or	
	in the 12 months before the measurement period. (paid claims, only; CMS	
	Metric #4, outpatient stratum)	
Inpatient and residential SUD	Numerator: Spending on SUD treatment services in inpatient and	
spending during the measurement	residential settings during the measurement period. (CMS Metric #28,	
period. (\$PMPM)	inpatient stratum)	
	Denominator: Number of beneficiaries with a SUD diagnosis and a SUD	
	treatment during the measurement period and/or in the 12 months	
	before the measurement period. (paid claims, only; CMS Metric #4,	
	inpatient stratum)	
Pharmacy SUD spending during	Numerator: Spending on SUD pharmaceuticals during the measurement	
the measurement period.	period. (CMS Metric #28, pharmaceutical stratum)	
(\$PMPM)	Denominator : Number of beneficiaries with a SUD diagnosis and a SUD	
	treatment during the measurement period and/or in the 12 months	
	before the measurement period. (paid claims, only; CMS Metric #4,	
T 14 0 0000	pharmaceutical stratum)	
Total KanCare 2.0 SUD treatment	Numerator: The sum of all Medicaid spending on SUD treatment and peer	
spending on beneficiaries with	support services during the measurement period. (CMS Metric #28)	
SUD diagnosis during the measurement period. (\$PMPM)	Denominator : Number of beneficiaries with a SUD diagnosis and a SUD treatment or peer support service during the measurement period and/or	
measurement period. (Srivirivi)	in the 12 months before the measurement period. (paid claims, only; CMS	
	Metric #4)	
	medic #4j	

Note: Long-term care services are included within institutional claims and may be stratified from the Total.

Table C-7. SUD Cost Drivers				
Measure Description	Numerator and Denominator Specification			
SUD spending on inpatient/residential services and pharmaceuticals within IMDs during the measurement period. Expressed in dollars per member per month (\$PMPM). [CMS Metric #31]	Numerator: Spending on treatment or peer support for SUD within IMDs during the measurement period. (exclude room & board; CMS Metric #29) Denominator: Number of beneficiaries with a claim for treatment or peer support for SUD in an IMD during the reporting year. (paid service or pharmacy claims, only; CMS Metric #5)			
SUD spending on services other than within IMDs during the measurement period. (\$PMPM) [CMS Metric #30]	Numerator: Spending on SUD treatment or peer support services not within IMDs during the measurement period. (CMS Metric #28, non-IMD stratum) Denominator: Number of beneficiaries with a SUD diagnosis and a SUD treatment or peer support during the measurement period and/or in the 12 months before the measurement period. (paid claims, only; CMS			
SUD spending on SBIRT services for beneficiaries without SUD diagnosis during the measurement period. (\$PMPM)	Metric #4, non-IMD stratum) Numerator: Spending on SUD Screening, Brief Intervention, and Referral to Treatment (SBIRT) for beneficiaries without a SUD diagnosis and not within IMDs during the measurement period. (CMS Metric #28, non-IMD and non-SUD diagnosis strata) Denominator: Number of beneficiaries without SUD diagnosis but with a SUD treatment during the measurement period and/or in the 12 months before the measurement period. (paid claims, only; CMS Metric #4, non-IMD stratum)			
SUD spending on assessment services for beneficiaries without SUD diagnosis during the measurement period. (\$PMPM)	Numerator: Spending on SUD assessment for beneficiaries without a SUD diagnosis and not within IMDs during the measurement period. (CMS Metric #28, non-IMD and non-SUD diagnosis strata) Denominator: Number of beneficiaries without SUD diagnosis but with a SUD treatment during the measurement period and/or in the 12 months			
Total KanCare 2.0 SUD treatment spending during the measurement period. (\$PMPM)	before the measurement period. (paid claims, only; CMS Metric #4, non-IMD stratum) Numerator: The sum of all Medicaid spending on SUD treatment, SBIRT, assessment, and peer support services during the measurement period. (CMS Metric #28, includes non-SUD diagnosis stratum) Denominator: Number of beneficiaries who received SUD treatment, SBIRT, assessment, or peer support services during the measurement period and/or in the 12 months before the measurement period. (paid			
	claims, only; CMS Metric #4, includes non-SUD diagnosis stratum)			

Table C-8. Total KanCare 2.0 SUD Demonstration Costs				
Measure Description	Numerator and Denominator Specification			
Total administrative costs related	Numerator: Sum of all administrative costs related to the SUD			
to the KanCare 2.0 SUD	demonstration.			
demonstration. Expressed in	Denominator : Number of beneficiaries who received SUD treatment,			
dollars per member per month	SBIRT, assessment, or peer support services during the measurement			
(\$PMPM).	period and/or in the 12 months before the measurement period. (paid			
	claims, only; CMS Metric #4, includes non-SUD diagnosis stratum)			
Total administrative and SUD	Numerator: The sum of 1) all administrative costs related to the SUD			
service costs related to the	demonstration and 2) all Medicaid spending on SUD treatment, SBIRT,			
KanCare 2.0 SUD demonstration.	assessment, and peer support services during the measurement period.			
(\$PMPM)	(includes non-SUD diagnosis stratum).			
	Denominator: Number of beneficiaries who received SUD treatment			
	SBIRT, assessment, or peer support services during the measurement			
	period and/or in the 12 months before the measurement period. (paid			
	claims, only; CMS Metric #4, includes non-SUD diagnosis stratum)			
Total Federal costs related to the	Numerator: The Federal Medical Assistance Percentage (FMAP)			
KanCare 2.0 SUD demonstration.	multiplied by the sum of 1) all administrative costs related to the SUD			
(\$PMPM)	demonstration and 2) all Medicaid spending on SUD treatment, SBIRT,			
	assessment, and peer support services during the measurement period.			
	(includes non-SUD diagnosis stratum).			
	Denominator: Number of beneficiaries who received SUD treatment,			
	SBIRT, assessment, or peer support services during the measurement			
	period and/or in the 12 months before the measurement period. (paid			
	claims, only; CMS Metric #4, includes non-SUD diagnosis stratum)			

Evaluation Design for Demonstration Cost

Interrupted time series evaluation design will be used to examine the evaluation question for all measures. This approach will not include a comparison group but will demonstrate trends unique to the SUD demonstration as costs per member per month (\$PMPM).

To conduct interrupted time series analysis, the design will compare nine cost measures during pre- and post-intervention periods; these cost measures are also aggregated into four total measures across the three cost categories. The pre- and post-intervention comparisons will examine whether the pre-post intervention change shows a statistically significant shift in level or trend of demonstration costs. Though interrupted time series models without a comparison group cannot adequately determine whether any observed changes are associated with the demonstration, the cost measures will be used to track overall expenditures. If deemed appropriate, "shadow pricing" methods may be used to determine fee-for-service costs as a retrospective comparison.

Target and Comparison Population

Study Population: The study population for the cost measures will include those that support understanding both total health care spending and costs of individual member services:

- KanCare 2.0 members (primarily those with SUD diagnosis);
- State of Kansas administrative agencies overseeing KanCare 2.0 program (KDHE, KDADS);
- KanCare 2.0 MCOs (Aetna Better Health, Amerigroup Kansas*, Sunflower State Health Plan, UnitedHealthcare); and
- KanCare 2.0 in-network providers.

Comparison Population: Financial information for the Beacon program block grant recipients may be

^{*}Amerigroup Kansas, Inc. data may be used for calculations related to pre-intervention costs.

available at sufficient detail to perform Demonstration cost comparisons for measures eligible for comparison group analysis.

Evaluation Period

The total evaluation period will be 2017 through 2023. The pre- and post-intervention periods for the Interrupted Time Series analysis will be as follows:

Pre-Intervention Period: 2017–2018; **Post-Intervention Period**: 2019–2023.

Analytic Plan for Demonstration Cost

A general regression model will be developed for this analysis. Demonstration costs will be transformed to log costs to account for wide variation in spending across months. The final regression model will include covariates to control for confounding factors such as member demographics (including Medicare-Medicaid dual eligibility), geographic location of treatment, comorbid diagnoses, etc.

This area intentionally left blank

D. Attachments

1. Detailed Design Methodology and Limitations

Study, Target and Comparison Populations

Due to state-wide implementation of the SUD Demonstration, the evaluation of overall strategies and hypotheses is hindered by the lack of true comparison groups as all KanCare 2.0 members will be eligible for the same benefits. The subset of KanCare 2.0 members with a SUD diagnosis will be the primary participants ("study population") in the Demonstration. It is also expected that for certain measures members without such diagnosis may receive SBIRT or assessment and will be included in the denominator of performance measures and costs within cost measures. Target populations for each intervention, hypothesis, and measure are specified when they differ from the study population (e.g., metric technical specifications). Target and any comparison populations for each goal are described within that goal's evaluation methodology, discussed in Section C.

Because of the lack of comparability, evaluation designs generally included comparisons among members in both intervention and comparison groups and a lack of true external comparison groups limits options for evaluation design. Based on CMS feedback, the design team considered multiple internal and external comparison groups, including utilizing an out-of-state comparison group. ¹⁰ The next subsections discuss selected internal and external comparison populations that may provide additional perspective for certain measures or drivers.

External Comparison Population – Administrative Services Organization (ASO) Individuals

A potential external comparison population for the Demonstration are block grant recipients within the Beacon program. The ASO program covers SUD treatment for recipients and providers used by recipients would provide the same services or treatments as they would Medicaid beneficiaries. Aggregate data made available in "Provider Report Cards" from the State Quality Committee of the Behavioral Health Services Planning Council may be compared to the KanCare 2.0 study population for certain measures such as seven-day and thirty-day readmissions, length of stay in treatment, follow-up to services, and MAT access (assumed to have reduced access for ASO individuals). A critical limitation in comparison to target and study populations is that the block grant recipient demographics differ greatly: recipients are uninsured, mostly male, and would not have similar access to services or care coordination. In the event Kansas moves forward with Medicaid expansion, these individuals would likely be included in the expansion gap and may no longer be a valid comparison group but may become an intervention subgroup. The block grant population will be investigated for their potential to serve as comparison groups for select readmission, length of stay, follow-up to services, and MAT measures.

Internal Comparison Population – Geographic Locations of Members and Services

Potential internal comparison populations for the Demonstration may fall along the Kansas population density spectrum (frontier-to-urban) or location of services as availability and access will likely differ by location in Kansas. For example, methadone treatment requires daily (or near daily) clinic visits but methadone clinics may not be accessible in regions of lower population density. Kansas counties are designated to different population density peer groups according to their population relative to their size in persons per square mile (ppsm): Frontier (less than 6.0 ppsm), Rural (6.0 - 19.9 ppsm), Densely-settled Rural (20.0 - 39.9 ppsm), Semi-Urban (40.0 - 149.9 ppsm), and Urban (150.0 ppsm or more). Another potential comparison could be comparing services or providers in different geographic locations, such as comparison between different urban areas offering methadone clinics and likelihood of accepting Medicaid. Non-urban regions will be investigated for their potential to serve as comparison groups to urban regions for select MAT measures.

Data Sources

The following data sources will be utilized for the Demonstration (see Table D-1, below). The majority of data will be provided by the KanCare 2.0 MCOs with additional member and administrative data from the State of Kansas. Specific datasets and elements for evaluating are discussed with each metric within Section B, above, and in the demonstration goal sections to follow.

Primary data collection is expected for the qualitative elements of the demonstration evaluation, with particular interest in understanding referrals for MAT from residential treatment facilities. Member survey questions related to SUD have historically been fielded by MCOs. Those surveys will be reviewed for validity and reliability and questions will be reviewed for precision to the qualitative objective with potential for modification (objectives to be determined). Key informant interviews and focus group sessions may also be a source of primary data collection, though the topics, objectives, and participants/settings have not yet been determined.

Table D-1. Data Sources for Evaluation of the SUD Demonstration						
Data Source	Owner/Steward	Brief Description				
Healthcare Effectiveness Data	KanCare 2.0 MCOs	Member-level detail tables for HEDIS measures				
and Information Set (HEDIS)		submitted by the MCOs.				
Managed care administrative	KanCare 2.0 MCOs	Administrative overhead, contractual, and other costs				
data		unique to the SUD Demonstration.				
Managed care case	KanCare 2.0 MCOs	Member-level data maintained by MCOs within their				
management data		specific case management data systems.				
Medicaid Management	KanCare 2.0 MCOs	Encounter/claims data submitted to the State by MCOs				
Information System (MMIS)		used to support HEDIS® and HEDIS®-like performance,				
encounter data		Medication-Assisted Treatment, service utilization, and				
		cost metrics for all enrollees.				
Member survey data	KanCare 2.0 MCOs	Member responses to questions within MCO-fielded				
		SUD surveys. Survey objectives and questions to be				
		determined.				
Medicaid eligibility and	State of Kansas	Eligibility and enrollment detail for KanCare members				
enrollment files ("834 files")		used to determine enrollee aid category and stratify				
		data into subgroups.				
Mortality data	State of Kansas	Public health birth, death and other vital records used to				
		track overdose deaths attributed to Kansas residents.				
State administrative data	State of Kansas	Administrative overhead, contractual, and other costs				
		unique to the SUD Demonstration.				
Key informant / focus group	TBD	Feedback resulting from key informant interviews				
responses		and/or focus group sessions. Qualitative topics,				
		objectives, and participants/settings to be determined.				

Analytic Methods

Standard data analysis methods will be used to examine each evaluation question and will be applied to the measures discussed in Section B, above. Where possible, the entire eligible population for the intervention and comparison groups will be included in the evaluation of Demonstration goals, and any pre- and post-intervention changes will be examined. If samples are needed, then power calculations will be completed to ensure validity of the findings.

Source data will be cleaned as appropriate with steps to include reviewing data for missing values, inconsistent patterns, and identification of outliers to ensure quality and appropriateness of data for

analyses required by the evaluation design. For statistical procedures, a final dataset with all required variables will be created by merging data from various sources.

Descriptive statistics will be used to describe demographic characteristics of the study population, intervention groups, comparison groups, and any subgroups. Stratified analysis will be performed to evaluate the impact of the Demonstration on subpopulations if evidence suggests significant differences may exist. Analysis may include chi square testing for independence, logistic regression, and Breslow-Day testing for homogeneity of odds ratios. Trend analysis will be conducted using statistical tests such as a Mantel-Haenszel chi-square test with p<.05 indicating statistical significance.

Interrupted Time Series (ITS) Analysis

The ITS analysis will be conducted using aggregate data collected for equally-spaced intervals before and after the intervention. A time series of selected outcomes of interest will be used to establish underlying trends and examined to see if these trends are "interrupted" by the intervention at known points in time (longitudinal effects of intervention), through segmented regression modeling. Segmented regression modeling refers to a model with different intercept and slope coefficients for the pre- and post-intervention time periods. ¹² This analysis will measure immediate (level) changes in the rate of the performance measures, as well as changes in the trend (slope) from pre-intervention to post-intervention associated with time. The general form of the ITS model will be used for segmented regression. ^{5,12} CMS suggestion to consider controls adjustments for confounding variables such as age, gender, race, dual Medicare-Medicaid enrollment, and an error term will be considered for the final model. The methodological issues related to the analytical method such as autocorrelation will be assessed by examining the plot of residuals and the partial autocorrelation function.

One Group Pretest-Posttest (OGPP) Analysis

The OGPP analysis will include statistical tests such as Fisher's Exact and Pearson chi-square tests with p<.05 to compare percentages or rates for the baseline and subsequent years. Net improvement will be examined by comparing percentages or rates for the baseline year and final year of the demonstration (as per availability of data). The general form of the intent to treat model will be used for regression. Similar to discussed for ITS, the final model will follow CMS' suggestion where appropriate.

Qualitative Analyses

Qualitative analyses will be performed against the objectives of each qualitative study. For surveys and other qualitative approaches needing a representative sample of the population, a sampling strategy will be devised to include sampling method (random sampling, stratified sampling, convenience sampling, etc.), sample frame, sample size, desired response rate, and quality control and bias reduction elements. For key informant interviews or focus groups a participation strategy will be devised to include participant selection (purposive sample, quota sample, etc.), recruitment, discussion protocols, and communications procedures. Data will be analyzed through theming and descriptive statistics, where appropriate. Research and professional ethics (informed consent, risk minimization, confidentiality, etc.) will be adhered to for all qualitative research.

Evaluation Design Limitations

The Demonstration evaluation has a strong reliance upon quasi-experimental ITS and non-experimental OGPP designs. Therefore, the resultant pre- and post-test evaluation design or comparisons to baselines may not imply causality due to a specific intervention. Further, the reliance upon non-experimental methods for KanCare 2.0 Hypothesis 4 will inhibit interpretations and conclusions from investigation in changes to Kansas' IMDs. Lastly, the Kansas Medicaid managed care model hinders the ability to investigate costs with the same precision that would be possible in fee-for-service models due to capitation arrangements. Every attempt to ensure quality data and analysis will be made for observed

limitations to evaluation design.

Study Population Limitations

As noted previously, the lack of true comparison groups due to state-wide implementation is a major limitation in evaluating the SUD Demonstration. Potential internal and external comparison groups are also limited in their ability to generalize to the study population. The design team ultimately decided against utilizing comparison states due to factors such as T-MSIS Analytic File data lag and challenges in selecting comparison states that would have outcomes identical to Kansas pre-Demonstration state not influenced by state or national trends (e.g., SUPPORT Act and other opioid disaster response, Medicaid waivers or expansions, etc.). Similarly, difference-in-differences analysis was considered for the SUD evaluation but core assumptions were unable to be made due to either lack of true comparison populations ('group invariance'), limited phasing of the statewide demonstration to establish cohorts ('time invariance'), or dynamic changes in comparison population service needs and access ('strict exogeneity').¹³

When available, subgrouping of members within a strategy's target population will be performed. Therefore, there is a possibility of encountering methodological issues that will require application of appropriate techniques. Methodological issues may include: selection bias (e.g., differences between those who may opt-in versus those who may not); spillover effects; multiple treatment threats due to other interventions; effect of confounding variables; inadequate statistical power: and other issues inherent within experimental comparisons and inferences. Appropriate techniques will be applied to address these issues as much as possible.

Over the five-year period, eligibility for receiving Medicaid services may change for some members and they may not be part of intervention or comparison groups. Additionally, the SUD diagnosis status of members may change over time, and certain members may receive SBIRT or assessments even without diagnosis. These issues will be monitored and addressed accordingly by applying appropriate techniques (intent-to-treat analysis; exclusion from analysis, etc.).

Data Source Limitations

The use of administrative claims and encounters data sources for performance measures can be a limitation when used to determine changes in access to services, quality of care, and health outcomes. However, many of the performance measures are validated and stewarded by nationally recognized bodies such as NCQA and widely used for these purposes. While administrative data may identify key cases and statistical trends in performance, these are usually limited in providing detailed health and health behavior information, thus making it difficult to obtain information on possible covariates influencing performance. The use of administrative accounting data for evaluation of costs may also present a challenge in reconciling costs unique to the demonstration across different accounting platforms and practices.

Data lag also causes a challenge in measuring and reporting change in a timely manner. This can affect the availability of data for conducting the evaluation for the entire five-year period of the demonstration. As the evaluation is based on a five-year period, the definitions and specifications of the evaluation measures, policies for data collection, and infrastructure of the data sources may change during the evaluation period following administrative rule or other policy changes, thus leading to unavailability of appropriate data for the analysis of multiple pre- and post- intervention evaluation points needed for comparative interrupted time series and one-group pretest-posttest designs. Additional challenges specific to cost data are lags related to both the resolution and reconciliation of claims but also in availability of administrative data due to fiscal timeframes and policies.

From a qualitative perspective, limitations may exist in the collection and coding of open-ended questions and comments. This includes limitations to the accuracy and precision of data obtained through primary data collection as well as the extent to which interpretations and conclusions may be made. As the SUD surveys are administered independently by each MCO, analysis across the KanCare 2.0 program may not be feasible if survey designs or fielding differs significantly between one or more of the MCOs.

This area intentionally left blank

2. Independent Evaluator

KDHE has arranged to contract with the Kansas External Quality Review Organization (EQRO), Kansas Foundation for Medical Care (KFMC), to conduct the evaluation of SUD Demonstration at the level of detail needed to research the approved hypotheses. They have agreed to conduct the demonstration evaluation in an independent manner in accord with the CMS-approved, draft Evaluation Design. KFMC has over 45 years of demonstrated success in carrying out both Federal and State healthcare quality related contracts. They have provided healthcare quality improvement, program evaluation, review and other related services including the following:

- Kansas Medicaid Managed Care EQRO since 1995 (24 years).
- CMS quality improvement organization (QIO) or QIO-Like entity since 1982 (37 years).
- Utilization Review/Independent Review Organization for the Kansas Insurance Department since 2000 (19 years) and for five other states.

KFMC is accredited as an Independent Review Organization (IRO) through URAC (formerly known as the Utilization Review Accreditation Commission). The URAC Accreditation process is a rigorous, independent evaluation, ensuring that organizations performing IRO services are free from conflicts of interest and have established qualifications for reviewers. Furthermore, through their sub-contract with the Great Plains Quality Innovation Network (a prime CMS contractor), KFMC submits an annual Organizational Conflict of Interest (OCI) certificate to CMS. KFMC considers ethics and compliance an integral part of all their business decisions and the services they provide. The KFMC Corporate Compliance Program supports the commitment of KFMC to conduct its business with integrity and to comply with all applicable Federal and State regulations, including those related to organizational and personal conflicts of interest. The KFMC compliance program ensures potential, apparent and actual organizational and personal conflicts of interest (PCI) will be identified, resolved, avoided, neutralized, and/or mitigated.

Prior to entering into any contract, KFMC evaluates whether the identified entity or the work presents an actual, potential, or apparent OCI with existing KFMC contracts. KFMC will not enter into contracts that are an OCI. If it is undetermined whether the new work could be a conflict of interest with their EQRO and independent evaluation responsibilities, KFMC will discuss the opportunity with KDHE to determine whether a conflict would exist. In some cases, an approved mitigation strategy may be appropriate.

All Board members, managers, employees, consultants and subcontractors receive education regarding conflicts of interest and complete a CMS-developed PCI Disclosure Form. Disclosures include the following:

- Relationships with Insurance Organizations or Subcontractor of Insurance Organizations
- Relationships with Providers or Suppliers Furnishing Health Services Under Medicare
- Financial Interests in Health Care Related Entities
- Investments in Medical Companies, Healthcare or Medical Sector Funds
- Governing Body Positions

3. EQRO Evaluation Budget

Job Description	Description of Services	FTE	Total Cost
Researchers: • Epidemiologist Consultant (MBBS, PhD, MPH) • Senior Health Data Analyst (PhD, MA)	 Work with State and MCOs defining and developing measures. Work with State and MCOs on data collection tools, databases, and reports. Obtain data; review for missing values, inconsistent patterns, and outliers to ensure quality and appropriateness of data. Create final dataset for each measure merging data from various sources. Examine homogeneity of the demographic characteristics of the members in intervention and comparison groups for applicable study. Conduct analysis according to the design, including trend, comparison, and regression analysis as appropriate. Interpret analysis at least annually and create interim and summative reports. 	.49	\$316,100
Analyst and Programmers: • Quality Review Analyst (RN) • Health Quality Data Analyst (MPH) • Programmer	 Assists Researchers with steps noted above. Assist with case record review as needed, ensuring inter-rater-reliability. 	.15	\$94,000
Contract and Project Managers: • EQRO Director (RN, BSN, MSW, CCEP) • Project Manager (MA)	 Work with State and MCOs defining and developing measures. Work with State and MCOs on data collection tools, databases, and reports. Oversee evaluation operations and timelines to ensure deliverables are met. Provider routine monthly or quarterly updates to KDHE regarding evaluation progress. Assist with interpretation of data findings. Assist with interim and summation report writing, Facilitate communications with the Researchers, State, and MCOs as needed. Assist with case record review as needed, ensuring inter-rater-reliability. 	.07	\$59,700
Project Specialist: • Administrative support • Data entry	 Provide administrative support for report development and submission. Assist with data abstraction or data entry as needed/appropriate. 	.07	\$30,200
Total Cost: Evaluation time-period; July 2019 through June 2025 (6 years); June 2025 is the due date of Draft Summative Evaluation Report, 18 months after the end of the demonstration date of December 2023.			\$500,000

4. Timeline and Major Milestones

Table D-3. Evaluation Budget for the KanCare 2.0 Section 1115 SUD Demonstration				
Deliverable/Activity	Due Date(s)			
Finalize technical specifications for non-required (state-developed) metrics.	To be determined (following CMS evaluation feedback)			
Discuss SUD Demonstration implementation and evaluation progress during existing quarterly EQRO/State/MCO meetings.	Quarterly (already in progress)			
Quarterly EQRO/State meetings for preparation of SUD Demonstration progress reports.	Two weeks prior to State deliverable requirements			
Draft Interim Evaluation Report in accordance with Attachment N (Preparing the Evaluation Report) of the STCs; will discuss evaluation progress and findings to date.	December 2022 (one year prior to the end of the demonstration)			
Final Interim Evaluation Report.	60 days after receipt of CMS comments			
Draft Summative Evaluation Report in accordance with Attachment N of the STCs.	June 2025 (18 months from the end of the demonstration)			
Final Summative Evaluation Report.	60 calendar days after receipt of CMS comments			

This area intentionally left blank

E. References

- 1. Kansas Department for Aging and Disability Services. *Section 1115 Substance Use Disorder (SUD) Demonstration: Implementation Plan.* KDADS: Topeka, KS. Submitted June 14, 2019; approved August 07, 2019.
- 2. Garner A. Approval letter for Kansas' Section 1115 Substance Use Disorder (SUD) Implementation Protocol. CMS: Baltimore, MD; 2019.
- Kansas Department of Health and Environment. KanCare 2.0 Section 1115 Demonstration Renewal Application: Revised Hypotheses. KDHE: Topeka, KS; 2018. Available online at https://www.kancare.ks.gov/docs/default-source/about-kancare/kancare-renewal-forums/kancare-renewal-application-revised-hypotheses-6-26-18.pdf?sfvrsn=ccb94d1b 2.
- Mayhew M. Approval letter for KanCare 2.0 Section 1115 Demonstration (Proj. No. 11-W-00283/7).
 CMS: Baltimore, MD; 2018. Available online at https://www.kancare.ks.gov/docs/default-source/policies-and-reports/section-1115-waiver-comments/ks-kancare-2-0-approval-letter-final-to-ks.pdf?sfvrsn=9ed84c1b 2.
- 5. Centers for Medicare & Medicaid Services. Substance Use Disorder (SUD) Section 1115

 Demonstration Evaluation Design Technical Assistance. CMS: Baltimore, MD; 2019.
- 6. Trieger M. CMS Review: Kansas "KanCare 2.0" Section 1115 Demonstration Evaluation Design (without SUD & DSRIP). CMS: Baltimore, MD; 2019.
- 7. Mathematica. Policy Research. 1115 Substance Use Disorder Demonstrations: Technical Specifications for Monitoring Metrics. Mathematica: Princeton, NJ; 2019.
- 8. Centers for Medicare & Medicaid Services. *Core Set of Adult Health Care Quality Measures for Medicaid (Adult Core Set): Technical Specifications and Resource Manual for Federal Fiscal Year 2019 Reporting*. CMS: Baltimore, MD; 2019.
- 9. National Committee for Quality Assurance. *HEDIS® 2020 Volume 2: Technical Specifications for Health Plans*. NCQA: Washington, DC; 2019.
- 10 Frankos-Rey, A. Trieger M. *CMS Review: Kansas KanCare Section 1115 Demonstration SUD Evaluation Design*. CMS: Baltimore, MD; 2020.
- 11 Kansas Department of Health and Environment. *Annual Summary of Vital Statistics, 2018*. KDHE: Topeka, KS; 2018. Available online at https://www.kdheks.gov/phi/as/2018/2018 Annual Summary.pdf.
- 12 Bernal, J. L., Cummins, S., & Gasparrini, A. (2017). *Interrupted time series regression for the evaluation of public health interventions: a tutorial*. International Journal of Epidemiology, 46(1), 348–355. https://doi.org/10.1093/ije/dyw098
- 13 Wing, C., Simon, K., & Bello-Gomez, R. A. (2018). Designing Difference in Difference Studies: Best Practices for Public Health Policy Research. Annual Review of Public Health, 39(453-69). https://doi.org/10.1146/annurev-publhealth-040617-013507.