

207 STATE HOUSE Springheld, Illinois 62706

JB PRITZKER
GOVERNOR

June 23, 2023

The Honorable Xavier Becerra Secretary, U.S. Department of Health and Human Services 200 Independence Ave, S.W. Washington, D.C. 20201

Dear Secretary Becerra,

On behalf of the people of Illinois, I am pleased to submit the enclosed application requesting a five-year extension and amendment to the Illinois' "Behavioral Health Transformation" Section 1115 Demonstration (Project No: 11-W-00316/5). With the submission of this extension and amendment application, we are requesting a temporary extension of the demonstration effective July 1, 2023, through December 31, 2023, while we work with the Centers for Medicare & Medicaid Services (CMS) on the approval of the requested 5-year extension.

The section 1115 demonstration request is an essential component of Illinois's strategic plan to build an equitable and sustainable healthcare system. This comprehensive initiative will leverage the existing transformation framework of the 1115 demonstration activities within the current program to include additional foundational innovations to address the health-related social needs of Illinoisans. As such, Illinois is proposing to rename the demonstration with this extension request to be titled the "Illinois Healthcare Transformation Section 1115 Demonstration."

Thank you for your consideration of this extension and amendment request. We look forward to our continued partnership as we work to advance our shared goals to advance health equity and improve health outcomes.

Sincerely,



JB Pritzker Governor



# ILLINOIS BEHAVIORAL HEALTH TRANSFORMATION 1115 DEMONSTRATION

WAIVER PROJECT NUMBER 11-W-00316/5

APPLICATION FOR EXTENSION
JUNE 23, 2023

# Contents

Sι	ımmary	4
l.	Introduction	5
II.	Historical Program Overview	5
III.	Demonstration Program Redesign; Goals and Objectives for Extension	9
IV.	Demonstration Eligibility and Benefits	16
V.	Demonstration Cost-Sharing and HRSN Delivery System	22
VI.	Pilot Initiatives and HRSN Framework for Demonstration Extension	23
VII.	Other Program Features to be Modified by Demonstration	37
VIII.	Quality Assurance	39
IX.	Interim Evaluation Report Summary – Initial Demonstration Period	43
X.	Evaluation Design Framework for the Demonstration Extension	44
XI.	Budget Neutrality over Current Demonstration Period (DY01 – DY05)	50
XII.	Budget Neutrality for the Demonstration Extension (DY06 – DY10)	54
XIII.	Waivers and Expenditure Authorities	55
XIV.	Public Notice and Public Comment Process	56
Atta	chment A: Budget Neutrality Worksheet	63
Atta	chment B: Draft Preliminary Interim Evaluation Report	67
Δtta	chment C: Public Notice Documents	133

#### **Summary**

The State of Illinois has articulated an ambitious vision of an equitable and sustainable healthcare delivery system and has launched several initiatives designed to bring such a system into existence. The Illinois Department of Healthcare and Family Services (HFS) now seeks to leverage Section 1115 Demonstration authority to secure additional Medicaid resources to sustain the groundbreaking work already underway and seed additional innovations.

HFS is requesting a five-year extension of the Behavioral Health Transformation Section 1115

Demonstration approved by the federal Centers for Medicare and Medicaid Services in 2018. Illinois' extension request seeks broad approval to incorporate pioneering initiatives driving healthcare transformation in Illinois, including HFS' Healthcare Transformation Collaborative Program. Accordingly, HFS proposes to rename the demonstration program extension the "Illinois Healthcare Transformation Section 1115 Demonstration."

This Section 1115 demonstration was originally approved on May 7, 2018, to pilot the provision of targeted services aimed at treating addictions to opioids and other substances that were not directly available to Illinois Medicaid beneficiaries. Through the implementation of 10 pilot programs, the state intended to test how the provision of additional opioid use disorder/substance use disorder (OUD/SUD) services informed its efforts to transform the behavioral health system in Illinois. These OUD/SUD pilots provided access to less costly community-based services that were anticipated to help beneficiaries improve their health and avoid more costly services provided through an institution. Illinois implemented the demonstration effective July 1, 2018, and the demonstration is currently set to end on June 30, 2023.

The proposed demonstration extension request outlines a revamped program design broadening the focus of the original demonstration to enhance Illinois' healthcare delivery system to address root causes of health disparities by focusing on social determinants of health (SDOH) to address structural inequities including housing insecurity, food insecurity, and violence in tangible ways that will improve health outcomes. If approved, the extension will bring focus and resources to a broad range of health-related social needs (HRSN) benefits through sustainable, community-driven solutions that incorporate non-traditional providers into the Medicaid enterprise and managed care service delivery system.

The following proposed benefits will be implemented through this Illinois Healthcare Transformation Section 1115 Demonstration:

- SUD Services in Institutions for Mental Diseases (IMD)
- SUD Case Management
- Housing Supports
- Employment Assistance
- Medical Respite
- Food and Nutrition Services
- Violence Prevention and Intervention
- Non-Medical Transportation
- Justice-Involved Community Reintegration: Transitioning from Incarceration
- Community Reintegration: Transitioning from Institutions

#### I. Introduction

The Illinois Department of Healthcare and Family Services (hereinafter "HFS", "Illinois", or "the state") is requesting a five-year extension of the **Behavioral Health Transformation Section 1115 Demonstration** approved by the Centers for Medicare & Medicaid Services (CMS). In accordance with CMS requirements for section 1115 demonstration proposals, Illinois is putting forth the following draft extension proposal for public input and comment through June 12, 2023.

As described therein, Illinois proposes to implement a revamped program design that broadens the focus of this section 1115 demonstration program to address several key social determinants of health (SDOH) by implementing health-related social needs (HRSN) benefits to reduce healthcare disparities in

#### **Definitions**

Social Determinants of Health: The conditions in the environments where people are born, live, learn, work, play, worship, and age that affect a wide range of health, functioning, and quality-of-life outcomes and risks.

Health-Related Social Needs: An individual's social needs, such as housing and food security, that may exacerbate poor health and quality-of-life outcomes when they are unmet.

Illinois' healthcare system. Accordingly, the proposed new name for this demonstration program extension is the "Illinois Healthcare Transformation Section 1115 Demonstration".

### II. Historical Program Overview

#### **Original Demonstration Approval**

Illinois originally received CMS approval May 7, 2018, to implement the Behavioral Health Transformation Section 1115 Demonstration to pilot the provision of targeted services aimed at treating dependence on opioids and other substances that were not directly available to Illinois Medicaid beneficiaries. Through the implementation of 10 pilot programs, the state intended to test and evaluate how the provision of additional opioid use disorder/substance use disorder (OUD/SUD) services informed its efforts to transform the behavioral health system in Illinois. These OUD/SUD pilots provided access to less costly community-based services that were anticipated to help beneficiaries improve their health and avoid more costly services provided through an institution. Illinois implemented the demonstration July 1, 2018, and the demonstration is set to end June 30, 2023.

#### **Program Implementation**

The 10 original pilots approved under the demonstration are described in Table 1.

**Table 1. Original 1115 Demonstration Pilots** 

No.	Pilot Name and Description				
1	Residential and Inpatient Treatment for Individuals with Substance Use Disorder (SUD) Pilot: This pilot authorized expenditures for otherwise covered services furnished to eligible individuals who were primarily receiving treatment and withdrawal management services for SUD and who were short-term residents in facilities that meet the definition of an institution for mental diseases (IMD).				
2	Clinically Managed Withdrawal Management Services Pilot: This pilot authorized withdrawal management services such as intake, observation, medication services, and discharge services. A physician or licensed practitioner of the healing arts must recommend the services for delivery in accordance with an individualized plan of care.				

No.	Pilot Name and Description					
	<b>SUD Case Management Pilot:</b> This pilot authorized SUD case management services to assist beneficiaries with accessing needed medical, social, educational, and other services. Case					
3	management services were individualized for beneficiaries in treatment, reflecting needs identified in					
	the assessment process and those developed within the treatment plan.					
	Peer Recovery Support Services Pilot: This pilot authorized peer recovery support services delivered					
4	by individuals in recovery from an SUD (peer recovery coach) who is certified to provide counseling					
"	support to help prevent relapse and promote recovery.					
	Crisis Intervention Services Pilot: This pilot authorized crisis intervention services support					
_	stabilization, rapid recovery, and discharge of an individual experiencing psychiatric crisis. The services					
5	included crisis assessment and stabilization, treatment planning, counseling services, and discharge					
	services.					
	Evidence-Based Home Visiting Services Pilot: This pilot authorized evidence-based home visiting					
6	services, including postpartum home visits and child home visits to postpartum mothers who gave					
0	birth to a baby born with withdrawal symptoms and Medicaid eligible children up to five years old who					
	were born with withdrawal symptoms.					
7	Assistance in Community Integration Services Pilot: This pilot authorized a set of home and					
'	community-based services (HCBS), including pre-tenancy supports and tenancy sustaining services.					
	Supported Employment Services Pilot: This pilot authorized supported employment services to be					
8	offered to eligible beneficiaries through a person-centered planning process when eligible services					
	were identified in the individuals' plan of care.					
	Intensive In-Home Services Pilot: This pilot authorized intensive in-home services consisting of the					
	following two services:					
	a. Intensive in-home clinical (IIH-C) services offered face-to-face, time-limited, focused					
_	intervention to support and stabilize children/youths in their home or home-like setting. IIH-C					
9	is a strengths-based, individualized, and therapeutic service driven by a clinical intervention					
	plan focused on symptom reduction.					
	b. Intensive in-home support (IIH-S) services offered time-limited, focused intervention targeted					
	to support and stabilize children/youths in their home or home-like setting. IIH-S is an adjunct					
	service that can be provided only in conjunction with IIH-C services.					
	<b>Respite Services Pilot</b> : This pilot authorized time-limited respite care to families experiencing stressful situations, including avoiding a crisis or escalation within the home. Services were delivered in or					
	outside of the home as long as they took place in community-based settings. The services were					
10	provided on a scheduled basis and had to be planned as part of a child's individualized care plan.					
	These services also had to be culturally competent and aligned with the family's beliefs and					
	preferences.					
	preferences.					

The overall start-up and implementation of these demonstration pilots were delayed because of several circumstances and changes in Illinois' Medicaid behavioral health landscape. At the time of demonstration approval, HFS rebid most of the state's existing Medicaid managed care program contracts, consolidating multiple programs into a single streamlined program and expanded managed care statewide. This unprecedented procurement consolidated the Family Health Plans/ACA Adults (FHP/ACA), the Integrated Care Program (ICP) and the Managed Long-Term Services and Supports (MLTSS) program into a single contracting approach while reducing the number of contracted managed care organizations (MCOs) from 11 to six.

Implementation of the new contracts began in January 2018 for existing enrollees, with the full transition timeline for existing and new enrollees taking place by the end of 2018. Therefore, the state was still in the process of managing the transition to the new MCO contracts when the approval of the

Behavioral Health Transformation Section 1115 Demonstration was received in May 2018. This timing resulted in delays in the initial planning for implementation of the 10 section 1115 demonstration pilots.

The second key source of delay was the Illinois gubernatorial election in November 2018 and the subsequent change in administration. In 2019, the start-up and ongoing implementation of the demonstration was paused while program and policy decisions, along with staffing assignments related to the section 1115 demonstration were realigned in accordance with the administration.

On January 31, 2020, the Secretary of the US Department of Health and Human Services declared a public health emergency (PHE) for the United States. As a result, Illinois like the rest of the world, had to shift focus to address the needs of Illinois' healthcare community's response to COVID-19. The COVID-19 pandemic had an unprecedented impact on Medicaid in Illinois. First, many providers temporarily or permanently ceased operations during the pandemic. Workforce shortages contributed to the state's issues with addressing capacity throughout the state. The types of Medicaid services provided shifted from residential and inpatient treatment to increased outpatient and telehealth services. Fortunately, this impact was short-lived during the shutdown period; however, there were still lingering effects on Medicaid and efforts to implement the 10 Behavioral Health Transformation Section 1115 Demonstration pilots.

Illinois prioritized initial implementation of the four SUD pilots (i.e., pilots one through four as listed in Table 1). The goal of these SUD pilots was to facilitate the state's ability to maintain access to critical OUD and SUD services and continue delivery system improvements for these services to ensure more coordinated and comprehensive OUD/SUD treatment for Medicaid beneficiaries. The pilots enabled the provision of targeted OUD/SUD treatment services for Medicaid-eligible people in certain residential and inpatient treatment settings that otherwise would not qualify for federal funding. Through the combined implementation of these four pilots, Medicaid enrollees had access to the following services received:

- Treatment and withdrawal management services for SUD while receiving care at a short-term residential institution for mental diseases (IMD) to increase the likelihood of ongoing treatment and recovery
- Peer recovery supports counseling (or a peer recovery coach) to prevent relapse and promote recovery
- Case management services for individuals with an SUD who have requested diversion from the criminal justice system

Illinois identified six milestones for implementation as listed in Table 2. However, implementation was delayed because of the healthcare system changes in Illinois, along with the challenges resulting from the COVID-19 pandemic response. As such, the state has gathered limited, yet promising, information and found that some marked progress has been made toward achieving each of the six milestones. The milestone progress results are also summarized in Table 2.

**Table 2. Original 1115 Demonstration Milestones** 

SUD Pilot Milestones		Summary Progress and Outcomes	
1. Access to critical levels of care for OUD and		Illinois experienced significant increases in medication-	
other SUDs		assisted treatment (MAT) from baseline to midpoint (52.7%) and outpatient services (71.1%). The early intervention	
		program serves, on average, 73 beneficiaries per quarter.	

SUI	D Pilot Milestones	Summary Progress and Outcomes		
		Though decreases were seen intensive outpatient and partial hospitalization services (–7.2%), residential and inpatient services (–3.5%), and withdrawal management (–18%), HFS believes the declines are attributable to the substantial increases in MAT and outpatient treatment. In Illinois, telehealth was used more frequently than before the pandemic, which may also account for some of the decreases in service use for hospitalizations and withdrawal management. This finding is consistent with stakeholder interviews conducted in other states showing that residential services experienced significant financial strain and workforce turnover during the pandemic (Pagano et al., 2021).		
2.	Use of evidence-based SUD-specific patient placement criteria	The average length of stay in IMDs remained consistent at less than 30 days. However, the number of Medicaid beneficiaries treated in an IMD for SUD decreased. Though the goal was to maintain consistency, COVID-19 likely affected this metric. As shown in Milestone 1, the number of inpatient services declined during the pandemic with a corresponding increase in outpatient treatment. Therefore, this milestone was affected by the pandemic, and use of evidence-based placement criteria will continue to increase over time.		
3.	Use of nationally recognized, evidence-based, SUD program standards to set residential treatment provider qualifications and establish a provider review process that requires residential treatment providers to offer MAT onsite or facilitate access to MAT offsite	Providers were required to provide information about MAT and potential facilities that offer this service. However, because of Illinois' health system changes, this requirement was revised to require all providers to provide MAT directly. There was no further information to report.		
4.	Sufficient provider capacity at each level of care, including MAT for OUD	SUD provider availability was expected to remain consistent, but 34% more were available at midpoint than baseline. SUD providers who offered MAT services also increased by 33.57%. The State of Illinois has made significant progress in improving the availability of MAT, as buprenorphine is now available in every county, but also has made several recommendations to further enhance MAT availability and sufficient provider capacity moving forward.		
5.	Implementation of comprehensive treatment and prevention strategies to address OUD and an SUD Health IT Plan	The state collaborated with providers on policies to ensure access to Naloxone and adequate training for staff.  However, despite these efforts and the successful decreases seen in use of opioids and emergency department visits, the overdose death rate still increased by 25%. It is worth noting that this increase is consistent with national trends; however, Illinois' overdose rate of 0.91 per 100,000 population is low relative to the national figure of 27.9 per 100,000, so the percentage change represents a small increase in the actual number of overdoses (Centers for Disease Control and Prevention, 2021). Thus, Illinois' efforts		

SUD Pilot Milestones		Summary Progress and Outcomes	
		may have offset an even greater increase in opioid-related mortality.	
6.	Improved care coordination and transitions between levels of care	Readmissions for beneficiaries with SUD remained consistent along with treatment engagement and follow-up visits. Two metrics not achieved were initiation of treatment for alcohol use disorder and OUD; however, the total number of initiated treatments remained consistent.	

#### **Next Phase of Program Implementation**

#### **Demonstration Mission and Vision**

Mission: To advance equity and drive sustainable transformation Vision: An equitable and sustainable healthcare delivery system

Illinois is seeking to expand the Behavioral Health
Transformation Section 1115 Demonstration to transform the
state's Medicaid program and incentivize a holistic system of
healthcare that strengthens and coordinates physical health,
behavioral health, and social services in communities where
people experience the most significant health disparities. With

this demonstration extension request, the state will expand its proposed set of initiatives, building on the foundation of the original demonstration program to address several causes of disparities identified throughout the state's healthcare system. Hence, Illinois is requesting to rename this section 1115 demonstration program from Illinois Behavioral Health Transformation Section 1115 Demonstration to the Illinois Healthcare Transformation Section 1115 Demonstration to better align with the state's overall goal and current efforts to create an equitable and sustainable healthcare system for Illinoisans.

#### **Demonstration Components Not Continuing from Initial Approval Period**

Due to the decision to use Medicaid state plan authority when available and the evolved focus of this demonstration on a more holistic person-centered approach, the state is not requesting to continue section 1115 authority for six of the 10 pilots originally approved under the demonstration. Those pilots are:

- Clinically Managed Withdrawal Services: Despite low utilization experience under the
  demonstration, HFS will continue to collaborate with providers, MCOs, and other stakeholders
  to increase accountability around withdrawal monitoring and to identify innovative, evidencebased services to best meet the needs of Medicaid enrollees, but through avenues outside of
  section 1115 authority.
- 2. Peer Recovery Support Services: HFS plans to include these services in an upcoming state plan amendment.
- 3. Crisis Intervention Services: HFS plans to include these services in an upcoming state plan amendment.
- 4. Evidence-Based Home Visiting Services: HFS plans to include these services in an upcoming state plan amendment.
- 5. Intensive In-Home Services: These services have been incorporated into a state plan amendment through 1915(i) authority.
- 6. Respite Services: These services have been incorporated into a state plan amendment through 1915(i) authority.

## III. Demonstration Program Redesign; Goals and Objectives for Extension

#### **State Investments in Healthcare Transformation**

#### **Definitions**

Healthcare Transformation: A person-centered, integrated, equitable, and thorough or dramatic change in the delivery of healthcare at a community level. Health equity: Everyone has a fair and just opportunity to attain their optimal health regardless of race, ethnicity, disability, gender identity, sexual orientation, socioeconomic status, geography, or any other social barrier/factor.

The Pritzker Administration has put forth a bold, significant Healthcare Transformation plan to achieve an equity-driven healthcare system that invests in underserved communities, increases access to community-based health services, and creates innovative collaborations aimed at bridging gaps in the delivery of care. Illinois' Medicaid population, like people in many other state healthcare systems across the nation, faces many challenges related to SDOH, such as limited access to nutritious food, affordable and accessible housing, convenient and affordable transportation, safe neighborhoods, and opportunities for meaningful employment. In response, Illinois has made several investments in its healthcare system. Examples include:

- Dispersed \$140 million in Coronavirus Aid, Relief, and Economic Security (CARES) payments, \$58.8 million of which was directed specifically to Medicaid providers in disproportionately affected areas.
- Provided an unprecedented response during first months of the COVID-19 pandemic to ensure
  access through eligibility maintenance and new access points, such as telehealth. MCO partners
  have distributed food and worked on multiple SDOH projects and done rate add-ons for
  behavioral health, with \$75 million in stability payments to hospitals.
- Issued \$250 million in new funding through the state fiscal year (FY) 2021 hospital assessment, with \$85 million directed toward safety net hospitals.
- Issued significant funding for enhanced rates, including \$150 million toward physician rate
  increases; minimum wage increases in several areas for frontline workers, primarily for those
  who provide long-term services and supports; and increases for behavioral health (mental
  health and SUD) services.
- Updated the Managed Care Resolution Portal to ensure fair resolution of disputes involving MCOs and providers using a secure electronic platform.
- Implemented a Five Pillar Quality Strategy to invest in priorities such as equity and behavioral health.
- Invested \$66.2 million in minority- and women-owned businesses through MCOs, representing a 37 percent increase in expenditures with diverse businesses over state FY 2019.

To further drive Illinois' healthcare transformation toward a fully sustainable, person-centered, equitable healthcare system, in the spring of 2021, Illinois enacted the Health Care and Human Service Reform Act to aggressively pursue an equitable system of health and human services delivery and dismantle systemic racism throughout the state. The law was one of four comprehensive public policy pillars that the Illinois Legislative Black Caucus championed to address systemic racism, criminal justice, economic opportunity, education, and healthcare. With the passage of this legislation, Illinois created the Healthcare Transformation Collaboratives (HTC) Program to reorient the state's healthcare system around people and communities. As described in more detail below, the HTCs create partnerships and bring entities together to find innovative ways to bridge gaps in the healthcare delivery system and increase access to quality healthcare services in underserved communities across Illinois. The HTC Program encourages healthcare providers to work together and leverage their shared resources to create stronger and more innovative strategies for improving access, quality, and equity in the healthcare landscape.

As of State FY 2021, HFS is making available \$150 million annually to fund the HTC Program. Following are examples of the type of projects implemented under the HTC Program to address HRSN:

- With a focus on coordinating access to care and providing HRSNs, one program seeks to improve
  the health and well-being of individuals reentering the community after incarceration. This
  project uses a whole-health approach and emphasizes cross-system collaboration, with the goal
  of helping individuals achieve sustained recovery, upward economic mobility, and improved
  health outcomes.
- Prioritizing residents with serious mental illness (SMI), SUD, depression, adverse childhood experiences, hypertension, and diabetes, another program strives to increase access to culturally and linguistically responsive healthcare while supporting the socioeconomic needs of individuals and families. Some key features of this program will focus on improving communication and information sharing among providers, connecting individuals to HRSNs to alleviate barriers to care and treatment adherence, and building care teams that span the continuum of care by adding new members, such as community health workers (CHWs). The program aims to improve self-management, reduce avoidable use of costly services, increase appropriate use of preventive and primary care services, and reduce health inequities.
- With an emphasis on increasing access to needed healthcare services and enhancing community partnerships to address SDOH, a program is creating new locations for the delivery of healthcare and supportive services. This program, for example, addresses the lack of access in predominantly Black communities by establishing a behavioral health unit and urgent care facility, creating a diversion program, and providing supportive and transitional housing. Additional activities will include deployment of CHWs and establishing a workforce development and job training center. The program will track several outcome measures including infant mortality, uncontrolled diabetes, and hypertension rates, as well as performance measures such as cancer screening rates, seven-day follow-up rates for individuals with mental illness and SUD who have been discharged from the hospital, emergency department (ED) usage, ED visits for individuals with asthma, and prenatal care initiation in the first trimester.
- One program is implementing an evidence-based integrated care model that will leverage meaningful data sharing and interconnectivity between partners that will support care management, care coordination, discharge planning, referrals, and community placement. This program's target population includes individuals in rural counties with behavioral health, SUD, and physical health needs. Investments in wellness and prevention coaches, CHWs, and community engagement specialists will be key components of this model. As a result of implementing this model, the program anticipates increased access and follow-up rates for individuals in need of mental health services, increased access and referrals to primary care, fewer preventable and avoidable hospitalizations, improved opportunities to connect with SUD treatment for at-risk populations, and better access to preventive and wellness services.
- Through community engagement, employment of digital clinical care, and sophisticated technology and infrastructure, one program seeks to reduce healthcare disparities and improve health outcomes through person-centered design. Priority populations are adults with behavioral health needs, women with maternity and well-baby care needs, and individuals with chronic conditions such as hypertension and diabetes. Program goals include increased follow-up rates for individuals hospitalized for mental illness or SUD, use of SDOH assessments, access to timely prenatal care, postpartum depression screening, well-baby visits in the first two weeks of life, hypertension control, and improved hemoglobin A1C scores for people with diabetes.

Early successes from community-driven collaborations like these demonstrate that equity-focused solutions are key to a sustainable, reimagined healthcare system in Illinois that truly meets the unique needs of individuals. This demonstration extension is intended to achieve this aim with a broad focus on new investments to decrease disparities across all levels of healthcare and foster sustainable and equitable access and quality care for individuals over time.

#### **Background and Need - Identified Gaps in Illinois Medicaid**

The Illinois Department of Healthcare and Family Services evaluated a broad range of research on health status and conditions throughout the state that quantify significant health disparities across racial, geographic, gender, socioeconomic, and other SDOH factors in the areas of housing, food, community violence, economic, and workforce underdevelopment. Key findings are summarized in Table 3 and informed the demonstration's expanded focus.

**Table 3. Identified Priority Populations** 

Priority Population	Findings
Individuals and Families who are Homeless or Housing Insecure	Lack of affordable housing and poor housing conditions are associated with a variety of preventable health conditions and may restrict access to healthcare providers. The 2019 Alliance for Health Equity (AHE) Community Health Needs Assessment for Chicago and Suburban Cook County classified households spending more than 35% of their monthly gross income on housing as cost burdened. The report identified several regions of Cook County where 40% of households are cost-burdened. <sup>1</sup>
	A 2021 study conducted in the Chicago region showed use of data linkages between homeless systems and health systems to gain an understanding of the unique needs across homeless populations. The study also determined housing's impact on health system use and compared populations in stable housing with people identified as homeless on presentation for care at health systems. Among many significant findings about caring for different homeless populations, the study found that homeless patients experienced a higher burden of chronic conditions for nine of 10 conditions than individuals in stable housing. Further, people experiencing homelessness are less likely to receive treatment for behavioral conditions than individuals who are stably housed. In addition, three out of four homeless individuals had an ED visit, with 24% having multiple visits to the ED. <sup>2</sup>
Justice-Involved Individuals	According to the Illinois Department of Corrections prison population data set, <sup>3</sup> 29,507 individuals in were confined to Illinois prisons in December 2022, and Black people are incarcerated at disproportionately high rates (nearly 54% of the prison population). Illinois' recidivism rate is nearly 40%.

<sup>&</sup>lt;sup>1</sup> Alliance for Health Equity. Community Health Needs Assessment: For Chicago and Suburban Cook County, 2019. https://allhealthequity.org/wp-content/uploads/2019/06/FINAL 2019 CHNA-Report Alliance-for-Health-Equity.pdf.

<sup>&</sup>lt;sup>2</sup> Trick WE, Rachman F, Hinami K, et al. Variability in Comorbidities and Health Services Use Across Homeless Typologies: Multicenter Data Linkage Between Healthcare and Homeless Systems. *BMC Public Health*. 2021;21(1):917. https://doi.org/10.1186/s12889-021-10958-8.

<sup>&</sup>lt;sup>3</sup> See <a href="https://idoc.illinois.gov/reportsandstatistics/prison-population-data-sets.html">https://idoc.illinois.gov/reportsandstatistics/prison-population-data-sets.html</a>.

<b>Priority Population</b>	Findings
	Incarceration is a stressor according to stress process theory and can lead to poor
	physical or mental health and difficulty finding employment. A study published in
	2020 found that better mental health, both in prison and post-release, is related to
	a decrease in the likelihood of recidivating. <sup>4</sup>
Pregnant Individuals	In 2021, the Illinois Department of Public Health (IDPH) reported that Illinois' severe
	maternal morbidity rate for 2016-2017 was 75.4 per 10,000 deliveries. Black
	women had the highest rate of severe maternal morbidity (at a rate of 132.4 per
	10,000 deliveries; more than two times higher than the rate for White women), and
	women older than the age of 40 had the highest rate of severe maternal morbidity
	at a rate of 144.4 per 10,000 deliveries. Pregnancy-associated mortality ratios are
	higher among Black women (142 per 100,000 live births) and women with Medicaid
	coverage (77 per 100,000 live births), compared with the state's overall ratio in
Daniela volta ana	2016–2017 of 58 per 100,000 live births. <sup>5</sup>
People who are Unemployed	The 2019 AHE Community Health Needs Assessment for Chicago and Suburban Cook County indicated unemployment rates for adults older than 16 years of age at
Onemployed	8% in Illinois but 10% in Cook County, significantly higher than the national average
	of 7% reported that year. Cook County has experienced a persistent, long-term lack
	of market investment, leading to declining property values, employment, and
	population. This disinvestment in Chicago and suburban Cook County created a lack
	of access to economic opportunity and generated a perpetual gap in job
	opportunities for residents. Unemployed or underemployed people were more
	likely to report depression, alcohol abuse, and poor physical health. Though
	unemployment rates have improved somewhat in Illinois and Cook County
	(February 2023 data reports rates at 4.5% and 4.2% respectively), these rates are
	still above the reported US rate of 3.9%.6
People with Food	Access to healthy food is an important factor in achieving good health and
Insecurities	preventing chronic disease. Food insecurity and lack of access to nutritious food is
	associated with diabetes, obesity, heart disease, mental health disorders, and other
	chronic conditions. <sup>7</sup>
	The USDA Food Access Research Atlas map highlights low-income and low food
	access areas in Illinois.8 This map shows a number of low-income census tracts in
	Illinois that are one mile (urban) or 10 miles (rural) from the nearest supermarket.
	People without access to a vehicle are further affected.
	According to Feeding America, 1 in 12 people, and 1 in 9 children in Illinois are
	facing hunger. <sup>9</sup>

<sup>-</sup>

<sup>&</sup>lt;sup>4</sup> Wallace D, Wang X. Does In-prison Physical and Mental Health Impact Recidivism? SSM - population health, 11, 100569. <a href="https://doi.org/10.1016/j.ssmph.2020.100569">https://doi.org/10.1016/j.ssmph.2020.100569</a>.

<sup>&</sup>lt;sup>5</sup> Illinois Department of Public Health. Illinois Maternal Morbidity and Mortality Report, 2016-2017. Accessed: https://dph.illinois.gov/content/dam/soi/en/web/idph/files/maternalmorbiditymortalityreport0421.pdf.

<sup>&</sup>lt;sup>6</sup> See: <a href="https://ides.illinois.gov/resources/labor-market-information/laus/current-monthly-unemployment-rates.html">https://ides.illinois.gov/resources/labor-market-information/laus/current-monthly-unemployment-rates.html</a>.

<sup>&</sup>lt;sup>7</sup> See <a href="https://www.nimhd.nih.gov/resources/understanding-health-disparities/food-accessibility-insecurity-and-health-outcomes.html">https://www.nimhd.nih.gov/resources/understanding-health-disparities/food-accessibility-insecurity-and-health-outcomes.html</a>.

<sup>&</sup>lt;sup>8</sup> USDA Economic Research Service. US Department of Agriculture. Food Access Research Atlas, 2019. Accessed: <a href="https://www.ers.usda.gov/data-products/food-access-research-atlas/go-to-the-atlas/">https://www.ers.usda.gov/data-products/food-access-research-atlas/go-to-the-atlas/</a>.

<sup>&</sup>lt;sup>9</sup> See <a href="https://www.feedingamerica.org/hunger-in-america/illinois">https://www.feedingamerica.org/hunger-in-america/illinois</a>.

<b>Priority Population</b>	Findings			
Individuals and Families Exposed to or At-Risk of Violence	The prevalence of violence has negatively affected the economic vitality of many communities and contributed to an increased need for mental health services. According to IDPH's 2016 Division of Vital Records for 2012–2016, the overall homicide mortality rate for Chicago was 26.6 per 100,000. The homicide rate among Chicago's Black populations was 65.6 per 100,000, with the highest concentration in areas of the city with the highest social vulnerability index. Responding to these high violence rates, Community Health Needs Assessments (CHNAs) identified a focus on violence prevention as one of the highest health priorities.			
	The Chicago Police Department reports that homicides did decline in 2022 (695) from 804 in 2021 and 776 in 2020 but are still higher than 2019 and 2018 numbers (500 and 579 respectively). <sup>10</sup> Many forms of violence (many forms) affect the brain, neuroendocrine system, and immune response and can cause depression, anxiety, posttraumatic stress disorder, suicide, increased risk of cardiovascular disease, and premature death. <sup>11</sup>			
People with Behavioral Health Needs	The lack of affordable housing options, high violence rates, and other social, economic, and environmental factors in certain communities further exacerbates the impact of healthcare provider shortages that exist within those same communities, particularly the shortage of mental health providers. When comparing areas designated as mental health shortage areas in Cook County with regions that have higher concentrations of opioid deaths, behavioral health hospitalizations, and adults experiencing serious psychological distress in the past month, the correlation becomes clear.			

#### **Demonstration Redesign and Associated Goals and Objectives**

The redesigned Illinois Healthcare Transformation Section 1115 Demonstration will continue the implementation of certain pilot initiatives targeted at addressing behavioral health (including mental health and OUD/SUD) needs; and will expand to address structural inequities including housing insecurity, food insecurity, community violence, and economic and workforce underdevelopment to improve health outcomes. As the above research suggests, it is well documented that SDOH are major considerations in addressing avoidable complications from undetected and undertreated chronic diseases, which lead to poor health outcomes and higher medical costs. Section 1115 demonstration authority is the best pathway to achieve the goals of improving the health and safety of underserved people in Illinois because the standard payment and programmatic constraints of the Medicaid statute do not fully provide the levers necessary to address the comprehensive set of goals of the state for its

<sup>&</sup>lt;sup>10</sup> See https://home.chicagopolice.org/statistics-data/crime-statistics/.

<sup>&</sup>lt;sup>11</sup> Rivera F, Adhia A, Lyons V, et. al. The Effects of Violence on Health. Health Affairs, 2019. Accessed: <a href="https://www.healthaffairs.org/doi/10.1377/hlthaff.2019.00480#:~:text=Consequences%20include%20increased%20incidences%20of,as%20the%20form%20of%20violence.">https://www.healthaffairs.org/doi/10.1377/hlthaff.2019.00480#:~:text=Consequences%20include%20increased%20incidences%20of,as%20the%20form%20of%20violence.</a>

<sup>&</sup>lt;sup>12</sup> Health Resources and Services Administration. Map Tool. Mental Health Shortage Areas, Illinois. Available at: <a href="https://data.hrsa.gov/maps/map-tool/">https://data.hrsa.gov/maps/map-tool/</a>.

<sup>&</sup>lt;sup>13</sup> Healthy Chicago. Chicago Department of Health. October 2019. Healthy Chicago 2025 Data Compendium. Available at: <a href="https://www.chicago.gov/content/dam/city/depts/cdph/CDPH/Healthy\_Chicago\_2025\_Data-Compendium\_10222019.pdf">https://www.chicago.gov/content/dam/city/depts/cdph/CDPH/Healthy\_Chicago\_2025\_Data-Compendium\_10222019.pdf</a>.

healthcare system. Aligning to CMS's five health equity priority areas, the goals of the revamped demonstration are to:

- Identify and assess causes of disparities, including the identification and revision of policies and operations that perpetuate healthcare inequities in order to effectively close gaps and improve healthcare access, quality, and outcomes.
- 2. Implement effective technologies and solutions that expand data collection, reporting, and analysis in order to make data-informed and person-centered decisions that will lead to better access to equitable care and coverage.
- 3. Create and sustain capacity within healthcare organizations with a workforce skilled at meeting the unique needs of the communities of Illinois.
- 4. Offer culturally and linguistically responsive care, providing communities with improved health care, patient safety, and experiences.
- 5. Tailor programs to individuals and communities, resulting in improved access to care and services.

The Illinois Healthcare Transformation Section 1115 Demonstration will leverage section 1115 demonstration authority to provide HRSN benefits in Medicaid. The demonstration will build on Illinois' ongoing health equity efforts with proposed new initiatives and administrative infrastructure to obtain community-wide, multidisciplinary collaboration on focused transformation and innovative efforts to radically change health outcomes at the community-level. The demonstration extension will enhance Illinois' transformation efforts by enabling HFS to maximize the state's investments in SDOH-related activities through the availability of new Medicaid expenditure authority for HRSN services and infrastructure support; thereby enabling the state to standup more robust and sustainable SDOH initiatives to address the gaps identified in Illinois Medicaid. Further, these efforts support HFS' quality pillars for improvement: Maternal and Child Health, Adult Behavioral Health, Child Behavioral Health, Equity, and Community-Based Services and Supports.

Through the implementation of nine pilot initiatives (six new, three currently approved), this demonstration extension will provide or facilitate the provision of HRSN services prioritizing geographic areas with the highest rates of social vulnerability. The following diagram outlines the proposed design framework for the demonstration extension to provide enhanced benefits through an infrastructure that immediately reinvests directly back into the community to stimulate further investment into community-based health and health-related needs. Each of the key program components in Figure 1 are described in further detail in Section VI of this document.

Figure 1. Proposed 1115 Demonstration Framework for HRSN

DEMONSTRATION BENEFITS							
Justice-Involved Community Reintegration – Transitioning from Incarceration	Non-medical Transportation	Food an Nutritio Service	n	Employment Assistance	Medical Respite	Violence Prevention and Intervention Services	
SUD Services in IMDs	SUD Case Mai	nagement		Housing Support Services	Community Reintegration – Transitioning from Institutions		
HRSN DE	HRSN DELIVERY SUPPORT – Key Components to Support Healthcare Transformation						
Justice-Involved Reentry Pilot	Outreach and Engagement Pilot	Community Health Worker (CHW) Training Pilot		Healthcare Transformation Collaboratives	Equity and A	Hospital Health ccess Leadership rant Program	
Cook County DSH/Community Reinvestment Pool	Housing Suppo Services Pilot	rt v	vith S	ent for Individuals Substance Use der (SUD) Pilot		ployment Services Pilot	
Violence Prevention and Intervention Pilot			HRSN Hypothetical Infrastructure Cap		HRSN Hypothetical Expenditure Cap		

# IV. Demonstration Eligibility and Benefits

#### **Demonstration Eligibility and Impact**

All Medicaid state plan populations enrolled in full-scope Medicaid coverage will be eligible for this demonstration. Individuals eligible only for limited benefit Medicaid plans are not eligible for the demonstration. The proposed demonstration extension does not propose any changes to Medicaid eligibility. Standards for eligibility remain as set forth under the state plan. All individuals will continue to derive their eligibility through the Medicaid state plan and are subject to all applicable Medicaid laws and regulations in accordance with the Medicaid state plan. All Medicaid eligibility standards and methodologies for these eligibility groups remain applicable. This demonstration extension is, therefore, not expected to impact Medicaid program eligibility or enrollment trends. All full-scope Medicaid state plan populations with an identified need for a SUD or HRSN benefit, who meet the state's eligibility needs criteria as defined in Table 4, will receive 1115 services as described. HFS estimates this number to be approximately 400,000 Medicaid eligibles in each year of the proposed five-year demonstration extension period.

#### **Demonstration Benefits**

The proposed demonstration benefits will be additional services not yet covered under the state's Medicaid program or Children's Health Insurance Program (CHIP). Medicaid beneficiaries eligible under the Medicaid state plan or under a 1915(c) HCBS waiver will continue to receive services under those

authorities and will receive additional services to be authorized through this section 1115 demonstration extension in accordance with the eligibility criteria defined in Table 4.

**Table 4. Medicaid Eligible Populations by Proposed 1115 Benefit Category** 

1115	1115 Eligible Medicaid Eligibility Needs Criteria		Benefit Description
Benefit	Population(s)		
Support Support	Individuals enrolled in Medicaid managed care who meet the needs criteria	Are experiencing homelessness, at risk for homelessness or institutional placement, including individuals fleeing violence, assault, or other dangerous, unsafe, lifethreatening circumstances related to violence, and meet one of the following criteria:  • Have received care in EDs, hospitals, or crisis centers on multiple occasions (twice in six months or four times in 12 months)  • Have been determined to be high-risk or high cost based on service utilization or healthcare history  • Have complex physical health needs (persistent, disabling, or progressively life-threatening physical health conditions that require improvement or stabilization to prevent deteriorated functioning)  • Have a behavioral health need (defined as behaviors that affect mental and physical wellbeing; encompassing mental health and SUD) requiring improvement or stabilization to prevent deteriorated functioning  • Are experiencing a high-risk pregnancy or complications associated with pregnancy, or are infants (up to one year old) born of such pregnancies  • Is a young adult, ages 18–26 who has aged out of foster care	<ul> <li>Intensive case management/care coordination to support housing stability, including access to Supplemental Security Income (SSI)/ Social Security Disability Insurance (SSDI) benefits using models such as SOAR (SSI/SSDI Outreach, Access, and Recovery) to provide application assistance and support through determination</li> <li>Housing navigation, including location assistance</li> <li>Inspection fees for housing safety and quality</li> <li>Application fees and fees to secure needed identification</li> <li>Home accessibility and safety modifications, including medically necessary air conditioners, heaters, humidifiers, air filtration devices and ventilation improvements/repairs or mold/pest remediation, generators, refrigeration units, as well as accessibility ramps, handrails, and grab bars</li> <li>Security deposit and rent/temporary housing up to six months (including arrears)</li> <li>Utility deposits, activation fees, and back payments</li> <li>Other one-time transition and moving costs, including movers and essential home furnishings</li> <li>Intensive case management/care coordination to support housing stability, including tenant rights education and eviction prevention</li> </ul>

1115 Benefit	Eligible Medicaid Population(s)	Eligibility Needs Criteria	Benefit Description
		<ul> <li>Is an individual with intellectual or developmental disabilities (I/DD)</li> <li>Are transitioning from institutions or carceral settings</li> </ul>	<ul> <li>Early identification of at-risk behaviors</li> <li>Education and connection to resources</li> </ul>
Medical Respite	Individuals enrolled in Medicaid managed care who meet the needs criteria	Are experiencing homelessness or are at risk for homelessness and meet one of the following criteria:  • Are at risk of ED/hospitalization or institutional care  • In the ED or hospitalized • In institutional care	Recuperative care may be offered for up to six months and includes:  Specialized onsite case management  Connections to other health related services  Transition support  Limited support for activities of daily living and/or instrumental activities of daily living  Monitoring of the individual's ongoing medical or behavioral health condition(s) (e.g., monitoring of vital signs, assessments, wound care, medication monitoring)
Food and Nutrition Services	Individuals enrolled in Medicaid managed care who meet the needs criteria	Identified as being food insecure, and meet one of the following:  Have a chronic condition, such as diabetes or cancer  Have a behavioral health condition (defined as behaviors that affect mental and physical well-being; encompassing mental health and SUD)  Are pregnant or up to 60 days postpartum	<ul> <li>Up to 12 months of:         <ul> <li>Case management</li> <li>Nutrition education, coaching, and skill development</li> <li>Group nutrition classes</li></ul></li></ul>

1115	Eligible Medicaid	Eligibility Needs Criteria	Benefit Description
Employment Assistance	Adults ages 18 and older who are enrolled in Medicaid managed care and meet the needs criteria	Identified as needing employment assistance and who meet one of the following criteria:  • Have a physical, intellectual, or developmental disability  • Have a behavioral health condition (defined as behaviors that affect mental and physical wellbeing; encompassing mental health and SUD)  • Are very low income (e.g., recipients of Temporary Assistance for Needy Families)	to 12 months. Additional meal support is permitted when provided to the household of a child identified as high risk or pregnant individual.  • Meal and food support from food banks or other community-based food programs provided that such supports are not being received through any other program.  • Medically tailored groceries for up to 12 months  • Fruit and vegetable prescriptions for up to 12 months  • Cooking supplies for meal prep and nutritional welfare such as pots, pans, and utensils  • Pre-vocational/job-related discovery or assessment  • Person-centered employment planning  • Job development and placement assistance, including job carving and vocational analysis  • Benefits education and planning  • Assessing and developing natural supports  • Job training and coaching  • Career advancement services  • Employee/employer negotiations  • Asset development  • Follow-along supports
Violence Prevention and Intervention	Individuals enrolled in Medicaid managed care who are identified as needing this service	Survivors of violence, people currently experiencing violence, and individuals at risk of experiencing violence	<ul> <li>Injury, prevention, and violence case management services</li> <li>Violence intervention services</li> <li>Evidence-based parenting curriculum</li> <li>Home visitation services</li> <li>Dyadic therapy</li> </ul>
Non-medical Transportation	Individuals enrolled in Medicaid	Are identified as needing transportation to needed, non-	<ul><li> Grocery store or food pantry trips</li><li> Pharmacy trips</li></ul>

1115	Eligible Medicaid	Eligibility Needs Criteria	Benefit Description
Benefit	Population(s)		
	managed care who are identified as needing this service	medically related services, supports, or locations	<ul> <li>Trips to social services agencies for application assistance/support</li> <li>Trips to community-based organizations that provide health, wellness, and educational services and supports.</li> <li>Trips to support groups or similar meetings</li> <li>Trips to obtain or access other HRSN services, such as violence intervention services, housing support, or employment support (including to and from job interviews)</li> </ul>
Justice- Involved Community Reintegration: Transitioning from Incarceration	Individuals enrolled in Medicaid managed care and involved with the justice system	Individuals transitioning from incarceration	Up to 90 days before release,         Reentry case management services, including:         Benefits application assistance         Obtaining identification         Connecting to the HRSN employment assistance services if needed, as well as addressing the additional preparation needed to navigate employment for post-incarcerated individuals         Connecting to the HRSN housing support services if needed, as well as addressing the additional housing barriers for post-incarcerated individuals         Physical and behavioral health clinical consultation services provided in-person or via telehealth

1115 Benefit	Eligible Medicaid Population(s)	Eligibility Needs Criteria	Benefit Description
Community Reintegration: Transitioning from Institutions	Individuals enrolled in Medicaid managed care who are transitioning out of institutional settings, including, but not limited to, Class Members of the Williams and Colbert Consent Decrees	Individuals transitioning from institutional settings	<ul> <li>Laboratory and radiology services</li> <li>Medications and medication administration</li> <li>MAT for all types of SUD with accompanying counseling</li> <li>Services of CHWs and community navigators with lived experiences</li> <li>Upon exit, a minimum 30-day supply, as clinically appropriate and consistent with the approved Medicaid state plan, of covered outpatient prescribed medications and over-the-counter drugs and durable medical equipment</li> <li>Linkages to various HRSN services including housing support, food and nutrition, employment assistance, and non-medical transportation</li> <li>Benefits application assistance (such as, Supplemental Security Income (SSI)/ Social Security Disability Insurance (SSDI) benefits using models such as SOAR (SSI/SSDI Outreach, Access, and Recovery))</li> <li>Transition assistance and coaching, including peer-based outreach, engagement, and support pre- and post-transition</li> <li>Individualized plan to address social isolation using person-centered goals</li> <li>Linkages to social supports and recreation to mitigate impact or risk of health effects related to social isolation, including transportation to community and senior centers, places of worship, park districts, libraries, etc.</li> </ul>
SUD Case Management	Individuals enrolled in Medicaid	Individuals with an OUD/SUD diagnosis who qualify for diversion	Comprehensive assessment and periodic reassessment of individual needs to determine the need for

1115 Benefit	Eligible Medicaid Population(s)	Eligibility Needs Criteria	Benefit Description
	managed care or Medicaid fee-for-service with an OUD/SUD diagnosis	from the criminal justice system into treatment	<ul> <li>continuation of case management services</li> <li>Transition to a higher or lower level of SUD care</li> <li>Development and periodic revision of a client plan that includes service activities</li> <li>Communication, coordination, referral, and related activities including connections to deflection and diversion programs and HRSN services</li> <li>Monitoring service delivery to ensure beneficiary access to services and the service delivery system</li> <li>Monitoring the individual's progress</li> <li>Patient advocacy, linkages to physical and mental health care, transportation, and retention in primary care services</li> </ul>
SUD Services in IMDs	Individuals enrolled in Medicaid managed care or Medicaid fee-for- service with an OUD/SUD diagnosis	Individuals with an OUD/SUD diagnosis who are primarily receiving treatment and withdrawal management services as a short-term resident in a facility that meets the definition of an IMD	Clinically appropriate SUD treatment services for short-term residents in residential and inpatient treatment settings that qualify as an IMD

# V. Demonstration Cost-Sharing and HRSN Delivery System

#### **Demonstration Cost-Sharing**

No cost-sharing requirements will be associated with this section 1115 demonstration extension.

#### **Demonstration Delivery System and Geographic Scope**

The proposed HRSN benefits will be administered through the statewide Medicaid managed care program. In 2018, HFS expanded their Medicaid and CHIP managed care program to cover all counties in Illinois. This program is a member-focused program called HealthChoice Illinois. HealthChoice Illinois combines the Family Health Program, Integrated Care Program and Managed Long-Term Supports and Services and is mandatory in all counties. In 2021, HFS expanded its managed care program for full benefit dually eligible individuals, the Medicare-Medicaid Alignment Initiative (MMAI) program, to cover all counties.

Illinois Medicaid managed care enrollment is mandatory for all eligible state plan populations, except the following:

- Medicaid managed care is voluntary for American Indians and/or Natives of Alaska and full benefit dual-eligible adults (MMAI) who are not accessing long-term services and supports (LTSS).
- Children enrolled in the Medically Fragile Technology Dependent (MFTD) Waiver
- Individuals not eligible for full Medicaid coverage under the state plan but eligible for certain limited program benefits or are subject to Medicaid spend-down requirements to become eligible for coverage. These populations include:
  - o Individuals in a spend-down program
  - o Individuals receiving temporary medical benefits
  - o Individuals receiving care through the Illinois Breast and Cervical Cancer Program
  - o Individuals with private insurance that pays for hospital and physician visits
  - o Individuals receiving care through the Medicaid Family Planning Program

#### **1115 Services Rollout**

The proposed 1115 benefits will be implemented statewide through managed care, and HFS is engaging its provider community and MCOs in appropriate phases for rolling out the provision of HRSN services. SUD case management services for those who qualify for diversion from the criminal justice system into treatment and SUD services provided to enrollees while in a short-term IMD stay will be provided under either managed care or fee-for-service. All other 1115 benefits will be provided exclusively through an MCO. The rollout of certain HRSN services may be prioritized based on level of need, such as medical respite and housing supports.

Individuals who qualify for voluntary enrollment in Medicaid managed care will be eligible to receive clinically appropriate HRSN services upon enrollment in a plan.

#### **Choice and Access**

Individuals will be able to maintain their enrollment in their MCO, and the proposed HRSN services will be available as a supplemental benefit. The only exception will be for individuals auto enrolled into the CountyCare Health Plan because of incarceration status as described in more detail in Section VI.

#### **Managed Care Provider Selection/Procurement**

The HRSN services will be added through contract amendments with the MCOs.

#### **Participant Eligibility and Enrollment**

The HRSN services to be provided under the demonstration will be open to all Medicaid eligibles enrolled in managed care who meet the defined "eligibility needs criteria" outlined in Table 4 above. Once approved, HRSN services will be provided under the authority of the demonstration extension to eligible beneficiaries as determined clinically appropriate by providers.

#### VI. Pilot Initiatives and HRSN Framework for Demonstration Extension

Through the implementation of the nine pilot initiatives, this demonstration extension will direct community-based investments to provide or facilitate the provision of HRSN services in geographic areas with the highest rates of social vulnerability and a presence of significant economic, environmental, and socio-cultural healthcare access barriers to achieving and maintaining good health. Illinois' proposed infrastructure framework for the extension uses the following multi-pronged approach that will directly support and enhance the provision of HRSN benefits to program eligibles:

- A. HRSN expenditure authority cap
- B. Nine pilot initiatives
- C. Cook County DSH/Community Reinvestment Pool

#### A. HRSN EXPENDITURE AUTHORITY CAP

In alignment with other CMS 1115 approvals that include HRSN, Illinois is requesting expenditure authority for hypothetical HRSN expenditures equal to 3 percent of the state's total Medicaid spending, including HRSN infrastructure expenditures capped at 15 percent of the total 3 percent HRSN expenditure authority. The HRSN expenditure cap will support the provision of the enhanced HRSN benefits that are being driven by the implementation work across the nine pilot initiatives aimed at addressing Illinois' identified healthcare gaps comprehensively at the community, provider, and state levels. The proposed HRSN cap will include certain HRSN-specific infrastructure expenditures for technology, development of business or operational practices, workforce development, and outreach, education, and stakeholder convening. As part of implementation planning, Illinois will identify data systems and workflows that need updates to connect Medicaid enrollees effectively and efficiently to HRSN services. This process will include enhancing collaboration and coordination efforts with key partners, such as those in the housing and justice systems, as well as with the University of Illinois Office of Medicaid Innovation (OMI), IDHS, Division of Substance Use Prevention and Recovery (SUPR), and the University of Illinois Medicaid Technical Assistance Center (MTAC).

#### **B. DEMONSTRATION PILOT INITIATIVES**

As summarized in Section V, Illinois will provide HRSN services specifically through the implementation of nine initiatives summarized and described in Table 5. Pilots will support the direct provision of the HRSN benefit to program eligibles and/or will implement supporting infrastructure activities, such as CHW training, to address related HRSN needs. Where applicable, related to the requested HRSN service, HFS will collaborate with and leverage the partnerships and agencies that provide programs to support existing housing and food-related initiatives, thereby maximizing impact for Medicaid beneficiaries and ensuring appropriate utilization.

Table 5. Illinois 1115 Demonstration Pilots

No.	Pilot Initiative	Status within this Extension Request	Medicaid Program Goal(s)	Supports the Primary 1115 Goal/Objective(s)
1	Healthcare Transformation	New	Reorient the healthcare	Identify and assess
	Collaboratives that drive local,		delivery system in Illinois	causes of disparities,
	innovative approaches to		around people and	including the
	deliver high-quality healthcare,		communities	identification and
	with an intentional focus on			revision of policies and
	addressing HRSN			operations that

No.	Pilot Initiative	Status within this Extension Request	Medicaid Program Goal(s)	Supports the Primary 1115 Goal/Objective(s)
				perpetuate healthcare disparities, to effectively close gaps and improve healthcare access, quality, and outcomes.
2	Supports for justice-involved populations to assist in successful community reintegration and improved health and well-being	New	Improve and customize the coordination of care and supports available before and during transitions	Identify and assess causes of disparities, including the identification and revision of policies and operations that perpetuate healthcare disparities, to effectively close gaps and improve healthcare access, quality, and outcomes.
3	Violence prevention and intervention community-led initiatives, in partnership with local and state agencies, along with person-centered and trauma-informed case management and other services, to prevent and reduce the health impact of violence in communities and homes	New	Prevent violence, including gun violence, as well as reduce the impact of prolonged, chronic stress and trauma resulting from it	Identify and assess causes of disparities, including the identification and revision of policies and operations that perpetuate healthcare disparities, to effectively close gaps and improve healthcare access, quality, and outcomes.
4	Outreach and Engagement to promote health and well-being, with a focus on preventive health in underserved communities through culturally responsive, enhanced care management services	New	Improve the health and well-being of individuals in underserved communities	Offer culturally and linguistically responsive care, providing communities with improved health care, patient safety, and experiences.
5	Community Health Worker (CHW) Training that will create a workforce of providers who serve people of the communities in which they live	New	Identify, recruit, train, and certify a workforce of CHWs who serve the communities in which they live	Create and sustain capacity within healthcare organizations with a workforce skilled at meeting the unique needs of the communities of Illinois.

No.	Pilot Initiative	Status within this Extension Request	Medicaid Program Goal(s)	Supports the Primary 1115 Goal/Objective(s)
6	Safety Net Hospital Health Equity and Access Leadership (HEAL) Grant Program to support projects that reduce health disparities, advance health equity, and improve access to quality healthcare services	New	Ensure that vulnerable people and communities have access to quality healthcare	Implement effective technologies and solutions that expand data collection, reporting, and analysis to make data-informed and person-centered decisions that will lead to better access to equitable care and coverage.
7	Treatment for Individuals with Substance Use Disorder (SUD) Pilot that will continue to authorize expenditures for: 1) primary SUD treatment services for short-term residents of facilities that meet the definition of an IMD, and 2) SUD case management services to assist persons with an OUD/SUD diagnosis, who qualify for diversion from the criminal justice system into SUD treatment, with accessing needed medical, social, educational, and other services	Current and continuing without changes	Maintain critical access to OUD and SUD services and continue delivery system improvements for these services to provide more coordinated and comprehensive OUD/SUD treatment for Medicaid beneficiaries	Tailor programs to individuals and communities, resulting in improved access to care and services.  Case management services are individualized for beneficiaries in treatment, reflecting needs identified in the assessment process, and those developed within the treatment plan.
8	Housing Support Services Pilot that will authorize pre-tenancy supports and tenancy sustaining services	Current and continuing with proposed changes	Provide care coordination and other proven strategies to help people experiencing homelessness, or at risk of becoming homeless, to stay in stable and secure housing situations	Identify and assess causes of disparities, including the identification and revision of policies and operations that perpetuate healthcare disparities, to effectively close gaps in health and improve healthcare access, quality, and outcomes.
9	Supported Employment Services Pilot that will authorize supported employment services to eligible beneficiaries through a	Current and continuing with proposed changes	Promote an Illinois workforce that is sufficiently sized, diversified, culturally competent and trained	Create and sustain capacity within healthcare organizations with a workforce skilled at meeting the unique

No.	Pilot Initiative	Status within this Extension Request	Medicaid Program Goal(s)	Supports the Primary 1115 Goal/Objective(s)
	person-centered planning process when eligible services are identified in the individuals' plan of care			needs of the communities of Illinois.

The aim of these nine transformation pilot initiatives is to produce person-centered, integrated, and equitable change in the delivery of healthcare services. Illinois' proposed approach to healthcare transformation through these initiatives will assist in achieving the state's mission to identify and address healthcare disparities. Healthcare transformation through these innovative pilots is a critical step toward realizing the state's mission of bringing high-quality healthcare to Illinoisans to advance their physical, mental, and financial well-being.

**1. Pilot Initiative No. 1: Healthcare Transformation Collaboratives (HTC) Program** (supports direct HRSN service provision and infrastructure)

As mentioned in Section III, the Illinois legislature authorized the HTC Program in 2021 through Public Act 101-0650<sup>14</sup> and Public Act 101-655.<sup>15</sup> The HTCs create partnerships and bring entities together to find innovative ways to bridge gaps in the healthcare delivery system and increase access to quality healthcare services in underserved communities across Illinois. The HTC Program makes available approximately \$150 million per fiscal year to support collaborations between care providers, including preventive care, primary care, specialty care, hospital services, mental health and substance use disorder services, and community-based entities that address SDOH. Illinois is seeking expenditure authority for payments to HTCs for program activities not traditionally included as Medicaid state plan services to advance health equity and build capacity in underserved areas.

The HTCs will operate under the demonstration in the same manner as authorized by the Illinois legislature. The state's annual funding appropriation will continue to be made available to foster "on the ground" local collaborations between care providers, including preventive care, primary care specialty care, hospital services, mental health and substance use disorder services, and community-based entities that address SDOH. Collaborations must include at least one Medicaid provider that is eligible to bill Illinois' Medicaid program. Priority will be given to collaborations that include safety net hospitals or critical access hospitals, as well as minority-controlled or led organizations.

The HTCs will operate in regions identified through the state defined application process. HTCs will operate in additional Illinois counties and regions based on local needs and will continue to be intentionally established in areas of the state that are experiencing health inequities through the established application process.

Pilot Design

<sup>&</sup>lt;sup>14</sup> See: https://www.ilga.gov/legislation/publicacts/101/101-0650.htm

<sup>&</sup>lt;sup>15</sup> See: https://ilga.gov/legislation/publicacts/101/PDF/101-0655.pdf

Collaboratives selected for funding under this pilot initiative are expected to meet the following proposed criteria:

- a. Ensure that multiple healthcare provider organizations, community service providers, and community-based stakeholders work together to address targeted community health needs and desires as determined via direct community input, incorporating health equity into all proposed interventions.
- b. Address at least two HFS Quality Strategy Goals
  - 1. Improve population health
  - 2. Improve access to care
  - 3. Increase effective coordination of care
  - 4. Improve participation in preventive care and screenings
  - 5. Promote integration of behavioral and physical healthcare
  - 6. Create a person-centric healthcare delivery system
  - 7. Identify and prioritize reducing health disparities
  - 8. Implement evidence-based interventions to reduce disparities
  - 9. Invest in the development and use of health equity performance measures
  - 10. Incentivize the reduction of health disparities and achievement of health equity
- c. Bring together at least two healthcare providers and at least one community-based organization (CBO), business enterprise program (BEP),<sup>16</sup> or group that addresses SDOH to better address the health and social needs of the community's Medicaid population.
- d. Address social barriers to care and treatment that exacerbate chronic health conditions.
- e. Address access to care both by increasing services available in the community and engaging in outreach and other interventions to increase use of services already in the community (e.g., maternal health with a focus on addressing Black maternal health disparities, specialty care for chronic conditions)
- f. Understand each individual's physical health, behavioral health, and social needs and deliver services in a well-coordinated manner in the communities where they live and work
- g. Provide data that supports the need for the activities that the Collaborative funds, including information shared with local public health departments
- h. Track clinical quality and performance measures affected by the Collaborative's activities
- i. Demonstrate how pilots funded by the state through this program will achieve financial sustainability in the future without subsidization by Transformation funds

Collaboratives will identify and employ the technology solutions and data analytics needed to support and coordinate the pilot demonstrations and effectively integrate physical, behavioral, and HRSN services in a person-centered, holistic way. By using data-informed approaches, Collaboratives will mitigate the impact of structural racism on health equity, access, and total cost of care. Workforce development will be a critical focus area for these Collaboratives and is further described below in the CHW initiative.

#### 2. Pilot Initiative No. 2: Justice-Involved Reentry Pilot (supports direct HRSN service provision)

The justice-involved population has a high prevalence of untreated, chronic conditions, as well as a high incidence of SUD and mental illness. Through collaborative and coordinated efforts, these individuals

<sup>&</sup>lt;sup>16</sup> State of Illinois Commission on Equity and Inclusion. Welcome to the Business Enterprise Program. Available at: <a href="https://cei.illinois.gov/business-enterprise-program.html">https://cei.illinois.gov/business-enterprise-program.html</a>.

can be connected with Medicaid to facilitate a comprehensive and supportive plan to successfully reintegrate them into the community. This process will ensure that their physical and mental health are addressed, including any HRSN that may create barriers to receiving necessary healthcare services.

Illinois is requesting expenditure authority to provide "community reintegration (i.e., reentry) services" up to 90 days before an individual's release from incarceration. Reentry services will be available to justice-involved youth and adults, who are otherwise Medicaid eligible, and transitioning back to the community from a carceral setting. This pathway to Medicaid coverage for incarcerated people, coupled with specialized reintegration services up to 90 days before release, will ensure these individuals receive better care coordination and critical services that assist them in receiving adequate supports, which can lead to successful treatment of common conditions such as SUD, close other gaps in care, and reduce recidivism.

#### Pilot Design

For up to 90 days before release, the state will:

- Auto enroll Medicaid-eligible individuals incarcerated at Cook County Jail into CountyCare Health Plan.
- Share data across the justice system(s) and Medicaid managed care.
- Implement and provide targeted community reintegration services through Medicaid managed care that will include person-centered, tailored reentry case management and transition planning up to 90 days before an individual's release. These services can help eligible individuals obtain identification, prepare for employment, and access additional HRSN services as needed, such as housing and employment support. Additional services may include physical and behavioral health clinical consultation services provided in-person or via telehealth, laboratory and radiology services, medications and medication administration, medication-assisted treatment (MAT) for all types of SUDs with accompanying counseling, and services of CHWs and community navigators with lived experiences. Upon exit, a minimum 30-day supply, as clinically appropriate and consistent with the approved Medicaid state plan, of covered outpatient prescribed medications and over-the-counter drugs and durable medical equipment will also be provided as needed.

Illinois proposes to initiate the reentry pilot with adults incarcerated in the Cook County Department of Corrections (CCDOC). The CCDOC, as operator of one of the largest single-site jails in the country as well as the largest carceral setting within the state, will be the first to focus on providing reintegration (i.e., "reentry" services) to justice-involved populations. Cook County has tested innovative approaches to improve healthcare for the adult justice-involved population and is seeing promising results. Through this test initiative, adults who are incarcerated at Cook County Jail receive assistance with completing and filing Medicaid applications. If they meet Medicaid eligibility requirements, they are automatically enrolled in the CountyCare Health Plan when they reenter the community (note that enrollees have the option to "opt out" into another MCO if desired in accordance with traditional managed care). CountyCare Health Plan is affiliated with Cook County Health, and through this auto-enrollment feature, HFS is facilitating seamless transitions to a medical home upon an individual's release. Cook County Health is already the provider of healthcare while individuals are incarcerated in Cook County Jail and, therefore, has the most recent medical records for these individuals. As a result of this initiative, Medicaid received more than 1,500 applications in 2021 and nearly 1,500 applications in 2022. These efforts are helping ensure continuity of care for these individuals once their incarceration ends.

Estimates indicate approximately 70 percent of individuals leaving Illinois Department of Corrections (IDOC) custody take up residence in Cook County. Accordingly, Illinois will initially develop this program specifically for individuals in Cook County Jail (as well as those leaving IDOC custody and returning to Cook County) and will design an evaluation plan that will help identify best practices that can be replicated and scaled to meet the needs of other communities and populations in the state. Expansion to other counties and carceral settings within Illinois will occur once the evidence base is established in Cook County, allowing for easy replication and adaptation in other parts of the state based on the availability of MCOs with proven expertise in working with and assisting this population. When Illinois is ready to expand this pilot throughout the state, it will expand to include all eligible individuals leaving IDOC custody and youth involved in the juvenile justice system.

#### 3. Pilot Initiative No. 3: Violence Prevention and Intervention (supports HRSN service provision)

One way Illinois is addressing violence head-on is through the Reimagine Public Safety Act (RPSA). This legislation creates a comprehensive approach to ending Illinois firearm violence through targeted, integrated behavioral health services and economic opportunities. Through this initiative, Illinois is supporting programs, training and technical assistance, and community convenor efforts in 22 Chicago communities and 15 areas across Illinois. These programs focus on Violence Prevention, Youth Development, and High-Risk Youth Interventions.

Violence Prevention Community Support Teams are part of this large safety initiative and will provide culturally responsive, trauma-informed therapeutic interventions and supports focused on reducing traumatic stress symptoms and improving community functioning for individuals who have experienced chronic exposure to firearm violence.

To support and expand the violence prevention work under way in Illinois, the state is requesting expenditure authority to help these support teams bring additional activities to local communities. Activities such as evidence-based coaching programs will assist youth and young adults in identifying job and career options and provide them with resiliency training. The state also is requesting expenditure authority to provide person-centered, trauma-informed services to Medicaid eligible people who need it by implementing and providing violence prevention and intervention services through MCOs that will address the health effects associated with violence.

#### 4. Pilot Initiative No. 4: Outreach and Engagement (supports HRSN service provision)

Illinois proposes to implement an outreach and engagement pilot program, such as authorized by the General Assembly via 305 ILCS 5/12-4.56 <sup>17</sup> to provide specialized patient navigators to connect people in communities with high healthcare disparities and structural barriers to preventive and primary care providers. The state is requesting expenditure authority to implement this pilot that will provide highly specialized and culturally responsive enhanced care management services in communities not currently served by the Healthcare Transformation Collaboratives and incorporate targeted outreach and engagement services for underserved communities. The state will accomplish this by:

• Providing targeted outreach to Medicaid enrolled individuals in underserved communities, with a goal of increasing the use of preventive care

Page 30 of 206

<sup>&</sup>lt;sup>17</sup> See <a href="https://www.ilga.gov/legislation/ilcs/documents/030500050K12-4.56.htm">https://www.ilga.gov/legislation/ilcs/documents/030500050K12-4.56.htm</a>.

- Providing patient-centered, prevention-focused services and enhanced care management,
   which may include:
  - Patient navigators to manage patient care
  - Patient-tailored preventive health care plans
  - Administrative personal health care consultants or community health workers for home health maintenance between office visits
  - Clinical personal healthcare consultants for telehealth (health information and advice) and wellness initiatives
  - A patient portal
  - An online virtual health hub that provides patents with access to wellness, self-guided education, health seminars, a video library, and additional health and wellness resources
  - Community health and human services centers to engage, educate, and empower patients to get involved in their own self-care
  - Mobile preventive health stations and kiosks to bring services to underserved communities that are health or medical deserts
  - o Call centers to interact with medical homes and facilitate service offerings

This initiative will use convenient and accessible approaches that can help bring culturally responsive and linguistically appropriate health information to individuals who need it, which, in turn, will increase their health literacy and promote access to healthcare and related services. This initiative will leverage existing patient navigator models in Illinois, including those that are part of health systems, MCOs, and CHW networks. Upon implementation, Illinois will ensure that healthcare entities have clear roles and expectations to avoid any duplicative efforts and, rather, promote collaborative engagement so that eligible individuals can receive customized interventions and health-related supports from trusted and preferred providers.

This Outreach and Engagement pilot will complement the Healthcare Transformation Collaboratives by operating in counties and regions selected by the state that do not overlap and have been identified as communities that will benefit from services and enhanced care management designed to promote prevention and improve health outcomes.

#### 5. Pilot Initiative No. 5: Community Health Worker Training (infrastructure support)

The Illinois Department of Public Health (IDPH) is spearheading statewide efforts to develop a training and certification process for Illinois. Such efforts will be based on strong, existing community health worker programs in the state and will build on nationally available, evidence-based programs. The state is seeking expenditure authority to support recruitment, training, and certification of CHWs, as they would contribute two-fold to the goals of this demonstration by providing high-quality, culturally and linguistically competent, community-based healthcare services to Illinois Medicaid recipients and promoting the meaningful employment of individuals in search of local career paths that contribute to a community's well-being. Support of this initiative will also assist Illinois Medicaid in sustaining coverage for services that CHWs provide, as state law requires that these providers be certified before providing Medicaid services. To operationalize this pilot, the state will:

 Collaborate with and support IDPH in developing and implementing a CHW training curriculum and certification guidelines

- Cover expenses for Healthcare Transformation Collaboratives initiatives and possibly other
  organizations to recruit, train, and certify individuals from the community, inclusive of providing
  stipends for any travel associated with obtaining and maintaining certification
- Collaborate with MCOs to integrate systems and implement a seamless process for members to access physical, behavioral, and HRSN services

By providing staff with training and certification as a benefit of employment, this strategy not only will bring quality healthcare workers into the Healthcare Transformation Collaboratives, it also will create a personal career path that will bring health and well-being opportunities directly to members of the communities that the Collaboratives serve.

Through this initiative, the state will encourage Medicaid MCOs to recognize and value the contributions that CHWs bring to care teams and the tremendous amount of work they do to assist people in reaching their personal health goals through person-centered and strengths-based approaches. Illinois will evaluate the effectiveness of this effort and may expand it to organizations in additional areas of Illinois that use CHWs to provide services to Medicaid-eligible populations. This initiative also may inform opportunities for additional traditional healthcare workers in the future, including peer support specialists or other behavioral health counselors, certified nursing assistants and medical assistants, hospital-based navigators and peer navigators, and others as identified through needs assessments.

**6. Pilot Initiative No. 6: Illinois' Safety Net Hospital Health Equity Transformation Program** (supports direct HRSN service provision and infrastructure)

Authorized by the General Assembly, the Safety Net Hospital Health Equity and Access Leadership (HEAL) Grant Program was enacted to address the significant healthcare disparities Illinois was experiencing, which the COVID-19 pandemic exacerbated. Safety net hospitals, as defined under the Illinois Public Aid Code, serve as the anchors of the healthcare system for many of the communities experiencing the negative impacts of SDOH and a lack of sufficient access to high quality healthcare resources, particularly community-based services, preventive care, obstetric care, chronic disease management, and specialty care. Safety net hospitals serve a significant number of Medicare, Medicaid, and uninsured patients, and therefore, are heavily burdened by uncompensated care. At the same time, the overall cost of providing care has increased substantially in recent years, driven by increasing costs for staffing, prescription drugs, technology, and infrastructure. This pilot will also test additional innovations that enhance the work of the HEAL Grant Program, to further support Illinois' safety net hospitals. The state is requesting expenditure authority to support projects identified through this pilot.

This pilot initiative will support Illinois safety net hospitals' key role as the anchors of the healthcare system for many of the communities experiencing high disparities. Safety net hospitals not only care for their patients, they also are rooted in their communities by providing jobs and partnering with local organizations to help address SDOH by providing connections to HRSN, such as food, housing, and transportation needs. To implement this pilot, the state will:

• Create criteria for eligible safety net hospitals. Eligibility could be based on such factors as participation in Medicaid MCO networks; location in a medically underserved area; Medicaid and Medicare utilization rates; percentage of uncompensated care; role in providing access to

<sup>&</sup>lt;sup>18</sup> See Illinois Compiled Statutes - <a href="https://www.ilga.gov/legislation/ilcs/fulltext.asp?DocName=002023100K2310-710">https://www.ilga.gov/legislation/ilcs/fulltext.asp?DocName=002023100K2310-710</a>.

- services, reducing health disparities, advancing health equity, and improving access to or the quality of healthcare services; and quality indicators.
- Support projects that reduce health disparities, advance health equity, and improve access to or the quality of healthcare services.

This Safety Net Hospital Health Equity Transformation Program pilot will operate throughout the state, especially at safety net hospitals in medically underserved areas as determined by the state. This grant program will be another key initiative in furthering the state's vision for an equitable and sustainable healthcare system.

# 7. Pilot Initiative No. 7: Treatment for Individuals with Substance Use Disorder (SUD) Pilot (supports HRSN service provision)

According to the IDPH, more than 3,000 people in Illinois died of drug overdoses in 2021.<sup>19</sup> In 2022, the state launched the Statewide Overdose Action Plan,<sup>20</sup> emphasizing a framework that includes strategies around social equity, prevention, treatment and recovery, harm reduction, and justice-involved populations and public safety. This action plan highlights the critical need for continued and heightened efforts around transformational changes to the healthcare delivery system in Illinois to achieve equitable and improved behavioral health outcomes.

As a partner in this work, HFS is requesting to continue the OUD/SUD pilot as originally approved for this demonstration, given that the recent Illinois overdose statistics indicate a critical need remains for high-quality, evidence-based OUD/SUD treatment services. The state is requesting to continue the OUD/SUD 1115 expenditure authorities that were approved as two separate pilots under the current demonstration period; that is, the "Residential and Inpatient Treatment for Individuals with SUD Pilot" and the "SUD Case Management Pilot." These SUD pilots will be carried over into the demonstration extension as one targeted SUD pilot that focuses on providing these two evidence-based OUD/SUD treatment services to Medicaid-eligible people through the demonstration. For clarity, the two services are not being combined into one service but are two separate services being authorized under **one** SUD targeted pilot program. The pilot will continue the following separate authorities:

- a. Expenditures for otherwise covered services furnished to otherwise eligible individuals who are primarily receiving treatment services for substance use disorder (SUD) who are short-term residents in facilities that meet the definition of an institution for mental diseases (IMD), which are not otherwise matchable expenditures under section 1903 of the Social Security Act.
- b. Expenditures for SUD case management services to persons with an OUD/SUD diagnosis that qualify for diversion from the criminal justice system into SUD treatment. The SUD case management services will assist individuals with accessing needed medical, social, educational, and other services. Services are individualized for persons in treatment, reflecting needs identified in the assessment process, and those developed within the treatment plan. SUD case management services include:
  - Comprehensive assessment and periodic reassessment of individual needs to determine the need for continuation of case management services
  - o Transition to a higher or lower level of SUD care

<sup>&</sup>lt;sup>19</sup> See https://dph.illinois.gov/topics-services/opioids/il-opioid-action-plan.html.

<sup>&</sup>lt;sup>20</sup> See <a href="https://www.dhs.state.il.us/OneNetLibrary/27896/documents/By\_Division/SUPR/State-of-Illinois-Overdose-Action-Plan-March-2022.pdf">https://www.dhs.state.il.us/OneNetLibrary/27896/documents/By\_Division/SUPR/State-of-Illinois-Overdose-Action-Plan-March-2022.pdf</a>.

- Development and periodic revision of a client plan that includes service activities
- Communication, coordination, referral, and related activities, including connections to deflection and diversion programs and HRSN services
- Monitoring service delivery to ensure beneficiary access to services and the service delivery system
- Monitoring the beneficiary's progress
- Patient advocacy, linkages to physical and behavioral health care, transportation, and retention in primary care services

The services in this pilot will continue to be available to Medicaid enrollees in both managed care and fee-for-service as applicable.

#### 8. Pilot Initiative No. 8 – Housing Support Services Pilot (supports HRSN service provision)

Addressing housing insecurity is a critical priority for the state. The Chicago Coalition for the Homeless<sup>21</sup> published a report in 2022, highlighting this critical need. The organization reports that in 2020, an estimated 10,431 people experienced street and shelter homelessness in Illinois on any given day, 39,421 Illinois public school students experienced homelessness, and 109,842 people experienced homelessness by doubling up. Racial disparities were found to exist and are largest in urban areas including Chicago, Springfield, and Champaign, where Black Illinoisans constitute 74 percent of the homeless population. Further, dependent children and infants ages 0-18 make up 21 percent of the Illinois homeless population. In September 2021, Governor Pritzker signed the Executive Order to Fight Homelessness in Illinois.<sup>22</sup> This order established the Illinois Interagency Task Force on Homelessness, the Community Advisory Council on Homelessness, and a State Homelessness Chief—all working together to decrease homelessness and unnecessary institutionalization, improve health and human services outcomes for people who experience homelessness, and strengthen the safety nets that contribute to housing stability. Subsequently, Illinois' Plan to Prevent and End Homelessness<sup>23</sup> was released, outlining key action steps for Illinois to reach functional zero and unnecessary institutionalization. In implementing this action plan, Illinois has invested more than \$1.5 billion to date in housing relief and has seen reported decreases in certain homelessness data statistics; however, more robust efforts are needed to effectuate a sustainable strategy that: 1) builds affordable and permanent supportive housing; 2) builds a sound safety net for households at risk of homelessness; and 3) supports an individual with securing financial (employment) stability, which is the most common cause of housing insecurity.

To address this critical need for housing stability and to achieve the goals outlined in this application, HFS is seeking expenditure authority to provide housing support services. Illinois anticipates that this benefit will not only create opportunities for stable housing, but also will improve health outcomes among Medicaid enrolled individuals and their families, reducing the burden of chronic health conditions, as well as reducing costs related to emergency departments (ED)/, hospital, and institutional care.

<sup>&</sup>lt;sup>21</sup> See <a href="https://www.chicagohomeless.org/estimate-of-homeless-people-in-chicago/">https://www.chicagohomeless.org/estimate-of-homeless-people-in-chicago/</a>.

<sup>&</sup>lt;sup>22</sup> See <a href="https://www.illinois.gov/government/executive-orders/executive-order.executive-order-number-21.2021.html">https://www.illinois.gov/government/executive-orders/executive-order.executive-order-number-21.2021.html</a>.

<sup>23</sup> See

https://www.dhs.state.il.us/OneNetLibrary/27897/documents/Homelessness/HomeIllinoisPlantoPreventandEndHomelessnesA11Y.pdf.

Housing support services will address persons experiencing or at risk of homelessness or institutional placement, including individuals fleeing violence, assault, or other dangerous, unsafe, life-threatening circumstances related to violence. The housing support pilot will include housing deposits, rent and application assistance, home modifications, and intensive case management to support housing stability. Housing support services are for individuals who are enrolled in Medicaid managed care, who are experiencing homelessness or at risk of homelessness, and who are facing at least one or more of the following conditions or circumstances:

- (a) Have received care in EDs, hospitals, or crisis centers on multiple occasions (twice in six months or four times in 12 months)
- (b) Have been determined to be high-risk or high cost based on service utilization or healthcare history
- (c) Have complex physical health needs (persistent, disabling, or progressively life-threatening physical health conditions that require improvement or stabilization to prevent deteriorated functioning)
- (d) Have a behavioral health need (defined as behaviors that affect mental and physical well-being; encompassing mental health and SUD) requiring improvement or stabilization to prevent deteriorated functioning
- (e) Are experiencing a high-risk pregnancy or complications associated with pregnancy, or are infants (up to one year old) born of such pregnancies
- (f) Are young adults, ages 18 through -26, who have aged out of foster care
- (g) Is an individual with intellectual or developmental disabilities (I/DD)
- (h) Are transitioning from institutions or carceral settings

The supported housing services benefit will consist of:

#### **Pre-Tenancy Supports**

- (a) Intensive case management/care coordination to support housing stability, including access to SSI/SSDI benefits using models such as SOAR (SSI/SSDI Outreach, Access, and Recovery) to provide application assistance and support through determination
- (b) Housing navigation, including location assistance
- (c) Inspection fees for housing safety and quality
- (d) Application fees and fees to secure needed identification
- (e) Home accessibility and safety modifications, including medically necessary air conditioners, heaters, humidifiers, air filtration devices and ventilation improvements/repairs or mold/pest remediation, generators, refrigeration units, as well as accessibility ramps, handrails, and grab bars
- (f) Security deposit and rent/temporary housing up to six months (including arrears)
- (g) Utility deposits, activation fees, and back payments
- (h) Other one-time transition and moving costs, including movers, and essential home furnishings

#### **Tenancy Sustaining Supports**

- (a) Intensive case management/care coordination to support housing stability, including tenant rights education and eviction prevention
- (b) Early identification of at-risk behaviors
- (c) Education and connection to resources

#### 9. Pilot Initiative No. 9: Supported Employment Services Pilot (supports HRSN service provision)

According to the US Department of Labor, Disability Statistics, the labor force participation for people with disabilities in 2021 was 21.3 percent, whereas it was 67.1 percent for people without disabilities. Similarly, there are disparities in unemployment rates between these populations (10.1% for people with disabilities, and 5.1% for people without disabilities). Further, the National Alliance on Mental Illness reports that the unemployment rate for individuals receiving public mental health services is approximately 80 percent. To address these inequities and the overarching employment-related needs identified in the 2019 AHE Community Health Needs Assessment for Chicago and Suburban Cook County previously highlighted in Table 3, HFS is seeking continued expenditure authority for the Supported Employment Services HRSN benefit with enhanced eligibility criteria. Through this critical HRSN benefit and using the Individual Placement and Support (IPS) approach, we anticipate that individuals will be able to obtain and maintain meaningful employment and also improve quality of life, behavioral health (including mental health and OUD/SUD), and global functioning.

The supported employment services will address persons needing employment assistance and have a physical, intellectual, or developmental disability, behavioral health condition, or very low-income. The Supported Employment Services Pilot will include pre-vocational and vocation sustaining services.

Employment assistance services are for individuals enrolled in Medicaid managed care, ages 18 and older, who are identified as needing employment assistance and who have at least one or more of the following conditions or circumstances:

- (a) A physical, intellectual, or developmental disability
- (b) A behavioral health condition (defined as behaviors that affect mental and physical well-being; encompassing mental health and OUD/SUD)
- (c) Are very low income

The supported employment services benefit is individualized and may include any combination of the following services:

- (a) Pre-vocational/job-related discovery or assessment
- (b) Person-centered employment planning
- (c) Job development and placement assistance, including job carving and vocational analysis
- (d) Benefits education and planning
- (e) Assessing and developing natural supports
- (f) Job training and coaching
- (g) Career advancement services
- (h) Employee/employer negotiations
- (i) Asset development
- (j) Follow-along supports

#### C. COOK COUNTY DSH/COMMUNITY REINVESTMENT POOL

Illinois requests expenditure authority to repurpose a portion or all of Cook County's annual disproportionate share hospital (DSH) allotment (up to approximately \$331 million) to be spent on implementing HRSN initiatives in underserved communities as another tool for advancing goals around equity. In 2019, Health & Medicine Policy Research Group (HMPRG), a Chicago based non-profit working to improve the health of all people in Illinois by promoting health equity, initiated a

research project to explore the impacts, unintended consequences, and unfinished work of health reform (broadly defined) on Cook County's healthcare safety net.<sup>24</sup> HMPRG identified certain themes in system complexity and inequities across and within the safety net despite certain strengths realized in the Cook County safety net.

Cook County safety net patients and families experience significant system complexity and inequities that affect both their health and ability to access healthcare. Unmet healthcare and social needs persist and are rooted in long-term systemic oppression across the lived experience. Significant portions of the population served by the safety net remained uninsured or underinsured. Along with barriers to healthcare access, safety net patients endure the effects of the inequitable impacts of SDOH, including housing, food, transportation, jobs and economic security, safety, and freedom from violence. An important part of HFS' strategy is to ensure payment methodologies support quality and equity goals. DSH payments based on uncompensated care only serve to shore up and sustain inequities in local systems and in many cases do nothing to drive quality of care or health equity.

The repurposed Cook County Health and Hospital System (HHS) DSH allotment will create a Community Reinvestment Pool to finance strategies that tie directly to improving health and health equity in underserved communities. The interventions would be subject to regular measurement and reporting on metrics that will be specified in the Special Terms and Conditions (STCs) for the demonstration extension, thus providing a laboratory for discerning which strategies should be replicated throughout underserved areas in the state. This "pool" approach is expected to complement the approaches the various collaboratives are developing under the Healthcare Transformation Collaboratives Pilot, which are good starting points but may not necessarily represent the full universe of equity approaches that could be supported through a pool payment methodology. By tying these payments to strict criteria around outcomes, the state will be able to replicate effective programs rather than just paying for uncompensated care that is often delivered in the costliest settings.

All other aspects of the annual DSH allotment and hospital specific DSH payments made to qualifying Illinois hospitals will remain the same. HFS intends to reserve the ability to revert the "reinvestment pool" back to the traditional DSH allotment for Cook County HHS if there are implementation challenges upon CMS approval or is otherwise determined to be an unnecessary approach to addressing the disparity challenges in Cook County.

## VII. Other Program Features to be Modified by Demonstration

A. **Continuum of Care Facility Licensure:** The Illinois General Assembly enacted the Continuum of Care Services for the Developmentally Disabled Act<sup>25</sup> to authorize a new type of license for organizations that provide services to individuals with developmental disabilities, to be known as a continuum of care license. This new licensing category will create an umbrella license for organizations that provide a continuum of services to people I/DD. The basis for the enactment

<sup>&</sup>lt;sup>24</sup> Health & Medicine Policy Research Group. A Checkup for Cook County's Safety Net: A Qualitative Review of Health Reform. Published December 2019. Available at: <a href="https://www.hmprg.org/wp-content/uploads/2019/12/A-Checkup-for-Cook-Countys-Safety-Net-Dec-2019.Update.pdf">https://www.hmprg.org/wp-content/uploads/2019/12/A-Checkup-for-Cook-Countys-Safety-Net-Dec-2019.Update.pdf</a>.

<sup>&</sup>lt;sup>25</sup> See Illinois Compiled Statutes at <a href="https://www.ilga.gov/legislation/ilcs/ilcs3.asp?ActID=3741&ChapterID=21">https://www.ilga.gov/legislation/ilcs/ilcs3.asp?ActID=3741&ChapterID=21</a>

of a continuum of care license is to protect the welfare, safety, and rights of individuals with disabilities; provide additional options for care and services for individuals with developmental disabilities; and provide a model of care that can transition individuals with developmental disabilities in a seamless and timely manner across the continuum of residential care settings and supportive services to maximize enrollee choice and satisfaction.

The legislation directs HFS to request from the government a "waiver pursuant to the federal Social Security Act" to define the requirements for a continuum of care facility licensure, to establish a process for receiving and maintaining such a license and to establish an alternative budget-neutral reimbursement approach for adopting continuum of care facility licensure. The new license will be implemented in compliance with the CMS home and community-based settings criteria.

In partnership with Misericordia Heart of Mercy<sup>26</sup> and in collaboration with the IDPH, Illinois is requesting expenditure authority to implement the continuum of care licensure as directed by the Continuum of Care Services for the Developmentally Disabled Act. This proposed model would promote disability inclusion and integration, address SDOH by providing HRSN (such as training, education, and employment opportunities) to increase the health and well-being and facilitate transitions of care, thus decreasing the administrative burden on residents and their families when significant changes occur in the residents' condition. Licensees would be expected to follow these stipulations:

- Organizations would remain individually licensed or certified as appropriate to the level of care they provide (e.g., skilled nursing facility, intermediate care facility services, supportive living facility services).
- Each licensee would still be expected to adhere to all federal, state, and local regulations (including the CMS home and community-based settings criteria).

#### Licensure Standards and Other Guidelines

The state will establish a system to receive umbrella licensure, and facilities may add new elements if they show need. Licensing standards for a continuum of care facility might include:

- Meeting the definition of a continuum of care facility and providing all services required
- Submitting and maintaining adherence to the continuum of care plan
- Meeting all applicable regulatory requirements for long-term care, including those for abuse and neglect
- Meeting any requirements that the Secretary of the Illinois Department of Human Services deems appropriate

Such facilities would be expected to create a continuum of care plan that:

- Undertakes a comprehensive approach to placing residents in the most appropriate level of care based on the individual's desires and needs
- Maximizes employment and training opportunities

<sup>&</sup>lt;sup>26</sup> Misericordia Heart of Mercy offers a community of care that maximizes potential for people with mild to profound developmental disabilities with the mission of providing a quality of life for Illinoisans. See <a href="https://www.misericordia.com/">https://www.misericordia.com/</a>.

- Provides programs and services to address the demand for a growing, aging population with I/DD
- Commits to providing choice
- Uses an evidence-based assessment tool approved by the departments

To be fully operational as a continuum of care facility, the facility's model would need to include:

- Community-integrated living arrangements
- On- and off-campus employment opportunities
- Developmental training programs and services
- Community living opportunities
- Campus group homes

In the event a continuum of care facility loses its license, any constituent elements that meet the established criteria will maintain their licensure. Residents of these facilities will continue to have all rights and benefits of I/DD care. Misericordia will serve as the pilot site. Once operationalized at this large campus-based setting, further planning will take place to determine operationalization in additional counties and regions of Illinois.

#### Budget Neutrality for Continuum of Care Facility Licensure

As directed by the authorizing legislation, HFS is proposing an alternative budget-neutral reimbursement approach for adopting the continuum of care facility licensure by deriving a "without waiver" baseline of expenditures across the separate state-operated facilities that would otherwise serve this population of individuals with developmental disabilities. With this "without waiver" baseline representing all state plan and 1915 waiver services, HFS is proposing hypothetical expenditure authority to use this same cost baseline as a pass-through for "with waiver" expenditure authority to reimburse newly formed continuum of care facilities for providing comprehensive state plan and expanded 1115 services. See the proposed without waiver hypothetical expenditure limits to implement this initiative described under application Section XII and in Attachment A for budget neutrality.

B. Provider Rate Increase Requirements – In accordance with other CMS 1115 approvals with HRSN related authorities, HFS expects that as a condition of CMS' approval of this extension request, HFS will be required to increase and sustain Medicaid fee-for-service (currently only SUD services) provider base payment rates and managed care payment rates in primary care, behavioral health, or obstetrics care should the state's Medicaid to Medicare provider rate ratio be below 80 percent in one of these categories. HFS will work with CMS to implement this program change upon approval to the extent applicable.

## VIII. Quality Assurance

As discussed in application Section V, HFS operates under statewide Medicaid managed care and services authorized under the 1115 demonstration will be delivered through managed care, except for SUD case management services and SUD IMD services, which are eligible for reimbursement under both managed care and fee-for-service. Because the SUD services are provided in the same manner under Medicaid managed care and fee-for-service, managed care quality assurance findings are used to inform any quality issues pertaining to the provision of SUD services provided to enrollees. HFS uses its MCO

quality oversight program managed by an external quality review organization (EQRO), Health Services Advisory Group, Inc. (HSAG), to ensure the quality of and access to care provided under the demonstration. HSAG performs external oversight, monitoring, and evaluation of the quality assurance component of managed care. In accordance with 42 CFR §438.356, the EQRO conducts the mandatory and optional external quality review activities as set forth in 42 CFR §438.358. The quality assurance process described here similarly will be used for the proposed demonstration extension.

HFS administers and monitors the state's managed care/care coordination programs and is charged to improve healthcare quality for Medicaid enrollees. Initiatives and programs are administered by HFS to help individuals improve their health status by ensuring the highest-quality, most cost-effective services possible, including disease management, hospital quality and utilization management, interfaces between primary care and behavioral health, as well as ongoing assessment and analysis of potential opportunities for healthcare coordination and improvement.

HFS is responsible for developing an overarching agency quality improvement strategy, coordinating agency-wide initiatives and overseeing the development of outcome measurements, and implementing quality improvement projects (QIPs) for providers and managed care/care coordination programs. They evaluate the quality and effectiveness of Medicaid funded programs by systematically monitoring and evaluating the quality of care and services; overseeing the design, implementation, monitoring, and evaluation of statewide quality management activities; and developing and implementing a quality management workplan that identifies specific activities, measures, indicators, and health equity.

HFS is also responsible for the oversight, monitoring, and evaluation of quality assurance to ensure health plans comply with state standards, federal regulations, and contract requirements. HFS monitors each health plan's compliance with the goals and objectives identified in the HFS Comprehensive Medical Programs Quality Strategy (adopted in accordance with federal regulations at 42 CFR 438.340) via its internal quality management program and onsite reviews. The pillars of this Quality Strategy are outlined in the table below.

Table 6. HFS Quality Pillars of Improvement and Associated Goals

Pillar	Goals		
Maternal and Child	Improve Maternal and Infant Health Outcomes		
Health	Reduce pre-term birth rate and infant mortality		
	Improve the rate and quality of postpartum visits		
	Improve well-child visit rates for infants and children		
	Increase immunization rates for infants and children		
Adult Behavioral Health	Improve Behavioral Health Services and Supports for Adults with Mental Illness		
	Improve integration of physical and behavioral health		
	Improve transitions of care from inpatient to community-based services		
	Improve care coordination and access to care for individuals with alcohol		
	and/or SUD		
Child Behavioral Health	Improve Behavioral Health Services and Supports for Children with Mental Illness		
	Improve integration of physical and behavioral health		
	Improve transitions of care from inpatient to community-based services		
	Reduce avoidable psychiatric hospitalizations through improved access to		
	community-based services		
	Reduce avoidable ED visits by leveraging mobile crisis response		

Pillar	Goals	
Equity	Increase Preventive Care Screenings – Use Data to Identify Target Areas, in Priority Regions, Where Disparities in Optimal Outcomes are the highest	
	Focus on health equity	
Community-Based	Serve More People in the Settings of their Choice	
Services and Supports	<ul> <li>Increase the percentage of older adults and people receiving institutional care to community or home-based programs to maximize the health and independence of the individual</li> </ul>	

HFS' EQRO, Health Services Advisory Group, Inc., conducts compliance reviews at least once every three years. The purpose of the reviews is to determine a health plan's understanding and application of federal regulations and contractually required standards from a review of documents, observations, and interviews with key health plan staff, as well as file reviews conducted during an onsite evaluation. The reviews include an assessment of each plan's quality improvement structure. This structure is necessary in facilitating quality improvement of performance measures and performance improvement projects (PIPs), which measure each health plan's performance in achieving quality goals and objectives identified in HFS' Quality Strategy. The report enables health plans to implement improvement interventions to correct any areas of deficiency. The report also helps HFS determine each health plan's compliance with the contract and identify contractual areas that need to be modified or strengthened to ensure that a health plan complies with the standards and can achieve the goals and objectives identified in the Quality Strategy.

HFS hosts monthly conference calls and quarterly business review meetings with health plans to provide a forum for discussing quality of care and outcomes for Illinois Medicaid customers. During these meetings, HFS and health plan staff review and discuss performance measure results, PIP results, and whether the quality improvement outcomes align with the Quality Strategy goals and objectives. The meetings include representatives from the Managed Care Organization Quality Team, the Quality Management Team, the Managed Care Team, and other units with a vested interest in the topic being discussed. The representatives discuss quality objectives and policies and procedures, as well as provide resources and guest speakers to discuss outcomes and evidence-based interventions.

Quality Meeting. These reports include data relative to the quality measures identified, member and provider outreach, and any new initiatives related to the quality measures. In an effort to align health plan reporting, HFS created a template identifying general and specific reporting instructions to provide essential guidance for effectively comparing performance. Further, the health plans are required to present information on quality improvement results, barrier analyses, and planned quality improvement activities to be implemented to overcome obstacles that impede performance. Each plan is asked to provide HFS with a presentation on its recent activities and developments. This time also provides the opportunity for the health plans to ask any operational questions or receive assistance from HFS.

In addition, the Medicaid Advisory Committee (MAC) advises HFS with respect to policy and planning related to the health and medical services provided under HFS' medical programs pursuant to federal Medicaid requirements established in 42 CFR 431.12. The MAC consists of up to 15 members, at least five of whom must be consumers or advocates. The MAC meets six times a year and has five subcommittees: Quality Care, Public Education, Pharmacy, Health Equity, and Telemedicine. The subcommittees are supported by work groups.

#### **Summary of Recent Quality Assurance Findings:**

HSAG derived the below findings and conclusions after completing analyses and evaluations of external quality review activity findings from state FY 2021 to comprehensively assess the health plans' performance in providing quality, timely, and accessible healthcare services to Medicaid and CHIP members. For each health plan reviewed, HSAG completes a summary of its overall key findings, conclusions, and recommendations based on the health plan's performance. The overall findings and conclusions for all health plans were also compared and analyzed to develop the following key findings relevant to the overarching goals and objectives of this demonstration extension:

#### Positive Relevant Outcomes:

- Overall, health plans have effective systems and processes to identify, report, address, and seek to prevent critical incidents (CIs) as determined by quarterly reviews of CI records.
- The HealthChoice Illinois statewide average of 95 percent and MMAI Statewide average of 90 percent for compliance review performance indicated that health plans' policies and procedures (P&Ps) are generally compliant with federal standards and the State contract requirements.
- Health plans demonstrated increased compliance with case management staffing and training requirements, including qualifications and related experience, caseload assignments, and training.
- All HealthChoice Illinois health plans were fully compliant with all HEDIS Information System (IS) standards, all data supported the elements necessary for HEDIS reporting, all measure calculations resulted in rates that were not significantly biased, and all performance measures under the scope of the audit received a Reportable designation.
- All but one health plan in both HealthChoice Illinois and MMAI performed at or above 90
  percent in demonstrating compliance to CMS HCBS performance measures, as identified via the
  quarterly HCBS record reviews.
- Experience survey (CAHPS) results showed a statistically significant improvement from last year for Getting Needed Care, which indicates that adult members perceived they had a greater overall experience with access to the care they needed in 2020–2021.
- HealthChoice Illinois, including MLTSS and MMAI health, contracted with a sufficient range of required provider types within each service region as verified by the analysis and monitoring of the provider networks.

#### Opportunities to Improve:

- Adult members are not obtaining preventive or ambulatory visits, indicating that acute issues are not being addressed or chronic conditions are not being managed.
- Members who were hospitalized for mental illness are not accessing or receiving timely followup care as indicated by overall low rates across all age groups for the Follow-Up After Hospitalization for Mental Illness (FUH) measure and levels of low confidence validation results across all health plans' FUH PIPs.
- The time/distance study identified regional gaps in access to oral surgery providers and pharmacies.
- Adult consumer experience survey results were below the 50th percentile for every measure
  except one, which indicates that members perceive a lack of access to timely care, as well as an
  overall inadequate quality of care.

Illinois will continue to use its quality framework and HSAG-derived data to implement recommendations of improvement around the quality, timeliness, and accessibility of care of services provided to Medicaid enrollees through the demonstration.

The full external quality review annual report for state FY 2020–2021 (July 1, 2020 – June 30, 2021), as well as past EQRO and other quality assurance technical reports, can be accessed at: <a href="https://www2.illinois.gov/hfs/info/reports/Pages/default.aspx">https://www2.illinois.gov/hfs/info/reports/Pages/default.aspx</a>.

## IX. Interim Evaluation Report Summary – Initial Demonstration Period

As discussed in Section II, the start of the 1115 demonstration program experienced several delays as a result of comprehensive managed care changes, a change in administration following the 2018 election cycle, and the worldwide COVID-19 pandemic and related shutdowns. Several staffing changes and shortages throughout administrative and provider agencies also led to transitions in processes between the Department of Human Services – Substance Use Prevention and Recovery (SUPR) and HFS. By the end of demonstration year one, four pilots had begun. Over the course of the demonstration, two pilots were moved to 1915(i) waiver authority and are now part of the Pathways to Success Program, and three pilots are in the process of transitioning to a state plan amendment. Four pilots are planned for incorporation in this demonstration extension.

The interim evaluation report, conducted by independent evaluator, the Center for Prevention Research and Development (CPRD) at the University of Illinois at Chicago, describes progress and challenges experienced through demonstration year three. The evaluation compares data from the year prior to the start of the demonstration (2017) until just over halfway through current demonstration year five (2022). Approved by CMS, the evaluation design for the initial five-year demonstration period chose 18 metrics to address evaluation questions based on the six original 1115 demonstration milestones identified in Table 2 under application Section II. These metrics were evaluated using Medicaid claims data provided by Office of Medicaid Innovation (OMI) at the University of Illinois. Despite various challenges with the data, CPRD was able to analyze changes over time and conduct significance testing to measure progress on each of the metrics.

The analysis found that seven of the 18 (39%) metrics are trending in the expected direction, ten (56%) have remained consistent, and one (5%) is moving in the opposite direction. The progress shown was statistically significant when analyzed with Pearson's Chi-Square. Looking across the data, the metrics that are preventive of consequences are showing change (i.e., fewer beneficiaries are using a high dosage of opioids or taking benzodiazepines and opioids at the same time), while consequences (emergency room visits and overdose deaths) are remaining steady.

Based on the data presented, it is likely that more time is needed to see progress on the metrics used in the evaluation. The COVID-19 pandemic prevented the full implementation of several pilot programs and delayed care across the healthcare spectrum. Furthermore, unexpected changes in care occurred because of the pandemic, including higher usage of telehealth services, increased ED visits due to the closure of some services, and potential delays in care post-shutdown as a result of closures and staffing shortages.

Nonetheless, 39 percent of the metrics are progressing as expected. Of the 10 metrics that have remained consistent, a few are beginning to stabilize and have the potential to show change in the final

two years of the five-year waiver period. The metric that is moving in the opposite direction could also be due to the delays in services post-pandemic. Postpartum care is an ongoing service that may not have had time to recover because of the closure of certain services and known staffing shortages.

DHS has learned several lessons from the initial demonstration period, despite limited implementation. The largest barrier to the demonstration involved multiple delays because of administrative changes and the pandemic, which have had a lasting impact on the ability of provider agencies throughout the state to staff and administer treatments and programs to Medicaid beneficiaries diagnosed with an SUD. Like other states, Illinois had to pivot its focus during the pandemic and has only recently been able to pass policies and begin new programs. However, the data overall are showing that Illinois is on the right path and, given more time with policies and programs in place, we believe that the impact of the demonstration on Medicaid beneficiaries will be resoundingly positive.

CPRD has offered three recommended actions for the demonstration extension: 1) address workforce challenges, 2) address structural factors that may drive differences in access and quality for specific racial and ethnic groups, and 3) better define recovery capital. First, as workforce shortages have plagued the service delivery system since the pandemic, CPRD recommends estimating the number of additional providers required to serve the Medicaid population and invest in additional workforce development initiatives as appropriate. Regarding structural factors that are driving race/ethnicity differences in access and quality of care, one potential solution to dismissal issues or cultural humility issues in contracted providers may be to a) require all providers to report their length of stay/engagement metrics by racial/ethnicity, and b) offer enhanced rates to providers that have a very low racial/ethnic disparities rates in such metrics. Additionally, technical assistance to agencies that have high disparities could be offered or beneficiary studies of experiences of racial/ethnic microaggressions during care could be conducted.

The full draft Preliminary Interim Evaluation Report for the initial demonstration approval period is provided in Attachment B. The CMS approved evaluation design for the initial five-year demonstration period also can be accessed at: <a href="https://www.medicaid.gov/medicaid/section-1115-demonstrations/downloads/il-behave-health-transform-appvd-eval-des-08132021">https://www.medicaid.gov/medicaid/section-1115-demonstrations/downloads/il-behave-health-transform-appvd-eval-des-08132021</a>.

## X. Evaluation Design Framework for the Demonstration Extension

In alignment with the new focus of the **Illinois Healthcare Transformation Section 1115 Demonstration** and the recommendations posed by the interim evaluation findings, Table 7 outlines the proposed preliminary evaluation plan design framework for the demonstration extension, including the goals, hypotheses, and possible measures for each proposed pilot. The evaluation design will consider and incorporate additional HEDIS, CAHPS, or other health outcome measures that data can track.

**Table 7. Proposed Preliminary Evaluation Plan** 

Initiative Initiative-Specific Goals Hypotheses Possible Measures

Overarching health equity goals (aligned with CMS's health equity priority areas):

1. Identify and assess causes of disparities, including the identification and revision of policies and operations that perpetuate health inequities in order to effectively close gaps in health and improve healthcare access, quality, and outcomes

Initiative	Initiative-Specific Goals	Hypotheses	Possible Measures
order to mo care and co 3. Create and unique nee 4. Offer cultur	sustain capacity within healthcare ds of the communities of Illinois rally and linguistically responsive c	tered decisions that will lead to be organizations with a workforce s	etter access to equitable
•	ety, and experiences rams to individuals and communit	ies resultina in improved access t	o care and services
Treatment for individuals with (SUD)	Increased rates of identification, initiation, and engagement in treatment.  Increased adherence to and retention in treatment.  Reductions in overdose deaths, particularly those related to opioid use.  Reduced use of EDs and inpatient hospital settings for treatment in cases where the utilization is preventable or medically inappropriate through improved access to other continuum of care services.  Fewer readmissions to the same or higher level of care where the readmission is preventable or medically inappropriate.  Improved access to care for physical health and behavioral health conditions among beneficiaries.	The demonstration will increase the percent of members referred to and engaging in SUD treatment.  The demonstration will increase the percent of members adhering to SUD treatment.  The demonstration will result in decreased opioid-related overdose deaths.  The demonstration will result in fewer ED visits for SUD in the member population.  The demonstration will reduce readmissions to the same or higher levels of SUD care.  The demonstration will increase the percentage of members with SUD who access care for physical health conditions.	Process:  Initiation and engagement in SUD treatment Initiation and engagement of SUD treatment  Access to preventive and ambulatory health services for adult Medicaid beneficiaries with SUD  Tobacco use screening and follow-up for people with alcohol or other drug dependence  Annual dental visits (SUD diagnosis)  Adolescent well-care visits (SUD diagnosis)  Prenatal and postpartum care timeliness (SUD diagnosis)  Prenatal and postpartum care (SUD diagnosis)  Prenatal and postpartum care (SUD diagnosis)  Outcome (stratified by race/ethnicity):  Percentage of beneficiaries with an OUD/SUD

diagnosis who used SUD services per month

Initiative	Initiative-Specific Goals	Hypotheses	Possible Measures
- meracive	William Specific Goals	- Trypotheses	Continuity of
			pharmacotherapy
			for OUD
			<ul> <li>Continuity of care</li> </ul>
			after inpatient or
			residential
			treatment for SUD
			Continuity of care
			after medically managed
			withdrawal from
			alcohol and/or
			drugs
			Opioid overdose
			deaths
			Use of opioids at
			high dosage in
			people without
			cancer per 1,000
			Medicaid
			<ul><li>beneficiaries</li><li>Concurrent use of</li></ul>
			opioids and
			benzodiazepines
			per 1,000 Medicaid
			beneficiaries
			ED utilization for
			SUD per 1,000
			Medicaid
			beneficiaries
			ED utilization for
			OUD per 1,000 Medicaid
			beneficiaries
			Inpatient stays for
			SUD per 1,000
			Medicaid
			beneficiaries
			<ul> <li>Inpatient stays for</li> </ul>
			OUD per 1,000
			Medicaid
			beneficiaries
			30-day     readmission for
			SUD treatment
Healthcare	Reorient the healthcare	Healthcare Transformation	Process:
Transformation	delivery system in Illinois	Collaboratives will increase	Completed SDOH
Collaboratives	around people and	access to services, decrease	assessments
	communities.	avoidable ED use and	HRSN service use
		hospitalizations, improve	CHW workforce
		maternal and infant health	trained and hired

Initiative	Initiative-Specific Goals	Hypotheses	Possible Measures
Justice-Involved Reentry	Address SDOH, improve care delivery at the local level and address racist structures that create disparate health outcomes.  Improve the coordination of care and supports available	outcomes, and improve health and quality of life.  Better coordination and supports for justice-involved	Outcome (stratified by race/ethnicity):  ED utilization  Hospital utilization and length of stay  HEDIS measures such as: use of preventive services (e.g., PCP visits) and use of SUD and/or BH services Health Outcomes (stratified by race/ethnicity):  Control and prevalence of chronic conditions such as asthma, diabetes, COPD, heart disease  Maternal and infant morbidity and mortality  Process:  Numbers of
	before and during transitions.	individuals to prepare for and assist in community integration will result in lower rates of recidivism, decrease ED utilization, increase use of preventive care, and improve health outcomes related to SUD and/or BH, as well as co-occurring conditions.	individuals auto enrolled HRSN service use Outcome: Recidivism rates ED utilization Employment rates HEDIS measures such as: use of preventive services (e.g., primary care visits) and use of SUD and/or behavioral health services
Violence Prevention and Intervention	Prevent violence, including gun violence, as well as reduce the health impacts of prolonged and chronic stress and trauma resulting from violence.	Community-led violence prevention initiatives, coupled with person-centered and trauma-informed case management and other services will reduce violence, including gun violence, and will reduce health effects of prolonged and chronic stress and trauma.	Process:  Violence Prevention Community Support team service use HRSN service utilization Outcome: Violence rates

Initiative	Initiative-Specific Goals	Hypotheses	Possible Measures
			Reports of chronic
			stress or trauma
Outreach and	To improve the health and	By coordinating primary care	Process:
Engagement	well-being of individuals in	services with a focus on	Service utilization
	underserved communities.	preventive health and culturally responsive	Patient hub     utilization
		enhanced care management	Outcome (stratified by
		services in underserved	race/ethnicity):
		communities, this program	ED utilization
		will increase access to	Hospital utilization
		services, decrease avoidable	and length of stay
		ED use and hospitalizations,	HEDIS measures
		and improve health and	such as: use of
		quality of life.	preventive services
			(e.g., primary care visits) and usage of
			SUD and/or
			behavioral health
			services
			Health Outcomes
			(stratified by
			race/ethnicity):
			Control and
			prevalence of chronic conditions
			such as asthma,
			diabetes, COPD,
			heart disease
			<ul> <li>Maternal and</li> </ul>
			infant morbidity
			and mortality
Community Health	To identify, recruit, train, and	Investments in CHW training	Process:
Worker Training	certify a workforce of CHWs who will serve in the	<ul><li>and certification will:</li><li>Increase access to</li></ul>	Number of CHWs     trained and
	communities where they live.	services through the	certified in the
		Healthcare	state
		Transformation	Number of trained
		Collaboratives, thus	and certified CHWs
		reducing avoidable ED use	working in the
		and hospitalizations,	Healthcare
		improve maternal and infant health outcomes,	Transformation Collaboratives
		other health outcomes,	Collaboratives     CHW retention and
		and enhance quality of	turnover rates
		life	within Healthcare
		Promote a pathway for	Transformation
		employment and career	Collaboratives
		development, which will	Outcome:
		increase job satisfaction	CHW caseloads
		and retention	and ED utilization

Initiative	Initiative-Specific Goals	Hypotheses	Possible Measures
Safety Net Hospital Health Equity Transformation Program	To ensure that vulnerable people and communities have access to quality healthcare.	• Bridge the gap between health-related social and medical needs, which will increase use of preventive care  Intentional investments in projects that reduce health disparities, advance health equity, improve access to providers of care, or the quality of healthcare services will improve the quality indicators of a hospital and improve the health outcomes in a community.	and hospitalization rates  CHW caseloads and maternal and infant outcomes Health Outcomes (stratified by race/ethnicity):  Control and prevalence of chronic conditions such as asthma, diabetes, COPD, heart disease  Maternal and infant morbidity and mortality  Process: Hospital quality indicators Outcome (stratified by race/ethnicity): ED utilization Hospitalization and length of stay HEDIS measures such as: use of preventive services (e.g., primary care visits) and SUD and/or BH services Health Outcomes (stratified by race/ethnicity): Control and prevalence of chronic conditions such as asthma, diabetes, COPD, heart disease Maternal and infant morbidity
Housing Support Services	To provide care coordination and other proven strategies to help people experiencing homelessness, or at risk of becoming homeless, to stay in stable and secure housing situations.	Coordinated and comprehensive housing support services will reduce the burden of chronic health conditions as well as reducing costs related to ED/hospitalizations and institutional care.	and mortality  Process:  HRSN service use Outcome:  Report of stable housing  Control and prevalence of

Initiative	Initiative-Specific Goals	Hypotheses	Possible Measures
			chronic conditions such as asthma, diabetes, COPD, heart disease ED utilization Hospital utilization and length of stay
Supported Employment Services	To promote an Illinois workforce that is sufficiently sized, diversified, culturally competent, and trained.	Coordinated and comprehensive employment support services will improve quality of life, mental health, and global functioning.	Process:      HRSN service use Outcome:     Employment rates     Service utilization     for mental health     related issues     Global function     assessment
Continuum of Care Licensure	To protect the welfare, safety, and rights of individuals with I/DD by establishing a model of care that can transition persons in a seamless and timely manner across the continuum.	Promote disability inclusion by addressing SDOH to increase the health and well-being of these Medicaid beneficiaries.  There will be a decrease in resident and family reports of administrative burden related to any transition as a result in a change in level of care needed.	Process:  • Employment Support Services usage • Transitions between locations Outcome: Resident/family report of administrative burden

## XI. Budget Neutrality over Current Demonstration Period (DY01 – DY05)

As mentioned in the Historical Program Overview, Section II, the overall start-up and implementation of the original 10 demonstration pilots (as listed on pages 2-3) were delayed due to a combination of circumstances, some unforeseen, within the state. In summary, those challenges were: a) significant overhaul of Illinois' managed care landscape into a single streamlined program, b) changes in Illinois' gubernatorial administration, and c) the designation of the COVID-19 PHE and related immediate priorities to address this crisis. Only four of the 10 original pilots were implemented to varying degree. As implementation of these four pilots began to ramp up, HFS experienced another unforeseen complication caused by an internal system edit to the state's Medicaid eligibility system that affected the department's ability to separately identify certain claims derived from the coverage authorized under the 1115 demonstration.

Thereby, certain 1115 derived services are being reimbursed as part of MCOs capitated payment. This change did not affect services provided to demonstration enrollees. The impact of this generally routine eligibility system edit on 1115 claiming was not fully realized until the third year (i.e., mid-2020) of the currently approved demonstration period, as reported to CMS. Since identifying the issue, HFS has worked diligently to fully assess and develop a solution to the claiming issue going forward with the extension of the demonstration that will be discussed further below. However, while the current

claiming system edit is still in effect, HFS has used alternative approaches to extract available enrollment and expenditure data for the current demonstration approval period. Data were pulled from the HFS Enterprise Data Warehouse (EDW) using a known set of identifiers for the providers (Provider Type 75), the Participants (OBRA Code RB, RC, or RD) and the Pilot service procedure (HCPCS Code H0006, H0012, or H2014). To confirm the claim was valid, the delivering provider NPI was checked against a known set of Eligible Provider Participating in the Pilots.

#### **SUD Case Management Pilot**

The current approved budget neutrality "without waiver" capped enrollment for each demonstration year. HFS was able to extract some data on the unduplicated number of individuals who received a service under this pilot and cost data when certain service procedure codes were applied in alignment with the benefit. The claims data reviewed allowed a calculation of individuals by unique ID but did not support a calculation of member months for a per person, per month (PMPM) assessment.

**Table 8. SUD Case Management Enrollment and Funding Levels** 

	<u>_</u>	
Demonstration Year (DY)	Estimated 1115 Enrollees Who Received SUD Case Management	Estimated 1115 Expenditures SUD Case Management
DY01	351	\$1,067
DY02	1,008	\$3,645
DY03	911	\$75,367
DY04	1,054	\$196,139
DY05	1,054	\$196,139

Though the above enrollment and expenditure data do not lend to a traditional "without waiver" versus "with waiver" comparative approach to budget neutrality, we believe the data does soundly suggest that this 1115 pilot did not exceed the expected "without waiver" ceiling for the current demonstration period. The state stayed well within the established STC enrollment limits that ranged from 2,040 in DY1 up to 2,835 enrollees in DY5. Per the approved STCs, the "without waiver" ceiling for this pilot just for demonstration year one was expected to be \$3,236,746 (this number is based on the full enrollment limit of 2,040 enrollees or 24,480 member months at the "without waiver" PMPM cost of \$132.22). Because of the limited ability to fully implement this pilot as discussed, the total estimated five-year cost of \$472,357 (totaling the above annual estimated costs) is far lower than the level of spending that was anticipated for the demonstration pilot. Thereby, though not a traditional PMPM budget neutrality calculation, it does align with the intended nature of budget neutrality in that is indicates that the expenditures were no more than expected federal Medicaid outlays.

#### Peer Recovery Support Services Pilot

The approved budget neutrality "without waiver" authorized capped enrollment for each demonstration year. The implementation of this pilot occurred nearly concurrent to the effective date of the HFS eligibility system edit that limited the separate identification of 1115 specific service costs. Consequently, no claims data or utilization data could be identified in the MCO data set examined for the initial five-year demonstration period. Because payment for peer recovery support services happened through capitated MCO payments, the level of spending is expected to be within the parameters of the STC PMPM without waiver expenditure ceilings for this pilot, which ranged from \$162.50 in DY1 up to \$173.83 in DY5. Enrollment also was limited because of implementation

challenges; however, the claims data reviewed allowed identification of unduplicated person counts by unique ID. The state stayed well within the established enrollment limits as reflected in Table 9.

**Table 9. Peer Recovery Support Services Enrollment Levels** 

Demonstration Year (DY)	Estimated "Without Waiver"	Estimated 1115 Enrollees that
	Enrollee Limit per STCs	Received Peer Recovery Support
DY01	160	23
DY02	240	38
DY03	240	54
DY04	320	47
DY05	320	47 (estimated)

Although the data do not permit a traditional PMPM budget neutrality calculation, the limited implementation of this pilot, along with the level of funding for MCO capitation payments, suggests that this pilot did not exceed expected federal Medicaid outlays for current the demonstration period.

#### **Clinically Managed Withdrawal Management Services Pilot**

The current approved budget neutrality "without waiver" capped enrollment for each demonstration year. The implementation of the HFS eligibility system edit similarly affected the ability to develop a traditional "without waiver" versus "with waiver" comparative approach to budget neutrality. The limited implementation of this demonstration pilot was compounded by low beneficiary take-up of this 1115 service. Minimal expenditures are reported on the MBES/CBES CMS 64 for the first two demonstration years as ramp up was starting just before the effective date of the eligibility system edit. Those expenditures are reported in Table 10. HFS was able to extract data on the unduplicated number of individuals who received a service under this pilot as reflected in the below table. The claims data reviewed allowed identification of persons by unique ID but did not support a calculation of "member months." Further, the expenditures reported on the MBES/CBES CMS 64 were too limited to produce a traditional PMPM assessment.

**Table 10. Clinically Managed Withdrawal Management Services Enrollment and Funding Levels** 

Demonstration Year (DY)	Estimated Number of 1115 Enrollees that Received Withdrawal Management Services	1115 Expenditures Reported on CMS 64 as of Qtr 1/2023
DY01	15	\$1,003
DY02	45	\$3,620
DY03	8	\$0
DY04	1	\$0
DY05	1	\$0

While the above enrollment and expenditure data does not lend to a traditional without waiver versus with waiver comparative approach to budget neutrality, we believe they do suggest that this 1115 pilot did not exceed the expected without waiver ceiling for the current demonstration period. Per the approved STCs, the without waiver ceiling for this pilot just for DY1 was expected to be \$25,947,000 (this number is based on the full enrollment limit of 3,875 enrollees or 46,500 member months at the DY1 PMPM cost ceiling of \$558.00). Although the data do not permit a traditional PMPM budget neutrality calculation, the limited implementation of this pilot, along with the level funding for MCO

capitation payments, suggests that this pilot did not exceed expected federal Medicaid outlays for current the demonstration period.

#### **SUD IMD Pilot**

The aforementioned system edits similarly affected HFS' ability to develop a traditional "without waiver" versus "with waiver" comparative approach to budget neutrality. Expenditures are reported on the MBES/CBES CMS 64 for the first three demonstration years, but these expenses do not reflect full implementation of this service initiative based on the reporting issues. The expenditures in Table 10 are derived from HFS EDW fee-for-service and encounter claims that had certain procedure codes that aligned with the SUD criteria. HFS was able to extract data on the unduplicated number of individuals who received a service under this pilot (see Table 11). The claims data reviewed allowed identification of individuals by unique ID but did not support a calculation of member months. Further, the expenditures reported on the MBES/CBES CMS 64 were too limited to produce a traditional PMPM assessment.

**Table 11. Estimated SUD IMD Enrollment and Funding Levels** 

Demonstration Year	Estimated Number of 1115	Estimated "With Waiver"
(DY)	Enrollees that Received	Expenditures
	SUD IMD Services	(total computable)
DY01	1,581	\$ 5,355,026
DY02	2,323	\$ 10,745,703
DY03	4,051	\$ 20,902,571
DY04	4,110	\$ 22,855,131
DY05	1,989	\$ 9,416,253

Though the above enrollment and expenditure data do not lend to a traditional "without waiver" versus "with waiver" comparative approach to budget neutrality, we believe the total estimated cost of \$69,274,684 did not exceed the expected "without waiver" expenditure levels approved for the current five-year demonstration period.

#### **Program Adjustments for the Extension**

As indicated above, HFS has assessed the full reach of the current eligibility system edit as it pertains to the HRSN benefits proposed for the 1115 extension of this demonstration. Learning from early implementation challenges, HFS is implementing the following steps to ensure data are captured, tracked, and available for reporting in accordance with CMS's expectations for budget neutrality:

- Recipient Data Base (RDB): Clients eligible for the demonstration will be flagged on the RDB with begin and end dates denoting their eligibility for the demonstration.
- Provider Enrollment (PE): Providers participating in the waiver will be enrolled in the PE system with the services they are eligible to provide under the demonstration.
- Edits in the system will be configured to allow the providers eligible to provide the demonstration services to bill for those services and the claims will be flagged in the system as demonstration services for federal reporting.
- MCO reporting will include members eligible for the demonstration so the MCOs can ensure they are receiving the services as part of their care coordination.

HFS will closely monitor claims upon effectuation of these eligibility system edits to ensure no further programming edits may be needed, though none are foreseen at this time.

## XII. Budget Neutrality for the Demonstration Extension (DY06 – DY10)

In accordance with other CMS 1115 approvals with HRSN related authorities, HFS is requesting a hypothetical budget neutrality methodology for the HRSN service and infrastructure initiatives to be implemented over the extension period. CMS's articulated budget neutrality principles indicate that when expenditure authority is provided for coverage of populations or services that the state could have otherwise provided through its Medicaid state plan or other title XIX authority (such as a waiver under section 1915 of the Act), or when a "without waiver" spending baseline for certain "with waiver" expenditures is difficult to estimate because of variable and volatile cost data resulting in anomalous trend rates, CMS generally considers these expenditures to be "hypothetical," such that the expenditures are treated as if the state could have received federal financial participation (FFP) for them absent the demonstration. Hypothetical expenditures, therefore, do not necessitate savings to offset the expenditures on those services.

The HRSN pilot initiatives and the Cook County DSH/Community Reinvestment Pool proposed for this demonstration extension aligns with CMS' parameters for hypothetical treatment. These initiatives will provide coverage or support the provision of clinically appropriate HRSN services to Medicaid eligibles. These initiatives are central to testing new approaches to help reimagine healthcare delivery to address health disparities and build sustainable equity models for healthcare delivery. As alluded to in Section II of this application, HFS' overall vision for this healthcare transformation effort is being driven by an unprecedented multifaceted restructuring that addresses critical gaps in both service and infrastructure across Illinois' healthcare system. The below annual, aggregate spending estimates for each demonstration year (i.e., DY6 through 10) reflect total costs to implement all benefit service initiatives.

HFS is similarly requesting hypothetical (i.e., "pass-through") expenditures to implement the legislatively directed continuum of care license and the Cook County DSH/Community Reinvestment pool. Benefit service estimates are derived from historical Medicaid state plan expenditures and actuarily appropriate evidence-based econometric methodologies to determine the budget neutrality expenditure limits for the hypothetical expenditures to implement the nine service and infrastructure SDOH pilots, as well as for the proposed hypothetical cap for the provision of the HRSN services. Total estimated expenditures to implement all program initiatives as described in this extension proposal are listed below. These expenditure estimates reflect total costs for the approximate 400,000 Medicaid-eligible individuals who will be enrolled in each year of the proposed demonstration extension period as mentioned in application Section IV.

Table 12. Projected Expenditures for Proposed 1115 Services

	DEMONSTRATION YEARS (DY)										
1115 Initiatives	DY 06	DY 07	DY 08	DY 09	DY 10	5-YEAR TOTALS					
SUD Case	\$7,582,856	\$7,924,141	\$8,280,742	\$8,653,326	\$9,042,890	\$41,483,955					
Management											
SUD Services in	\$22,810,135	\$23,836,610	\$24,909,274	\$26,030,189	\$27,201,546	\$124,787,755					
IMD											
Justice-	\$47,115,847	\$92,317,613	\$115,766,286	\$127,696,645	\$140,466,310	\$523,362,701					
Involved											
Community											
Reintegration -											
Transitioning											

from						
Incarceration						
HRSN	\$176,074,473	\$126,177,738	\$152,940,779	\$179,908,084	\$199,664,459	\$834,765,533
Infrastructure						
HRSN Services	\$697,922,016	\$715,007,183	\$866,664,412	\$1,019,479,142	\$1,131,431,937	\$4,430,504,690
Cook County	\$331,000,000	\$331,000,000	\$331,000,000	\$331,000,000	\$331,000,000	\$1,655,000,000
Community						
Reinvestment						
Pool						
Continuum of	\$56,191,914	\$58,720,550	\$61,362,975	\$64,124,309	\$67,009,903	\$307,409,650
Care						
TOTAL	\$1,338,697,241	\$1,354,983,835	\$1,560,924,469	\$1,756,891,694	\$1,905,817,045	\$7,917,314,284

## XIII. Waivers and Expenditure Authorities

#### **Waiver Authority**

The state is requesting the waivers listed in Table 12 under authority of section 1115(a)(1) of the Social Security Act to enable Illinois to implement the demonstration extension:

**Table 13. Requested Waivers** 

Section 1902 Provisions Proposed for Waiver	Rationale
Section 1902(a)(1) – State wideness	To enable Illinois to implement waiver elements
	on a regional and/or county basis
Section 1902(1)(10)(B) Amount, Duration, and	To enable Illinois to provide different services or
Scope and Comparability	interventions in various regions of the state and
	for different populations with the goal of directly
	addressing issues that affect health disparities
	and increase health equity
Section 1902(a)(23) Freedom of Choice	To the extent necessary to require default
	enrollment of the justice-involved populations
	into selected managed care entities
Section 1902(a)(13)(A) (insofar as it incorporates	To exempt Illinois from making DSH payments to
Section 1923) DSH	otherwise qualified institutions in cases where
	DSH funds are redirected toward approved
	Healthcare Transformation Collaborative
	activities focused on health equity

#### **Expenditure Authority**

Under the authority of section 1115(a)(2) of the Social Security Act, we request authorization for costs not otherwise matchable as expenditures under section 1903 of the Social Security Act:

- 1. Payments directly to Healthcare Transformation Collaboratives and to the Outreach and Engagement Initiative for activities not traditionally included as Medicaid State Plan services to advance health equity and build capacity in underserved areas
- 2. Payments to support Violence Prevention and Intervention community-led activities not traditionally included as Medicaid state plan services to advance health equity and improve safety in Illinois communities

- 3. Services provided by continuum of care licensed facilities
- 4. Payments to cover infrastructure spending as part of the state's HRSN framework, including technology, development of business or operational practices, workforce development, and outreach, education, and stakeholder convening, including expenditure authority to cover Community Health Worker (CHW) training, certification, and recruitment activities not traditionally included as Medicaid state plan services to advance health equity, promote individual meaningful employment, and expand the workforce that provides high-quality care and services to Medicaid-eligible Illinoisans
- 5. Payments to cover the HRSN activities implemented under the Cook County Community Reinvestment Pool (Redirected DSH)
- 6. Payments to support projects identified through the Safety Net Hospital Health Equity Transformation Program
- 7. Services provided in residential and inpatient treatment settings that qualify as an institution for mental disease (IMD)
- 8. Substance Use Disorder (SUD) case management services
- 9. The following services to address HRSN:
  - Housing Support
  - Medical Respite
  - Food and Nutrition
  - Employment Assistance
  - Violence Prevention and Intervention
  - Non-Medical Transportation
  - o Justice-Involved Community Reintegration: Transitioning from Incarceration
  - Community Reintegration: Transitioning from Institutions

#### XIV. Public Notice and Public Comment Process

#### **Post-Award Public Meeting Forums**

Illinois uses the MAC as its Post-Award Forum. These committee meetings are accessible to the public and notices, agendas, and meeting minutes are posted on the HFS website. Notices are posted at least 30 days prior and include the date, time, and location of the meeting. Since the COVID-19 pandemic, virtual meetings occurred via WebEx in accordance with CMS guidance, though the 2020 and 2021 post-award annual meetings were deferred to address the urgent priorities of COVID-19 as well as due to the pilot implementation delays discussed under the "Historical Overview" section of this proposal. Illinois resumed its annual post-award meeting using the above-described MAC process and held its latest post-award forum on May 12, 2023.

#### <u>Public Notice and Input Process for Demonstration Extension</u>

In accordance with federal public notice requirements listed at 42 CFR 431.408, Illinois completed its state public notice and comment period as follows:

Illinois published an abbreviated public notice in the Illinois Register in accordance with the state's Administrative Procedure Act on May 12, 2023, informing the public that the proposed draft extension application and other related public notice materials were available for review and public input from May 12, 2023 through June 12, 2023. The abbreviated public notice provided a summary description of the proposed demonstration extension, the location and times of the two or more public hearings, and the active link to the public notice and draft application documents available for comment on the state's

designated section 1115 webpage available here:

https://hfs.illinois.gov/medicalproviders/cc/1115demonstrationwaiverhome.html. The full public notice and the tribal notice were similarly sent via email to applicable listserv groups and also published on the state's 1115 webpage on May 12, 2023. All public notice documents are included under Attachment 3 below.

Illinois held three public hearings, two in-person hearings and one audio only public hearing. Federal requirements outline that two public hearings must be minimally held, with one of the two hearings offering telephonic and/or web conference capabilities. To facilitate the ability of participants to provide open feedback during the public hearings without technology challenges, the state decided to exercise the flexibility to conduct two in-person only public hearings, and an additional third hearing via conference call only. The public hearings were held as follows:

- The first public in-person hearing was held on May 19, 2023, from 1:00 pm to 3:00 pm (central) at the Illinois Department of Transportation, Hanley Building Conference Center, in Springfield, Illinois. Seven individuals attended in person and provided comments that are summarized under the "report of issues" section below.
- The second in-person public hearing was held on May 22, 2023, from 10:00 am to 12:00 pm (central) at the University of Illinois Chicago, College of Pharmacy, in Chicago, Illinois. Nineteen individuals attended in person and provided comments that are summarized under the "report of issues" section below.
- The third virtual public hearing was held on May 25, 2023, from 10:00 am to 12:00 pm (central) via WebEx. 140 individuals registered their attendance for the audio conference. The audio hearing was recorded for documentation and note keeping purposes. Comments provided during the hearing are summarized under the "report of issues" section below.

Illinois received comments from 98 commenters representing various health and social service provider organizations, units of local and state government, and community and consumer advocacy organizations and representatives. Many commenters addressed more than one component or aspect of the demonstration extension in their comment submissions. There was a total of 241 distinct themes or viewpoints of the comments provided across the 98 commenters who attended a public hearing and/or submitted written comments through the designated HFS mailbox. All commenters generally supported the overall demonstration extension proposal; with 4 commenters expressing opposition to certain program features described in the draft application. Additionally, certain commenters created a "template" public comment response for submission by similar stakeholders. In summary, the majority of the comments requested clarifying or additional information pertaining to operationalizing the demonstration, broadening the proposed HRSN benefits, or expanding the proposal to include additional benefits or services. As described below, HFS did revise certain components of the application for clarity in response to the public comments. The most significant application change made in response to the public comments was HFS broadened the "food and nutrition services" benefit outlined in Table 4 above to be as expansive as CMS has approved across the spectrum of other state section 1115 programs implementing HRSN services. The report of the themes and issues raised by the public comments and how Illinois considered the comments in the final demonstration extension application submission for CMS is outlined below.

**Table 14: Public Comment Statistical Trends** 

Trend/Themes	Count
Total Commenters	98

Trend/Themes	Count
Total Distinct Comments (across all Trends/Themes/Program	241
Components)	
Theme Categories across all Comments	6
Theme 1: Expanding Scope of HRSN Benefit	56
<ul> <li>Theme 2: Medicaid Enrollee Eligibility/ Benefit Eligibility</li> </ul>	40
Theme 3: Provider-related Provisions	21
Theme 4: Workforce and/or Infrastructure	23
Theme 5: Support, with no Specific Feedback	34
Theme 6: Questions or Comments about Program	67
Implementation	
Comments by Specific Program Component	
Housing	53
<ul> <li>Food and Nutrition</li> </ul>	38
<ul> <li>General Support (not theme specific)</li> </ul>	34
<ul> <li>Community Reintegration (Justice Involved Reentry Services)</li> </ul>	28
SUD IMD/SUD Case Management	25
Transportation	19
HTC Programs	14
Equity / Reducing Health Disparities	18
Delivery System (managed care vs. FFS)	8
Comments Opposed to a Specific Demonstration Component	4
Total Comments by Program Component:	241

#### **Summary Overview of Public Comments:**

#### Theme 1: Expanding HRSN Descriptions

Commenters expressed overwhelming support for the demonstration with a significant portion of the comments providing suggestions to expand more and beyond the priority HRSN focus of the demonstration extension. Many comments provided commentary as to the critical need for the proposed demonstration services, as well as other types of services, to address the long-standing systemic issues that led to the current state of population disparity. These comments underscore the importance of this demonstration extension in helping Illinois achieve am truly equitable healthcare system. However, many of the requests to expand to other services were beyond the scope of the HRSN initiative. HFS did expand certain benefits that we believe align with both CMS' HRSN approval parameters to date and HFS' HRSN goals and priorities as described below.

Food and Nutrition Services – All commenters expressed support for the food and nutrition benefit. A majority of the commenters that expressed support for the food and nutrition benefit also expressed the need for a more expansive benefit to serve the priority needs of Illinois Medicaid beneficiaries and their families. Commenters specifically identified other state section 1115 approvals by CMS (e.g., CA, NC, OR, MA) that were more expansive to include coverage of the beneficiaries' families, medically tailored groceries, and to provide up to 12 months of coverage (instead of six months) for nutrition services. Other comments pertaining to nutrition services suggested encouraging use of local food purchasing, permitting food prescriptions, or having an unlimited food benefit. HFS carefully considered the comments and weighed the ability to implement a fuller food and nutrition benefit and determined that we would expand

the benefit to additionally include provision of food and nutrition supports for up to 12 months, food prescriptions, and inclusion of household/family members in certain circumstances.

- Housing (medical respite, tenancy supports) Services All commenters expressed support for the housing benefit. Several conveyed the importance of housing supports (along with food supports) as being critical to achieving true equitable healthcare. Several comments also suggested ways to broaden the eligibility criteria and/or scope of the housing benefit and/or raised questions or offered considerations for operationalizing the housing benefit upon CMS approval. Several commenters offered a list of suggested services to include in the housing benefit. Upon review, HFS determined that many of the services listed were already part of the proposed housing benefit but were either phrased in a slightly different manner or encompassed under a listed category of housing services. Thereby, HFS did not make any changes to the housing services as listed under Table 4 above. Some comments suggested broadening the housing benefit to permit "room and board" services that are similar to those CMS has articulated in other state 1115 HRSN approvals as being excluded 1115 HRSN demonstration services. HFS did not accept these suggestions accordingly.
- Justice Involved (reentry) Services All commenters expressed support for the justice involved (reentry) benefit; with several posing questions or requesting additional information pertaining to operationalizing the justice-involved (reentry) benefit upon CMS approval. Other comments requested changes to the proposed benefit that were already envisioned within the scope of the reentry benefit, such as statewide implementation and involving justice-involved youth. HFS revised the description of the justice involved pilot (Pilot Initiative No. 2 described above) to clarify that the benefit is also intended to be implemented for justice involved youth. HFS clarified in the application that the pilot will be implemented in phases, starting with initial implementation in Cook County based on their readiness to implement the pilot initiative building on from lessons learned and successes gleaned from an early similar (non-federal) test-initiative. Once implementation is established in Cook County, allowing for replication and adaptation in other carceral settings, the justice-involved (reentry) benefit will be rolled-out to eligible adults and youth in other carceral settings.
- SUD Treatment for Individuals in IMD/SUD Case Management All commenters expressed support for the SUD benefits and most raised questions pertaining to "combining" the IMD and SUD case management benefits into one single SUD service. Other comments raised concerns about ensuring that behavioral health services provided under the demonstration includes SUD. HFS clarified in the final application that Pilot Initiative No. 7 is not combining these services into one service. Under the current 1115 approval, SUD treatment for individuals in IMD and SUD case management offered for diversion from the criminal justice system into treatment are two separate pilot programs. Under the revamped demonstration program design, both SUD service pilots were combined into one focused SUD pilot program (i.e., Pilot Initiative No. 7) that will continue to offer the two separate SUD benefits as currently approved. HFS revised the pilot description to clarify that the two SUD services are not being combined and are being continued as two separate SUD benefits under one pilot. HFS also revised the application to clarify that "behavioral health" is being used comprehensively to encompass mental health (behaviors that affect mental and physical well-being) and SUD. Other comments offered suggestions for broadening the benefit but HFS determined that these program changes were beyond the intended targeted focus of the SUD pilot.

Non-medical Transportation – All commenters expressed support for the transportation benefit, with one commenter requesting to expand the benefit to include trips to CBOs to obtain necessary HRSN support services. Upon review, HFS concurred with that suggestion and revised the benefit as listed under Table 4 above to include this service. Other comments raised questions pertaining to operationalizing the benefit which HFS will address through its preplanning and readiness activities for the demonstration.

#### Theme 2: Medicaid Enrollee Eligibility/Benefit Eligibility

Several commenters raised questions about the eligibility of individuals for the demonstration services or to receive certain HRSN services. For example, comments questioned whether individuals with certain health conditions (e.g., cerebral palsy, hearing loss, or vision loss) would be eligible for the demonstration. Other comments offered suggestions for eligibility criteria for the HRSN services. None of the conditions raised in this category of comments were eligibility criteria listed in the draft application. HFS reiterates that eligibility for the proposed HRSN services is fully outlined in Table 4 above. We further clarify that an individual is not limited in eligibility for HRSN services – eligible individuals will be able to receive any combination of HRSN services as determined clinically appropriate by providers. HFS revised application section V above to clarify and reiterate that the HRSN demonstration services will be offered to all Medicaid state plan populations enrolled in managed care as determined clinically appropriate by their Medicaid providers. Once approved, the HRSN services will be provided as part of the eligible individuals' Medicaid benefit.

There was a subset of comments that questioned or expressed concern that individuals enrolled in Illinois Medicaid that have an I/DD would not be eligible for the proposed HRSN services. HRSN services will be available to individuals with I/DD who are enrolled in managed care who meet the eligibility needs criteria defined in Table 4. In response to the public comments, HFS clarified in the housing benefit that I/DD is one of the "needs" criteria for eligibility for housing supports.

There were also a few comments urging the HRSN services be provided equally under FFS to Medicaid beneficiaries. As the Illinois Medicaid program is almost exclusively managed care, HFS would need to review and assess the ability to accommodate an expanded FFS structure. No application changes were made in response to these comments, but HFS will consider this as part of our implementation planning with stakeholders.

#### Theme 3: Provider-related Provisions

Several commenters raised questions or offered suggestions pertaining to the inclusion of non-traditional Medicaid providers, community-based organizations, community health workers, etc. in the demonstration to provide the HRSN services and obtain payment. Other commenters questioned whether certain provider types, like occupational therapists, were included in the proposed demonstration. HFS clarifies that both non-traditional Medicaid providers that offer HRSN services and traditional Medicaid providers will be part of the demonstration. No existing Medicaid provider type is excluded from demonstration participation and offering clinically appropriate HRSN services to program beneficiaries once CMS approved. HFS is preparing to engage across stakeholders and providers to collaborate on partnerships to facilitate the provision of the HRSN demonstration services upon CMS approval. No application changes were made in response to these comments.

#### Theme 4: Workforce and/or Infrastructure

Several comments offered support for the demonstration with questions or suggestions pertaining to ensuring the state has appropriate infrastructure to support the standing up of the HRSN demonstration

services. Some of the comments spoke about funding allocations, payment rates, technology/data systems, capacity building, alignment across service programs, and network development to support providing the HRSN services. HFS will be beginning its pre-planning steps for readiness to implement the demonstration services over the next few months and will be working across sister agencies and stakeholders to work through the infrastructure supports necessary to implement the demonstration extension. These operational details will be included in the protocols that are required by CMS post-approval of the demonstration extension. HFS made a few minor application revisions for clarity in response to certain comments, but otherwise the majority of these comments will be considered and addressed by HFS as part of the planning activities for the development of the operational processes that will govern demonstration implementation. HFS will utilize stakeholder/public engagement meetings to provide updates as proposed operational processes/protocols are developed in partnership with stakeholder partners.

#### Theme 5: Support, with no Specific Feedback

Several comments just offered support for the proposed demonstration extension without further feedback. No application changes were made in response to these comments.

#### Theme 6: Questions or Comments about Program Implementation

Several comments offered support for the demonstration with operational questions or were silent as to whether they supported the demonstration and just posed questions pertaining to how the benefits or pilot programs would be operationalized by the state upon CMS approval. A subset of these comments inquired about the relation of the current HTC Collaboratives under the demonstration once CMS-approved, and how would these programs operate to provide the section 1115 HRSN services. As described above under application section VI, the HTCs will operate under the demonstration in the same manner as currently authorized to provide HRSN services. As mentioned previously, HFS will be beginning its pre-planning steps for readiness to implement the demonstration services over the next few months and will be working across sister agencies and stakeholders to work through the operational details that would be required by CMS post-approval of the demonstration extension. HFS will follow up through public stakeholder meetings as proposed operational processes/protocols are developed in partnership with stakeholder partners. HFS made a few minor application revisions for clarity in response to certain questions raised, but otherwise the majority of these comments will be considered and addressed by HFS as part of the planning activities for the development of the operational processes that will govern demonstration implementation.

#### Other Public Comments:

Opposed/Concern: Three comments raised concern about the DSH/Community Reinvestment Pool component of the demonstration extension. The comments raised questions about other safety net hospitals being able to obtain their expected full DSH allotment or being able to revert the pool back to the traditional DSH payment structure for Cook County HHS. As explained under application section VI, item C, all aspects of the annual DSH allotment and hospital specific DSH payments made to qualifying Illinois hospitals will remain unchanged. The DSH/Community Reinvestment Pool component pertains to Cook County HHS only given the significant inequities that persist in Cook County. This pool will not be implemented to impact any other safety net hospital and is a voluntary component of the demonstration that can be reverted back to the traditional DSH payment if there are implementation challenges upon CMS approval or is otherwise determined to be unnecessary to achieve the demonstration's goals. A fourth commenter raised opposition to the Continuum of Care Pilot described under application

section VII. Concerns were raised about the pilot encouraging institutionalization as compared to community integration for people with disabilities and being in opposite to the HRSN goals of the proposed demonstration extension. As described above, the state is legislatively directed to request from CMS a "waiver pursuant to the federal Social Security Act" to define the requirements for a continuum of care facility licensure, to establish a process for receiving and maintaining such a license, and to establish an alternative budget-neutral reimbursement approach for adopting continuum of care facility licensure. HFS intends to implement this pilot in compliance with the CMS home and community-based settings criteria and in alignment with the overall goals of the demonstration for equitable healthcare to all Medicaid beneficiaries. No application changes were made in response to these comments.

- Health Equity There were several comments that spoke generally about the importance of the proposed HRSN services in addressing structural inequities and offered suggestions to ensure that "equity" is being implemented and measured to track progress in meeting intended goals. For example, one commenter requested that the state adopt or include a health equity plan for the demonstration. Another commenter suggested certain quality measures for evaluation. HFS will consider this feedback as part of the planning activities for the development of the operational processes that will govern demonstration implementation. No application changes were made in response to these comments.
- Miscellaneous Comments: There were several comments provided by child advocates requesting that early care and education programs for children and newborns be included as a linkage to HRSN demonstration services. Upon consideration, these types of programs are not within the HRSN parameters upon which the proposed demonstration extension was developed in accordance with CMS guidance. Further, the Medicaid benefit of early and periodic screening, diagnostic, and treatment (EPSDT) services provides comprehensive and preventive health care services for all children under age 21 who are enrolled in Medicaid and would be available to address the needs of these child populations. No application changes were made in response to these comments.

# Attachment A: Budget Neutrality Worksheet

## 5 YEARS OF HISTORIC DATA

SPECIFY TIME PERIOD AND E	LIG	IBILITY GRO	OUP	DEPICTED:							
SUD Case Management		HY 1		HY 2		HY 3		HY 4		HY 5	5-YEARS
TOTAL EXPENDITURES	\$	1,067	\$	3,645	\$	75,367	\$	196,139	\$	196,139	\$ 472,357
ELIGIBLE MEMBER MONTHS		3,939		11,293		10,735		12,379		12,379	
PMPM COST	\$	0.27	\$	0.32	\$	7.02	\$	15.84	\$	15.84	
TREND RATES						ANNUAL CHANGE					5-YEAR AVERAGE
TOTAL EXPENDITURE ELIGIBLE MEMBER				241.61%		1967.68%		160.25%		0.00%	268.21%
MONTHS				186.73%		-4.94%		15.31%		0.00%	33.15%
PMPM COST				19.14%		2075.13%		125.69%		0.00%	176.54%
Peer Recovery Support		HY 1		HY 2		HY 3		HY 4		HY 5	5-YEARS
TOTAL EXPENDITURES		N/A		N/A		N/A		N/A		N/A	\$ -
ELIGIBLE MEMBER MONTHS		264		445		643		556		556	
PMPM COST		NA		NA		NA		NA		NA	
TREND RATES						ANNUAL CHANGE					5-YEAR AVERAGE
TOTAL EXPENDITURE ELIGIBLE MEMBER				NA		NA		NA		NA	NA
MONTHS PMPM COST				68.46% NA		44.56% NA		-13.55% NA		0.00% NA	20.46% NA
Withdrawal Managmement		HY 1		HY 2		HY 3		HY 4		HY 5	5-YEARS
TOTAL EXPENDITURES	\$	1,003	\$	3,620	\$	-	\$	-	\$	-	\$ 4,623
ELIGIBLE MEMBER MONTHS		31		81		15		2		2	
PMPM COST	\$	32.79	\$	44.56	\$	-	\$	-	\$	-	
TREND RATES						ANNUAL CHANGE					5-YEAR AVERAGE
TOTAL EXPENDITURE ELIGIBLE MEMBER				260.92%		-100.00%		NA		NA	-100.00%
MONTHS PMPM COST				165.57% 35.90%		-80.96% -100.00%		-86.44% NA		0.00% NA	-48.83% -100.00%
Residential & Inpatient Treat		HY 1		HY 2	_	HY 3	,-	HY 4	_	HY 5	 5-YEARS
TOTAL EXPENDITURES	\$	5,355,026	\$	10,745,703	\$	20,902,571	\$2	22,855,131	\$ 9	9,416,253	\$ 69,274,684
ELIGIBLE MEMBER MONTHS		2,161		3,184		6,379		6,646		2,867	
PMPM COST	\$	2,478.03	\$	3,374.91	\$	3,276.78	\$	3,438.93	\$	3,284.36	
TREND RATES						ANNUAL CHANGE					5-YEAR AVERAGE
TOTAL EXPENDITURE ELIGIBLE MEMBER				100.67%		94.52%		9.34%		-58.80%	15.15%
MONTHS PMPM COST				47.34% 36.19%		100.35% -2.91%		4.19% 4.95%		-56.86% -4.49%	7.32% 7.30%

		DEMONST	TRATION WITHO	UT WAIVER	(WOW) BUDGET P	ROJECTION: COV	ERAGE COSTS FO	OR POPULATIONS	3	
ELIGIBILITY GROUP	TREND RATE 1	MONTHS OF AGING	BASE YEAR DY 00	TREND RATE 2	DEMONSTRATION DY 06	YEARS (DY) DY 07	DY 08	DY 09	DY 10	TOTAL WOW
SUD Case Manag Pop Type:	<u>jement</u> Hypothetical									
Eligible Member Months				0.0%	33,296	33,296	33,296	33,296	33,296	
PMPM Cost Total Expenditure				4.5%	\$ 227.74 \$ 7,582,856	\$ 237.99 \$ 7,924,141	\$ 248.70 \$ 8,280,742	\$ 259.89 \$ 8,653,326	\$ 271.59 \$ 9,042,890	<b>\$</b> 41,483,955
SUD Services in Pop Type:	IMD Hypothetical									
Eligible Member Months PMPM Cost Total Expenditure			6,646 \$ 3,284.36	0.0% 4.5%	-1-1-	6,646 \$ 3,586.61 \$ 23,836,610	6,646 \$ 3,748.01 \$ 24,909,274	6,646 \$ 3,916.67 \$ 26,030,189	6,646 \$ 4,092.92 \$ 27,201,546	\$ 124,787,755
Justice Involved	Community Re	eintegration	- Transitioning	from Incar	ceration					
Eligible Member Months					28,549	53,530	64,236	67,804	71,373	
PMPM Cost Total Expenditure				4.5%	\$ 1,650.34 \$ 47,115,847		\$ 1,802.21 \$ 115,766,286		\$ 1,968.06 \$ 140,466,310	<b>\$</b> 523,362,701
HRSN Infrastruct Pop Type:	ture Hypothetical									
Eligible Member Months										
PMPM Cost Total Expenditure					\$ 176,074,473	\$ 126,177,738	\$ 152,940,779	\$ 179,908,084	\$ 199,664,459	<b>\$</b> 834,765,533
HRSN Services Pop Type:	Hypothetical									
Eligible Member Months										
PMPM Cost Total Expenditure					\$ 697,922,016	\$ 715,007,183	\$ 866,664,412	\$1,019,479,142	\$1,131,431,937	\$ 4,430,504,690
Continuum of Ca	are Medicaid									
Eligible Member Months PMPM Cost Total Expenditure			6,272 \$ 8,025.59	0.0% 4.5%		6,272 \$ 9,362.33 \$ 58,720,550	6,272 \$ 9,783.64 \$ 61,362,975	6,272 \$ 10,223.90 \$ 64,124,309	6,272 \$ 10,683.98 \$ 67,009,903	\$ 307,409,650
Cook County Co Pop Type:	mmunity Reinv Hypothetical	estment Po	ol							
Eligible Member Months PMPM Cost Total Expenditure					e 224 000 000	e 224 000 000	e 224 000 000	e 224 000 000	e 224 000 000	\$ 1,655,000,000

DE	EMONSTRAT	ION VITH V	AIV	ER (VV) B	UD	GET PROJ	EC	TION: COY	ER.	AGE COSTS	FO	R POPULAT	ION	IS
		DEMO	DE	DEMONSTRATION YEARS (DY) TO									OTAL VV	
ELIGIBILIT Y GROUP	DY 00	DEMO TREND RATE		DY 06 DY 07			DY 08 DY 09				DY 10			
SUD Case M	Management													
Pop Type:	Hypothetica	il	_										_	
Eligible Member														
Months	-	0.0%		33,296		33,296		33,296		33,296		33,296		
PMPM Cost Total	\$ -		\$	227.74	\$	237.99	\$	248.70	\$	259.89	\$	271.59		
Expenditure			\$	7,582,856	\$	7,924,141	\$	8,280,742	\$	8,653,326	\$	9,042,890	\$	41,483,955
CUD Ci	- :- ILAD													
SUD Service Pop Type:	e <u>s in imili</u> Hypothetica	l al												
Eligible	4													
Member		0.00		0.040		0.040		0.040		0.040		0.040		
Months PMPM Cost	6,646 \$ 3,284.36	0.0%	\$	6,646 3,432.16	\$	6,646 3,586.61	\$	6,646 3,748.01	\$	6,646 3,916.67	\$	6,646 4,092.92		
Total	• .,		ľ					-		•			١.	
Expenditure			\$	22,810,135	\$	23,836,610	\$	24,909,274	\$	26,030,189	\$	27,201,546	\$	124,787,755
Justice Invo	lved Commu	nit <b>y</b> Reintegr	atio	on - Transil	tion	ing from In	cai	ceration						
Pop Type:	Hypothetica	ıl	_											
Eligible Member														
Months				28,549		53,530		64,236		67,804		71,373		
PMPM Cost	\$ -		\$	1,650.34	\$	1,724.60	\$	1,802.21	\$	1,883.31	\$	1,968.06		
Total Expenditure			\$	47,115,847	\$	92.317.613	\$	115,766,286	\$	127,696,645	\$	140,466,310	\$	523,362,701
			_	,,	_	***************************************	_	,,	_	,,		,,	_	,,
HRSN Infras Pop Type:	<u>structure</u> Hypothetica													
Eligible	rigothetiot		Г											
Member														
Months PMPM Cost	\$ -	0.0%	\$		\$	-	\$		\$	•	\$	•		
Total	Φ -		*		•		Φ		•		•			
Expenditure			\$	176,074,473	\$	126,177,738	\$	152,940,779	\$	179,908,084	\$	199,664,459	\$	834,765,533
HRSN Servi	ces						_							
Pop Type:	Hypothetica	1	_											
Eligible Member														
Months		0.0%												
PMPM Cost	\$ -		\$		\$	-	\$	-	\$		\$	-		
Total Expenditure				697,922,016	\$	715 007 192		966 664 412	4	1,019,479,142	\$	1,131,431,937		4,430,504,690
Laperialcare			•	637,322,016	•	110,001,103	•	000,004,412	*	1,013,473,142	*	1,131,431,331	•	4,430,304,630
Continuum (														
Pop Type: Eligible	Medicaid													
Member													l	
Months	6,272	0.0%		6,272		6,272		6,272		6,272		6,272	l	
PMPM Cost Total	\$ 8,025.59		\$	8,959.17	\$	9,362.33	\$	9,783.64	\$	10,223.90	\$	10,683.98		
Expenditure			\$	56,191,914	\$	58,720,550	\$	61,362,975	\$	64,124,309	\$	67,009,903	\$	307,409,650
Cook Count	ty Community	Reinvestma	nt	Pool										
Pop Type:	Hypothetica													
Eligible														
Member Months		0.0%											l	
PMPM Cost	\$ -	5.571	\$	-	\$		\$		\$		\$	-		
Total Expenditure				331,000,000	•	331,000,000	•	331,000,000	•	331,000,000	\$	331,000,000		1,655,000,000
Experialitate			ų.	991,000,000	4	991,000,000	4	551,000,000	¥	331,000,000	4	331,000,000	₩.	1,000,000,000

NOTES
For a per capita budget neutrality model, the trend for member months is the same in the with-waiver projections as in the without-waiver projections. This is the default setting.

Budget Neutrality Summary												
Without-Waiver Total Expenditures												
	DEM	ONSTRATION	YE/									TOTAL
		DY 06		DY 07		DY 08		DY 09		DY 10		
Medicaid Populations Continuum of Care	s	56,191,914		58,720,550		61,362,975		64,124,309	e	67,009,903	s	307,409,650
Continuum of Care	Þ	56,181,814	Þ	50,720,550	Þ	61,302,813	Þ	64,124,308	ð	61,003,503	ā	307,408,030
TOTAL	S	56,191,914	\$	58,720,550	\$	61,362,975	\$	64,124,309	\$	67,009,903	S	307,409,650
With-Waiver Total Expenditures	DEM	CNOTRATION	VE.	- D.C. (DV()							_	TOTAL
	DEM	ONSTRATION DY 06	YEA	ARS (DY) DY 07		DY 08		DY 09		DY 10		TOTAL
Medicaid Populations		D1 00		טז טו		D1 00		D1 09		DT 10		
Continuum of Care	s	56,191,914	s	58,720,550	s	61,362,975	s	64,124,309	S	67.009.903	s	307,409,650
Some and the same	ľ	00,101,011	Ť	00,720,000	Ť	01,002,010	Ť	01,121,000	Ť	01,000,000	ľ	001,100,000
TOTAL	S	56,191,914	S	58,720,550	S	61,362,975	s	64,124,309	s	67,009,903	s	307,409,650
VARIANCE	\$	-	\$	-	\$	-	\$	-	\$	-	\$	-
Without-Waiver Total Expenditures	DEM	ONSTRATION	YE	ARS (DY)							Γ	TOTAL
		DY 06		DY 07		DY 08		DY 09		DY 10		TOTAL
SUD Case Management	s	7,582,856	\$	7,924,141	S	8,280,742	\$	8,653,326	S	9,042,890	\$	41,483,955
SUD Services in IMD	\$	22,810,135		23,836,610	\$	24,909,274		26,030,189	\$	27,201,546		124,787,755
Justice Involved Community Reintegration - T		47,115,847		92,317,613		115,766,286		127,696,645		140,466,310		523,362,701
HRSN Infrastructure		176,074,473				152,940,779		179,908,084		199,664,459		834,765,533
HRSN Services Cook County Community Reinvestment Pool			S	715,007,183 331,000,000		866,664,412 331,000,000	\$ \$	1,019,479,142 331,000,000	S	1,131,431,937 331,000,000	S	4,430,504,690 1,655,000,000
Cook County Community remyestment 1 501	3	331,000,000	ş	331,000,000	J	331,000,000	٠	331,000,000	•	331,000,000	٥	1,000,000,000
TOTAL	\$ 1	,282,505,328	\$	1,296,263,284	\$	1,499,561,494	\$	1,692,767,385	\$	1,838,807,143	\$	7,609,904,634
With-Waiver Total Expenditures												
	DEM	ONSTRATION	YE/	ARS (DY)								TOTAL
		DY 06		DY 07		DY 08		DY 09		DY 10		
SUD Case Management	S	7,582,856		7,924,141		8,280,742		8,653,326		9,042,890		41,483,955
						24,909,274				27,201,546	S	124,787,755
SUD Services in IMD	\$	22,810,135		23,836,610				26,030,189	\$		-	EDD 200 704
Justice Involved Community Reintegration - T	S	22,810,135 47,115,847	S	92,317,613	\$	115,766,286	\$	127,696,645	\$	140,466,310	\$	523,362,701
Justice Involved Community Reintegration - T HRSN Infrastructure	\$	22,810,135 47,115,847 176,074,473	\$ \$	92,317,613 126,177,738	\$ \$	115,766,286 152,940,779	\$ \$	127,696,645 179,908,084	\$ \$	140,466,310 199,664,459	S S	834,765,533
Justice Involved Community Reintegration - T	\$ \$ \$	22,810,135 47,115,847	\$ \$ \$	92,317,613 126,177,738	\$ \$ \$	115,766,286 152,940,779	\$ \$ \$	127,696,645	\$ \$ \$	140,466,310	\$	
Justice Involved Community Reintegration - T HRSN Infrastructure HRSN Services	\$ \$ \$	22,810,135 47,115,847 176,074,473 697,922,016	\$ \$ \$	92,317,613 126,177,738 715,007,183	\$ \$ \$	115,766,286 152,940,779 866,664,412	\$ \$ \$	127,696,645 179,908,084 1,019,479,142	\$ \$ \$	140,466,310 199,664,459 1,131,431,937	\$ \$ \$	834,765,533 4,430,504,690
Justice Involved Community Reintegration - T HRSN Infrastructure HRSN Services	\$ \$ \$ \$	22,810,135 47,115,847 176,074,473 697,922,016	\$ \$ \$ \$	92,317,613 126,177,738 715,007,183	\$ \$ \$ \$	115,766,286 152,940,779 866,664,412	\$ \$ \$ \$	127,696,645 179,908,084 1,019,479,142	\$ \$ \$ \$	140,466,310 199,664,459 1,131,431,937	\$ \$ \$	834,765,533 4,430,504,690

HYPOTHETICALS VARIANCE



#### Contents

Executive Summary	4
Section I: General Background Information	6
A. Introduction	6
Rationale for this Waiver Project	6
B. Name, Approval Date and Time Period Covered	7
C. Demonstration Goals	7
D. History of Implementation	7
E. Population Groups Impacted	9
Section II: Evaluation Questions and Hypotheses	10
A. Defining Relationships: Aims, Primary Drivers, and Secondary Drivers	10
B. Hypotheses and Research Questions	10
C. Current Report and Previous Findings	11
D. Connection of Waiver Project to Broader Transformation Efforts	11
Section III: Methodology	13
Metrics Used for Interim Evaluation	13
Target Population and Data Transfer	14
Section IV: Methodological Limitations	16
Section V: Results	18
A. Primary Driver 1 – Increase the rates of initiation and engagement in treatment for OUD and other SUDs	18
Metric 15: Initiation and Engagement of Alcohol and Other Drug Abuse or Dependence Treatment	18
B. Primary Driver 2 – Increase adherence to and retention in treatment	19
Metric 3: Medicaid Beneficiaries with an SUD Diagnosis (monthly)	20
Metric 22: Continuity of Pharmacotherapy for OUD	21
C. Primary Driver 3 – Reduce opioid-related overdose deaths	21
Metric 26/27: Opioid Drug Overdose Deaths	22
Metric 18: Use of Opioids at High Dosage in Persons without Cancer per 100 Medicaid Beneficiaries	22
Metric 21: Concurrent Use of Opioids and Benzodiazepines per 100 Medicaid Beneficiaries	22
D. Primary Driver 4 – Reduce utilization of emergency departments for SUD treatment	23
Metric 23: Emergency Department utilization for SUD/OUD per 1,000 Medicaid beneficiaries	23
Metric 24: Inpatient stays for SUD/OUD per 1,000 Medicaid beneficiaries	25
E. Primary Driver 5 – Decrease readmissions to the same or higher level of care for OUD and SUDs	26
Metric 25: 30-Day Readmission for SUD Among Beneficiaries	26
F. Primary Driver 6 – Improve access to care for physical and behavioral health conditions	26
Metric 32: Access to preventive/ambulatory health services for adult Medicaid beneficiaries with SUD	26

Metric ADV (NQF #1388): Annual Dental Visits (SUD stratum)	27
Metric WCV (NCQA W30): Child and Adolescent Well-Care Visits	27
Metric PPC (NQF #1517): Prenatal and Postpartum Care—Timeliness of Prenatal Care (SUD stratum)	28
Metric PPC (NQF #1517): Prenatal and Postpartum Care – Postpartum Care (SUD stratum)	28
Section VI: Conclusions	29
Section VII: Interpretations, Policy Implications, and Interactions with Other State Initiatives	30
Section VIII: Lessons Learned and Recommendations	32
Pilot Programs	33
Rule 2060	34
Other Recommendations	34
<u>Conclusion</u>	34
Appendix A: Approved Evaluation Design Plan	35
Appendix B: Citations	1

#### **Executive Summary**

Illinois embarked on a transformation of the Health and Human Services (HHS) system beginning in 2016. The focus of this transformation was on behavioral health (mental health and substance use) service delivery. This was a priority for two reasons. First, data from the Illinois Department of Public Health<sup>1,2</sup> indicated that Illinois was experiencing a public health crisis related to opioids. Second, while only 25% of Medicaid beneficiaries have behavioral health needs, they account for 56% of all spending in Illinois. Therefore, Illinois proposed to implement limited pilots of certain services that were not previously available to Medicaid beneficiaries, which included less costly community-based services that were expected to improve the health and well-being of beneficiaries in Illinois.

The 1115 Medicaid Substance Use Disorder (SUD) demonstration waiver began on July 1, 2018, and is scheduled to end on June 30, 2023. Illinois identified 6 milestones to measure the impact of the waiver on Medicaid beneficiaries. These include:

- 1. Increased rates of identification, initiation, and engagement in treatment
- 2. Increased adherence to and retention in treatment
- 3. Reductions in overdose deaths, particularly those due to opioids
- 4. Reduced utilization of emergency departments and inpatient hospital settings for treatment where the utilization is preventable or medically inappropriate through improved access to other continuum of care services
- 5. Fewer readmissions to the same or higher level of care where the readmission is preventable or medically inappropriate
- 6. Improved access to care for physical health and behavioral health conditions among beneficiaries

However, the start of the waiver experienced several delays due to current re-bidding of provider contracts, a change in administration following the 2018 election cycle, and the worldwide COVID-19 pandemic and related shutdowns. There were also several staffing changes and shortages throughout administrative and provider agencies, which led to transitions in processes between the Department of Human Services – Substance Use Prevention and Recovery (SUPR) and the Department of Healthcare and Family Services (HFS). By the end of demonstration year 1, four pilots had begun, another 4 pilots were moved to the State Plan Authority 1915(i) and are now part of the Pathways to Success Program, and the remaining two pilots are planned for incorporation into the waiver extension. With the revisions to the 1115 that removed the 1915(i)-like and home visiting pilots from its financial authority, HFS is concentrating the 1115 demonstration waiver on the improvement of Illinois' SUD delivery system. An effort that underscores the state's overall commitment to SUD transformation and aligns with ongoing efforts from SUPR to move the SUD service delivery system forward.

The evaluation provided in this report, conducted by the Center for Prevention Research and Development (CPRD) at the University of Illinois (independent evaluator), aims to describe progress and challenges experienced through demonstration year 3. The evaluation compares data from the year prior (2017) until just over halfway through the 5-year waiver. Eighteen metrics were chosen by CPRD, with input from SUPR, HFS, and CMS to address evaluation questions based on the 6 milestones identified above. These metrics were evaluated using Medicaid claims data provided by the Office of Medicaid Innovation (OMI) at the University of Illinois. Despite various challenges with the data, CPRD was able to analyze changes over time and conduct significance testing to measure progress on each of the metrics.

The analysis found that 7 of the 18 (39%) metrics are trending in the expected direction, 10 (56%) have remained consistent, and 1 (5%) is moving in the opposite direction. The progress shown was statistically significant when analyzed with Pearson's Chi-Square. Looking across the data, the metrics that are preventative of consequences are

showing change (i.e., less beneficiaries are using a high dosage of opioids or using benzodiazepines and opioids at the same time), while consequences (emergency room visits and overdose deaths) are remaining steady.

It is very likely that not enough time has passed to show change at this juncture. The implementation of pilots began only two years prior to the most recent data provided in this report and the COVID-19 pandemic occurred during this same timeframe, so the actual implementation was not two full years. Additionally, several programmatic and administrative rules that would likely impact the metrics experienced delays. For example, Illinois passed 4 public acts between 2019-2022 and started more than 8 new programs, including toolkits and a Helpline that are targeted at SUD/OUD services. The State Opioid Response (SOR) grants by SUPR were granted no-cost extensions. The data in this report, however, only demonstrates changes that occurred up until the end of 2021. The passage of time with the new policies and programs will likely further increase the progress that has been shown.

There have been several lessons learned and plans for the future. First, the largest barrier to the demonstration waiver involved multiple delays due to administrative reasons and the pandemic. This has had a lasting impact on the ability of provider agencies throughout the state to staff and administer treatments and programs to Medicaid beneficiaries diagnosed with an SUD. Like other states, Illinois had to pivot their focus during the pandemic and have only recently been able to pass policies and begin new programs. However, the data overall is showing that Illinois is on the right path and, given more time with policies and programs in place, we believe that the impact of the waiver on Medicaid beneficiaries will be resoundingly positive.

### Section I: General Background Information

#### A. Introduction

Illinois is one of the largest funders of health and human services (HHS) in the country. With approximately \$32 billion spent across its HHS agencies (40% of the total budget), the state is deeply invested in the health and well-being of its 12.7 million residents and 3.4 million Medicaid members. There is an urgent need to get more from this investment - the state must improve health outcomes for residents while slowing the growth of healthcare costs and putting the state on a more sustainable financial trajectory.

As a result, Illinois embarked on a transformation of the HHS system. The transformation was announced in 2016 and has a broad aim of improving population health, improving experience of care, and reducing costs. It is based in five themes:

- 1. Prevention and population health
- 2. Paying for value, quality, and outcomes
- 3. Rebalancing from institutional to community care
- 4. Data integration and predictive analytics
- 5. Education and self sufficiency

The initial focus of the transformation effort was on behavioral health (mental health and substance use), specifically the integration of behavioral and physical health service delivery. Behavioral health was chosen due to the urgency of the issue as well as the potential financial and human impact. Building a nation-leading behavioral health strategy will not only help bend the healthcare cost curve in Illinois but also help turn the tide of the opioid epidemic, reduce violent crime and violent encounters with police, and improve maternal and child health. There is a large financial payoff in improving behavioral health: Medicaid members with behavioral health needs represent 25% of Illinois Medicaid members but account for 56% of all Medicaid spending. Medicaid beneficiaries with behavioral health needs, such as mental illness or drug and alcohol use disorders, incur costs that are 2-3 times higher than those who do not have co-occurring disorders.

Under the demonstration, which was approved May 7, 2018, Illinois proposed the introduction and limited piloting of certain services that were not directly available to Medicaid beneficiaries. The additional services were expected to inform the state's efforts to transform the behavioral health system in Illinois as some beneficiaries would have access to less costly community-based services, which in turn are expected to help beneficiaries improve their health and avoid costlier services provided by institutions. The demonstration period is July 1, 2018, through June 30, 2023.

#### Rationale for this Waiver Project

Prior to the start of the waiver, a 2017 comprehensive report on opioids by the Illinois Department of Public Health¹ reported alarming increases in consequences of use. Emergency department visits increased by 77% from 2015 to 2016, with the largest increase due to heroin overdoses. Hospitalizations also increased by 42% from 2014-2016. Naloxone administrations by EMS personnel increased 250% from 2013 to 2016, and neonatal abstinence syndrome increased 53% from 2011 to 2016. Overdose data provided in a dashboard maintained by the Illinois Department of Public Health² showed that overdoses from heroin and other opioids nearly tripled from 6,868 in 2013 to 15,702 in 2018. In 2018, 2,086 overdoses were fatal. Overdoses were primarily seen in white males between the ages of 25-34 and 45-54. This is especially alarming given that the total number of prescription opioids filled decreased from 7,562,123 in 2015 to 4,850,691 in 2018. Based on these results, it was evident an opioid crisis was ongoing in Illinois and provided ample rationale for the 1115 Medicaid waiver.

The 1115 Medicaid Waiver project addresses several pressing needs in the state of Illinois. First, it fills gaps left at the intersection of the state substance use authority and state Medicaid program regarding the opioid crisis. Specifically, there is a need for high quality residential treatment for individuals, withdrawal management services (i.e., detoxification), case management, and peer recovery support services. Second, there is a strong need to emphasize community-based care for individuals that are severely or persistently mentally ill (SMI). For such individuals, there is recognition that services are needed, and the critical goal was to enhance the quality of life for these citizens by attempting to alleviate the stress of crisis events.

## B. Name, Approval Date and Time Period Covered

The Illinois Behavioral Health Transformation Section 1115(a) Demonstration was approved on May 7, 2018, by the Centers for Medicare and Medicaid (CMS). The demonstration began on July 1, 2018, and is currently set to end on June 30, 2023. The evaluation covers the year prior to the start of the demonstration (January 1, 2017-December 30, 2017) through last calendar year of the demonstration (January 1, 2023-December 30, 2023). This interim report includes data from the baseline year (CY2017) through the most recent calendar year available (CY2021).

#### C. Demonstration Goals

Illinois identified 6 key milestones to address through the implementation of the 1115 Medicaid waiver:

- 1. Access to critical care levels of care for OUD and other SUDs
- 2. Use of evidence-based, SUD-specific patient placement criteria
- 3. Use of nationally recognized SUD-specific program standards to set provider qualifications for residential treatment facilities
- 4. Sufficient provider capacity at each level of care
- 5. Implementation of comprehensive treatment and prevention strategies to address OUD
- 6. Improved care coordination and transitions between levels of care

As outlined in the state's Implementation Plan, Illinois will test whether the demonstration is likely to assist in achieving the milestones through the following goals:

- 1. Increased rates of identification, initiation, and engagement in treatment
- 2. Increased adherence to and retention in treatment
- 3. Reductions in overdose deaths, particularly those due to opioids
- 4. Reduced utilization of emergency departments and inpatient hospital settings for treatment where the utilization is preventable or medically inappropriate through improved access to other continuum of care services
- 5. Fewer readmissions to the same or higher level of care where the readmission is preventable or medically inappropriate
- 6. Improved access to care for physical health and behavioral health conditions among beneficiaries

# D. History of Implementation

Illinois proposed 10 pilot programs to address the 6 goals for the 1115 Medicaid waiver. By the end of demonstration year 1, four pilots had begun, four additional pilots were incorporated into a state plan amendment through 1915(i) authority and are now part of the Pathways to Success Program, which uses System of Care principles and utilizes an intensive model of care coordination to meet the needs of the child and family, and the remaining two pilots are planned for incorporation into the waiver extension. With the revisions to the 1115 that

removed the 1915(i)-like and home visiting pilots from its financial authority, HFS is concentrating the 1115 Medicaid waiver on the improvement of Illinois' SUD delivery system.

Illinois' initial implementation of four pilots included: 1) SUD Implementation Protocol featuring up to 30-Day IMD Funding; 2) Clinically Managed Withdrawal Management Services; 3) SUD Case Management; and 4) Peer Recovery Support Services. The aim of these pilots was to facilitate the state's ability to maintain critical access to OUD and SUD services and continue delivery system improvements to provide more coordinated and comprehensive treatment for Medicaid beneficiaries. The pilots enabled the provision of targeted treatment services in certain residential/inpatient treatment settings that otherwise would not be eligible for federal financial participation.

Below is a table that indicates the 10 original pilots, the start dates, and the current status.

	Service Name	Start Date	Status in 1115
1.	SUD Implementation Protocol featuring up to 30 Day IMD Funding	1/1/2019	Ongoing
2.	Clinically Managed Withdrawal Management Services Pilot	2/1/2019	Ongoing
3.	SUD Case Management Pilot	2/1/2019	Ongoing
4.	Peer Recovery Support Services Pilot	2/1/2019	Ongoing
5.	Crisis Intervention Services Pilot	N/A	Anticipated transition to State Plan Authority
6.	Evidence-Based Home Visiting Services	N/A	Anticipated transition to State Plan Authority
7.	Assistance in Community Integration Services	Forthcoming	Will be included in the 1115 extension
8.	Supported Employment Services	Forthcoming	Will be included in the 1115 extension
9.	Intensive In-Home Services	N/A	Anticipated transition to State Plan Authority
10.	. Respite Services	N/A	Anticipated transition to State Plan Authority

As indicated by the start dates in the table above, the implementation of the 1115 Medicaid waiver was delayed. This occurred because of several circumstances and changes in the Medicaid behavioral health landscape in Illinois. At the time of demonstration approval, the Illinois Department of Healthcare and Family Services (HFS) rebid most of the state's existing Medicaid managed care program contracts, consolidating multiple programs into a single streamlined program and expanded managed care statewide. This unprecedented procurement consolidated the Family Health Plans/ACA Adults (FHP/ACA), the Integrated Care Program (ICP) and the Managed Long-Term Services and Supports (MLTSS) program into a single contracting approach while reducing the number of contracted managed care organizations (MCOs) from 11 to 6. Implementation of the new contracts began in January 2018 for existing enrollees, with the full transition timeline for existing and new enrollees taking place by the end of 2018. HFS was still managing the transition to the new MCO contracts when the approval of this demonstration was received in May 2018, which resulted in delays in the initial planning. The second delay was the Illinois gubernatorial election in November 2018 and subsequent change in administration. In 2019, the start-up and ongoing implementation of the demonstration was paused while program and policy decisions, along with staffing assignments, were realigned in accordance with the new administration.

Perhaps the most significant impact on the 1115 Medicaid waiver was the COVID-19 pandemic and subsequent shutdowns nationwide. On January 31, 2020, U.S. Department of Health and Human Services Secretary declared a public health emergency for the United States. Illinois, like the rest of the healthcare world, had to shift focus to address the needs of Illinois' healthcare community in responding to COVID-19. The COVID-19 pandemic had an

unprecedented, substantial impact on Medicaid in the state of Illinois. First, many providers closed during the pandemic, temporarily or permanently. Workforce shortages contributed to the state's issues with addressing capacity and the types of Medicaid services provided shifted away from residential and inpatient treatment to increased outpatient and telehealth services. Fortunately, this impact was short-lived during the shutdown period; however, there are still lasting impacts to Medicaid as the state proceeds with the implementation.

Due to the delays noted above during the first couple of years, there were several changes in staffing and staffing assignments. Initially eligibility determination for the pilot programs was assigned to DHS Division of Substance Use Prevention and Recovery (SUPR), however due to staffing shortages at SUPR, HFS assumed responsibility for pilot eligibility enrollment in the summer of 2020. Additionally, waiver providers experienced issues early on with claims being denied or rejected through the Medicaid MCOs. HFS worked with MCOs to identify the reasons for claim denials and provided billing guidance to approved providers to improve billing and claim submissions for the 1115 Medicaid waiver pilots. Currently the HFS Bureau of Behavioral Health is responsible for reviewing and determining eligibility and tracking eligibility for the SUD Pilots.

The four pilots were set to begin during the first few months of the waiver in 2018, but the first (IMD funding) was delayed for Medicaid Managed Care populations until 1/1/2019 due to the rebidding of contracts. This pilot included a total of 24 residential (Level 3.5) programs and one Medically Monitored Withdrawal Management (Level 3.7) program designated as eligible to participate in the SUD IMD Residential pilot. These 25 SUD residential IMD programs are operated by 14 organizations licensed by SUPR. Between July 1, 2018, and September 30, 2020, six of the original 24 Residential Level 3.5 IMD programs have closed and are no longer in operation. Additionally, one provider has 12 site locations, but a review of available claims records for the past four demonstration years indicates that only five (Belleville, IL; Rock Island, IL; and 3 in Chicago, IL) of the 12 locations have been actively participating and submitting eligibility requests. A second provider with one location has been active and submitting eligibility requests. The other three pilot programs were delayed until February of 2019 to allow the new administration time to make program and policy decisions impacting these pilots.

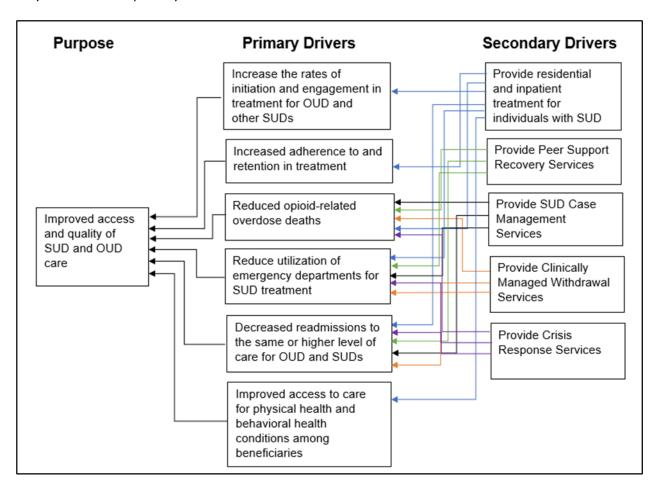
# E. Population Groups Impacted

Under the demonstration, there is no change to Medicaid eligibility. Standards for eligibility remain set forth under the state plan. All affected groups derive their eligibility through the Medicaid state plan and are subject to all applicable Medicaid laws and regulations in accordance with the Medicaid state plan. All Medicaid eligibility standards and methodologies for these eligibility groups remain applicable. Eligibility for the third pilot, SUD case management, is targeted to beneficiaries with an OUD/SUD diagnosis that qualify for diversion into treatment from the criminal justice system.

# Section II: Evaluation Questions and Hypotheses

# A. Defining Relationships: Aims, Primary Drivers, and Secondary Drivers

Based on the overall goal of improved access and quality of SUD and OUD care, Illinois identified the 6 goals in Section I.C. above. These goals served as the primary drivers for the evaluation. Five pilot programs were also identified as secondary drivers. The following driver diagram presented below shows the relationships between the demonstration's purpose, the primary drivers that contribute directly to achieve the purpose, and secondary drivers necessary to achieve the primary drivers.



# B. Hypotheses and Research Questions

The overall goal of the evaluation is to conduct a robust and data-driven analysis to identify, to the greatest extent possible, a causal relationship between the intervention component and the key outcomes of interest. Where possible, it will be important to explore mechanisms either aiding or hindering the impact of the waiver component. The table below outlines the state's 6 goals as well as the evaluation questions and hypotheses.

Goals	Evaluation Questions	Hypotheses
1. Increased rates of	1. Does the demonstration	1. The demonstration will
identification, initiation, and	increase access to and	increase the percent of
engagement in treatment.	utilization of SUD treatment	members referred to and
	services?	engaging in SUD treatment.

2. Increased adherence to and	2. Does the demonstration	2. The demonstration will
retention in treatment	increase adherence to and	increase the percent of
	retention of SUD treatment	members adhering to SUD
	services?	treatment.
3. Reductions in overdose	3. Are rates of opioid-related	3. The demonstration will result
deaths, particularly those due	overdose deaths impacted by	in decreased opioid-related
to opioids.	the demonstration?	overdose deaths.
4. Reduced utilization of	4. Does the waiver result in	4. The demonstration will result
emergency departments and	fewer preventable ER visits for	in fewer ER visits for SUD in the
inpatient hospital settings for	SUD?	member population.
treatment where the utilization		
is preventable or medically		
inappropriate through		
improved access to other		
continuum of care services.		
5. Fewer readmissions to the	5. Do waiver enrollees receiving	5. The demonstration will
same or higher level of care	SUD/OUD services experience	reduce readmissions to the
where the readmission is	reduction in readmissions to the	same or higher levels of SUD
preventable or medically	same or higher levels of care for	care.
inappropriate.	SUD/OUD?	
6. Improved access to care for	6. Do enrollees receiving SUD	6. The demonstration will
physical health and behavioral	services experience improved	increase the percentage of
health conditions among	access to care for physical	members with SUD who access
beneficiaries	health conditions?	care for physical health
		conditions.

# C. Current Report and Previous Findings

The interim evaluation presented here expands on earlier findings in the mid-point assessment report submitted to CMS in September 2022. The mid-point assessment provided the data points for the metrics during the first year of the demonstration waiver (2018) compared to the most recent data available at the time (2021) and calculated the percent change between the two time points. The results below present a deeper exploration of the data by comparing the rates from the year prior to the start of the demonstration (2017) and each year of the wavier until the most recent available data (2018, 2019, 2020, and 2021). This provides a more full and complete picture of the fluctuations in the data over time. In addition, our team conducted Chi-Square analyses on 4 of the metrics to test for significant changes from pre-waiver to the most recent data available.

#### D. Connection of Waiver Project to Broader Transformation Efforts

At the point of its introduction in 2018, this waiver was the first of a planned series of initiatives under Illinois' HHS transformation initiative. The HHS transformation intended to focus on prevention and public health strategies, pay for performance, and data-driven health efforts. At the core of Illinois' 1115 Medicaid waiver was a package of substance use disorder (SUD) initiatives that targeted the opioid epidemic in Illinois and efforts to serve as a catalyst for a modernization of the Illinois SUD infrastructure. Testing the Medicaid sustainability potential of previously grant-funded services and the introduction of health infrastructure to help inform and reduce problematic prescription practices of medical professionals – the 1115 could clearly be characterized as a SUD-based initiative. Additionally, HFS sought to take advantage of the 1115 financial authority and test several new community-based behavioral health services focused on the more traditional mental health service continuum.

In the two and a half years since the approval and initial implementation of the Illinois Behavioral Health Transformation Demonstration, HFS has refined its healthcare strategy for individuals with complex healthcare needs – those with and without behavioral health conditions. In a more nuanced approach, the Medicaid agency is seeking to replace its original multifaceted approach to testing multiple system enhancements for a more targeted, population management approach. Introducing a new 1915(i) State Plan Amendment in 2020, HFS appears to be implementing services and supports that it once intended to test as a limited-scale pilot under the 1115 now as services available statewide to all individuals that qualify. Additionally, legislation proposed by the Illinois legislature in Spring 2021 seeks to introduce evidence-based home visiting and doula services more broadly into the Illinois Medicaid program.

With the revisions to the 1115 that removed the 1915(i)-like and home visiting pilots from its financial authority, HFS is concentrating the 1115 Medicaid waiver on the improvement of Illinois' SUD delivery system. This effort underscores the state's overall commitment to SUD transformation and aligns with ongoing efforts from SUPR to move the SUD service delivery system forward. At a time when SUPR finds itself re-basing individualized provider rates in favor of cost-based rate structures to establish service equity and introducing system enhancements via federal grants (SAMHSA's State Opioid Response federal grant and CMS' Substance Use Disorder Prevention that Promotes Opioid Recovery and Treatment for Patients and Communities (SUPPORT) Act: Section 1003 – Planning Grant) Illinois' 1115 Medicaid Waiver, when considered without its 1915(i)-like and home visiting components, fits within the context of the state seeking to transform its SUD service delivery system.

The state is requesting to continue the IMD/SUD measures forward. Due to implementation delays, the state hasn't learned enough to date, but sufficient progress was made that they want to continue with the metrics to monitor success with these pilots and continue to inform progress in Illinois' healthcare transformation efforts. The direction of the extension will incorporate activities that are aligned with federal initiatives around Social Determinants of Health (SDOH) and recent Health-Related Social Needs (HRSN) approvals, complementing and building on the initiatives Illinois is currently engaged in around SDOH and health equity as part of healthcare transformation.

# Section III: Methodology

The results provided in the next section are the first step of a multi-step evaluation as described in the approved Evaluation Plan (Appendix A). For this report, the independent evaluator (Center for Prevention Research and Development – CPRD) used the Medicaid claims data for Illinois beneficiaries to compare the year prior to the start of the 1115 Medicaid waiver (2017) with the most current available data (2021) across 18 proposed metrics. This includes the first three demonstration years of the 5-year waiver. No comparison data has been utilized to date but may be incorporated for the next part of the evaluation proposed for the summative report (i.e., Interrupted Time Series, Propensity Score Matching, etc.) using either a comparison state's data or internal data from non-SUD beneficiaries. Additionally, the individual pilot demonstrations will be evaluated and incorporated into the summative report. The current report analyzes the changes in metrics over time, as well as the significance of these changes where appropriate.

#### Metrics Used for Interim Evaluation

The 18 metrics were chosen based on research questions and hypotheses to directly measure changes that were experienced by Medicaid beneficiaries in the state of Illinois. Metrics were identified with feedback from CMS and incorporated into the evaluation plan. Each of the metrics directly addresses a primary driver listed in the driver diagram in the evaluation plan and are presented in the table below.

Primary Driver	Associated Metrics					
1 - Increase the rates of initiation and engagement in treatment for OUD and other SUDs	Metric 15 – Initiation and Engagement in Treatment					
2 - Increase adherence to and retention in treatment	Metric 3 – Percentage of Beneficiaries with an SUD (monthly)					
	Metric 22 – Continuity of Pharmacotherapy for OUD					
	Metrics 26/27 - Opioid Drug Overdose Deaths					
3 - Reduce opioid-related overdose deaths	Metric 18 – Use of Opioids at High Dosage in Persons without Cancer per 1,000 Medicaid Beneficiaries					
	Metric 21 – Concurrent Use of Opioids and Benzodiazepines per 1,000 Medicaid Beneficiaries					
4 - Reduce utilization of emergency departments for	Metric 23 – Emergency Department Utilization for SUD/OUD per 1,000 Medicaid Beneficiaries					
SUD treatment	Metric 24 – Inpatient Stays for SUD/OUD per 1,000 Medicaid Beneficiaries					
5 – Decrease readmissions to the same or higher level of care for OUD and SUDs	Metric 25 – 30-Day Readmission for SUD Treatment					
	Metric 32 – Access to preventative/ambulatory health services for adult Medicaid Beneficiaries with SUD					
6 – Improve access to care for physical health and	Annual Dental Visits					
behavioral health conditions among beneficiaries	Child and Adolescent Well-Care Visits					
	Prenatal and Postpartum Care					

The metrics above are calculated using technical specifications manuals published by CMS or other contractors. Several instructions change from year-to-year within Medicaid technical specifications that would make the data not comparable across time (i.e., per 1,000 beneficiaries vs. per 100 beneficiaries, changes in MMEs defined as "high dosage", etc.). Therefore, to ensure consistency and comparability over time, all metrics were calculated using the same version or year of technical specifications. CPRD consulted with the state to identify Version 4, or 2021, as the most recent versions during the development of this report. Of the metrics above, those with a number assigned (15, 3, 22, 18, 26/27, 21, 23, 24, 25, 32) were calculated based on the instructions in the "Medicaid Section 1115 Substance Use Disorder Demonstrations: Technical Specifications for Monitoring Metrics". A disclaimer for these technical specifications is below:

Measures IET-AD, FUA-AD, FUM-AD, and AAP [Metrics #15, 17(1), 17(2), and 32] are Healthcare Effectiveness Data and Information Set (HEDIS®) measures that are owned and copyrighted by the National Committee for Quality Assurance (NCQA). HEDIS measures and specifications are not clinical guidelines, do not establish a standard of medical care and have not been tested for all potential applications. The measures and specifications are provided "as is" without warranty of any kind. NCQA makes no representations, warranties, or endorsements about the quality of any product, test or protocol identified as numerator compliant or otherwise identified as meeting the requirements of a HEDIS measure or specification. NCQA makes no representations, warranties, or endorsement about the quality of any organization or clinician who uses or reports performance measures and NCQA has no liability to anyone who relies on HEDIS measures or specifications or data reflective of performance under such measures and specifications.

The measure specification methodology used by CMS is different from NCQA's methodology. NCQA has not validated the adjusted measure specifications but has granted CMS permission to adjust. A calculated measure result (a "rate") from a HEDIS measure that has not been certified via NCQA's Measure Certification Program, and is based on adjusted HEDIS specifications, may not be called a "HEDIS rate" until it is audited and designated reportable by an NCQA-Certified HEDIS Compliance Auditor. Until such time, such measure rates shall be designated or referred to as "Adjusted, Uncertified, Unaudited HEDIS rates."

Analysis for the 4 metrics that were not assigned a number (Annual Dental Visits, Child and Adolescent Well-Care Visits, and 2 Prenatal and Postpartum Care metrics) were calculated using the technical specifications found in the Healthcare Effectiveness Data and Information Set (HEDIS) MY2020-2021 Volume 2 manual.<sup>4</sup>

#### Target Population and Data Transfer

The target population for the evaluation was limited to Illinois Medicaid and Medicaid Managed Care Organization (MCO) recipients diagnosed with a substance use disorder (identified using ICD-9 and ICD-10 diagnostic codes) who were 18 to 64 years of age during in the study period. SUD individuals that were enrolled in the waiver demonstration were flagged to identify the target population. Of the 3.4 million Medicaid beneficiaries, around 150,000 had been diagnosed with an SUD (about 4.4%) and were included in the evaluation. Note that this is lower than nationally represented research estimates, 5 suggesting that there may be some issues with under detection.

Medicaid claims data was the only data used for the Interim Evaluation report. For the summative report at the end of the waiver, CPRD intends on using comparison group data for the overall evaluation as well as individual pilot evaluations that may include other sources of quantitative or qualitative data to evaluate the success of the implementation of the pilot programs during the waiver period. This was originally proposed in the evaluation plan and will help delay the evaluation of the pilot programs to allow for a longer period of implementation post COVID-19 pandemic. The pandemic resulted in several delays for the pilot programs, so it is essential to allow time for these programs to have an impact. Finally, claims data for Medicaid beneficiaries is the most accurate data to assess the changes that may be occurring in the lives of beneficiaries throughout the state and for this reason the evaluators chose to use claims data as the primary source for this evaluation.

Medicaid claims data was obtained from the Department of Healthcare and Family Services' Enterprise Data Warehouse and transferred to the independent evaluator (CPRD). Currently, this data is housed on Nightingale, a HIPAA compliant cluster at the National Center for Supercomputing Applications (NCSA) at the University of Illinois, in contract with CPRD. Here, the evaluation team has been able to explore and analyze the data for trends over time using a variety of statistical software packages and techniques including SQL, SPSS, and SAS.

Data validation and cleaning was conducted in several stages. CPRD collaborated with SQL programmers at NCSA to build and store an infrastructure to query the claims data to process each metric. The query of each metric using SQL followed the technical specifications outlined by either CMS or HEDIS.<sup>3, 4</sup> Multiple members of the evaluation team worked to ensure that the SQL syntax correctly identified recipients, including verifying that value sets used in metrics such as PPC were aligned with the specifications that were in effect. In addition, to validate the queries, the evaluation team took multiple steps to verify the data after bringing it into SPSS software. Furthermore, the evaluation team collaborated with the Office of Medicaid Innovation (OMI) to ensure that all the computational aspects of generating metric data were correct, and that the team had correctly interpreted the sometimes-vague specifications.

Once beneficiaries eligible for inclusion in the denominator or eligible population were identified, the methods for calculating metrics varied. In some instances, such as metric 18, 21, 23, and 24, the evaluation team at CPRD opted to complete the denominator and/or numerator calculation through SPSS; while in other instances, SQL was used to finalize the numerator. In either case, the team then checked the data while calculating the metrics, by selecting at random cases from each dataset and checking them to ensure no irregularities were present, adding an extra layer of verification. Furthermore, in datasets where fixed values were present (e.g., Metric 18 could only include beneficiaries who received their first prescription prior to October 3<sup>rd</sup> of the measure year), the team checked the data to ensure that calculations had not inadvertently included beneficiaries who should have been excluded. Finally, the team began a lengthy process of reviewing the SQL syntax used to generate the metrics alongside programmers from OMI, and while this process is still underway, those metrics which were reviewed were almost universally calculated correctly, with any errors being marginal. Where SPSS syntax was used to calculate metrics, no fewer than three analysts at CPRD checked and rechecked the syntax and resulting datasets to validate the output.

The analyses used for the current report include descriptive statistics for all metrics and Pearson's Chi-Square for 6 metrics. Chi-Square was only utilized where feasible for some of the metrics due to the type of data yielded (i.e., rates vs. numbers). Where metrics were analyzed using the Chi-square test, effect size was measured as well, using Cramer's V.

# Section IV: Methodological Limitations

As described above, CPRD received claims data from the Office of Medicaid Innovation (OMI) and the data was subsequently transferred to the Nightingale cluster at the NCSA. The claims data that was received included only paid claims for beneficiaries diagnosed with an SUD for 2017-2021. CPRD does not have access to the Enterprise Data Warehouse (EDW) that contains all Medicaid claims data. A few weeks prior to the submission of this report, several data transfer errors were identified by OMI and the evaluation team at CPRD corrected these as soon as they were identified. To help OMI identify any other potential errors, CPRD compared data previously reported by OMI in quarterly and annual reports (when applicable, this report contains several metrics that OMI does not report). While this data is not expected to be the same as previously reported data due to variations in technical specification versions and other factors, it should be similar. CPRD has not been able to independently identify errors without access to the EDW for comparison, so there is some reliance on OMI to double-check this work. OMI and CPRD were able to double-check some, but not all, of the metric data. We anticipate further evaluation and correction in the coming months and there is potential that this data will change.

Version 4 (2021) of the technical specifications includes not only paid claims, but also denied, pending or suspended claims for several metrics. Because the data received included only paid claims, metric 15, annual dental visits (ADV), child and adolescent well-care visits (WCV), timeliness of prenatal care and postpartum care (PPC) only include paid claims. This is indicated in footnotes for the corresponding metrics in the results section. CPRD has requested this data from OMI, and this will be included in the next draft.

CPRD received claims data for calendar years 2017-2021. The EDW has experienced several changes in the past that have rendered 2016 data unavailable. Metrics 3, 15, 23 (OUD Substratum), 24 (OUD Substratum), and 32 require data from 11 months prior, so some baseline data for these metrics was not available. This is indicated in footnotes for the corresponding metrics in the results section.

While the evaluation plan called for metric 3 to be measured as a rate, the CMS technical specifications called for a count to be calculated. Therefore, metric 3 was assessed using the guidelines outlined in the technical specification's manual. Chi-square tests were not performed for Medicaid Beneficiaries with an SUD Diagnosis as it is based on numbers and not percentage rates.

An additional metric "Tobacco use screening and follow-up for people with alcohol or other drug dependence" was included in the approved evaluation plan under Primary Driver 6; however, no analysis was conducted, and it is not included in this report. The last known steward of the measure (NQF 2600), the Physician Consortium for Performance Improvement (PCPI), was dissolved as of June 23, 2020, making the technical specifications for the measure impossible to retrieve. While the non-technical measure specifications are still available on the NQF website, these specifications discuss the rate calculation in very general terms, lacking the details needed for a meaningful analysis. Additionally, the NQF's own endorsement for the measure was removed on December 19, 2019, and the measurement was retired. As such, with a lack of an endorsement, technical specifications, and a steward, the decision was made to not analyze the tobacco use screening metric.

Where tests of statistical significance were conducted, the evaluation team opted to use Pearson's Chi Square test to determine if the changes from the baseline period to the latest available time in the demonstration period were significant. However, there may be some concerns regarding the choice of the Chi-Square test since the samples are not entirely independent of each other. Some Medicaid beneficiaries have been included in both samples due to ongoing eligibility, although these beneficiaries make up a minority of the test samples. Despite these concerns regarding independence, the choice was made to continue using the Chi-Square test, as detailed in the evaluation plan, owing to the large sample sizes used in the analyses, with *n* regularly exceeding 15,000 beneficiaries. Furthermore, the evaluation team ran paired t-tests for several of the metrics and found no meaningful differences in statistical significance; again, this is presumed to be due to the large sample sizes available. Finally, it was felt that

it would be better to use the robust Chi-Square test to have an analysis which encompasses all beneficiaries possible rather than drastically reduce the scope of the analysis using a paired t-test, which itself would be subject to room for error due to non-continuous enrollment, in the likely event that a beneficiary was eligible for Medicaid in 2017 and 2021, but not eligible during one of the intervening demonstration years.

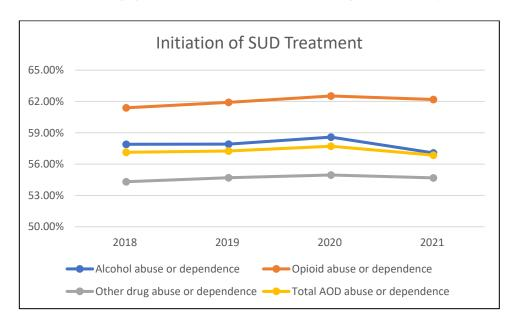
# Section V: Results

A. Primary Driver 1 – Increase the rates of initiation and engagement in treatment for OUD and other SUDs

Evaluation Question 1: Does the demonstration increase access to and utilization of SUD treatment services?

**Evaluation Hypothesis 1:** The demonstration will increase the percent of members referred to and engaging in SUD treatment.

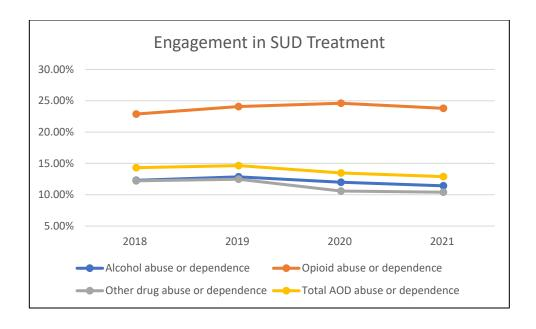
Metric 15: Initiation and Engagement of Alcohol and Other Drug Abuse or Dependence Treatment



Initiation in SUD Treatment										
Metric Name         Metric #         2018*         2019         2020         20										
Alcohol abuse or dependence	S1	57.89%	57.91%	58.58%	57.07%					
Opioid abuse or dependence	S2	61.39%	61.91%	62.52%	62.19%					
Other drug abuse or dependence	S3	54.31%	54.69%	54.96%	54.69%					
Total AOD abuse or dependence	S4	57.13%	57.26%	57.71%	56.86%					

Note: CMS Metric 15 was calculated using only paid claims.

<sup>\*2017</sup> data was not available for Metric 15 at the time of writing



Engagement in SUD Treatment										
Metric Name         Metric #         2018*         2019         2020										
Alcohol abuse or dependence	S5	12.31%	12.85%	12.00%	11.42%					
Opioid abuse or dependence	S6	22.89%	24.07%	24.60%	23.80%					
Other drug abuse or dependence	S7	12.23%	12.47%	10.60%	10.40%					
Total AOD abuse or dependence	S8	14.33%	14.65%	13.48%	12.89%					

Note: CMS Metric 15 was calculated using only paid claims.

Metric 15 was broken down into 8 sub-metrics, split into treatment and engagement categories stratified by treatment or engagement for alcohol abuse or dependence, opioid abuse or dependence, other abuse or dependence, and a total trend.

Regarding treatment initiation, the total trend was relatively consistent, scarcely rising above the baseline year in calendar years 2018, 2019, and 2020, but dropping (marginally) below the baseline year in 2021. Examining the substrata reveals that there is slight growth in initiation for alcohol use treatment, a larger drop in opioid treatment initiation, and a consistent trend for initiation of other drug treatment. As a result of the consistent trends demonstrated, the initiation in SUD treatment element of metric 15 neither supports, nor fails to support, the overall hypothesis that the demonstration increases referrals and initiation in SUD treatment.

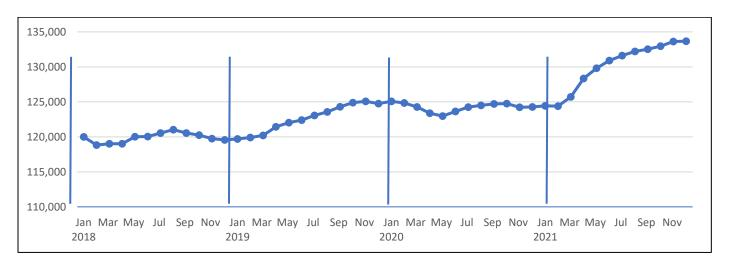
The trend for engagement in treatment is similarly defined by steady trends, although there is seemingly more variation. Opioid engagement seems to rise across the measurement period, although this rise is blunted in 2021 with a slight drop. The other substratum seems to drop, although these changes are incredibly marginal, dropping by less than 2 percentage points across the measurement period. As a result of these very small changes, it is concluded that metric 15 engagement measures neither support nor fail to support the hypothesis.

#### B. Primary Driver 2 – Increase adherence to and retention in treatment

Evaluation Question 2: Does the demonstration increase adherence to and retention of SUD treatment services?

<sup>\*2017</sup> data was not available for Metric 15 at the time of writing

Two of the four metrics for this primary driver do not list descriptive statistics or Chi-square in the evaluation plan so they are not included in the Interim Evaluation report. The two metrics, Continuity of Care after Inpatient or Residential Treatment for SUD (NQF #3453) and Continuity of Care after Medically Managed Withdrawal from Alcohol and/or Drugs (NQF #3312), will be included alongside detailed analysis in the summative report.



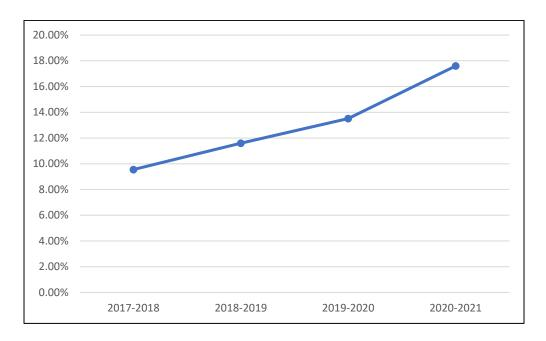
Metric 3: Medicaid Beneficiaries with an SUD Diagnosis (monthly)

	Medicaid Beneficiaries with an SUD Diagnosis (monthly)													
	Jan	Feb	Mar	Apr	May	Jun	Jul	Aug	Sep	Oct	Nov	Dec		
2018*	119,989	118,826	119,014	119,026	120,016	120,050	120,541	121,022	120,541	120,258	119,747	119,561		
2019	119,702	119,917	120,210	121,441	122,035	122,395	123,070	123,568	124,306	124,886	125,071	124,749		
2020	125,063	124,840	124,281	123,393	122,976	123,632	124,249	124,500	124,697	124,750	124,226	124,269		
2021	124,430	124,394	125,718	128,336	129,798	130,893	131,084	131,084	130,888	130,741	130,865	130,385		

<sup>\*2017</sup> data is not available for Metric 3

The results from the monthly Medicaid Beneficiaries with an SUD Diagnosis have gradually increased from January 2018 through December 2021. The increase in the count supports the hypothesis put forward by this evaluation.

Metric 22: Continuity of Pharmacotherapy for OUD



	Baseline (2017-2018)	CY 2018-2019	CY 2019-2020	CY 2020-2021	p-value	Effect Size	
Rate	9.55% 11.60% 13.52		13.52%	% 17.60%		111	
Count	1706	2,693	3,511	4894	<.001	.111	

CMS Metric 22, Continuity of Pharmacotherapy for OUD is an annual metric calculated over a two-year rolling period. The descriptive statistics show improvement, with a growing proportion of Medicaid beneficiaries with OUD receiving continuous care. The number of individuals receiving continuous pharmacotherapy rose from 1,711 in the baseline period to 4,894 by 2020-2021; thus, the overall proportion rose from 9.55% to 17.60%. These results are statistically significant (p < .001) but the effect was quite small, indicating that the state has made progress in improving access to and continuity of OUD care, supporting the hypothesis of increasing adherence to treatment.

The COVID-19 pandemic seemed to pose no issue for the upward trend in improving continuity of care – this is possibly due to a decline in in-person services being supplanted by greater use in telehealth. Saloner and colleagues<sup>7</sup> conducted a multi-state survey (which excluded Illinois) and found despite concerns of barriers introduced by telemedicine, the changes in substance use treatment were "generally reported to be successful among our sample respondents, a group with large proportions over the age of 50, homeless, Medicaid enrollment, and low levels of education." Therefore, indicating that changes in access to care were either no obstacle or effective in improving the continuity of pharmacotherapy for OUD.

# C. Primary Driver 3 – Reduce opioid-related overdose deaths

Evaluation Question 3: Are rates of opioid-related overdose deaths impacted by the demonstration?

**Evaluation Hypothesis 3:** The demonstration will result in decreased opioid-related overdose deaths.

Metric 26/27: Opioid Drug Overdose Deaths

Demonstration Year	Certified Total OUD Deaths (Count)	Certified Total OUD Deaths (Rate per 1,000 Medicaid Beneficiaries)
Pre-Waiver (7/1/2017-6/30/2018)	2,950	.480
DY1 (7/1/2018-6/30/2019)	2,663	.742
DY2 (7/1/2019-6/30/2020)	3,533	.996
DY3 (7/1/2020-6/30/2021)	1,772	.442

There is no discernible trend in opioid drug overdose deaths. Examining the count of OUD deaths, there is a drop from the pre-waiver period in the first demonstration year, followed by a sharp increase in deaths in Demonstration Year 2, before the count suddenly drops in the third demonstration year. There is a steady increase in the rate of OUD deaths among Medicaid beneficiaries from the pre-waiver period until the third demonstration year, before it is followed by another sharp drop, from 1 death per 1,000 beneficiaries to .44 deaths, alongside a drop in the count of deaths.

Without further information, it is impossible to say where the variation in both the count and rate of OUD deaths comes from, although some portion of the rise in the rate from the pre-waiver period to the third demonstration year may be speculatively attributed to the 'fourth wave' of the opioid epidemic in the United States, in which the widespread availability of illicit fentanyl has fueled a rising number of fatalities due to OUD nationwide. However, this still does not adequately account for the subsequent drop in both the count and rate of opioid overdose deaths in demonstration year 3. It is likely that a more identifiable trend will emerge over time; however, for the interim report, there is not enough data to create an informative analysis of OUD deaths among Medicaid beneficiaries in Illinois. Consequently, these results do not support, nor do they fail to support the hypothesis.

Metric 18: Use of Opioids at High Dosage in Persons without Cancer per 100 Medicaid Beneficiaries

	Baseline (CY 2017)	CY 2018	CY 2019	CY 2020	CY 2021	p-value	Effect Size	
Rate	4.45	3.87	3.31	3.47	2.62	z 001	046	
Count	573	456	319	300	186	<.001	.046	

The use of opioids at a high dosage (defined as more than 180 morphine milligram equivalents per day over a period of 90 or more days) in persons without cancer shows a significant (p<.001) decline over the demonstration period. Though the effect size was small, these results support the hypothesis that the state of Illinois has made progress towards reducing opioid-related overdose deaths, indirectly through the reduction of high-risk opioid usage. Not only does the rate decrease dramatically, the denominator of the measure (defined as beneficiaries who had 15 or more days' supply over an opioid episode of 90 days or more) also sees a steady decrease. This indicates that the number of opioid prescriptions is being curtailed, and, of those that are prescribed, in lower doses over shorter periods of time.

Metric 21: Concurrent Use of Opioids and Benzodiazepines per 100 Medicaid Beneficiaries

	Baseline (CY 2017)	CY 2018	CY 2019	CY 2020	CY 2021	p-value	Effect Size
Rate	30.5	29.6	24.4	23.0	21.4	4 001	000
Count	5,415	4,857	3,342	2,795	2,236	<.001	.098

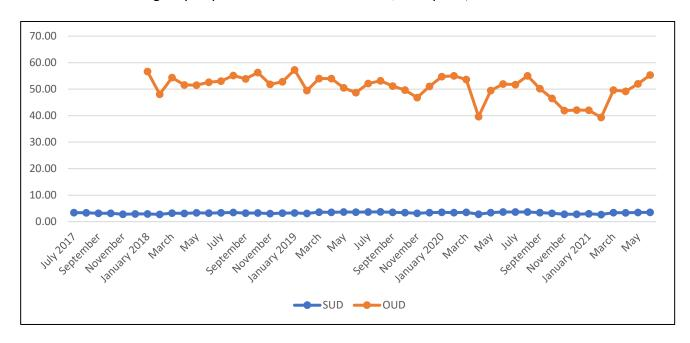
Like metric 18 above, the concurrent use of opioids and benzodiazepines demonstrated a statistically significant decrease (p<.001) with a relatively small effect from the baseline period to calendar year 2021. Therefore, this measure supports the hypothesis. The most significant decrease was seen from 2018 to 2019, indicating that the 1115 Medicaid waiver may have had an immediate effect on opioid and benzodiazepine prescriptions as well as generating a sustained downwards trend. These results show progress in decreasing high-risk use of opioids, and therefore the reduction of opioid-related overdose deaths. Additionally, as in metric 18, the denominator for this measure had a sustained decline throughout the demonstration period, again pointing towards an overall decrease in opioid prescriptions alongside the decrease in the overall rate of high concurrent use of opioids and benzodiazepines.

# D. Primary Driver 4 – Reduce utilization of emergency departments for SUD treatment

Evaluation Question 4: Does the waiver result in fewer preventable ER visits for SUD?

**Evaluation Hypothesis 4:** The demonstration will result in fewer ER visits for SUD in the member population.





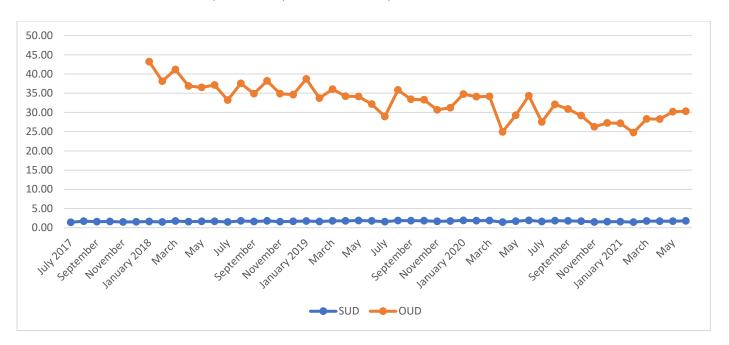
	Emergency Department utilization for SUD per 1,000 Medicaid beneficiaries												
	Jul	Aug	Sep	Oct	Nov	Dec	Jan	Feb	Mar	Apr	May	Jun	
2018	3.40	3.34	3.16	3.13	2.80	2.94	2.90	2.72	3.22	3.12	3.34	3.25	
2019	3.34	3.47	3.22	3.28	3.02	3.24	3.26	3.09	3.58	3.53	3.67	3.61	
2020	3.65	3.69	3.53	3.41	3.17	3.38	3.52	3.39	3.53	2.77	3.39	3.64	
2021	3.62	3.66	3.39	3.18	2.78	2.83	2.98	2.69	3.41	3.36	3.49	3.52	
OUD Sub	stratum												
	Jul	Aug	Sep	Oct	Nov	Dec	Jan	Feb	Mar	Apr	May	Jun	
2018*	NA	NA	NA	NA	NA	NA	56.67	48.06	54.33	51.58	51.51	52.61	
2019	53.05	55.15	53.90	56.27	51.83	52.81	57.27	49.44	54.01	53.99	50.51	48.67	
2020	52.11	53.13	51.14	49.66	46.83	51.05	54.70	55.04	53.62	39.64	49.45	51.94	
2021	51.69	55.00	50.21	46.48	41.89	42.08	42.06	39.30	49.63	49.15	52.01	55.35	

<sup>\*</sup> Metric 23 data was not available for Q1 and Q2 of FY 2018 for the OUD substratum

Metric 23 consisted of two metrics, emergency room utilization for SUD per 1,000 Medicaid Beneficiaries, and the same utilization rate for the OUD substratum. For the overall rate, there seemed to be a consistent trend in SUD stays, with little variation in the pre-demonstration period and within the demonstration period. Although there is not enough data to make a meaningful conclusion, there seems to be a drop and subsequent rebound in ED utilization in fiscal year 2021, potentially related to COVID-19. Overall, Metric 23 neither supports nor fails to support the hypothesis due to the steady trend.

The first two financial quarters of 2018, OUD substratum data was not available, as the metric requires that beneficiaries have an OUD diagnosis in the measurement month or the 11 prior months, or the prior 3 quarters, and 2016 data was not available for use in calculating the denominator of the metric. Regardless, OUD ED utilization among beneficiaries with OUD faced a steady, if variable, trend from the demonstration period until Quarter 2 of 2020, when the rate of ED utilization spikes suddenly, before entering a period of fluctuations with a downward trend, finally concluding with a dramatic rise in Quarter 4 of 2021. This drop followed by a rebound aligns temporally with the COVID-19 pandemic and mimics a wider national trend in which "ED visits for SUD returned to baseline [after the COVID-19 pandemic] and increased above baseline for OUD ever since May 2020". The trend in Illinois does exceed Venkatesh's baseline year of 2019, although it does return to a downwards trend, indicating a possible effect of the COVID-19 pandemic. As such, this metric neither supports the hypothesis nor fails to support the hypothesis due to the fluctuations in the data.

Metric 24: Inpatient stays for SUD/OUD per 1,000 Medicaid beneficiaries



	Inpatient stays for SUD/OUD per 1,000 Medicaid beneficiaries											
	Jul	Aug	Sep	Oct	Nov	Dec	Jan	Feb	Mar	Apr	May	Jun
2018	1.41	1.70	1.59	1.62	1.50	1.54	1.60	1.50	1.72	1.56	1.64	1.64
2019	1.47	1.76	1.62	1.76	1.58	1.64	1.74	1.63	1.79	1.78	1.86	1.76
2020	1.56	1.86	1.81	1.83	1.66	1.73	1.90	1.80	1.85	1.45	1.69	1.92
2021	1.60	1.84	1.76	1.71	1.49	1.55	1.56	1.43	1.75	1.68	1.71	1.77
OUD Sub	stratum											
	Jul	Aug	Sep	Oct	Nov	Dec	Jan	Feb	Mar	Apr	May	Jun
2018*	NA	NA	NA	NA	NA	NA	43.24	38.16	41.20	36.88	36.51	37.14
2019	33.22	37.57	34.88	38.24	34.88	34.64	38.73	33.71	36.06	34.21	34.14	32.20
2020	28.95	35.83	33.44	33.33	30.69	31.22	34.78	34.10	34.17	24.95	29.28	34.34
2021	27.52	32.09	30.87	29.19	26.26	27.28	27.19	24.75	28.31	28.28	30.19	30.31

<sup>\*</sup>Metric 24 data was not available for Q1 and Q2 of FY 2018

Similar to Metric 23 above, the overall rate of inpatient stays for SUD remains steady, with a similar drop and rebound in fiscal year 2021, again this is a potential effect of the COVID-19 pandemic, but there is not enough data to draw any certain conclusions, nor is there enough data to determine if the variation beginning in roughly quarter 2 of 2020 will lead to a break from the consistent trend observed over the pre- and post-demonstration periods. As a result, the rate of overall SUD inpatient stays neither supports nor fails to support the hypothesis.

As stated above, metrics 23 and 24 share the same denominator, and OUD substratum rates were not available for the first two quarters of 2018. Nonetheless, the OUD substratum's rate sees a steady, if somewhat saw-toothed,

drop across the demonstration period. Although there is a noticeable drop in inpatient stays in April of 2020, it is difficult to ascertain if this change is due to the COVID-19 pandemic for reasons detailed earlier. Therefore, change in inpatient stay rates for the OUD substratum supports the overall hypothesis.

# E. Primary Driver 5 – Decrease readmissions to the same or higher level of care for OUD and SUDs

**Evaluation Question 5:** Do waiver enrollees receiving SUD/OUD services experience reduction in readmissions to the same or higher levels of care for SUD/OUD?

**Evaluation Hypothesis 5:** The demonstration will reduce readmissions to the same or higher levels of SUD care.

Metric 25: 30-Day Readmission for SUD Among Beneficiaries

	FY 2018	FY 2019	FY 2020	FY 2021
Percentage	25.52%	26.27%	27.26%	26.67%
Count	21,252	21,945	22,136	21,780

Across the demonstration period, the rate of all-cause readmissions during the measurement period among Medicaid beneficiaries with SUD remained consistent, with neither the overall change over time nor any individual measurement year exceeding 2 percentage points of the baseline measurement. Furthermore, of the marginal changes, there is no discernible trend, with a slight upwards trend from FY 2018-2020 followed by a decrease in 2021. While it is possible that this downwards shift in the data is due to a drop in overall healthcare utilization globally due to the COVID-19 pandemic, there is not enough data to draw any conclusions beyond a consistent trend in the data based on the available descriptive statistics, especially since there is not a subsequent rebound in visits in during 2021. Therefore, this neither supports nor fails to support the hypothesis.

# F. Primary Driver 6 – Improve access to care for physical and behavioral health conditions

**Evaluation Question 6:** Do enrollees receiving SUD services experience improved access to care for physical health conditions?

**Evaluation Hypothesis 6:** The demonstration will increase the percentage of members with SUD who access care for physical health conditions.

Metric 32: Access to preventive/ambulatory health services for adult Medicaid beneficiaries with SUD

	Baseline CY 2017	CY 2018	CY 2019	CY 2020	CY 2021	p-value	Effect Size
Percentage	72.67%	79.11%	81.53%	79.33%	75.32%	< 001	.009
Count	68,729	76,809	79,931	84,685	92,962	<.001	

Note: Metric PPC was calculated using only paid claims.

Compared to the baseline period, the count of beneficiaries with ambulatory or preventive care increased by a large amount, from 68,729 beneficiaries having had a visit to over 92,962 beneficiaries per calendar year following the implementation of the 1115 Medicaid waiver. Likewise, the proportion of eligible beneficiaries increased from 72.67% in 2017 (prior to the waiver) to 79.11% in 2018, 81.53% in 2019, and 79.33% in 2020. However, the proportion decreases in 2021, with only 75.32% of beneficiaries with an SUD diagnosis having had a preventive care or ambulatory visit. Overall, the results are significant (p<.001) but the effect size is very small. Overall, this demonstrates positive progress towards improving access to preventive and ambulatory healthcare for Medicaid beneficiaries with SUD, supporting the hypothesis.

## Metric ADV (NQF #1388): Annual Dental Visits (SUD stratum)

	Baseline CY 2017	CY 2018	CY 2019	CY 2020	CY 2021
Percentage	3.40%	3.35%	3.94%	3.18%	3.80%
Count	2,470	2,362	2,638	1,863	2,147

Note: Metric PPC was calculated using only paid claims.

Annual dental visits among beneficiaries with an SUD diagnosis have some interesting fluctuations, although the general trend seems to be consistent. The overall count and proportion of beneficiaries with SUD grows from 2017-2018, with a year-over-year change of .54 percentage points once the 1115 waiver came fully into effect in fiscal year 2019 (the waiver was only in place for the last six months of CY 2018). However, the proportion begins to fall, along with the count, suggesting that the eligible population shrank while dental care utilization fell. Consequently, this metric neither supports nor fails to support the hypothesis.

Once again, it is possible that the dramatically reduced count of beneficiaries with an annual dental visit is attributable to COVID-19, as dental visits plummeted due to the pandemic and, once widespread reopening had begun, "dental care use among the publicly insured [e.g. Medicaid] population remained lower than the prepandemic level" nationwide, indicating that the drop in the count of beneficiaries with an annual dental visit in 2020 is likely due in large part to the impact of COVID-19. Interestingly, the rate of annual dental visits in Illinois continues to decline, which may mean that the impact of the COVID-19 pandemic is having a more long-term effect than that discussed by Choi et al., or there is another factor hampering access to dental care by Medicaid beneficiaries with SUD in Illinois.

# Metric WCV (NCQA W30): Child and Adolescent Well-Care Visits

	Baseline CY 2017	CY 2018	CY 2019	CY 2020	CY 2021
Percentage	1.32%	1.30%	1.47%	1.30%	1.83%
Count	1,119	1,114	1,190	956	1,311

Note: Metric PPC was calculated using only paid claims.

Child and adolescent well-care visits saw very little change across both the pre-demonstration period and throughout the demonstration years. There seems to be a negligible impact upon the start of the waiver, with a drop of just 5 beneficiaries from 2017 to 2018. This is likely due to the eligible population (Medicaid beneficiaries between the ages of 3 and 21 with an SUD diagnosis) being very small. Furthermore, much of the eligible population was between the ages of 17 and 21. Interestingly, the rate of well-care visits seems to have been impacted by COVID-19, as the count of visits falls by 234 beneficiaries year on year from 2019 to 2020, a drop of 11.46%. This is

followed by a rebound in 2021, having more visits than even 2019. However, it is difficult to determine the causes of these year over year changes, especially given the relatively small changes compared with other metrics. Consequently, this metric does not support nor fails to support the hypothesis that the 1115 Waiver improves access to care for physical health conditions.

#### Metric PPC (NQF #1517): Prenatal and Postpartum Care—Timeliness of Prenatal Care (SUD stratum)

	FY 2018	FY 2019	FY 2020	FY 2021	p-value	Effect Size	
Percentage	14.39%	24.90%	23.67%	44.14%	<.001	222	
Count	284	494	449	561	<.001	.222	

Note: Metric PPC was calculated using only paid claims.

The proportion of beneficiaries with an SUD diagnosis receiving prenatal care in the first trimester increased dramatically across the demonstration period, with the raw count of beneficiaries almost doubling by 2021. The proportion of beneficiaries increases to reflect this as well, with a rise of 29.75 percentage points from the baseline fiscal year 2018 to fiscal year 2021. Unsurprisingly, this change is statistically significant (p<.001), and the effect size indicates a substantial, though small, change over time. Additionally, the proportion of beneficiaries in the SUD subpopulation receiving prenatal care jumped 10.51 percentage points upon the beginning of the 1115 waiver implementation, reflecting an immediate, widespread expansion of access to prenatal care during the demonstration period. While the actual count changes by <100 beneficiaries from year to year aside from the initial shift, this indicates that the denominator, beneficiaries with an SUD diagnosis and a live birth during the measurement year, shrank intensely; this indicates that the state of Illinois has made promising progress on the provision of care and the expansion of access to prenatal care, supporting the hypothesis.

#### Metric PPC (NQF #1517): Prenatal and Postpartum Care—Postpartum Care (SUD stratum)

	FY 2018	FY 2019	FY 2020	FY 2021	p-value	Effect Size	
Percentage	54.54%	53.18%	49.82%	47.99%	04	020	
Count	1076	1055	945	610	.04	.029	

Note: Metric PPC was calculated using only paid claims.

Unfortunately, the proportion of deliveries by beneficiaries with an SUD diagnosis receiving postpartum visits between 1 and 12 weeks after delivery exhibited a steady and significant (p<.04) decline across the demonstration period. The count of beneficiaries receiving postpartum care is nearly half, with 466 fewer beneficiaries receiving care in fiscal year 2021 than fiscal year 2018. However, the proportion of beneficiaries does not decrease as sharply, only falling by 6.55 percentage points. This indicates that there were less beneficiaries in need of postpartum care during the demonstration period, although this does not sufficiently account for the overall decrease in access and utilization. Furthermore, with a relatively small sample size compared to the other metrics, postpartum care is vulnerable to shocks, such as the one caused by COVID-19, as reflected by the steep drop in 2021, as July-December 2020 is included in FY 2021. However, as the decline is significant, this fails to support the hypothesis that the 1115 Medicaid waiver improved access to care among beneficiaries with SUD for physical health conditions in general.

# Section VI: Conclusions

Below is a table that summarizes the results:

Goal	Outcome	Result			
Increase rates of identification,	Metric 15a: Initiation in SUD Treatment		No discernible trends across measurement period for total SUD treatment initiation.		
initiation, and engagement in treatment.	<b>Metric 15b:</b> Engagement in SUD Treatment	$\leftrightarrow$	Potential downwards trend. However, this trend is marginal, changing by less than 2 percentage points.		
Increased adherence to and	Metric 3: Medicaid Beneficiaries with a SUD Diagnosis.		Steady increase in number of Medicaid beneficiaries across the demonstration period.		
retention in treatment.	<b>Metric 22:</b> Continuity of Pharmacotherapy for OUD	$\uparrow$	Rise of 8.05 percentage points in the post-1115 period (p<.001)		
	Metric 26: Certified Total OUD Deaths (Count)	$\leftrightarrow$	No discernible trends, with high variance across demonstration		
Reduction in overdose deaths,	Metric 27: Certified Total OUD Deaths (Rate per 1,000 Medicaid Beneficiaries)	$\leftrightarrow$	period for both the rate and raw count of OUD deaths. More data is needed.		
particularly due to opioids	<b>Metric 18:</b> Use of Opioids at High Dosage in Persons without Cancer per 100 Medicaid Beneficiaries	<b>\</b>	Fall of 1.25 percentage points over the demonstration period (p<.001).		
	<b>Metric 21:</b> Concurrent Use of Opioids and Benzodiazepines per 100 Medicaid Beneficiaries	<b>→</b>	Fall of 9.1 percentage points over the demonstration period (p<.001).		
Reduced utilization of emergency departments and inpatient	Metric 23: Emergency Department utilization for SUD per 1,000 Medicaid beneficiaries.		High variation throughout demonstration period, especially during COVID-19 pandemic. Overall		
hospital settings for treatment where the utilization is preventable or medically	OUD substratum	$\leftrightarrow$	trend is steady for SUD, OUD sees more variation, but no directionality.		
inappropriate through improved access to other continuum of care	<b>Metric 24:</b> Inpatient stays for SUD per 1,000 Medicaid beneficiaries.	$\leftrightarrow$	Steady trend throughout demonstration period for SUD,		
services.	OUD substratum		OUD sees high variation with an overall drop.		
Fewer readmissions to the same or higher level of care where the readmission is preventable or medically inappropriate.	<b>Metric 25:</b> Readmissions Among Beneficiaries with SUD.		No distinct change in readmission rate over the demonstration period.		
Improved access to care for physical health and behavioral	Metric 32: Access to preventive/ambulatory health services for adult Medicaid beneficiaries with SUD.	1	Despite fluctuations over the demonstration period, significant (p<.001) increase in access.		
health conditions among beneficiaries.	Metric ADV (NQF #1388): Annual Dental Visits (SUD stratum).	$\leftrightarrow$	Small n and high variation across demonstration period, although the overall trend is consistent.		

Metric WCV (NCQA W30): Child and	/ \	Small n and minor fluctuations,
Adolescent Well-Care Visits	$\leftrightarrow$	with no distinct trend.
Metric PPC (NQF #1517): Prenatal and		Significant (p<.001) rise of 29.75
Postpartum Care – Timeliness of Prenatal	$\uparrow$	percentage points in the post-
Care (SUD stratum)		waiver period.
Metric PPC (NQF #1517): Prenatal and		Steady and significant decline in
Postpartum Care – Postpartum Care	$\downarrow$	postpartum care throughout the
(SUD stratum)		demonstration period (p=.04).

Overall, 7 of the 18 (39%) metrics are trending in the expected direction, 10 (56%) have remained consistent, and 1 (5%) is moving in the opposite direction. For metric 24, the OUD substratum seems to be making more progress than the overall SUD population. While postpartum care has been decreasing, this directionality was less significant than other metrics (p=0.04 versus p<.001).

Based on the data presented, it is highly likely that more time is needed to see progress on the metrics used for this evaluation. The COVID-19 pandemic prevented the full implementation of several pilot programs and delayed care across the healthcare spectrum. Furthermore, there were unexpected changes in care due to the pandemic, including higher usage of telehealth services, increased ER visits due to the closure of some services, and potential delays in care post-shutdown due to closures and staffing shortages.

Despite all of this, 39% of the metrics are progressing as expected. Of the 10 metrics that have remained consistent, a few are beginning to stabilize and have the potential to show change in the final two years of the 5-year waiver period. The metric that is moving in the opposite direction could also be due to the delays in services post-pandemic. Postpartum care is an ongoing service that may not have had time to recover due to the closure of certain services and known staffing shortages.

One example that helps to illustrate this is that significant progress has been shown in metrics 18 and 21 (use of opioids at high dosage and concurrent use of benzodiazepines and opioids); however, this has not yet translated to decreases in overdose deaths (metrics 26/27), emergency department visits (metric 23), or inpatient stays (metric 24). Further evidence that changes made due to the waiver are working is shown in the increased number of people diagnosed with an SUD (metric 3), though this has not yet impacted initiation and engagement in treatment (metric 15). Finally, increased access to preventive/ambulatory services (metric 32) and prenatal care (metric PPC) have shown progress, but there is still work to be done regarding follow-up services such as dental visits (metric ADV), well-care visits (metric WCV), and postpartum care.

# Section VII: Interpretations, Policy Implications, and Interactions with Other State Initiatives

There have been several state-level policy changes that likely impacted the data presented in this report. While policy changes related to SUD can potentially impact all metrics, a few may have impacted specific metric data over the course of the waiver.

Metric 15 (Initiation and Engagement in Treatment) has remained consistent across the first 3 years of the demonstration, but there are two policies that have the potential to move this metric from being consistent to showing increases over the next two years.

- 1. Illinois passed the Emergency Opioid and Addiction Treatment Access Act (PA 100-1023) restricting the use of prior authorization for all SUD treatments, while PA 100-1024 eliminated the use of prior authorization and step-therapies requirements for all FDA approved MAR for Opioid Use Disorder. Both became effective 1/1/2019.
- 2. <u>Public Act 102-0598</u> Screening Brief Intervention and Referral to Treatment (SBIRT) benefit for Medicaid populations served in primary care, hospital, or community behavioral health settings. In addition,

development of opioid specific SBIRT services in emergency departments to include services for initiation of MAR. Effective 1/1/2022.

Metric 22 (Continuity of Pharmacotherapy for OUD) has already shown remarkable increases over the demonstration. However, there are two projects that began recently in demonstration years 3 and 4 related to these metrics that have not yet had sufficient time to impact the data but are likely to do so moving forward. These include:

- IDHS/SUPR Access to Medication Assisted Recovery (AMAR) Project broadens services in MAR "deserts" counties with no providers who are approved and actively dispensing or prescribing methadone,
  buprenorphine, or naltrexone. Five MAR network models (Hub and Spoke) are being implemented in areas
  of Illinois that currently have relatively few treatment resources for persons with OUD. This Hub and Spoke
  Model was mentioned in the 1115 demonstration application and began in quarter 3 of demonstration year
  3.
- 2. IDHS/SUPR, and the Chicago Department of Public Health (CDPH) launched the MAR NOW pilot program in Chicago in May 2022 and expanded the program statewide starting on September 1, 2022. Funded through SUPR programming, MAR NOW connects callers through the Illinois Helpline for opioids and other substances (<a href="https://helplineil.org/app/home">https://helplineil.org/app/home</a>) to immediate treatment for opioid use disorder, including telephonic prescription and home induction on buprenorphine or same-day clinic appointments for methadone, buprenorphine, or naltrexone. MAR NOW can also connect individuals to withdrawal management and residential treatment.
- 3. Illinois has begun providing a digital toolkit for recovery support services to retain patients in MAR and offer additional support. Illinois Recovery Community Organizations (RCOs) and SUPR-licensed providers have been awarded funds and technical assistance to develop digital recovery support toolkits including secure messaging, web resources, and recovery support mobile applications (apps) for persons with OUD who are active in some form of MAR. Through the NOFO process five providers were identified and began services in December 2019. As of June 30, 2022, 596 clients have been admitted to these services.

Thus far, no progress has been shown in metric 25 (30-Day Readmission for SUD Treatment) as this has remained consistent. However, <u>Public Act 102-0043</u>, passed on April 27, 2021, specifically targets metric 25 (30-Day Readmission for SUD Treatment). Public Act 102-0043 is the sunset of the provision requiring concurrent review to prevent repeat admissions, limiting admission to any hospital-based inpatient detoxification to once every 60 days.

While significant progress was made in increasing prenatal care for the SUD stratum, the steady decline of postpartum care is concerning. However, Illinois is implementing the Service Enhancement for Pregnant and Postpartum Women with OUD program where enhanced services are made available to pregnant and postpartum women with OUD by staff who are certified in the following evidenced-based practices: Community Reinforcement and Family Training (CRAFT), Motivational Interviewing, Seeking Safety, Real Life Parenting, Individual Placement and Support (IPS) Employment. The staffing pattern for the supported enhancement includes Doula Certified Recovery Coaches. A Doula Certified Recovery Coach is a person in active recovery who obtains dual certification as both a birth and a postpartum doula to assist the recovering mother through prenatal and postpartum phases, and with recovery from her addiction. Services have been initiated by the five providers which were selected through the NOFO process. As of June 30, 2022, 1,258 women have been admitted to these enhanced services.

There are also several policy changes/programs that address the entire SUD system in Illinois:

- 1. In September of 2020, SUPR performed a rate study and analysis of ASAM residential Level of Care (3.1, 3.2, 3.5, and 3.7) and developed a statewide single rate methodology. The new rate methodology established a new state rate of \$261 for Level 3.5 residential, increasing rates for 62% of providers. The other 38% had residential rates that exceeded \$261 so these providers kept their existing rates. On average, residential providers saw a 46% increase in their rates.
- 2. The state continues to implement initiatives funded through State Opioid Response (SOR) grants by SUPR. A no-cost extension of this ended on 9/29/2021.

- 3. HFS was awarded the SUPPORT Act Section 1003 Demonstration Project to Increase Substance Use Provider Capacity planning grant (March 2019-September 2022) to perform an assessment of the behavioral health treatment needs of the state. The goals were to: determine the extent to which providers are needed to address the SUD treatment and recovery needs of Medicaid beneficiaries, develop training and technical assistance to educate practitioners on the data waiver process, and to increase the number and overall capacity of providers delivering MAR.
- 4. Residential Stabilization Centers for Patients with Opioid Use Disorder These resources are targeted to the current gap in the service continuum for persons with OUD who lack housing and other supports to effectively engage in MAR during the early stage of their recovery process. Residential/inpatient care is expensive and unnecessarily restrictive for many persons with MAR, but many individuals still need safe, stable, temporary housing and supports like clothing, meals, and access to mental health services and primary health care. As of June 30, 2022, 810 clients have been admitted to the Residential Stabilization Centers.
- 5. Recovery Homes Recovery Homes are alcohol and drug free homes whose rules, peer-led groups, staff activities and/or other structured operations are meant to help with maintaining sobriety. ORF grants have allowed IDHS/SUPR to expand Recovery Home services for persons with OUD who have unstable living arrangements and are active in some form of MAR. As of June 30, 2022, 1,012 clients have been admitted to a Recovery Home.
- 6. Correctional Facility-Based MAR Services Injectable naltrexone is the form of medication assistance for OUD that is most often preferred by correctional facility administrators because it has no risk of diversion. Federal ORF grant funds support six organizations providing injectable Naltrexone services for persons with OUD in county jails and at the Sheridan Correctional Center, one of Illinois' prisons. These services consist of screening, assessment, initial injections, and post-release treatment referrals before discharge. Through June 30, 2022, 426 persons have been served. About 95% of these offenders were admitted by the community-based treatment providers to which they were referred.
- 7. Community-based Outreach/Linkage/Referral Services Specialized and specific community-based outreach, referral, and linkage services are offered for persons with OUD in high-need areas. As a means of identifying individuals who are currently using heroin or other illicit opioids, peer outreach workers canvass multiple locations that are frequented by high-risk individuals, such as parks, street corners, public transportation stations, mini-marts, and liquor stores. Through the end of June 2022: 8,294 persons were provided outreach services; 5,503 of these persons screened positive for opioid and other illegal substance use and expressed an interest in treatment; 3,253 of these completed a meeting with a linkage manager; and 2,572 presented for the treatment intake.

As illustrated here, significant progress on state-level policy changes and the implementation of new programs has occurred over the past 2-3 years. The data in this report, however, only demonstrates changes that occurred up until the end of 2021. The passage of time with the new policies and programs in place will likely further impact the progress that has been shown as well as changing metrics from staying consistent or declining to showing progress.

#### Section VIII: Lessons Learned and Recommendations

There were several lessons learned from compiling this Interim report. First, the impacts of the COVID-19 pandemic and subsequent shutdowns had a meaningful impact on the state's ability to show change in the first 3 demonstration years. In addition to this, there were delays due to rebidding and changes in administration. While the majority of these impacts were unexpected and unavoidable, CPRD (the independent evaluator) was able to use claims data from the pre-waiver baseline year (2017) through the most recent data available (2021) to identify progress achieved for most metrics. However, due to the delays, CPRD did not have access to the data until recently and therefore is only able to provide basic descriptive statistics and significance testing (Pearson's Chi-Square) at this time. Furthermore, several data transfer and other problems were identified in the data. Moving forward, it will be imperative that CPRD have access to more/all claims data as well as assistance from the state to identify errors

and ensure the data provided is accurate to the best of our ability. We look forward to further investigating changes over time and for specific pilot programs.

# **Pilot Programs**

The state plans to use the information found in this Interim Evaluation report to inform the continued pilot programs. For the 6 pilots that the state will not be asking for renewed authority, the following is an update on the status and lessons learned:

Clinically Managed Withdrawal Services: There was a low uptake during the demonstration. Due to COVID-19, providers stopped delivering this level of service in March 2020 and did not resume service until the beginning of 2021. The providers in this pilot experienced significant staff turnover which resulted in a loss of knowledge related to 1115 waiver pilot implementation. There were periods of time when providers did not submit requests for eligibility, which resulted in claims being denied by Managed Care. HFS will continue to work with providers, managed care plans, and other stakeholders to increase accountability around withdrawal monitoring and to identify innovative, evidence-based services to best serve Medicaid enrollees.

Peer Recovery Support Services: There is only one designated provider for Peer Recovery Support. This provider consistently submitted requests for eligibility in accordance with established plan for pilot enrollment, but there are no fee-for-service claims records found in the EDW Fee For Service indicating that services were billed. There are also no records of claims being submitted to Managed Care Organizations for pilot services. The state has been unable to determine the amount or frequency of peer recovery support services delivered to the identified eligible enrollees. Outside of the waiver SUPR began allowing providers to use contract funding (GRF and Block Grant) to pay for the delivery of peer recovery services. There was a theory that the provider may have submitted peer recovery services delivered under the pilot with other services delivered through the waiver. However, after further review SUPR was unable to identify any services specific to PRS delivered by the provider to Medicaid enrollees. HFS plans to include these services in an upcoming state plan amendment.

**Crisis Intervention Services and Evidence-Based Home Visiting Services:** HFS plans to include these services in an upcoming state plan amendment.

**Intensive In-Home Services and Respite Services:** These services have been incorporated into a state plan amendment through 1915(i) authority.

Criminal Justice Case Management: Two providers have delivered pilot services to eligible participants, but there have been ongoing issues with the providers submitting claims to Managed Care and claims being rejected or denied. There have been periods of staffing issues that have contributed to delays in the state approving eligibility. This was most prevalent during the first 12 months of the PHE. HFS and the Bureau of Behavioral Health took ownership of the eligibility process and dedicated staff responsibilities to ensure timely completion of the pilots' eligibility process moving forward.

For the 4 pilots that have been implemented, CPRD will conduct individual evaluations using claims data, but the impact may be less than expected since the implementation started later than anticipated. Due to this, the evaluator may consider alternatives to the originally proposed evaluation, such as interviews with providers.

#### Rule 2060

Rule 2060 was a large part of the implementation plan and mid-point assessment. SUPR is continuing to work toward appropriate administrative rule changes – with a plan for submission for rule promulgation in April/May with anticipated approval in the fall of 2023.

SUPR does not contract for Medicaid funds. When these milestones were originally developed, SUPR planned to merge the State Medicaid Rule (Part 2090) into Administrative Rule Part 2060. It was subsequently decided to focus only on the licensure components of Part 2060 and leave Part 2090 as the singular Medicaid Rule for SUD services. Therefore, SUPR will amend Part 2090 upon adoption of Part 2060. It is anticipated that the revision process for Part 2090 will begin in late 2023.

Furthermore, regarding case management, clinically managed withdrawal, providers offering MAT on-site or facilitating off-site, and the implementation of policies to ensure residential and inpatient facilities link beneficiaries with community-based services and supports following stays, all are written and required in the provider contracts with SUPR. Therefore, these services should already be in place despite the delay in passing/updating Rules 2060 and 2090.

#### Other Recommendations

There are three additional areas where we have recommended actions; addressing workforce challenges, addressing structural factors that may drive differences in access and quality for specific racial and ethnic groups, and better defining recovery capital. First, as workforce shortages have plagued the service delivery system since the pandemic, we recommend estimating the number of additional providers required to serve the Medicaid population and invest in additional workforce development initiatives as appropriate. The state could also consider an initiative where SUPR provides student loan relief to qualified professionals that stay in the SUD field for a specific number of years after obtaining licensure.

Regarding structural factors that are driving race/ethnicity differences in access and quality of care, one potential solution to dismissal issues or cultural humility issues in contracted providers may be to a) require all providers to report their length of stay/engagement metrics by racial/ethnicity, and b) offer enhanced rates to providers that have a very low racial/ethnic disparities in such metrics. Additionally, technical assistance to agencies that have high disparities could be offered or beneficiary studies of experiences of racial/ethnic microaggressions during care could be conducted.

Recovery capital, an organizing concept in the recovery movement, needs better definition among low-income Medicaid beneficiaries. Research on which aspects of recovery capital improve outcomes is important, especially the aspects of recovery capital that are modifiable and potentially addressable through beneficiary plan adaptations.

#### Conclusion

Overall, the state has shown some promise in achieving the goals for the 1115 Medicaid waiver according to the evaluation of key metrics using Medicaid claims data. The implementation was delayed and experienced further challenges during the COVID-19 pandemic that have stalled progress, so pilot programs will need more time to reach beneficiaries. Illinois has also recently implemented programs and passed public acts that are likely to impact progress moving forward. Our recommendations will assist this progress but are few because we believe the most significant factor needed to show change is simply more time, as not enough time has passed to overcome the challenges experienced or for recent programs to impact claims data.

# Appendix A: Approved Evaluation Design Plan

# Illinois 1115 Substance Use Disorder Demonstration Evaluation Plan (Revised Per CMS Feedback on March 15<sup>th</sup>, 2021)

Illinois is one of the largest funders of health and human services (HHS) in the country. With approximately \$32 billion spent across its HHS agencies, amounting to more than 40% of its total budget, the State is deeply invested in the health and well-being of its 12.7 million residents and 3.4 million Medicaid members. There is an urgent need to get more from this investment - the State must improve health outcomes for residents while slowing the growth of healthcare costs and putting the State on a more sustainable financial trajectory.

To this end, Illinois has embarked on a transformation of its HHS system. The transformation, which was originally announced in 2016, has the broad aim of improving population health, improving experience of care, and reducing costs. It is grounded in five themes:

- 1. Prevention and population health
- 2. Paying for value, quality, and outcomes
- 3. Rebalancing from institutional to community care
- 4. Data integration and predictive analytics
- 5. Education and self sufficiency

The initial focus of the transformation effort is on behavioral health (mental health and substance use) and specifically the integration of behavioral and physical health service delivery. Behavioral health was chosen due to the urgency of the issue as well as the potential financial and human impact. Building a nation-leading behavioral health strategy will not only help bend the healthcare cost curve in Illinois but also help turn the tide of the opioid epidemic, reduce violent crime and violent encounters with police, and improve maternal and child health. There is also a large financial payoff in improving behavioral health: Medicaid members with behavioral health needs (referred to henceforth as "behavioral health members") represent 25% of Illinois Medicaid members but account for 56% of all Medicaid spending. Medicaid beneficiaries with behavioral health needs, such as mental illness or drug and alcohol use disorders incur costs that are 2-3 times higher than those who do not have co-occurring disorders.

Under the demonstration, which was approved May 7, 2018, Illinois proposed the introduction and limited piloting of certain services that are currently not directly available to Illinois Medicaid beneficiaries. The additional services are expected to inform the state's efforts to transform the behavioral health system in Illinois as some beneficiaries will have access to less costly community-based services, which are expected to help beneficiaries improve their health and avoid costlier services provided in an institution. The demonstration period is July 1, 2018 through June 30, 2023.

At the point of its introduction in 2018, HFS' Section 1115 Medicaid Demonstration Waiver, entitled: <a href="Illinois Behavioral Health Transformation Demonstration">Illinois Behavioral Health Transformation Demonstration</a>, was the first of a planned series of initiatives under Illinois' Health and Human Services (HHS) Transformation initiative. The HHS Transformation intended to focus on prevention and public health strategies, pay for performance, and data-driven health efforts. At the core of Illinois' 1115 Waiver was a package of Substance Use Disorder (SUD) initiatives that targeted the opioid epidemic in Illinois and efforts to serve as a catalyst for a modernization of the Illinois SUD infrastructure. Testing the Medicaid sustainability potential of previously grant-funded services and the introduction of health infrastructure to help inform and reduce problematic prescription practices of medical professionals – the 1115 could clearly be characterized as a SUD-based initiative. Additionally, HFS sought to take advantage of the 1115 financial authority and test several new community-based behavioral health services focused on the more traditional mental health service continuum.

In the two and a half years since the approval and initial implementation of the <u>Illinois Behavioral Health Transformation Demonstration</u>, HFS has refined its healthcare strategy for individuals with complex healthcare needs – those with and without behavioral health conditions. In a more nuanced approach, the Medicaid agency is seeking to replace its original multifaceted approach to testing multiple system enhancements for a more targeted, population management approach. Introducing a new 1915(i) State Plan Amendment in 2020, HFS appears to be implementing services and supports that it once intended to test as a limited-scale pilot under the 1115 now as services available statewide to all individuals that qualify. Additionally, legislation proposed by the Illinois Legislature in Spring 2021 seeks to introduce evidence-based home visiting and doula services more broadly into the Illinois Medicaid program.

With the impending revisions to the 1115 that will surely remove the 1915(i)-like and home visiting pilots from its financial authority, HFS appears to be concentrating the Demonstration Waiver on the improvement of Illinois' SUD delivery system. An effort that underscores the State's overall commitment to SUD transformation and aligns with ongoing efforts from the State's Department of Human Services, Division of Substance Use Prevention and Recovery (SUPR) to move the SUD service delivery system forward. At a time when SUPR finds itself re-basing individualized provider rates in favor of cost-based rate structures to establish service equity and introducing system enhancements via federal grants (SAMHSA's <u>State Opioid Response</u> federal grant and CMS' <u>Substance Use Disorder Prevention that Promotes Opioid Recovery and Treatment for Patients and Communities (SUPPORT) Act: Section 1003 – Planning Grant) Illinois' 1115 Demonstration Waiver, when considered without its 1915(i)-like and home visiting components, fits within the context of the State seeking to transform its SUD service delivery system.</u>

**List of 1115 Demonstration Waiver Pilot Programs** 

Service Name	Start Date	Status in 1115
SUD Implementation Protocol featuring up to 30 Day IMD Funding	7/1/2018	Ongoing
Clinically Managed Withdrawal     Management Services Pilot	2/1/2019	Ongoing
3. SUD Case Management Pilot	2/1/2019	Ongoing
4. Peer Recovery Support Services Pilot	2/1/2019	Ongoing
5. Crisis Intervention Services Pilot	Anticipated 2021	Ongoing
6. Evidence-Based Home Visiting Services	N/A	Anticipated transition to State Plan authority
7. Assistance in Community Integration Services	N/A	Transition to 1915(i)
8. Supported Employment Services	N/A	Transition to 1915(i)
9. Intensive In-Home Services		Transition to 1915(i)
10. Respite Services	N/A	Transition to 1915(i)

#### **Rationale for this Waiver Project**

This 1115 Medicaid Waiver project will address several pressing needs in the state of Illinois. First, it will fill gaps left at the intersection of the state substance use authority and state Medicaid program regarding the opioid crisis. Specifically, there is a need for high quality residential treatment for individuals, withdrawal management services (i.e., detoxification), case management, and peer recovery support services. Second, there is a strong need to emphasize community-based care for individuals that are severely or persistently mentally ill (SMI). For such individuals, there is recognition that services will be needed, and the critical goal is to enhance these citizens' quality of life by attempting to alleviate the stress of crisis events. Below, we briefly discuss the impact of the opioid crisis on the State of Illinois and rationale for the pilots Illinois will implement to address the crisis. Additionally, we will discuss the need for improving the quality of life of individuals with severe and persistent mental illnesses, and how we address it with our pilot that focuses on crisis intervention services.

# **Overview of the Opioid Crisis in Illinois**

In a 2017 comprehensive report on opioids, the Illinois Department of Public Health<sup>1</sup> reported alarming increases in consequences of opioid use across the board. Emergency department visits increased by 77% from 2015 to 2016, with the largest increase due to heroin overdoses. Hospitalizations also increased by 42% from 2014-2016. Naloxone administrations by EMS personnel increased 250% from 2013 to 2016, and neonatal abstinence syndrome increased 53% from 2011 to 2016. The most recent data from the Illinois Department of Public Health<sup>2</sup> showed that overdoses from heroin and other opioids nearly tripled from 6,868 in 2013 to 15,702 in 2018. In 2018, 2,086

overdoses were fatal. Overdoses were primarily seen in white males between the ages of 25-34 and 45-54. This is especially alarming given that the total number of prescription opioids filled decreased from 7,562,123 in 2015 to 4,850,691 in 2018.

#### Illinois 1115 SUD Demonstration Goals

Against the backdrop provided, this project has six goals, including:

- 1. Increased rates of identification, initiation, and engagement in treatment;
- 2. Increased adherence to and retention in treatment;
- 3. Reductions in overdose deaths, particularly those due to opioids;
- Reduced utilization of emergency departments and inpatient hospital settings for treatment where the utilization is preventable or medically inappropriate through improved access to other continuum of care services;
- 5. Fewer readmissions to the same or higher level of care where the readmission is preventable or medically inappropriate; and
- 6. Improved access to care for physical health and behavioral health conditions among beneficiaries.

#### **Evaluation Questions and Hypotheses**

The following driver diagram presented in Figure B-1 shows the relationships between the demonstration's purpose, the primary drivers that contribute directly to achieve the purpose, and secondary drivers necessary to achieve the primary drivers.

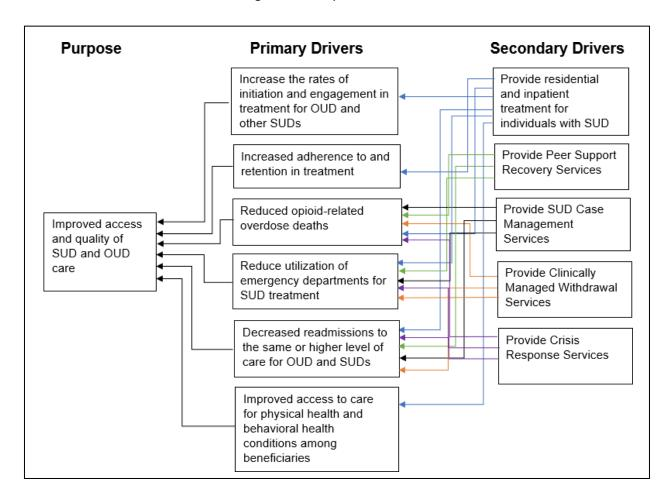


Figure B-1. Purpose and Drivers

## Illinois 1115 SUD Demonstration Goals, Evaluations Questions and Hypotheses

The overall goal is to conduct a robust and data-driven analysis to identify, to the greatest extent possible, a causal relationship between the intervention component and the key outcomes of interest. Where possible, it will be important to explore mechanisms either aiding or hindering the impact of the Waiver component. Table B-1 outlines our goals, evaluation questions and hypotheses.

Table B-1. Illinois 1115 SUD Demonstration Goals, Evaluation Questions, and Hypotheses							
Goals	Evaluation Questions	Hypotheses					
1. Increased rates of identification, initiation, and engagement in treatment.	Does the demonstration increase access to and utilization of SUD treatment services?	1. The demonstration will increase the percent of members referred to and engaging in SUD treatment.					
2. Increased adherence to and retention in treatment	2. Does the demonstration increase adherence to and retention of SUD treatment services?	2. The demonstration will increase the percent of members adhering to SUD treatment.					
3. Reductions in overdose deaths, particularly those due to opioids.	3. Are rates of opioid- related overdose deaths impacted by the demonstration?	3. The demonstration will result in decreased opioid-related overdose deaths.					
4. Reduced utilization of emergency departments and inpatient hospital settings for treatment where the utilization is preventable or medically inappropriate through improved access to other continuum of care services.	4. Does the waiver result in fewer preventable ER visits for SUD?	4. The demonstration will result in fewer ER visits for SUD in the member population.					
5. Fewer readmissions to the same or higher level of care where the readmission is preventable or medically inappropriate.	5. Do waiver enrollees receiving SUD/OUD services experience reduction in readmissions to the same or higher levels of care for SUD/OUD?	5. The demonstration will reduce readmissions to the same or higher levels of SUD care.					
6. Improved access to care for physical health and behavioral health conditions among beneficiaries	6. Do enrollees receiving SUD services experience improved access to care for physical health conditions?	6. The demonstration will increase the percentage of members with SUD who access care for physical health conditions.					

#### **Outcome Evaluation – Primary Drivers**

As shown in the driver diagram for the overall SUD Demonstration (Figure B-1, above), the six primary drivers and five secondary drivers support the hypotheses for the evaluation questions (Table B-1, above) to the performance of the SUD Demonstration. The SUD Demonstration evaluation questions and hypotheses are matched to their respective drivers and measure details within tables B-2 through B-7 below. Additional information about a cost analysis is provided in table B-8.

#### Table B-2. Summary of Measures and Analytic Approach for Primary Driver 1

<u>Demonstration Goal 1</u>: Increased rates of identification, initiation, and engagement in treatment. **Evaluation Question 1**: Does the demonstration increase access to and utilization of SUD treatment services?

**Evaluation Hypothesis 1:** The demonstration will increase the percent of members referred to and engaging in SUD treatment.

Measure Description	Steward	Numerator	Denominator	Data Source	Analytic approach
Initiation and Engagement in SUD Treatment (IET)	NQF #0004 NCQA	Initiation: Number of members who began initiation of treatment through an inpatient admission, residential, outpatient visits, intensive outpatient encounters, or partial hospitalization within 14 days of the index episode start date	Initiation: Members who were diagnosed with a new episode of SUD during the first 10½ months of the measurement year	State Medicaid Claims Data	Descriptive statistics; Interrupted Time Series (ITS) design (pre- & post-intervention period comparison)
Initiation and Engagement of SUD Treatment (IET)	NQF #0004 NCQA	Engagement: Initiation of treatment and two or more engagement events (inpatient admissions, residential, outpatient visits, intensive outpatient encounters or partial hospitalizations) with any SUD diagnosis within 34 days after the initiation event	Engagement: Members who were diagnosed with a new episode of SUD during the first 10½ months of the measurement year	State Medicaid Claims Data	Descriptive statistics; Interrupted Time Series (ITS) design (pre- & post-intervention period comparison)

# Table B-3. Summary of Measures and Analytic Approach for Primary Driver 2

<u>Demonstration Goal 2</u>: Increased adherence to and retention in treatment.

**Evaluation Question 2:** Does the demonstration increase adherence to and retention of SUD treatment services?

**Evaluation Hypothesis 2:** The demonstration will increase the percent of members adhering to SUD treatment.

Measure				Data	Analytic
Description	Steward	Numerator	Denominator	Source	approach
Percentage of beneficiaries with an SUD diagnosis (including beneficiaries with an OUD diagnosis) who used SUD services per month (CMS Metric #3)	CMS	Number of enrollees who receive a service during the measurement period by service type	Number of enrollees	State Medicaid Claims Data	Descriptive statistics; chi square tests of significance comparing target population to baseline and to the comparison group
Continuity of pharmacotherapy for OUD	NQF #3175	Number of participants who have at least 180 days of continuous pharmacotherapy with a medication prescribed for OUD without a gap of more than seven days	Individuals who had a diagnosis of OUD and at least one claim for an OUD medication	State Medicaid Claims Data	Descriptive statistics; chi square tests of significance comparing target population to baseline and to the comparison group
Continuity of Care after Inpatient or Residential Treatment for SUD	NQF #3453	Members with an outpatient visit, intensive outpatient encounter or partial hospitalization, telehealth or filled a prescription for or were administered or ordered a medication for SUD within 7 and 14 days after discharge	Adult Medicaid beneficiary discharges from inpatient or residential treatment for SUD with a principal diagnosis of SUD during from January 1 to December 15 of the measurement year	State Medicaid Claims Data	Propensity- score matching- with control groups (i.e., pre-test period beneficiaries; beneficiaries not receiving case management) after matching on demographic characteristics. Logistic regression (i.e., predicting dichotomous variable of

					receipt of subsequent services, coded 0 for no and 1 for yes)
Continuity of Care After Medically Managed Withdrawal from Alcohol and/or Drugs	NQF#3312	Discharges in the denominator who have an inpatient, intensive outpatient, partial hospitalization, outpatient visit, residential, or drug prescription or procedure within 7 or 14days after discharge from an inpatient hospital, residential addiction program, or ambulatory medically managed withdrawal.	Adult Medicaid beneficiary discharges from medically managed withdrawal from January 1 to December 15 of the measurement year.	State Medicaid Claims Data	Propensity- score matching- with control groups (i.e., pre-test period beneficiaries; beneficiaries not receiving case management) after matching on demographic characteristics. Logistic regression (i.e., predicting dichotomous variable of receipt of subsequent services, coded 0 for no and 1 for yes)

Table B-4. Summary of Measures and Analytic Approach for Primary Driver 3

<u>Demonstration Goal 3</u>: Reduction in overdose deaths, particularly those due to opioids.

**Evaluation Question 3:** Are rates of opioid-related overdose deaths impacted by the demonstration? **Evaluation Hypothesis 3:** The demonstration will result in decreased opioid-related overdose deaths.

Measure Description	Steward	Numerator	Denominator	Data Source	Analytic approach
Opioid Drug Overdose Deaths (CMS Metric #27, OUD Stratum)	CMS	Number of overdose deaths due to opioids among eligible beneficiaries	Number of adult Beneficiaries enrolled in Medicaid for at least one month (30 consecutive days) during the Measurement Period	Mortality data (Vital Statistics); State Medicaid Eligibility and Enrollment data	Descriptive statistics; Trend analysis via Mantel-Haenszel (MH) chi-square test or Fisher's Exact test for comparison of percentages for final year (2023) and pretest year (2017)
Use of Opioids at High Dosage in Persons without Cancer per 1,000 Medicaid beneficiaries (CMS Metric #18)	NQF #2940 (Adult Core Set) PQA NCQA	Number of beneficiaries with opioid prescription claims with daily dosage greater than 120 morphine milligram equivalents for 90 consecutive days or longer	Number of adult Beneficiaries without cancer divided by 1,000. Note: Hospice patients will be Excluded	State Medicaid Claims Data	Descriptive statistics; Interrupted Time Series (ITS) design (pre- & post-intervention period comparison.
Concurrent use of opioids and benzodiaze- pines per 1,000 Medicaid beneficiaries (CMS Metric #21)	PQA (Adult Core Set)	Number of beneficiaries with concurrent use of prescription opioids and benzodiazepines for at least 30 days	Number of adult Beneficiaries without cancer divided by 1,000. Note: Excludes patients in hospice care and those with Cancer	State Medicaid Claims Data	Descriptive statistics; Trend analysis via Mantel-Haenszel (MH) chi-square test or Fisher's Exact test for comparison of percentages for final year (2023) and pretest year (2017).

# Table B-5. Summary of Measures and Analytic Approach for Primary Driver 4

<u>Demonstration Goal 4</u>: Reduced utilization of emergency departments and inpatient hospital settings for treatment where the utilization is preventable or medically inappropriate through improved access to other continuum of care services.

Evaluation Question 4: Does the waiver result in fewer preventable ER visits for SUD?

Evaluation Hypothesis 4: The demonstration will result in fewer ER visits for SUD in the member population.

Measure Description	Steward	Numerator	Denominator	Data Source	Analytic approach
ED utilization for SUD per 1,000 Medicaid beneficiaries (CMS Metric #23)	CMS	Number of ED visits for SUD during the measurement period	Beneficiaries enrolled in Medicaid for at least one month (30 consecutive days) during the measurement period divided by 1,000	State Medicaid Claims Data	Descriptive statistics; Interrupted Time Series (ITS) design (pre- & post-intervention period
ED utilization for OUD per 1,000 Medicaid beneficiaries (CMS Metric #23, OUD stratum)	CMS	Number of ED visits for SUD during the measurement period	Beneficiaries enrolled in Medicaid for at least one month (30 consecutive days) during the measurement period divided by 1,000	State Medicaid Claims Data	comparison).  Descriptive statistics; ITS design; Trend analysis
Inpatient stays for SUD per 1,000 Medicaid beneficiaries (CMS Metric #24)	CMS	Number of inpatient discharges related to a SUD stay during the measurement period.	Beneficiaries enrolled in Medicaid for at least one month (30 consecutive days) during the measurement period divided by 1,000	Encounter, eligibility, and enrollment data	Descriptive statistics; ITS design; Trend analysis.
Inpatient stays for OUD per 1,000 Medicaid beneficiaries (CMS Metric #24, OUD stratum)	CMS	Number of inpatient discharges related to an OUD stay during the measurement period.	Beneficiaries enrolled in Medicaid for at least one month (30 consecutive days) during the measurement period divided by 1,000	Encounter, eligibility, and enrollment data	Descriptive statistics; ITS design; Trend analysis.

# Table B-6. Summary of Measures and Analytic Approach for Primary Driver 5

<u>Demonstration Goal 5</u>: Fewer readmissions to the same or higher level of care where the readmission is preventable or medically inappropriate.

**Evaluation Question 5:** Do waiver enrollees receiving SUD/OUD services experience reduction in readmissions to the same or higher levels of care for SUD/OUD?

**Evaluation Hypothesis 5:** The demonstration will reduce readmissions to the same or higher levels of SUD care.

Measure Description	Steward	Numerator	Denominator	Data Source	Analytic approach
30-Day Readmission for SUD treatment (CMS Metric #25)	CMS	Number of discharges with a subsequent admission to a residential or inpatient facility for SUD treatment at the same or higher level of care within 30 days (i.e., inpatient-to-inpatient, inpatient-to-residential, and residential-to-residential)	Number of discharges from a residential or inpatient facility for SUD treatment.	State Medicaid Claims Data	Descriptive statistics; Interrupted Time Series (ITS) design (pre- & post-intervention period comparison).

# Table B-7. Summary of Measures and Analytic Approach for Primary Driver 6

<u>Demonstration Goal 6</u>: Improved access to care for physical health and behavioral health conditions among beneficiaries

**Evaluation Question 6:** Do enrollees receiving SUD services experience improved access to care for physical health conditions?

**Evaluation Hypothesis 6:** The demonstration will increase the percentage of members with SUD who access care for physical health conditions.

Measure	Steward	Numerator	Denominator	Data	Analytic
Description				Source	approach
Access to preventive/ ambulatory health services for adult Medicaid beneficiaries with SUD	NCQA	Number of beneficiaries with SUD who had an ambulatory or preventive care visit during the measurement period	Number of beneficiaries with an SUD diagnosis	State Medicaid Claims Data	Descriptive statistics; chi square tests of significance comparing target population to baseline and to the comparison group
Tobacco use screening and follow-up for people with alcohol or other drug dependence	NQF #2600	Tobacco use screening and follow-up for people with alcohol or other drug dependence	Total number of beneficiaries	State Medicaid Claims Data	Descriptive statistics; chi square tests of significance comparing target population to baseline and to the comparison group
Annual Dental Visits (ADV) (SUD stratum)	NCQA	Eligible beneficiaries 2–20 years of age with SUD diagnosis enrolled in Medicaid	Number of members 2–20 years of age who had one or more dental visits with a dental practitioner during the measurement year	State Medicaid Claims Data	Descriptive statistics; ITS design; Trend analysis
Adults' Access to Preventive/ Ambulatory Health Services (AAP) (SUD stratum)	NCQA	Eligible beneficiaries 20 years and older with SUD diagnosis enrolled in Medicaid	Number of members 20 years and older who had an ambulatory or preventive care visit during the measurement year	State Medicaid Claims Data	Descriptive statistics; ITS design; Trend analysis
Adolescent Well-Care Visits (AWC) (SUD stratum)	NCQA	Eligible beneficiaries 12–21 years of age with SUD diagnosis enrolled in Medicaid	Number of members 12– 21 years of age who had at least one comprehensive well-care visit with a PCP or an OB/GYN practitioner during	State Medicaid Claims Data	Descriptive statistics; ITS design; Trend analysis

			the measurement year		
Prenatal and Postpartum Care (PPC) – Timeliness of Prenatal Care (SUD stratum)	NCQA	Number of deliveries with live births for eligible members with SUD diagnosis	Number of deliveries that received a prenatal care visit in first trimester, on or before enrollment start date, or within 42 days of enrollment in the Organization	State Medicaid Claims Data	Descriptive statistics; ITS design; Trend analysis
Prenatal and Postpartum Care (PPC) – Postpartum Care (SUD stratum)	NCQA	Number of deliveries with live births for eligible members with SUD diagnosis	Number of deliveries that had a postpartum visit on or b/w 7 & 84 days after delivery	State Medicaid Claims Data	Descriptive statistics; ITS design; Trend analysis

# **Cost Analysis**

As part of the overall evaluation and in addition to the evaluation measures listed above, a cost analysis of the 1115 Waiver in Illinois will be conducted using three approaches (see table B-8 below). Difference-in-difference analyses comparing beneficiaries two years pre-waiver with those who received services under the waiver will be used for Illinois beneficiaries if feasible, depending on data quality and availability. If not, comparison state data and/or Interrupted Time Series analysis will be considered as alternatives.

The first approach will examine total costs across all beneficiaries with a SUD diagnosis and/or treatment service by month. This will be based on the claims data for inpatient, outpatient, pharmacy, and long-term care claims. Second, the total SUD costs will be calculated, including IMD costs, other SUD costs, and non-SUD costs to determine the level of costs related to diagnosis and treatment of SUD. Third, changes in expenses as a predictor or driver will be considered, including ED visits, overdose deaths, service utilization, and any other relevant predictor variables encountered during our investigation that are reasonable to include in the analysis.

Approximately 80% of Illinois' Medicaid beneficiaries are in managed care. SUD treatment services, including demonstration pilot program costs, are built into the Managed Care capitation rates. Payment rates reported by MCOs on encounter claims will be used to identify costs for MCO-enrolled beneficiaries, depending on data quality and availability. If it is determined this data is not sufficient, the Medicaid FFS cost for the same service will be applied to encounter claims to calculate costs.

	Table B-8. Overall Evaluation Cost Analysis								
Measure Description	Steward	Numerator	Denominator	Data Source	Analytic approach				
Total Cost PMPM	CMS- constructed	Total cost for all claims for beneficiaries with SUD	Total number of beneficiaries with SUD diagnosis and/or treatment services	State Medicaid Claims Data	Descriptive statistics; Difference-in-difference or ITS as appropriate				
Non-IMD SUD Spending	CMS- constructed	Total cost of non-IMD claims for SUD diagnosis and treatment	Total number of beneficiaries with SUD diagnosis and/or treatment services	State Medicaid Claims Data	Descriptive statistics; Difference-in- difference or ITS as appropriate				
SUD Spending within IMDs	CMS- constructed	Total cost of SUD IMD claims for beneficiaries with SUD	Total number of beneficiaries with SUD diagnosis and/or treatment services	State Medicaid Claims Data	Descriptive statistics; Difference-in- difference or ITS as appropriate				
Outpatient costs, non- ED	CMS- constructed	Total cost of outpatient, non-ED claims for beneficiaries with SUD	Total number of beneficiaries with SUD diagnosis and/or treatment services	State Medicaid Claims Data	Descriptive statistics; Difference-in- difference or ITS as appropriate				
Outpatient costs, ED	CMS- constructed	Total cost of outpatient, ED claims for beneficiaries with SUD	Total number of beneficiaries with SUD diagnosis and/or treatment services	State Medicaid Claims Data	Descriptive statistics; Difference-in-difference or ITS as appropriate				
Inpatient costs	CMS- constructed	Total cost of inpatient claims for beneficiaries with SUD	Total number of beneficiaries with SUD diagnosis and/or treatment services	State Medicaid Claims Data	Descriptive statistics; Difference-in- difference or ITS as appropriate				
Pharmacy costs	CMS- constructed	Total cost of pharmacy claims for beneficiaries with SUD	Total number of beneficiaries with SUD diagnosis and/or treatment services	State Medicaid Claims Data	Descriptive statistics; Difference-in- difference or ITS as appropriate				
LTC costs	CMS- constructed	Total cost of LTC claims for beneficiaries with SUD	Total number of beneficiaries with SUD diagnosis and/or treatment services	State Medicaid Claims Data	Descriptive statistics; Difference-in-difference or ITS as appropriate				

#### **Individual SUD Pilot Demonstration Evaluations**

In addition to the overall demonstration evaluation shown above, Illinois will also conduct evaluations for four of the individual pilots that are currently being implemented. Due to the varying implementation dates, the pre- and post-waiver data will be gathered according to reflect the demonstration period. These four pilots support the secondary drivers and the hypotheses for the evaluation questions (Table B-1, above) to the performance of the SUD Demonstration. The SUD Demonstration hypotheses and research questions are presented in tables B-9 through B-12 below, along with measure details and the analytic approach to be used. Demonstrations 1-3 began on February 1, 2019. Propensity score matching will compare pre-intervention groups from July 2017 through June 2018 and post-intervention groups who received services on or after February 1, 2019.

## Table B-9. Pilot Demonstration 1 (Clinically Managed Withdrawal Management Services Pilot)

**Hypothesis 1**: Individuals receiving clinically managed withdrawal management for OUD/SUD will have fewer ED visits relative to matched controls.

**Research question 1**: Will Medicaid recipients exposed to clinically managed withdrawal management have fewer ED visits?

nato totto. Es tiolic.							
Measure description	Steward	Numerator	Denominator	Data source	Analytic approach		
Emergency	None	The number of	Beneficiaries	State	Propensity score		
department		ED visits for	enrolled in	Medicaid	matching-comparing		
visits for		SUD during the	Medicaid for at	Claims	withdrawal management		
SUD-related		measurement	least one month	data	recipients in Waiver with		
diagnoses		period	(30 consecutive		control groups after		
and			days) during the		matching on		
specifically			measurement		demographic		
for OUD			period		characteristics.		

#### Table B-10. Pilot Demonstration 2 (SUD Case Management Pilot)

**Hypothesis 1**: Individuals newly receiving SUD Case Management will have reduced criminal justice involvement.

**Research question 1**: Will Medicaid recipients receiving SUD case management report fewer arrests at discharge from treatment?

Measure description	Steward	Numerator	Denominator	Data source	Analytic approach
Number of Arrests reported in the 30 days prior to discharge from SUD treatment	None	Number of beneficiaries reporting any (i.e., 1+) arrests in the past 30 days prior to Discharge	Total number of beneficiaries receiving SUD case management services.	DARTS discharge data collected as part of monitoring SAMHSA's National Outcome Monitoring Standards (NOMS)	Propensity score matching comparing participants receiving case management in Pilot 3 vs. Matched controls reporting 1+ arrest but not receiving case management.

**Hypothesis 2:** Individuals receiving SUD Case Management (CM) will have improved continuity of care.

**Research question 2**: Will Medicaid recipients exposed to SUD CM have an additional SUD visit within 7 to 14 days post index service?

Measure description	Steward	Numerator	Denominator	Data source	Analytic approach
Continuity of Care after SUD CM	NQF #3453	Members with an Outpatient visit, Intensive Outpatient encounter or Partial hospitalization, telehealth or filled a Prescription for or were administered or ordered a Medication for SUD within 7 and 14 days after Discharge	Adult Medicaid beneficiary discharges from inpatient or residential treatment for SUD with a principal diagnosis of SUD during from January 1 to December 15 of the measurement year	State Medicaid Claims Data	Propensity-score matching- with control groups (i.e., pre-test period beneficiaries; beneficiaries not receiving case management) after matching on demographic characteristics. Logistic regression (i.e., predicting dichotomous variable of receipt of subsequent services, coded 0 for no and 1 for yes)

# Table B-11. Pilot Demonstration 3 (Peer Recovery Support Services (PRSS) Pilot)

**Hypothesis 1**: Individuals newly receiving peer recovery support services will have improved continuity of care after receiving the service.

**Research question 1**: Will Medicaid recipients exposed to peer recovery support services have an additional SUD visit within 7 to 14 days post index service?

Measure description	Steward	Numerator	Denominator	Data source	Analytic approach
Continuity of Care after Peer Recovery Support Services (PRSS)	NQF- 3453	Members with an outpatient visit, intensive outpatient encounter or partial hospitalization, telehealth or filled a prescription for or were administered or ordered a medication for SUD within 7	Adult Medicaid beneficiary discharges from inpatient or residential treatment for SUD with a principal diagnosis of SUD during from January 1 to December 15 of the measurement year	State Medicaid Claims Data	Propensity-score matching with control groups (i.e., beneficiaries receiving residential from an MCO-covered facility not providing PRSS) after matching on demographic characteristics. Logistic regression (i.e., predicting dichotomous variable of receipt of subsequent services, coded 0 for no and 1 for yes)

		and 14 days after discharge			
ED utilization for SUD per 1,000 Medicaid beneficiaries (CMS Metric #23)	None	Number of ED visits for SUD during the measurement period	Beneficiaries enrolled in Medicaid for at least one month (30 consecutive days) during the measurement period divided by 1,000	State Medicaid Claims Data	Propensity-score matching with control groups (i.e., beneficiaries receiving residential from an MCO-covered facility not providing PRSS) after matching on demographic characteristics Logistic regression (i.e., predicting dichotomous variable of receipt of ED services, coded 0 for no and 1 for yes)

## **Crisis Intervention Pilot Demonstration Evaluation**

In addition to the SUD-based evaluation components detailed above (overall and individual pilots), Illinois seeks to evaluate its piloted introduction of Crisis Intervention, an alternative to inpatient hospitalization. Demonstration 4, the Crisis Intervention Pilot, is slated to begin in 2021. This evaluation's post-intervention comparison will be based on the actual start the date and the pre-intervention period will be the preceding year.

# Table B-12. Pilot Demonstration 4 (Crisis Intervention Services Pilot)

**Hypothesis 1**: Individuals Newly Receiving Crisis Intervention Services Will Have Greater Initiation and Engagement in Treatment

**Research question 1**: Does the demonstration increase access to and utilization of SUD treatment services?

30111003:						
Measure description	Steward	Numerator	Denominator	Data source	Analytic approach	
Plan All- Cause Readmissions	None	At least one acute unplanned readmission for any diagnosis within 30 days of the date of discharge from the index hospital stay, that is on or between the second day of the measurement year and the end of the measurement	Medicaid beneficiaries age 18 and older with a discharge from an acute inpatient stay (index hospital stay) on or between January 1 and December 1 of the measurement year.	State Medicaid Claims Data	Descriptive statistics; chi square tests of significance comparing target population to baseline and to the comparison group	
		year				

Thirty-day all-cause unplanned readmission following psychiatric hospitalization in an inpatient psychiatric facility (IPF)	NQF# 2860	The measure estimates the incidence of unplanned, all-cause readmissions to IPFs or short-stay acute care hospitals following discharge from an eligible IPF index admission. A readmission is defined as any admission that occurs within 3-30 days after the discharge date from an eligible index admission to an IPF, except those considered planned.	The target population for this measure is beneficiaries discharged from an inpatient psychiatric facility with a principal diagnosis of a psychiatric disorder. A readmission within 30 days is eligible as an index admission, if it meets all other eligibility criteria.	State Medicaid Claims Data	Logistic regression: Predicting dichotomously scored variable of readmission within 30 days after index event (coded as 0 for no and 1 for yes).
---	-----------	--	---	-------------------------------------	--

# Methodology

#### **Overall Evaluation**

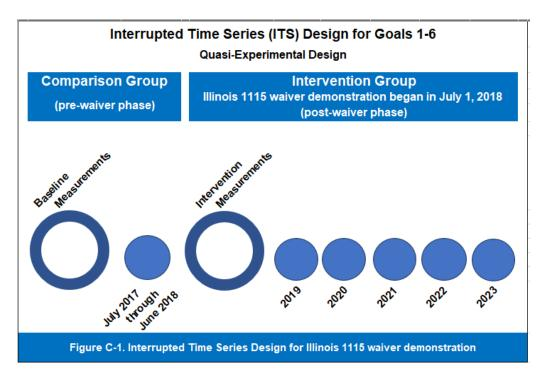
Because the Illinois Medicaid Section 1115 Demonstration Waiver is open to all eligible Medicaid recipients, an experimental evaluation design is not feasible. The overall evaluation of the waiver demonstration will utilize a strong quasi-experimental pre-post design that compares trends in outcome measures before implementation of the waiver amendment to the time period directly after. Such designs are recommended by CMS for waiver demonstrations (see <a href="https://www.medicaid.gov/medicaid/section-115-demo/downloads/evaluation-reports/causal-inference.pdf">https://www.medicaid.gov/medicaid/section-115-demo/downloads/evaluation-reports/causal-inference.pdf</a>). In order to attribute any observed changes over time to the amendment, a comparison group will be matched to the target population, if possible. Comparison groups will be utilized on an outcome-by- outcome basis when an adequate comparison pool is available. The comparison group will be selected from a similar state who does not have the same community-based behavioral health transformation waiver.

# **Interrupted Time Series**

Interrupted Time Series is an increasingly popular quasi-experimental alternative to true experiments. It is particularly useful when a randomized trial is not feasible or unethical, but multiple measurements are still viable. It works best with short-term outcomes that are expected to change relatively quickly after a policy is implemented.

Interrupted Time Series involves collecting data at multiple time points before and after an interruption; an interruption of introducing a policy or program, such as the Illinois 1115 Waiver Demonstration for behavioral health transformation. It detects whether an intervention has a significantly greater effect than any underlying secular trend.

Interrupted Time Series assumes that in the absence of an intervention (waiver demonstration), the trend would remain constant when measuring the changes. It uses segmented regression to measure immediate level changes (i.e., a change in the intercept) in the rate of the outcome as well as changes in the trend (slope). 'Segmented' simply refers to a model with different intercept and slope coefficients for the pre- and post-interruption time periods. Figure C-1 below displays the intended one- year baseline measurements from July 2017 to June 2018 and the five-year intervention period from July 2018 – June 2023.



A single time series describes only the interruption/waiver state. The pre-waiver trend projected into the waiver period serves as the counterfactual. Such a regression model can be explained as below:

$$Y = \beta_0 + \beta_1 T + \beta_2 X + \beta_3 X T + \varepsilon$$

Where T is the time elapsed beyond the start of the study (July 2017 to June 2018 as pre-period, July 2018 as interruption time, July 2019 to June 2023 as post-interruption time)

X is the study phase (pre-waiver=0, post-waiver=1) Y is the outcome at time T

XT is the time after interruption/waiver

β<sub>0</sub> represents the intercept or starting level of the outcome variable

β<sub>1</sub> is the slope or trajectory of the outcome variable until the introduction of the waiver in July 2018

β<sub>2</sub> represents the change in the level of the outcome that occurs in the period immediately following the introduction of the waiver (compared with the counterfactual)

 $\beta_3$  represents the difference between pre-waiver and post-waiver slopes of the outcome

We will look for significant p-values in  $\beta 2$  to indicate an immediate waiver effect, or in  $\beta 3$  to indicate a waiver effect over time (Linden and Adams 2011).

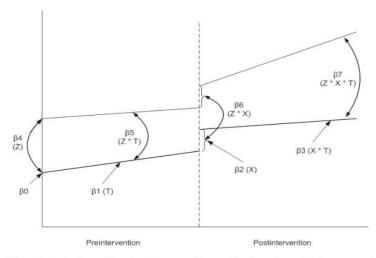


Figure 1. Visual depiction of a single group (lower line) and multiple group (upper and lower lines) interrupted time-series design, from Linden and Adams (2011)

A single interrupted time series cannot exclude confounding due to other interventions or events occurring around the time of the intervention. One approach to minimize such potential confounding events is to add a control series so that there are both before- after comparison and an intervention-control group comparison. Therefore, the above model can be strengthened by including a comparable "control" state where the 1115 waiver demonstration didn't occur. In this case, data will be collected from both treatment state and control state during the same time period. This will compare the changes at the intervention/waiver state (IL) to changes at another state where no intervention/waiver occurred. In this case, the regression equation expands to:

$$y = \beta_0 + \beta_1 T + \beta_2 X + \beta_3 X T + \beta_4 Z + \beta_5 Z T + \beta_6 Z X + \beta_7 Z X T + \varepsilon$$

Where Z is a dummy variable indicating treatment (1) or control (0)

ZT is time for treatment and 0 for control

ZX is study phase for treatment and 0 for control

ZXT is time after interruption/waiver for treatment and 0 for control

 $\beta_4$  is the difference in the level between treatment and control prior to the waiver  $\beta_5$  is the difference in the slope between treatment and control prior to the waiver  $\beta_6$  is the difference in the level between treatment and control in the period

immediately following the waiver

β<sub>7</sub> is the difference between treatment and control in the slope after initiation of the waiver

In order to estimate the level and slope changes, Interrupted Time Series requires a minimum of 8 data points before and 8 data points after the waiver implementation to maintain sufficient power to estimate the regression coefficients.<sup>3</sup> However, to incorporate any seasonality in time series data, if the unit of time is month, 12 data points are recommended to avoid seasonal biases.<sup>4</sup>

In selecting a comparison state, the state needs to be exposed to any other interventions or events that might affect the intervention/waiver state. However, it should not be exposed to any interventions or events that could impact on the comparison state alone. Our effort will be to select a comparison state that is similar to our state in terms of exposure to other interventions and demographic characteristics, if possible. Details regarding the selection of a comparison state and any challenges related to data access will be further outlined in the evaluation reports.

## **Data Source**

De-identified Medicaid claims and encounter data covering one year prior to waiver (July 1, 2017 to June 30, 2018) and 5 years post waiver (July 1, 2018 to June 30, 2023) will be collected from the Illinois Department of Healthcare and Family Services (HFS). Additional data sources include the Illinois Department of Public Health's data on opioid overdoses, as well as the DARTS data forms collected by the Illinois DHS' Division of Substance Use Prevention and Recovery (SUPR).

The administrative Medicaid and Medicaid Managed Care claims data include the following:

- ICD-9/10 Diagnosis Codes
- CPT procedure codes
- Service dates
- Reimbursement amounts (allowed amounts)
- Deductibles/copays/coinsurance paid (Managed Care patients)
- Identity of the provider (Physician NPI codes)
- Identify of referring provider (Physician NPI code)
- Identity of the facility of service (Organization NPI codes)
- Provider 5-digit zip code
- Place of Service (POS) codes (e.g., physician office, outpatient clinic, etc.)
- Facility type codes (e.g., inpatient, outpatient, ER, Nursing Home, etc.)
- Individual patient identifiers (masked)
- Identifier for plan subscriber (masked)
- Patient age
- Patient income
- Patient gender
- Patient 5-digit zip code of residence
- Admission and discharge dates
- Reason for discharge
- Admission type code (e.g., admitted through ER, transfer from another hospital, etc.)
- Target population

Data will be limited to Illinois Medicaid and Medicaid Managed Care (MCO) recipients with Substance Use Disorder (identified using ICD-9 and ICD-10 diagnostic codes) who

are 18 to 64 years of age in the study period. SUD individuals that are enrolled in the waiver demonstration will be flagged to identify the target population.

# **Comparison Group**

Following CMS's "SMI/SED AND SUD EVALUATION DESIGN GUIDANCE", we strive

to collect two ideal comparison groups that include another state Medicaid population similar to ours and/or prospectively collected information prior to the start of the intervention/waiver.<sup>5</sup>

#### Limitations

Limitations in this evaluation include the availability/comprehensiveness of records in the pre-test period and data lag. Per billing record trends, there were fewer than anticipated SUD claims in 2017 (pre-test period). This would result in a possible upward bias in the waiver effects. Because of this, analyzing comparison state data may help address shortcomings of our pre-test period data from the Illinois claims. While the evaluation aims to incorporate such comparison state data, difficulties in identifying an appropriate comparison state and/ or obtaining claims data would present a further limitation.

An additional limitation is that there is often a billing lag in submitting claims, as well as a lag in terms of posting clean statewide datasets. For example, at this writing (March 9<sup>th</sup>, 2021), the 2019 data for other states is listed as "pending." Thus, our project will access the most recent data possible to fulfill the analyses described above.

# **Supplemental Pilot Evaluations**

The overall evaluation using the Interrupted Time Series design provides a strong quasi-experimental evaluation of the overall 1115 waiver demonstration project.

Additionally, whenever it adds value, we will complete supplemental evaluations on select pilots to enhance our understanding of the impact of each individual pilot.

For example, there is little data on whether adding Peer Recovery Support Services (PRSS) to residential treatment enhances outcomes. Thus, by matching those receiving PRSS to comparable control participants, we can isolate the potential benefits of the PRSS services. This adds substantial value to the overall evaluation, as there is much recent interest in adopting PRSS. Furthermore, understanding whether case management reduces criminal involvement, relative to matched controls not receiving case management, would be highly informative.

The outcomes for each pilot evaluation were listed above in tables B6-B8. These pilots include the following services: clinically managed withdrawal support, SUD case management, and peer recovery support.

Each of these evaluations are similar to the overall evaluation, with a key exception. When considering the effects of each of these services separately, we will construct control groups using propensity score matching.

# **Propensity Score Matching**

In many settings, participation in a treatment (in our case, a particular pilot) is voluntary. As a result, outcomes across the participants and non-participants would likely differ even in the absence of any treatment. For example, if individuals who would participate in a given pilot are healthier on dimensions which are unobservable to researchers but contribute to good outcomes, then it would not be surprising to see them have better outcomes (than those who would not participate in the same pilot) even in the absence of any pilot participation or actual treatment.

What is of interest in the effect of the pilot on outcomes NET of any of these unobservable differences. In the absence of a randomized control trial, one could compare outcomes across individuals who participated in a pilot to those from very similar individuals who did not. Although finding a perfect "twin" among non-participants for each participant may be impossible (as it requires matching on all observable and unobservable dimensions), one could at least try to do so using available observable information.

# **Matching Variables**

The following is a non-exhaustive list of potential variables on which participants can be matched.

- County of residence/treatment
- Age group
- Gender
- Income as a percentage of Federal Poverty Level (FPL) (<100% FPL, 100-138% FPL, 138%+ FPL)
- Medicaid plan type (traditional Medicaid, Medicaid Managed Care plan)
- Presence of children in the household
- Presence of comorbidities (i.e., other ICD psychiatric or physical health diagnoses)
- Number of prior hospitalizations for OUD/SUD-related diagnosis (ICD-9) codes
- Presence of a chronic condition as defined by the Healthcare Cost and Utilization Project (HCUP)

# **Data sources-Treatment and Comparison Groups**

Table C-1 summarized the treatment and comparison groups used in the individual pilot evaluations. We present information on the pilot, the outcome variables, the treatment and comparison groups, and the potential limitations of using propensity score matching to make the comparisons. Additional detail about the outcomes appears in Tables B6- B8.

Table C-1. Sum	Table C-1. Summary of Treatment and Control Populations for Propensity Score Matching						
Analyses	Analyses						
Hypotheses: Re	elative to matche	ed controls, partic	ipants in the pilots	will have better	r outcomes.		
Pilot	Pilot Outcomes Treatment Matched Data Potential						
	Group Controls sources Limitations						

Clinically Managed Withdrawal		Members receiving residential services under waiver		Claims Data	Too low a ratio of potential matches to waiver recipients Unobserved variables
Case Management	Number of Arrests Continuity of Care	Members receiving case management under waiver	Members with similar history of criminal involvement not receiving case management under waiver		Too low a ratio of potential matches to waiver recipients Unobserved variables
Peer Recovery Support Services	Continuity of Care ED visits	Members receiving case management under waiver	receiving residential but not	Residential data;	Too low a ratio of potential matches to waiver recipients Unobserved variables

# **Potential limitations**

Although a one-to-one matching of participants to non-participants based on every single observable variable would be favorable, this may require a large ratio of available comparison subjects. Potential solutions involve use of K:1 matching with replacement, where comparison subjects (i.e., good matches) can be matched multiple times to treatment participants (e.g., beneficiary receiving Peer Recovery Support under the waiver). Additionally, purchasing other state's claims data may result in a much larger pool of potential control subjects that would enable the analysis.

Bias could still occur if participants and non-participants remain different on dimensions which are unobservable to the researcher but, nevertheless, contribute to the measured outcomes.

## **Timeline**

Task	Projected Dates
Evaluation Contractor (CPRD) Data Processing	
Determine required variables, timeline of variables (monthly, quarterly), and dates needed for overall evaluation and individual pilot evaluations.	July 2021
CPRD requests and receives access to Illinois Medicaid Claims Data	July 2021
CPRD receives data and examines for accuracy and feasibility	July 2021 – August 2021
CPRD processes data – cleaning and merging of data files received	August 2021 - October 2021
Initial Data Analysis and Interim Report Writing	
Descriptive Statistics Primary Driver 1 – Descriptive statistics for 2 measures Primary Driver 2 – Descriptive statistics for one measure	September 2021

	1
Primary Driver 3 – Descriptive statistics for 3 measures	
Primary Driver 4 – Descriptive statistics for 4 measures	
Primary Driver 5 – Descriptive statistics for 1 measure	
Primary Driver 6 – Descriptive statistics for 7 measures	
Chi-Square Analyses	
Primary Driver 2 – Chi-square for 2 measures	September 2021
Primary Driver 3 – Chi-square for 2 measures	
Primary Driver 6 – Chi-square for 2 measures	
CPRD team works to develop interim report update to CMS	September 2021
Interim Report Due	October 2021
Accessing Comparison State Data	
Investigate state data sets and waiver status to determine a suitable	June 2021-July 2021
comparison state dataset	
Determine required variables, number of cases, timeline, dates, and other	August 2021
required information to include in the request	
Develop a Security Plan for data transfer and data sharing between the	October 2021
University of Illinois and the comparison state's data custodian	
Submit a request and process payment to access the 2017-most current	October 2021
comparison state data.	
Estimated date of receipt for comparison state dataset	October 2022
Additional data requests for subsequent year(s) of data	October 2022
Estimated date of receipt for comparison state dataset	October 2023
Overall Evaluation Analysis	
Interrupted Time Series (ITS) Analysis	
Primary Driver 1 – ITS for 2 measures	
Primary Driver 3 – ITS for 1 measure	September 2022 –
Primary Driver 4 – ITS for 4 measures	June 2023
Primary Driver 5 – ITS for 1 measure	04110 2020
Primary Driver 6 – ITS for 5 measures	
Propensity Score Matching (PSM) Analysis	September 2022 –
Primary Driver 2 – PSM for 2 measures	June 2023
Summarize analysis findings for overall demonstration evaluation	July 2023 –
Carimian 25 analysis in amgs for everal action or all all of evaluation	September 2023
Individual Pilot Demonstration Analyses	Coptombol 2020
That vidual 1 not both of ottation 7 that year	
Descriptive Statistics and/or Chi-Square Analyses	October 2023 –
Crisis Intervention Pilot Evaluation, All Cause Readmission	April 2024
Propensity Score Matching (PSM) Analysis and/or Logistic Regression and/or	
difference-in-differences approach	
Clinically Managed Withdrawal – 1 measure SUD Case Management – 1 measure under hypothesis one and 1 measure	October 2023 –
under hypothesis two	April 2024
Peer Recovery Support Specialists – 2 measures	
Crisis Intervention – 1 measure	
Summarize analysis findings for pilot demonstration evaluations	May 2024 – July
	2024
Compile Analysis Summaries and Develop Final Summative Evaluation Repor	
	December 2024
Summative Evaluation Report Due	December 2024

# **Evaluation Budget**

Table D-1. Eva	luation Budg	et FY21-23	
Hypotheses: F	Relative to Ma	atched controls, participants in the pilots will have bett	er outcomes.
Description	Percent Effort	Role/Description	Budgeted Amount
<u>Personnel</u>			
Evaluator	.15	Oversee entire evaluation Lead evaluation reports	Salary: \$552,853 Fringe: \$259,342
Project Manager	.4	Assist with evaluation reports	
Data Analysts	2.20	Analyze data	Total: \$812,195
Graduate Assistant	.625	Clean data Assist with data analyses Assist with writing reports	
Supplies			
Computers		Two computers, one each for 2.0 FTE data analysts	\$3,200
Travel			
National Trave	I N/A	Presentation of findings at national conferences (3 staff members at one conference annually)	\$12,240
<u>Other</u>			
Comparison claims data/ Telecom	N/A	Purchase of other state's beneficiary data (\$120,000) Telecom costs (\$7,233)	\$127,233
CPRD Lease		Lease expense prorated per FTE	\$22,386
Consultant		Christina Andrews-five days of consulting per year	\$15,608
<u>ICR</u>		ICR (Charged at 21.7% of MTDC)	\$233,138
Total Budgeted	d Amount		\$1,329,891
(Estimated at f	or full three y	ears, from July 1, 2020 through June 30th, 2023)	



March 9, 2020

To Whom It May Concern,

This purpose of this letter is to provide a statement about my status as an Independent Evaluator for the State of Illinois' Behavioral Health Transformation 1115 demonstration. Currently, I serve as the director of the Center for Prevention Research and Development (CPRD) at the University of Illinois in Urbana-Champaign. Our agency agrees to do this evaluation under contract with the Office of Medicaid Innovation and the Illinois Department of Healthcare and Family Services.

I was involved in developing the initial evaluation plan in collaboration with other professors at a separate campus in the Illinois system. They have since left the project. I have worked with OMI and IL DHFS to revise the original evaluation plan. Below please find a description of my evaluation team, as well as a detailed response to the reviewer comments on the original evaluation plan.

My experience and that of my staff at CPRD are well suited to conduct a fair and impartial evaluation and ensure that there are no conflicts of interest. We look forward to preparing an objective Evaluation Report for this project.

Sincerely,



Douglas C. Smith, Ph.D. Professor, School of Social Work

# University of Illinois at Urbana-Champaign (UIUC)-Personnel

Douglas C. Smith, PhD (Evaluator), is an Associate Professor of Social Work and Director of the Center for Prevention Research and Development (CPRD) at the University of Illinois at Urbana-Champaign. He has prior direct practice experience working in residential substance use disorder (SUD) treatment and providing case management services in state-funded facilities serving individuals from low-income backgrounds. His research focuses on substance use disorder treatment outcomes among adolescents and emerging adults (ages 18-29). The latter comprise an especially at-risk population that account for approximately 25% of all opiate users in the United States, have poorer retention and engagement in treatment, are of childbearing age, and may need developmentally appropriate case management services focused on occupational functioning. Dr. Smith has previously been funded to complete substance use disorder (SUD) treatment evaluations by the National Institutes of Health (NIH), the Substance Abuse and Mental Health Administration (SAMHSA), and the United States Department of Justice (DOJ). His nearly 50 peer-reviewed publications largely focus on substance use disorder treatment outcomes. Among those most relative to this evaluation are articles or chapters on 1) how the presence of DSM- 5 diagnosed withdrawal syndromes predict a return to substance use (Davis, Smith et al., 2017), 2) the limited work on peer recovery support specialists (Smith, Schwebel, and Larimer, 2017) in SUD treatment, 3) the use of case management services in family-based adolescent substance use disorder treatment (Smith et al., 2006), and 4) the use of propensity score matching in evaluating SUD treatment outcomes (Smith et al., 2011).

Crystal Reinhart, PhD, (Project Manager) Dr. Crystal Reinhart is a Research Scientist at the Center for Prevention Research and Development (CPRD) at the University of Illinois in Urbana-Champaign. She currently works on the Illinois Youth Survey project, which collects data from middle and high school students in Illinois. This data has contributed to several peer-reviewed publications and collaborations with researchers around the state to further understanding of substance use, perceptions about substance use, and a variety of other health and safety issues among youth. She is passionate about addressing the opioid crisis in Illinois, is a member of the Illinois Opioid Advisory Council, and recently developed a comprehensive epidemiological profile on opioid use in Illinois. In addition to her work on the survey, Dr. Reinhart is contracted with the Leukemia & Lymphoma Society and Tufts University Medical Center to study cancer survivorship among adolescents and young adults. She received her PhD in Community Psychology from Wichita State University in 2010.

Alex Lee, (PhD Student), is a PhD student supervised by Dr. Smith. He will assist with data cleaning, report writing, and analyses.

Data Analysts (TBA). CPRD currently employs one full time Master's and one full-time PhD level data analysts who have experience working on very large substance use prevention (Illinois Youth Survey, IYS, n=230,000) and home visitation datasets (i.e., MIECHV). We will hire two full-time analysts to work on this project to join our data analysis unit at CPRD. Additionally, Shahana Begum will allocate .25 effort on this project. Thus, we will have 2.25 data analysts dedicated to this project.

## References

Illinois Department of Public Health. (2017). State of Illinois comprehensive opioid data report. Available at:

 $\underline{\text{http://www.dph.illinois.gov/sites/default/files/publications/publicationsdoil-opioid data-report.pdf}.$ 

Illinois Department of Public Health. (2019). Opioid data dashboard [online data portal]. Retrieved from https://idph.illinois.gov/OpioidDataDashboard/.

A. K. Wagner, S. B. Soumerai, F. Zhang and D. Ross-Degnan; Journal of Clinical Pharmacy and Therapeutics (2002) 27, 299–309

Hategeka C, et al. BMJ Global Health 2020; 5:e003567. doi:10.1136/bmjgh-2020-003567

Comparison Group Evaluation Design. https://www.medicaid.gov/medicaid/section-1115-demo/downloads/evaluation-reports/comparison-grp-eval-dsgn.pdf

# Appendix B: Citations

- Illinois Department of Public Health. (2017). State of Illinois comprehensive opioid data report. Accessed January 15, 2023: <a href="https://dph.illinois.gov/content/dam/soi/en/web/idph/files/publications/publicationsdoil-opioid-data-report.pdf">https://dph.illinois.gov/content/dam/soi/en/web/idph/files/publications/publicationsdoil-opioid-data-report.pdf</a>
- 2. Illinois Department of Public Health. (2019). Opioid data dashboard [online data portal]. Accessed January 15, 2023: https://idph.illinois.gov/OpioidDataDashboard/
- 3. Centers for Medicare and Medicaid. *Monitoring Metrics for Section 1115 Demonstrations with SUD Policies*. 2020. HHS-0938-2020-F-1934. Accessed March 20, 2023: <a href="https://www.hhs.gov/guidance/document/monitoring-metrics-section-1115-demonstrations-sud-policies-0">https://www.hhs.gov/guidance/document/monitoring-metrics-section-1115-demonstrations-sud-policies-0</a>
- 4. National Committee for Quality Assurance. *HEDIS Measurement Year 2020 & Measurement Year 2021 Volume 2 Technical Specifications for Health Plans.* 2020. Item #10284-100-21. Accessed February 2023: <a href="https://store.ncqa.org/hedis-my-2020-my-2021-volume-2-epub.html">https://store.ncqa.org/hedis-my-2020-my-2021-volume-2-epub.html</a>
- Saunders H, Rudowitz R. Demographics and health insurance coverage of nonelderly adults with mental illness and substances use disorders in 2020. Accessed April 24, 2023: <a href="https://www.kff.org/medicaid/issue-brief/demographics-and-health-insurance-coverage-of-nonelderly-adults-with-mental-illness-and-substance-use-disorders-in-2020/">https://www.kff.org/medicaid/issue-brief/demographics-and-health-insurance-coverage-of-nonelderly-adults-with-mental-illness-and-substance-use-disorders-in-2020/</a>.
- 6. National Quality Forum. *Tobacco Use Screening and Follow-up for People with Serious Mental Illness or Alcohol or Other Drug Dependence*. 2015. Accessed March 9, 2023: <a href="https://www.qualityforum.org/Qps/QpsTool.aspx">https://www.qualityforum.org/Qps/QpsTool.aspx</a>
- 7. Saloner B, Krawczyk N, Solomon K, Allen ST, Morris M, Haney K, et al. Experiences with substance use disorder treatment during the COVID-19 pandemic: Findings from a multistate survey. Int J Drug Policy. 2022; 101: 103537. doi:10.1016/j.drugpo.2021.103537
- 8. Ciccarone D. The rise of illicit fentanyls, stimulants and the fourth wave of the opioid overdose crisis. Curr Opin Psychiatry. 2021; 34(4): 344-350. doi:10.1097/YCO.000000000000717
- 9. Venkatesh AK, Janke AT, Kinsman J, Rothenburg C, Goyal P, Malicki C, et al. Emergency department utilization for substance use disorders and mental health conditions during COVID-19. PLoS One. 2022; 17(1): e0262136. doi:10.1371/journal.pone.0262136
- 10. Roy CM, Bollman EB, Carson LM, Northrop AJ, Jackson EF, Moresky RT. Assessing the indirect effects of COVID-19 on healthcare delivery, utilization and health outcomes: a scoping review. Eur J Public Health. 2021; 31(3): 634-640. doi:10.1093/eurpub/ckab047
- 11. Choi SE, Simon L, Basu S, Barrow JR. Changes in dental care use patterns due to COVID-19 among insured patients in the United States. J Am Dent Assoc. 2021; 152(12): 1033-1043.e3. doi:10.1016/j.adaj.2021.07.002

# Attachment C: Public Notice Documents

HFS provides copies of the following public notice documents issued as described under application section XIV above:

- Abbreviated Public Notice
- Full Public Notice
- Tribal Notice
- Illinois Register Notice and receipt confirmation
- Public Hearing Agenda
- Copies of State Designated Webpage utilized for public notice and input period
- Copy of HFS Listserv email to stakeholder groups

Please note that the formatting of the public notice documents may have changed upon merged into the final application submission to CMS. Public notice materials as published in their original formats can be viewed on the state's designated section 1115 webpage available here: <a href="https://hfs.illinois.gov/medicalproviders/cc/1115demonstrationwaiverhome.html">https://hfs.illinois.gov/medicalproviders/cc/1115demonstrationwaiverhome.html</a>.

#### **ILLINOIS REGISTER**

#### DEPARTMENT OF HEALTHCARE AND

#### FAMILY SERVICES NOTICE OF PUBLIC

#### **INFORMATION**

- 1) Statutory Authority: 5 ILCS 100/5-70(c)
- Summary of Hearing: The Illinois Department of Healthcare and Family Services is seeking a five-year extension of the Behavioral Health Transformation Section 1115 Demonstration (Project Number 11-W-00316/5) approved by the Centers for Medicare & Medicaid Services (CMS). The proposed extension application and other related materials are available for review and public input through June 12, 2023 as described in this notice. Pursuant to CMS federal rules for section 1115 demonstrations, the hearings will provide the opportunity to learn about and provide input on the draft extension proposal.

Illinois is proposing to extend the demonstration with a revamped program design that broadens the focus of this section 1115 demonstration program to address several key social determinants of health (SDOH) by implementing health related social needs (HRSN) benefits to reduce found healthcare disparities in Illinois' healthcare system. Accordingly, the proposed new name for this demonstration program extension is the "Illinois Healthcare Transformation Section 1115 Demonstration."

This section 1115 demonstration was originally approved on May 7, 2018, to pilot the provision of targeted services aimed at treating addictions to opioids and other substances that were not directly available to Illinois Medicaid beneficiaries. Through the implementation of 10 pilot programs, the state intended to test how the provision of additional opioid use disorder/substance use disorder (OUD/SUD) services informed its efforts to transform the behavioral health system in Illinois. These OUD/SUD pilots provided access to less costly community-based services that were anticipated to help beneficiaries improve their health and avoid more costly services provided through an institution. Illinois implemented the demonstration effective July 1, 2018, and the demonstration is currently set to end on June 30, 2023.

The initiatives within the draft extension Section 1115 demonstration will help HFS achieve the following goals:

- Identify and assess causes of disparities, including the identification and revision of policies and operations that perpetuate health inequities in order to effectively close gaps in health and improve healthcare access, quality, and outcomes;
- Implement effective technologies and solutions that expand data collection, reporting, and analysis in order to make data-informed and person-centered decisions that will lead to better access to equitable care and coverage;
- Create and sustain capacity within healthcare organizations with a workforce skilled at meeting the unique needs of the communities of Illinois;

#### ILLINOIS REGISTER

#### DEPARTMENT OF HEALTHCARE AND FAMILY SERVICES

#### NOTICE OF PUBLIC INFORMATION

- Offer culturally and linguistically responsive care, providing communities with improved health care, patient safety, and experiences; and,
- Tailor programs to individuals and communities, resulting in improved access to care and services.

The following are the proposed benefits within the draft extension:

- SUD Services in Institutions for Mental Diseases (IMD)
- SUD Case Management
- Housing Supports
- Employment Assistance
- Medical Respite
- Food and Nutrition Services
- Violence Prevention and Intervention, Addressing Adverse Childhood Events
- Non-Medical Transportation
- Community Reintegration: Transitioning from Incarceration
- Community Reintegration: Transitioning from Institutions

The following are the proposed pilots or program features within the draft extension:

- Healthcare Transformation Collaboratives that drive local, innovative approaches to deliver high-quality health care, with an intentional focus on HRSN
- Supports for Justice-Involved Populations to assist in successful community reintegration and promote health and well-being
- Violence Prevention and Intervention community-led initiatives, in partnership with local and state agencies, along with person-centered and trauma-informed case management and other services, to prevent and reduce the health impact of violence in communities and homes
- Outreach and Engagement to promote health and well-being, with a focus on preventive health in underserved communities through culturally responsive, enhanced care management services
- Community Health Worker (CHW) Training that will create a workforce of CHWs who serve people of the communities in which they live
- Safety Net Hospital Health Equity and Access Leadership (HEAL) Grant Program that will support projects that reduce health disparities, advance health equity, and improve access to quality healthcare services
- Treatment for Individuals with SUD Pilot that will continue to authorize
  expenditures for primary SUD treatment services to short-term residents in
  facilities that meet the definition of an IMD, including providing SUD case
  management services to assist beneficiaries with accessing needed medical,
  social, educational, and other services
- Housing Support Services Pilot that will authorize pre-tenancy supports and

- tenancy sustaining services
- Supported Employment Services Pilot that will authorize supported employment services to eligible beneficiaries through a person-centered planning process when eligible services are identified in the individuals' plan of care
- Continuum of Care Facility Licensure that will provide individuals with intellectual or developmental disabilities with a person-centered and inclusive environment by allowing seamless transitions and promoting choice

The draft section 1115 demonstration extension, the full public notice, and related materials were posted for a minimum 30-day public comment period starting May 12, 2023 through June 12, 2023, on the 1115 Demonstration Waiver Home page located on the HFS website:

https://hfs.illinois.gov/medicalproviders/cc/1115demonstrationwaiverhome.html.

# 3) <u>Date, Time, and Location of Public Hearings:</u>

May 19, 2023

1:00 pm to 3:00 pm

Illinois Department of Transportation

Hanley Building Conference Center – Auditorium 2300 S. Dirksen Parkway

Springfield, IL 62764

May 22, 2023

10:00 am to 12:00 pm

University of Illinois Chicago - College of Pharmacy 833 South Wood Street - Room 134-1

Chicago, IL 60612

May 25, 2023

10:00 am to 12:00 pm

Via WebEx. Please Register at the following link:

https://illinois.webex.com/weblink/register/rd11246f9d640a2caabbf0cf3c3881cae

## 4) Other Pertinent Information:

- Attendees must sign in at the registration desk outside of the public hearing location.
- People who want to provide oral testimony should indicate their intentions during

registration and are encouraged to submit a written copy of the testimony at that time.

- Written testimony from individuals choosing not to speak also will be accepted during the registration period.
- Speakers will be heard on a first come, first serve basis.
- Individuals giving oral testimony should limit their comments to three minutes.
- Organizations are asked to select one spokesperson to present oral testimony on their behalf and will be asked to limit their comments to five minutes.
- To assist the orderly conduct of the hearing and ensure that the opinions of all interested individuals and/or groups are considered, the department may impose other rules of procedure as necessary, including, but not limited to, adjusting the time limit or the order of presentation.
- 5) Name and Address of Agency Contact Person: Any interested party may direct comments, data, views, or arguments concerning this proposal. Comments not provided at the hearing must be submitted and received by June 12, 2023, through the following methods:
  - Email to <a href="https://example.com/HFS.BBPC@Illinois.gov">HFS.BBPC@Illinois.gov</a>; or
  - Mail to:

Kelly Cunningham Medicaid Administrator

Division of Medical Programs

Department of Healthcare and Family Services 201 South Grand Avenue East, 3<sup>rd</sup> Floor Springfield, IL 62763

This notice is provided in accordance with the federal requirements in 42 CFR 431.408.

# DEPARTMENT OF HEALTHCARE AND FAMILY SERVICES

#### **FULL PUBLIC NOTICE**

#### BEHAVIORAL HEALTH TRANSFORMATION SECTION 1115 DEMONSTRATION EXTENSION

The Illinois Department of Healthcare and Family Services (HFS) is seeking a five-year extension of the Behavioral Health Transformation Section 1115 Demonstration (Project Number 11-W-00316/5) approved by the Centers for Medicare & Medicaid Services (CMS). Pursuant to CMS federal rules for section 1115 demonstrations at 42 CFR 431.408, HFS is providing this full public notice to describe the key components of the proposed extension. The proposed draft extension application and other related materials are available for review and public input for a minimum 30-day period starting May 12, 2023, through June 12, 2023, as described in this notice. As described below, the demonstration will be renamed the "*Illinois Healthcare Transformation Section 1115 Demonstration*" to align with the new proposed design for the demonstration extension.

# **Demonstration Background:**

This section 1115 demonstration was originally approved as the "Behavioral Health Transformation Section 1115 Demonstration" on May 7, 2018, to pilot the provision of certain services aimed at treating addictions to opioids and other substances that were not directly available to Illinois Medicaid beneficiaries. Through the implementation of 10 pilot programs, the goal of the demonstration was to test how the provision of additional opioid use disorder/substance use disorder (OUD/SUD) services informed HFS efforts to transform the behavioral health system in Illinois. These OUD/SUD pilots provided access to less costly community-based services that were anticipated to help beneficiaries improve their health and avoid more costly services provided through an institution. Illinois implemented the demonstration July 1, 2018, but experienced overall start-up and implementation delays with the demonstration pilots due to several circumstances (such as addressing challenges caused by the COVID-19 pandemic) and changes in the Medicaid behavioral health landscape in Illinois. As such, Illinois only implemented 4 of the 10 original pilots as listed in the below table:

No.	Pilot Name and Description
1	Residential and Inpatient Treatment for Individuals with Substance Use Disorder (SUD) Pilot – This pilot authorized expenditures for otherwise covered services furnished to otherwise eligible individuals who were primarily receiving treatment and withdrawal management services for SUD and who were short-term residents in facilities that meet the definition of an institution for mental diseases (IMD).
2	Clinically Managed Withdrawal Management Services Pilot – This pilot authorized withdrawal management services such as intake, observation, medication services, and discharge services. The services had to be recommended by a Physician or a Licensed Practitioner of the Healing Arts and must be delivered in accordance with an individualized plan of care.

SUD Case Management Pilot – This pilot authorized SUD case management services to assist beneficiaries with accessing needed medical, social, educational, and other services. Case management services were individualized for beneficiaries in treatment, reflecting needs identified in the assessment process, and those developed within the treatment plan.

Peer Recovery Support Services Pilot – This pilot authorized peer recovery support services delivered by individuals in recovery from a substance use disorder (peer recovery coach) who is certified to provide counseling support to help prevent relapse and promote recovery.

The COVID-19 pandemic and other early program implementation delays had lasting effects preventing the full implementation of the above four pilot programs and delayed care across the healthcare spectrum (for example, higher usage of telehealth services, increased emergency room visits due to the closure of some services, and potential delays in care post-shutdown due to closures and staffing shortages). Despite these challenges, preliminary data from the interim evaluation of the demonstration indicate that 39% of the performance metrics are progressing as expected, with several beginning to stabilize and having the potential to show change in the final two years of the current five-year demonstration period. The demonstration is currently set to end on June 30, 2023. With the proposed section 1115 demonstration extension application submitted to CMS after completion of the formal 30- day state public input period, HFS will seek a short-term temporary extension approval period to continue the current demonstration as approved while HFS works with CMS to negotiate the parameters for the formal approval of a five-year demonstration extension.

# <u>Demonstration Extension Proposal</u>:

Illinois is proposing to extend the demonstration with a revamped program design that broadens the focus of this section 1115 demonstration program to address several key social determinants of health (SDOH) by implementing health related social needs (HRSN) benefits to reduce found healthcare disparities in Illinois' healthcare system. It is well documented that SDOH are major factors in addressing avoidable complications from undetected and undertreated chronic diseases which lead to poor health outcomes and higher medical costs. Section 1115(a) Medicaid demonstration authority is the best pathway to achieve these goals because the standard payment and programmatic constraints of the Medicaid statute do not fully provide the necessary levers to address the comprehensive set of goals of the state to achieve an equity-driven healthcare system that invests in underserved communities, increases access to community-based health services and creates innovative collaborations aimed at bridging gaps in the delivery of care. Accordingly, the proposed new name for this demonstration program extension is the "Illinois Healthcare Transformation Section 1115 Demonstration."

Aligning to CMS's five health equity priority areas, the **goals and objectives** of the initiatives proposed for the section 1115 demonstration extension are as follows:

- Identify and assess causes of disparities, including the identification and revision of
  policies and operations that perpetuate healthcare inequities in order to effectively
  close gaps in health and improve healthcare access, quality, and outcomes.
- Implement effective technologies and solutions that expand data collection,

- reporting, and analysis in order to make data-informed and person-centered decisions that will lead to better access to equitable care and coverage.
- Create and sustain capacity within healthcare organizations with a workforce skilled at meeting the unique needs of the communities of Illinois.
- Offer culturally and linguistically responsive care, providing communities with improved health care, patient safety, and experiences.
- Tailor programs to individuals and communities, resulting in improved access to care and services.

# Program Design and Benefits

Through the implementation of nine pilot initiatives (i.e., 6 new; 3 currently approved; and 6 discontinued from the original five-year demonstration design) described in the below table, this demonstration extension will direct community-based investments to provide or facilitate the provision of HRSN services in geographic areas with the highest rates of social vulnerability and a presence of significant economic, environmental, and socio-cultural healthcare access barriers to achieving and maintaining good health.

No.	Pilot Initiative	Status within this Extension Request	Medicaid Program Goal(s)	Supports the Primary 1115 Goal/Objective(s)
1	Healthcare Transformation Collaboratives (HTCs) that drive local, innovative approaches to deliver high- quality healthcare, with an intentional focus on addressing HRSN	New	Reorient the healthcare delivery system in Illinois around people and communities	Identify and assess causes of disparities, including the identification and revision of policies and operations that perpetuate healthcare disparities, to effectively close gaps and improve healthcare access, quality, and outcomes.
2	Supports for Justice-Involved Populations to assist in successful community reintegration and improved health and well-being	New	Improve and customize the coordination of care and supports available before and during transitions	Identify and assess causes of disparities, including the identification and revision of policies and operations that perpetuate healthcare disparities, to effectively close gaps and improve healthcare access, quality, and outcomes.
3	Violence Prevention and Intervention community-led initiatives, in partnership with local and state agencies, along with person-centered and trauma-informed case	New	Prevent violence, including gun violence, as well as reduce the impact of prolonged, chronic stress and trauma resulting from it	Identify and assess causes of disparities, including the identification and revision of policies and operations that

No.	Pilot Initiative	Status within this Extension Request	Medicaid Program Goal(s)	Supports the Primary 1115 Goal/Objective(s)
	management and other services, to prevent and reduce the health impact of violence in communities and homes			perpetuate healthcare disparities, to effectively close gaps and improve healthcare access, quality, and outcomes.
4	Outreach and Engagement to promote health and well-being, with a focus on preventive health in underserved communities through culturally responsive, enhanced care management services	New	Improve the health and well-being of individuals in underserved communities	Offer culturally and linguistically responsive care, providing communities with improved health care, patient safety, and experiences.
5	Community Health Worker (CHW) Training that will create a workforce of CHWs who serve people of the communities in which they live	New	Identify, recruit, train, and certify a workforce of CHWs who serve the communities in which they live	Create and sustain capacity within healthcare organizations with a workforce skilled at meeting the unique needs of the communities of Illinois.
6	Safety Net Hospital Health Equity and Access Leadership (HEAL) Grant Program that will support projects that reduce health disparities, advance health equity, and improve access to quality healthcare services	New	Ensure that vulnerable people and communities have access to quality healthcare	Implement effective technologies and solutions that expand data collection, reporting, and analysis to make data-informed and person-centered decisions that will lead to better access to equitable care and coverage.
7	Treatment for Individuals with Substance Use Disorder (SUD) Pilot that will continue to authorize expenditures for primary SUD treatment services to short-term residents in facilities that meet the definition of an institution for mental diseases (IMD), including providing SUD case management services to assist beneficiaries with accessing	Current and continuing without changes	Maintain critical access to OUD and SUD services and continue delivery system improvements for these services to provide more coordinated and comprehensive OUD/SUD treatment for Medicaid beneficiaries	Tailor programs to individuals and communities, resulting in improved access to care and services.  Case management services are individualized for beneficiaries in treatment, reflecting needs identified in the assessment process,

No.	Pilot Initiative	Status within this Extension Request	Medicaid Program Goal(s)	Supports the Primary 1115 Goal/Objective(s)
	needed medical, social, educational, and other services			and those developed within the treatment plan.
8	Housing Support Services Pilot that will authorize pre-tenancy supports and tenancy sustaining services	Current and continuing with proposed changes	Provide care coordination and other proven strategies to help people experiencing homelessness, or at risk of becoming homeless, to stay in stable and secure housing situations	Identify and assess causes of disparities, including the identification and revision of policies and operations that perpetuate healthcare disparities, to effectively close gaps in health and improve healthcare access, quality, and outcomes.
9	Supported Employment Services Pilot that will authorize supported employment services to eligible beneficiaries through a person-centered planning process when eligible services are identified in the individuals' plan of care	Current and continuing with proposed changes	Promote an Illinois workforce that is sufficiently sized, diversified, culturally competent and trained	Create and sustain capacity within healthcare organizations with a workforce skilled at meeting the unique needs of the communities of Illinois.

# Benefits and Eligibility

Through these nine pilot initiatives, the proposed demonstration extension will provide the HRSN services listed in the table below in accordance with the pilot eligibility criteria also defined in the table. The proposed demonstration benefits will be additional services not yet permissible for coverage under the state's Medicaid program or Children's Health Insurance Program (CHIP) in accordance with federal regulations.

The proposed HRSN benefit will be administered through the statewide Medicaid managed care program. Illinois Medicaid managed care enrollment is mandatory for all eligible state plan populations, except as follows:

- Medicaid managed care is voluntary for American Indians and/or Natives of Alaska and full benefit dual-eligible adults (MMAI) who are not accessing long-term services and supports (LTSS).
- · Children enrolled in the Medically Fragile Technology Dependent (MFTD) Waiver
- Individuals not eligible for full Medicaid coverage under the state plan but are eligible for certain limited program benefits or are subject to Medicaid "spend down" requirements to become eligible for coverage. These populations are:
  - o Individuals in a Spenddown Program

- o Individuals receiving temporary medical benefits
- o Individuals getting care in the Illinois Breast and Cervical Cancer Program
- o Individuals receiving private insurance that pays for hospital and doctor visits
- o Individuals getting care in the Medicaid Family Planning Program

All Medicaid state plan populations enrolled in full-scope Medicaid coverage will be eligible for this demonstration. Individuals who are eligible for voluntarily enrollment in a Medicaid managed care will be eligible to receive clinically appropriate HRSN services upon enrollment into a plan. Individuals only eligible for limited benefit Medicaid plans are not eligible for the demonstration.

1115	Eligible Medicaid	Eligibility Needs Criteria	Benefit Description	
Benefit	Population(s)			
Housing Support	Individuals enrolled in Medicaid managed care who meet the needs criteria	Are experiencing homelessness, at risk for homelessness or institutional placement, including individuals fleeing violence, assault, or other dangerous, unsafe, life-threatening circumstances related to violence, and meet one of the following:  • Have received care in EDs, hospitals, or crisis centers on multiple occasions (twice in six months or four times in 12 months); or  • Have been determined to be high-risk or high cost based on service utilization or healthcare history; or  • Have complex physical health needs (persistent, disabling, or progressively life-threatening physical health conditions that require improvement or stabilization to prevent deteriorated functioning); or  • Have a behavioral or mental health need requiring improvement or stabilization to prevent deteriorated functioning; or  • Are experiencing a high-risk pregnancy or complications associated with pregnancy, or are infants (up to one year	<ul> <li>Intensive case management/care coordination to support housing stability, including access to Supplemental Security Income (SSI)/ Social Security Disability Insurance (SSDI) benefits using models such as SOAR (SSI/SSDI Outreach, Access, and Recovery) to provide application assistance and support through determination</li> <li>Housing navigation, including location assistance</li> <li>Inspection fees for housing safety and quality</li> <li>Application fees and fees to secure needed identification</li> <li>Home accessibility and safety modifications, including medically necessary air conditioners, heaters, humidifiers, air filtration devices and ventilation improvements/repairs or mold/pest remediation, generators, refrigeration units, as well as accessibility ramps, handrails, and grab bars</li> <li>Security deposit and rent/temporary housing up to six months (including arrears)</li> <li>Utility deposits, activation fees, and back payments</li> <li>Other one-time transition and moving costs, including movers, and essential home furnishings</li> </ul>	

1115 Benefit	Eligible Medicaid Population(s)	Eligibility Needs Criteria	Benefit Description
		old) born of such pregnancies; or  Is a young adult, aged 18 through 26 who has aged out of Foster Care; or  Are transitioning from institutions or carceral settings	<ul> <li>Tenancy sustaining supports</li> <li>Intensive case management/care coordination to support housing stability, including tenant rights education and eviction prevention</li> <li>Early identification of at-risk behaviors</li> <li>Education and connection to resources</li> </ul>
Medical Respite	Individuals enrolled in Medicaid managed care who meet the needs criteria	Are experiencing homelessness or are at risk for homelessness, and meet one of the following:  • Are at risk for ED/hospitalization or institutional care; or  • Currently in the ED or hospitalized; or  • In institutional care	<ul> <li>Recuperative care may be offered for up to six months and includes:</li> <li>Specialized, onsite case management</li> <li>Connections to other health related services</li> <li>Transition support</li> <li>Limited support for activities of daily living and/or instrumental activities of daily living</li> <li>Monitoring of the individual's ongoing medical or behavioral health condition(s) (e.g., monitoring of vital signs, assessments, wound care, medication monitoring)</li> </ul>
Food and Nutrition Services	Individuals enrolled in Medicaid managed care who meet the needs criteria	Identified as being food insecure, and meet one of the following:  Have a chronic condition, such as diabetes or cancer; or  Have a behavioral or mental health condition; or  Are pregnant or up to 60 days postpartum	<ul> <li>Up to six months of:         <ul> <li>Case management</li> <li>Nutrition education, coaching, and skill development</li> <li>Group nutrition classes</li> </ul> </li> <li>Assistance in identifying healthy foods and permanent food sources</li> <li>Application assistance for SNAP and other available resources</li> <li>Stocked refrigerator and pantry when transitioning out of institutional settings or a prolonged hospitalization</li> <li>Medically tailored, home-delivered (or for pick-up) meals (up to three meals a day for up to six months)</li> <li>Cooking supplies for meal prep and nutritional welfare, such as pots, pans, and utensils</li> </ul>

1115 Benefit	Eligible Medicaid Population(s)	Eligibility Needs Criteria	Benefit Description
Employment Assistance	Adults 18 years of age and older who are enrolled in Medicaid managed care who meet the needs criteria	Identified as needing employment assistance, and meet one of the following:  • Have a physical, intellectual, or developmental disability; or  • Have a behavioral or mental health condition; or  • Are very low income (e.g., recipients of Temporary Assistance for Needy Families)	<ul> <li>Pre-vocational/job-related discovery or assessment</li> <li>Person-centered employment planning</li> <li>Job development and placement assistance, including job carving and vocational analysis</li> <li>Benefits education and planning</li> <li>Assessing and developing natural supports</li> <li>Job training and coaching</li> <li>Career advancement services</li> <li>Employee/employer negotiations</li> <li>Asset development</li> <li>Follow-along supports</li> </ul>
Violence Prevention and Intervention	Individuals enrolled in Medicaid managed care who are identified as needing this service	Survivors of violence, people currently experiencing violence, and individuals at risk of experiencing violence	<ul> <li>Injury, prevention, and violence case management services</li> <li>Violence intervention services</li> <li>Evidence-based parenting curriculum</li> <li>Home visitation services</li> <li>Dyadic therapy</li> </ul>
Non-medical Transportation	Individuals enrolled in Medicaid managed care who are identified as needing this service	Are identified as needing transportation to needed, non-medically related services, supports, or locations	<ul> <li>Grocery store or food pantry trips</li> <li>Pharmacy trips</li> <li>Trips to social services agencies for application assistance/support</li> <li>Trips to Support Groups or similar meetings</li> <li>Trips to other HRSN services, such as violence intervention services, housing support, or employment support (including to and from job interviews)</li> </ul>
Justice- Involved Community Reintegration – Transitioning from Incarceration	Individuals enrolled in Medicaid managed care and involved with the justice system	Individuals transitioning from incarceration	Up to 90 days before release,         Re-entry case management services, including:         Obtaining identification         Connecting to the HRSN employment assistance services if needed as well as addressing the additional

1115 Benefit	Eligible Medicaid Population(s)	Eligibility Needs Criteria	Benefit Description
			preparation needed to navigate employment for post-incarcerated individuals  Connecting to the HRSN housing support services if needed as well as addressing the additional housing barriers for post- incarcerated individuals  Physical and behavioral health clinical consultation services provided in-person or via telehealth  Laboratory and radiology services  Medications and medication administration  MAT for all types of SUD with accompanying counseling  Services of community health workers and community navigators with lived experiences  Upon exit, a minimum 30-day supply, as clinically appropriate and consistent with the approved Medicaid State Plan, of covered outpatient prescribed medications and over-the-counter drugs and durable medical equipment
Community Reintegration – Transitioning from Institutions	Individuals enrolled in Medicaid managed care who are transitioning out of institutional settings, including, but not limited to, Class	Individuals transitioning from institutional settings	<ul> <li>Linkages to various HRSN services including Housing Support, Food and Nutrition, Employment Assistance, and Non-Medical Transportation</li> <li>Transition assistance and coaching, including peer-based outreach, engagement, and support pre- and post-transition</li> </ul>

1115 Benefit	Eligible Medicaid Population(s)	Eligibility Needs Criteria	Benefit Description
	Members of the Williams and Colbert Consent Decrees		<ul> <li>Individualized plan to address social isolation using person-centered goals</li> <li>Linkages to social supports and recreation to mitigate impact or risk of health impacts from social isolation, including transportation to community and senior centers, places of worship, park districts, libraries, etc.</li> </ul>
SUD Case Management	Individuals enrolled in Medicaid managed care or Medicaid fee-for- service with an OUD/SUD diagnosis	Individuals with an OUD/SUD diagnosis who qualify for diversion into treatment from the criminal justice system	<ul> <li>Comprehensive assessment and periodic reassessment of individual needs to determine the need for continuation of case management services</li> <li>Transition to a higher or lower level of SUD care</li> <li>Development and periodic revision of a client plan that includes service activities</li> <li>Communication, coordination, referral, and related activities including connections to deflection and diversion programs and HRSN services</li> <li>Monitoring service delivery to ensure beneficiary access to services and the service delivery system</li> <li>Monitoring the individual's progress</li> <li>Patient advocacy, linkages to physical and mental health care, transportation and retention in primary care services</li> </ul>
SUD Services in Institutions for Mental Diseases (IMDs)	Individuals enrolled in Medicaid managed care or Medicaid fee-for- service with an OUD/SUD diagnosis	Individuals with an OUD/SUD diagnosis who are primarily receiving treatment and withdrawal management services for SUD while a short-term resident in a facility that meets the definition of an IMD	Clinically appropriate SUD treatment services for short-term residents in residential and inpatient treatment settings that qualify as an IMD

Impact of Demonstration Extension on Traditional Medicaid Program Eligibility

The proposed demonstration extension does not propose any changes to Medicaid eligibility. Standards for eligibility remain set forth under the state plan. All individuals will continue to derive their eligibility through the Medicaid state plan and are subject to all applicable Medicaid laws and regulations in accordance with the Medicaid state plan. All Medicaid eligibility standards and methodologies for these eligibility groups remain applicable. This demonstration extension is therefore not expected to impact Medicaid program eligibility or enrollment trends. All full-scope Medicaid state plan populations with an identified need for an SUD or HRSN benefit, who meet the state's eligibility needs criteria as defined in the above table will receive 1115 support services as described above.

### **Demonstration Cost-Sharing**

No cost-sharing requirements will be associated with this section 1115 demonstration extension.

### **Delivery System**

The proposed 1115 benefits will be implemented statewide through managed care and HFS is engaging its provider community and managed care organizations (MCOs) on appropriate phases for rolling out the provision of HRSN services. SUD case management services and SUD services provided to enrollees while in a short-term IMD stay will be provided under either managed care or fee-for-service. All other 1115 benefits will be provided exclusively through an MCO. The rollout of certain HRSN services may be prioritized based on level of need, such as medical respite and housing supports.

### Other Program Modifications proposed for Demonstration Extension:

Repurposing Cook County Medicaid Disproportionate Share Hospital (DSH) payments to Create a New "Community Reinvestment Pool" – Illinois requests expenditure authority to repurpose a portion or all of Cook County's annual DSH allotment (up to approximately \$331 million) to be spent on HRSN initiatives in underserved communities as another tool to advance goals around equity. Cook County safety net patients and families experience significant system complexity and inequities that impact both their health and ability to access healthcare. Unmet healthcare and social needs persist and are rooted in long-term systemic oppression across the lived experience. Significant portions of the population served by the safety net remained uninsured or underinsured. Along with barriers to healthcare access, safety net patients endure the effects of the inequitable impacts of SDOH, including housing, food, transportation, jobs and economic security, safety and freedom from violence. The repurposed Cook County DSH allotment will create a pool to finance strategies that tie directly to improving health and health equity in underserved communities. This "pool" approach is expected to complement the goals and outcomes of the nine proposed pilot

initiatives. All other aspects of the annual DSH allotment and hospital-specific DSH payments made to qualifying Illinois hospitals will remain the same.

- Continuum of Care Facility Licensure The Illinois General Assembly enacted the Continuum of Care Services for the Developmentally Disabled Act<sup>1</sup> to authorize a new type of license for organizations providing services to individuals with developmental disabilities to be known as a "continuum of care" license. This new licensing category will create an "umbrella" license for organizations that provide a continuum of services to people with intellectual or developmental disabilities I/DD. The basis for the enactment of "continuum of care" license is to protect the welfare. safety, and rights of individuals with disabilities; provide additional options for care and services for individuals with developmental disabilities; and provide a model of care that can transition individuals with developmental disabilities in a seamless and timely manner across the continuum of residential care settings and supportive services in a manner that maximizes enrollee choice and satisfaction. The Act directs HFS to request from the government a "waiver pursuant to the federal Social Security Act" in order to define the requirements for a "continuum of care" facility licensure, to establish a process to receive and maintain such a license, and to establish an alternative budget-neutral reimbursement approach for adopting "continuum of care" facility licensure. The new "continuum of care" license will be implemented in compliance with the CMS home & community-based settings criteria.
- Provider Rate Increase Requirements In accordance with other CMS 1115
  approvals with HRSN related authorities, HFS expects that as a condition of CMS'
  approval of this extension request, HFS will be required to increase and sustain
  Medicaid fee-for-service (currently only SUD services) provider base payment rates
  and managed care payment rates in primary care, behavioral health, or obstetrics
  care, should the state's Medicaid to Medicare provider rate ratio be below 80
  percent in one of these categories. HFS will work with CMS to implement this
  program change upon approval to the extent applicable.

### Enrollment and Expenditure Estimates for the Proposed Extension by Demonstration Year (DY):

In accordance with other CMS 1115 approvals with HRSN related authorities, HFS is requesting a "hypothetical" budget neutrality methodology for the HRSN service and infrastructure initiatives to be implemented over the extension period. HFS is similarly requesting hypothetical (i.e. "passthrough") expenditures to implement the legislatively directed "continuum of care" license and the DSH Community Reinvestment pool components of the proposal. The total estimated expenditures to implement all program initiatives under the 1115 extension are listed below. These expenditure estimates reflect total costs for the approximate 400,000 Medicaid eligibles that will be enrolled in each year of the proposed demonstration extension period. More detail on these annual, aggregate estimates are available in Section XII of the proposed extension application for public comment.

Demonstration Year (DY) (annual cycle = July 1 through June 30)	Estimated 1115 Expenditures
DY6	\$1,338,697,241
DY7	\$1,354,983,835
DY8	\$1,560,924,469
DY9	\$1,756,891,694
DY10	\$1,905,817,045
Estimated 5-Year Total	\$7,917,314,284

### Budget Neutrality Assessment over the Current Five-year Demonstration Period:

The start-up and implementation delays of the original demonstration pilots additionally impacted the level of financial spending under the current demonstration period. As mentioned above, only 4 of the 10 original pilots were implemented to varying degree. As implementation of these four original pilots began to ramp up, HFS experienced another unforeseen complication caused by an internal system edit to the state's Medicaid eligibility system that impacted the ability to separately identify certain claims derived from the coverage authorized under the 1115 demonstration. Thereby expenditure data for the initial 5-year period is limited as described below. However, since identification of the issue, HFS has worked diligently to fully assess and develop a solution to the claiming issue going forward with the extension of the demonstration that will be discussed further below. While the current claiming system edit is still in effect, HFS utilized alternative approaches to extract available enrollment and expenditure data for the current, original demonstration approval period. Data was pulled from the HFS Enterprise Data Warehouse (EDW) using a known set of identifiers for applicable providers, the participants, and the service pilots. While the below enrollment and expenditure data does not lend to a traditional "without waiver" versus "with waiver" comparative approach to budget neutrality, we believe the data does suggest that the four 1115 pilots implemented did not exceed the expected "without waiver" ceiling approved for the current 5-year demonstration period.

### SUD Case Management Pilot

The current approved budget neutrality "without waiver" capped enrollment for each demonstration year. HFS was able to extract some data on the unduplicated number of individuals who received a service under this pilot and cost data when certain service procedure codes were utilized in alignment with the benefit. That data is reflected in the below table.

Demonstration Year (DY)	Estimated 1115 Enrollees that Received SUD Case Management	Estimated 1115 Expenditures SUD Case Management
DY01	351	\$1,067
DY02	1008	\$3,645
DY03	911	\$75,367
DY04	1054	\$196,139

DY05 1054	\$196,139
-----------	-----------

While the above enrollment and expenditure data does not lend to a traditional "without waiver" versus "with waiver" comparative approach to budget neutrality, we believe the data does soundly suggest that this 1115 pilot did not exceed the expected "without waiver" ceiling for the current demonstration period. The state stayed well within the established STC enrollment limits that ranged from 2,040 in DY1 up to 2,835 enrollees in DY5. Per the approved STCs, the "without waiver" ceiling for this pilot just for demonstration year one was expected to be \$3,236,746 (this number is based on the full enrollment limit of 2,040 enrollees or 24,480 member months at the "without waiver" PMPM cost of \$132.22). Due to the limited ability to fully implement this pilot as discussed, the total estimated 5-year cost of \$472,357 (totaling the above annual estimated costs) is far less than the level of spending that was anticipated for the demonstration pilot. Thereby, while not a traditional PMPM budget neutrality calculation, it does align with the intended nature of budget neutrality in that is indicates that the expenditures were no more than expected federal Medicaid outlays.

### Peer Recovery Support Services Pilot

The approved budget neutrality "without waiver" authorized capped enrollment for each demonstration year. The implementation of this pilot occurred nearly concurrent to the effective date of the HFS eligibility system edit that limited the separate identification of 1115 specific service costs. Thereby, no claims data or utilization data could be identified in the MCO data set examined for the initial 5-year demonstration period. Because payment for peer recovery support services happened through capitated MCO payments, the level of spending is expected to be within the parameters of the STC PMPM "without waiver" expenditure ceilings for this pilot, which ranged from \$162.50 in DY1 up to \$173.83 in DY5. Enrollment was also limited due to implementation challenges; however, the claims data reviewed allowed identification of unduplicated person counts by unique ID. The state stayed well within the established enrollment limits as reflected below.

Demonstration Year (DY)	Estimated "Without Waiver" Enrollee Limit per STCs	Estimated 1115 Enrollees that Received Peer Recovery Support
DY01	160	23
DY02	240	38
DY03	240	54
DY04	320	47
DY05	320	47 (estimated)

Although the data does not permit a traditional PMPM budget neutrality calculation, the limited implementation of this pilot along with the level funding for MCO capitation payments, suggests that this pilot did not exceed expected federal Medicaid outlays for current the demonstration period.

### Clinically Managed Withdrawal Management Services Pilot

The current approved budget neutrality "without waiver" capped enrollment for each demonstration year. The limited implementation of this demonstration pilot was compounded by low beneficiary take- up of this 1115 service. HFS was able to extract data on the unduplicated number of individuals who received a service under this pilot as reflected in the below table. The claims data reviewed allowed identification of persons by unique ID but did not support a calculation of "member months." The expenditures reported on the MBES/CBES CMS 64 as reflected in the below table were too limited to produce a traditional PMPM assessment.

Demonstration Year (DY)	Estimated Number of 1115 Enrollees that Received Withdrawal Management Services	1115 Expenditures Reported on CMS 64 as of Qtr 1/2023
DY01	15	\$1,003
DY02	45	\$3,620
DY03	8	\$0
DY04	1	\$0
DY05	1	\$0

While the above enrollment and expenditure data does not lend to a traditional "without waiver" versus "with waiver" comparative approach to budget neutrality, we believe the data does suggest that this 1115 pilot did not exceed the expected "without waiver" ceiling for the current demonstration period.

Per the approved STCs, the "without waiver" ceiling for this pilot just for demonstration year one was expected to be \$25,947,000 (this number is based on the full enrollment limit of 3,875 enrollees or 46,500 member months at the DY1 PMPM cost ceiling of \$558.00). Although the data does not permit a traditional PMPM budget neutrality calculation, the limited implementation of this pilot along with the level funding for MCO capitation payments, suggests that this pilot did not exceed expected federal Medicaid outlays for current the demonstration period.

### SUD IMD Pilot

The expenditures in the below table are derived from HFS EDW fee-for-service and encounter claims that had certain procedure codes that aligned with the SUD criteria. There are expenditures reported on the MBES/CBES CMS 64 for the first three demonstration years, but these expenditures do not reflect full implementation of this service initiative based on the reporting issues. HFS was able to extract data on the unduplicated number of individuals who received a service under this pilot as reflected in the below table. The claims data reviewed allowed identification of persons by unique ID but did not support a calculation of "member months."

Demonstration Year (DY)	Estimated Number of 1115 Enrollees that Received SUD IMD Services	Estimated "With Waiver" Expenditures (total computable)
DY01	1,581	\$ 5,355,026
DY02	2,323	\$ 10,745,703
DY03	4,051	\$ 20,902,571
DY04	4,110	\$ 22,855,131
DY05	1,989	\$ 9,416,253

While the above enrollment and expenditure data does not lend to a traditional "without waiver" versus "with waiver" comparative approach to budget neutrality, we believe the total estimated cost of \$69,274,684 did not exceed the expected "without waiver" expenditure levels approved for the current 5-year demonstration period.

## Program Adjustments for the Extension

HFS has assessed the full reach of the current eligibility system edit as it pertains to the HRSN benefits proposed for the 1115 extension of this demonstration. Learning from early implementation challenges, HFS is implementing the following steps to ensure data is captured, tracked, and available for reporting in accordance with CMS's expectations for budget neutrality:

- Recipient Data Base (RDB) Clients eligible for the demonstration will be flagged on the RDB with begin and end dates denoting their eligibility for the demonstration;
- Provider Enrollment (PE) Providers participating in the waiver will be enrolled in the PE system with the services they are eligible to provide under the demonstration;
- Edits in the system will be configured to allow the providers eligible to provide the demonstration services to bill for those services and the claims will be flagged in the system as demonstration services for federal reporting; and,
- MCO reporting will include those recipients eligible for the demonstration so the MCOs can ensure they are receiving the services as part of their care coordination.

HFS will closely monitor claims upon effectuation of these eligibility system edits to ensure no further programming edits may be needed, though none are currently foreseen.

Preliminary Evaluation Parameters for the Proposed Demonstration Extension: In alignment with the new focus of the Illinois Healthcare Transformation Section 1115 Demonstration, the below table describes the proposed preliminary evaluation plan design framework for the demonstration extension, including the goals, hypotheses, and possible measures.

Initiative	Initiative-Specific Goals	Hypotheses	Possible Measures
Treatment for	Increased rates of	The demonstration will	Process:
Individuals with	identification, initiation,	increase the percent of	<ul> <li>Initiation and</li> </ul>
Substance Use	and engagement in	members referred to and	engagement in
Disorder (SUD)	treatment	engaging in SUD treatment	SUD treatment
			<ul> <li>Initiation and</li> </ul>
	Increased adherence to	The demonstration will	engagement of
	and retention in	increase the percent of	SUD treatment
	treatment	members adhering to SUD	<ul> <li>Access to</li> </ul>
		treatment	preventive and
	Reductions in overdose		ambulatory
	deaths, particularly those	The demonstration will	health services
	due to opioids	result in decreased opioid-	for adult
		related overdose deaths	Medicaid
	Reduced use of EDs and		beneficiaries with
	inpatient hospital settings	The demonstration will	SUD
	for treatment in cases	result in fewer ED visits for	<ul> <li>Tobacco use</li> </ul>
	where the utilization is	SUD in the member	screening and
	preventable or medically	population	follow-up for
	inappropriate through		people with
	improved access to other	The demonstration will	alcohol or other
	continuum of care	reduce readmissions to the	drug dependence
	services	same or higher levels of	<ul> <li>Annual dental</li> </ul>
		SUD care	visits (SUD
	Fewer readmissions to		diagnosis)
	the same or higher level	The demonstration will	<ul> <li>Adolescent well-</li> </ul>
	of care where the	increase the percentage of	care visits (SUD
	readmission is	members with SUD who	diagnosis)
	preventable or medically	access care for physical	<ul> <li>Prenatal and</li> </ul>
	inappropriate	health conditions	postpartum care
	Improved access to care		timeliness (SUD
	Improved access to care		diagnosis)
	for physical health and behavioral health		<ul> <li>Prenatal and</li> </ul>
			postpartum care
	conditions among beneficiaries		(SUD diagnosis)
	belleficiaries		Outcome (stratified
			by race/ethnicity):
			<ul> <li>Percentage of</li> </ul>
			beneficiaries with
			an OUD/SUD
			diagnosis who
			used SUD
			services per
			month
			Continuity of
			pharmacotherapy
			for OUD

Initiative	Initiative-Specific Goals	Hypotheses	Possible Measures
			Continuity of care
			after inpatient or
			residential
			treatment for
			SUD
			Continuity of care
			after medically
			managed
			withdrawal from
			alcohol and/or
			drugs
			Opioid overdose
			deaths
			Use of opioids at
			high dosage in
			people without
			cancer per 1,000 Medicaid
			beneficiaries
			Concurrent use
			of opioids and
			benzodiazepines
			per 1,000
			Medicaid
			beneficiaries
			ED utilization for
			SUD per 1,000
			Medicaid
			beneficiaries
			<ul> <li>ED utilization for</li> </ul>
			OUD per 1,000
			Medicaid
			beneficiaries
			Inpatient stays
			for SUD per 1,000
			Medicaid
			beneficiaries
			Inpatient stays  for OUD per
			for OUD per 1,000 Medicaid
			beneficiaries
			• 30-day
			readmission for
			SUD treatment
Healthcare	Reorient the healthcare	HTCs will increase access to	Process:
Transformation	delivery system in Illinois	services, decrease	Completed SDOH
Collaboratives		avoidable ED use and	assessments
	1	1	

Initiative	Initiative-Specific Goals	Hypotheses	Possible Measures
	around people and	hospitalizations, improve	HRSN service use
	communities.	maternal and infant health	CHW workforce
		outcomes, and improve	trained and hired
	Address SDOH, improve	health and quality of life.	Outcome (stratified
	care delivery at the local		by race/ethnicity):
	level and address racist		<ul> <li>ED utilization</li> </ul>
	structures that create		<ul> <li>Hospital</li> </ul>
	disparate health		utilization and
	outcomes		length of stay
			<ul> <li>HEDIS measures</li> </ul>
			such as: use of
			preventive
			services (e.g.,
			PCP visits) and
			use of SUD
			and/or BH
			services
			Health Outcomes
			(stratified by race/ethnicity):
			Control and
			prevalence of
			chronic
			conditions such
			as asthma,
			diabetes, COPD,
			heart disease
			<ul> <li>Maternal and</li> </ul>
			infant morbidity
			and mortality
Justice-Involved	Improve the coordination	Better coordination and	Process:
Reentry	of care and supports	supports for justice-	<ul> <li>Numbers of</li> </ul>
	available before and	involved individuals to	individuals auto
	during transitions	prepare for and assist in	enrolled
		community integration will	HRSN service use
		result in lower rates of	Outcome:
		recidivism, decrease ED	<ul> <li>Recidivism rates</li> </ul>
		utilization, increase use of	ED utilization
		preventive care, and	<ul> <li>Employment</li> </ul>
		improve health outcomes	rates
		related to SUD and/or BH,	HEDIS measures
		as well as co-occurring	such as: use of
		conditions	preventive
			services (e.g.,
			PCP visits) and
			use of SUD

Initiative	Initiative-Specific Goals	Hypotheses	Possible Measures
			and/or BH
			services
Violence Prevention and Intervention	Prevent violence, including gun violence, as well as reduce the health impacts of prolonged and chronic stress and trauma resulting from violence	Community-led violence prevention initiatives, coupled with personcentered and traumainformed case management and other services will reduce violence, including gun violence, and will reduce health effects of prolonged and chronic stress and trauma	Process:  Violence Prevention Community Support team service use HRSN service utilization Outcome: Violence rates Reports of chronic stress or trauma
Outreach and Engagement	To improve the health and well-being of individuals in underserved communities	By coordinating primary care services with a focus on preventive health and culturally responsive enhanced care management services in underserved communities, this program will increase access to services, decrease avoidable ED use and hospitalizations, and improve health and quality of life.	Process:     Service utilization     Patient hub utilization Outcome (stratified by race/ethnicity):     ED utilization     Hospital utilization and length of stay     HEDIS measures such as: use of preventive services (e.g., PCP visits) and usage of SUD and/or BH services Health Outcomes (stratified by race/ethnicity):     Control and prevalence of chronic conditions such as asthma, diabetes, COPD, heart disease     Maternal and infant morbidity and mortality

Initiative	Initiative-Specific Goals	Hypotheses	Possible Measures
Community Health	To identify, recruit, train,	Investments in CHW	Process:
Worker Training	and certify a workforce of	training and certification	Number of CHWs
	community health	will:	trained and
	workers who serve in the	Increase access to	certified in the
	communities where they	services through the	state
	live	HTCs, thus reducing	Number of
		avoidable ED use and	trained and
		hospitalizations,	certified CHWs
		improve maternal and	working in the
		infant health	HTCs
		outcomes, other health	CHW retention
		outcomes, and	and turnover
		enhance quality of life	rates within HTCs
		Promote a pathway for	Outcome:
		employment and	CHW caseloads
		career development,	and ED utilization
		which will increase job	and
		satisfaction and	hospitalization
		retention	rates
		Bridge the gap	CHW caseloads
		between health-	and maternal and
		related social and	
		medical needs, which	infant outcomes
		will increase use of	Health Outcomes
		preventive care	(stratified by
		preventive care	race/ethnicity):
			Control and
			prevalence of
			chronic
			conditions such
			as asthma,
			diabetes, COPD,
			heart disease
			<ul> <li>Maternal and</li> </ul>
			infant morbidity
			and mortality
Safety Net	To ensure that vulnerable	Intentional investments in	Process:
Hospital Health	people and communities	projects that reduce health	<ul> <li>Hospital quality</li> </ul>
Equity	have access to quality	disparities, advance health	indicators
Transformation	healthcare	equity, improve access to	Outcome (stratified
Program		providers of care, or the	by race/ethnicity):
		quality of healthcare	ED utilization
		services will improve the	<ul> <li>Hospitalization</li> </ul>
		quality indicators of a	and length of
		hospital and improve the	stay
		health outcomes in a	HEDIS measures
		community	such as: use of
			preventive
	<u>l</u>	<u>l</u>	p

Initiative	Initiative-Specific Goals	Hypotheses	Possible Measures
Housing Support Services	To provide care coordination and other proven strategies to help people experiencing homelessness, or at risk of becoming homeless, to stay in stable and secure housing situations	Coordinated and comprehensive housing support services will reduce the burden of chronic health conditions as well as reducing costs related to ED/hospitalizations and institutional care	services (e.g., PCP visits) and SUD and/or BH services Health Outcomes (stratified by race/ethnicity): Control and prevalence of chronic conditions such as asthma, diabetes, COPD, heart disease Maternal and infant morbidity and mortality  Process: HRSN service use Outcome: Report of stable housing Control and prevalence of chronic conditions such as asthma, diabetes, COPD, heart disease ED utilization Hospital utilization and length of stay
Supported Employment Services	To promote an Illinois workforce that is sufficiently sized, diversified, culturally competent and trained	Coordinated and comprehensive employment support services will improve quality of life, mental health, and global functioning	Process:  HRSN service use Outcome:  Employment rates  Service utilization for mental health related issues  Global function assessment
Continuum of Care Licensure	To protect the welfare, safety, and rights of individuals with I/DD by establishing a model of	<ul> <li>Promote disability inclusion by addressing SDOH to increase the</li> </ul>	Process:  • Employment Support Services usage

Initiative	Initiative-Specific Goals	Hypotheses	Possible Measures
	care that can transition	health and well-	<ul> <li>Transitions</li> </ul>
	persons in a seamless and	being of these	between
	timely manner across the	Medicaid	locations
	continuum.	beneficiaries	Outcome:
			Resident/family
		There will be a decrease in	report of
		resident and family report	administrative
		of administrative burden	burden
		related to any transition as	
		a result in a change in level	
		of care need	

Section 1115 Waiver and Expenditure Authorities proposed for Demonstration Extension: Waiver Authority – The state is requesting the below list of waivers pursuant to section 1115(a)(1) of the Social Security Act to enable Illinois to implement the demonstration extension:

Section 1902 Provisions Proposed for Waiver	Rationale
Section 1902(a)(1) – State wideness	To enable Illinois to implement waiver elements
	on a regional and/or county basis.
Section 1902(1)(10)(B) Amount, Duration, and Scope and Comparability	To enable Illinois to provide different services or interventions in various regions of the state and for different populations with the goal of directly addressing issues that affect health disparities and increase health equity.
Section 1902(a)(23) Freedom of Choice	To the extent necessary to require default enrollment of the Justice-Involved Populations into selected managed care entities.
Section 1902(a)(13)(A) (insofar as it incorporates Section 1923) DSH	To exempt Illinois from making DSH payments to otherwise qualified institutions in cases where DSH funds are redirected toward approved Healthcare Transformation Collaborative activities focused on health equity.

Expenditure Authority – The state is requesting the below expenditure authorities pursuant to section 1115(a)(2) of the Social Security Act:

- Payments directly to Healthcare Transformation Collaboratives and to the Outreach and Engagement Initiative for activities not traditionally included as Medicaid State Plan services to advance health equity and build capacity in underserved areas
- 2. Payments to support Violence Prevention and Intervention community-led

- activities not traditionally included as Medicaid State Plan services to advance health equity and improve safety in Illinois communities
- 3. Services provided by continuum of care licensed facilities
- 4. Payments to cover infrastructure spending as part of the state's HRSN framework, including technology, development of business or operational practices, workforce development, and outreach, education, and stakeholder convening, including expenditure authority to cover Community Health Worker Training, certification, and recruitment activities not traditionally included as Medicaid State Plan services to advance health equity, promote individual meaningful employment, and expand the workforce that provides high-quality care and services to Medicaid-eligible Illinoisans
- Payments to cover the HRSN activities implemented under the Cook County Community Reinvestment Pool (Redirected DSH)
- 6. Payments to support projects identified through the Safety Net Hospital Health Equity Transformation Program
- 7. Services provided in residential and inpatient treatment settings that qualify as an institution for mental disease (IMD)
- 8. Substance Use Disorder (SUD) case management services
- 9. The following services to address HRSN:
  - Housing Support
  - o Medical Respite
  - Food and Nutrition
  - Employment Assistance
  - Violence Prevention and Intervention
  - Non-Medical Transportation
  - Justice-Involved Community Reintegration: Transitioning from Incarceration
  - o Community Reintegration: Transitioning from Institutions

### **Public Notice and Comment Process**

As announced in the abbreviated public notice issued by HFS on May 12, 2023 via notice in the Illinois Register, the draft section 1115 demonstration extension and related materials, along with this the full public notice, are posted for a minimum 30-day public comment period starting May 12, 2023 through June 12, 2023, on the 1115 Demonstration Waiver Home page located on the HFS website:

https://hfs.illinois.gov/medicalproviders/cc/1115demonstrationwaiverhome.html. Three public hearings will be held to solicit input on the proposed extension. The date, time, and location of public hearings are listed below:

## Public Hearing One:

May 19, 2023
1:00 pm to 3:00 pm
Illinois Department of Transportation
Hanley Building Conference Center –
Auditorium 2300 S. Dirksen Parkway
Springfield, IL 62764

Parking information for the Hanley Building: Please refer to the Hanley Building Parking and Traffic Circulation Map at

https://public.powerdms.com/IDOT/documents/2081507.

Attendees may use any of the non-restricted parking spaces on the Hanley Building Campus. Violators are subject to towing. The department does not guarantee parking or assume responsibility for damage to any vehicles.

### Public Hearing Two:

May 22, 2023 10:00 am to 12:00 pm University of Illinois Chicago - College of Pharmacy 833 South Wood Street - Room 134-1 Chicago, IL 60612

Paid parking is available on the UIC campus at the Wood Street Parking Structure, 1100 South Wood Street, or at the Paulina Street Parking Structure, 915 South Paulina Street. For map and additional details, visit <a href="https://pharmacy.uic.edu/programs/pharmd/maps-and-directions/">https://pharmacy.uic.edu/programs/pharmd/maps-and-directions/</a>

The first two public hearings will be held in-person only. The third public hearing will be held via audio conference only.

### Public Hearing Three:

May 25, 2023 10:00 am to 12:00 pm via WebEx Please Register at the following link:

https://illinois.webex.com/weblink/register/rd11246f9d640a2caabbf0cf3c3881cae

### Other Pertinent Hearing Information:

- Attendees must sign in at the registration desk outside of the public hearing location.
- People who want to provide oral testimony should indicate their intentions during registration and are encouraged to submit a written copy of the testimony at that time.
- Written testimony from individuals choosing not to speak also will be accepted during the registration period.
- Speakers will be heard on a first come, first serve basis.
- Individuals giving oral testimony should limit their comments to three minutes.
- Organizations are asked to select one spokesperson to present oral testimony on their behalf and will be asked to limit their comments to five minutes.
- To assist the orderly conduct of the hearing and ensure that the opinions of all interested individuals and/or groups are considered, the department may impose other rules of procedure as necessary, including, but not limited to, adjusting the time limit or the order of presentation.

<u>Submission of Public Comments</u>: Any interested party may direct comments, data, views, or arguments concerning this proposal. Comments not provided at the hearing must be submitted and received by June 12, 2023, through the following methods:

- Email to HFS.BBPC@Illinois.gov; or
- Mail to:
   Kelly Cunningham
   Medicaid Administrator
   Division of Medical Programs
   Department of Healthcare and Family
   Services 201 South Grand Avenue East, 3<sup>rd</sup>
   Floor Springfield, IL 62763

Individuals who wish to obtain a copy of the demonstration application and related materials for review and comment during the 30-day public comment period, may obtain a copy from the above address.

Individuals needing special accommodation, please contact Mary Doran at (217)-524-7436. Each public hearing will have an American Sign Language Interpreter present and the WebEx will have closed captioning.

This notice is provided in accordance with the federal requirements in 42 CFR 431.408.





JB Pritzker, Governor 201 South Grand Avenue East, Springfield, Illinois 62763

Theresa A. Eagleson, Director Telephone: +1 217-782-1200, TTY: +1 800-526-5812

May 12, 2023

Roxanne M LaVallie-Unabia, J.D. Executive Director American Indian Health Services of Chicago 4326 W Montrose Ave Chicago, IL 60641

Dear Ms. LaVallie-Unabia

The Illinois Medicaid Program is applying to the Centers for Medicare & Medicaid Services (CMS) for a 5-year extension of its Behavioral Health Transformation Demonstration Waiver (Project Number 11-W-00316/5) granted under the authority of section 1115 of the Social Security Act. Pursuant to CMS federal rules for section 1115 demonstrations at 42 CFR 431.408(b), we are providing this tribal notice to describe the key components of the proposed demonstration extension, the expected impact on Tribal members, and the public availability to review and provide input for a minimum 30-day period starting May 12, 2023, through June 12, 2023. The demonstration will be renamed the "*Illinois Healthcare Transformation Section 1115 Demonstration*" to align with the new proposed design for the demonstration extension as described in this notice.

This demonstration extension seeks to continue the Substance Use Disorder (SUD) Case Management Services Pilot and the Residential and Inpatient Treatment for Individuals with (SUD) Pilot, in addition to seeking new authority for additional programs to advance the department's vision of an equitable and sustainable healthcare delivery system. The revamped 1115 demonstration extension seeks to improve access to quality care, eliminate health disparities, and provide safe environments as described in the following detail. The 1115 demonstration extension will seek to include services for Health-Related Social Needs (HRSN), including:

- Housing Supports
- Employment Assistance
- Medical Respite
- Food and Nutrition Services
- Violence Prevention and Intervention, Addressing Adverse Childhood Events
- Non-Medical Transportation
- Justice-Involved Community Reintegration: Transitioning from Incarceration
- Community Reintegration: Transitioning from Institutions

Specifically, these proposed initiatives within the 1115 extension request are expected to impact Tribal members in that they will continue to be eligible for clinically appropriate Medicaid SUD

case management services and SUD services while in a short-term inpatient treatment stay in an Institution for Mental Disease (IMD). SUD services will continue to be provided under the 1115 demonstration under either fee-for-service or managed care. Medicaid enrolled Tribal members will have to voluntarily enroll in a managed care plan to be eligible to receive the new HRSN benefits listed above as all other 1115 benefits proposed for the extension will only be provided through the statewide managed care program.

As described further within the following notice, three public hearings will take place on May 19, 2023, May 22, 2023, and an audio-only hearing on May 25, 2023. We encourage you and your staff to attend. Please note that the draft demonstration extension application, public notices, and related materials will be posted on May 12, 2023, at the 1115 Demonstration Waiver Home page on the HFS website: https://hfs.illinois.gov/medicalproviders/cc/1115demonstrationwaiverhome.html.

We want to provide you an opportunity to review the 1115 demonstration extension application and welcome comments or suggestions. Please let me know if you would like to set up a meeting to discuss the 1115 extension application in more detail, and we will be happy to accommodate you and your staff. If you have trouble with the links provided, please let me know, and I will forward the information to you in document form. It's always a pleasure working with you and your organization.

Sincerely,

Mary T. Doran
Bureau Chief
Bureau of Program and Policy Coordination

## DEPARTMENT OF HEALTHCARE AND FAMILY SERVICES

# TRIBAL NOTICE BEHAVIORAL HEALTH TRANSFORMATION SECTION 1115 DEMONSTRATION EXTENSION

### **Demonstration Background:**

The "Behavioral Health Transformation" section 1115 demonstration was originally approved on May 7, 2018, to pilot the provision of targeted services aimed at treating addictions to opioids and other substances that were not directly available to Illinois Medicaid beneficiaries. Through the implementation of 10 pilot programs, the goal of the demonstration was to test how the provision of additional opioid use disorder/substance use disorder (OUD/SUD) services informed HFS efforts to transform the behavioral health system in Illinois. These OUD/SUD pilots provided access to less costly community-based services that were anticipated to help beneficiaries improve their health and avoid more costly services provided through an institution. Illinois implemented the demonstration July 1, 2018, but experienced overall start-up and implementation delays with the demonstration pilots due to several circumstances (such as addressing challenges caused by the COVID-19 pandemic) and changes in the Medicaid behavioral health landscape in Illinois. As such, Illinois only implemented 4 of the 10 original pilots as listed in the below table:

No.	Pilot Name and Description
1	Residential and Inpatient Treatment for Individuals with Substance Use Disorder (SUD) Pilot – This pilot authorized expenditures for otherwise covered services furnished to otherwise eligible individuals who were primarily receiving treatment and withdrawal management services for SUD and who were short-term residents in facilities that meet the definition of an institution for mental diseases (IMD).
2	Clinically Managed Withdrawal Management Services Pilot – This pilot authorized withdrawal management services such as intake, observation, medication services, and discharge services. The services had to be recommended by a Physician or a Licensed Practitioner of the Healing Arts and must be delivered in accordance with an individualized plan of care.
3	SUD Case Management Pilot – This pilot authorized SUD case management services to assist beneficiaries with accessing needed medical, social, educational, and other services. Case management services were individualized for beneficiaries in treatment, reflecting needs identified in the assessment process, and those developed within the treatment plan.
4	Peer Recovery Support Services Pilot – This pilot authorized peer recovery support services delivered by individuals in recovery from a substance use disorder (peer recovery coach) who is certified to provide counseling support to help prevent relapse and promote recovery.

The COVID-19 pandemic and other early program implementation delays had lasting effects preventing the full implementation of the above four pilot programs and delayed care across the healthcare spectrum (for example, higher usage of telehealth services,

increased emergency room visits due to the closure of some services, and potential delays in care post-shutdown due to closures and staffing shortages). Despite these challenges, preliminary data from the interim evaluation of the demonstration indicate that 39% of the performance metrics are progressing as expected, with several beginning to stabilize and having the potential to show change in the final two years of the current 5-year demonstration period. The demonstration is currently set to end on June 30, 2023. With the proposed section 1115 demonstration extension application submitted to CMS after completion of the formal 30- day state public input period, HFS will seek a short-term temporary extension approval period to continue the current demonstration as approved while HFS works with CMS to negotiate the parameters for the formal approval of a five-year demonstration extension.

### Demonstration Extension Proposal:

Illinois is proposing to extend the demonstration with a revamped program design that broadens the focus of this section 1115 demonstration program to address several key social determinants of health (SDOH) by implementing health related social needs (HRSN) benefits to reduce found healthcare disparities in Illinois' healthcare system. It is well documented that SDOH are major factors in addressing avoidable complications from undetected and undertreated chronic diseases which lead to poor health outcomes and higher medical costs. Section 1115(a) Medicaid demonstration authority is the best pathway to achieve these goals because the standard payment and programmatic constraints of the Medicaid statute do not fully provide the necessary levers to address the comprehensive set of goals of the state to achieve an equity-driven healthcare system that invests in underserved communities, increases access to community-based health services and creates innovative collaborations aimed at bridging gaps in the delivery of care. Accordingly, the proposed new name for this demonstration program extension is the "Illinois Healthcare Transformation Section 1115 Demonstration."

Aligning to CMS's five health equity priority areas, the **goals and objectives** of the initiatives proposed for the section 1115 demonstration extension are as follows:

- Identify and assess causes of disparities, including the identification and revision of
  policies and operations that perpetuate healthcare inequities in order to effectively
  close gaps and improve healthcare access, quality, and outcomes.
- Implement effective technologies and solutions that expand data collection, reporting, and analysis to make data-informed and person-centered decisions that will lead to better access to equitable care and coverage.
- Create and sustain capacity within healthcare organizations with a workforce skilled at meeting the unique needs of the communities of Illinois.
- Offer culturally and linguistically responsive care, providing communities with improved health care, patient safety, and experiences.
- Tailor programs to individuals and communities, resulting in improved access to care and services.

### Program Design and Benefits

Through the implementation of nine pilot initiatives (i.e., 6 new; 3 currently approved; and 6 discontinued from the original five-year demonstration design) described in the below table, this demonstration extension will direct community-based investments to provide or facilitate the provision of HRSN services in geographic areas with the highest

rates of social vulnerability and a presence of significant economic, environmental, and socio-cultural healthcare access barriers to achieving and maintaining good health.

No.	Pilot Initiative	Status within this Extension Request	Medicaid Program Goal(s)	Supports the Primary 1115 Goal/Objective(s)
1	Healthcare Transformation Collaboratives (HTCs) that drive local, innovative approaches to deliver high- quality healthcare, with an intentional focus on addressing HRSN	New	Reorient the healthcare delivery system in Illinois around people and communities	Identify and assess causes of disparities, including the identification and revision of policies and operations that perpetuate healthcare disparities, to effectively close gaps and improve healthcare access, quality, and outcomes.
2	Supports for Justice-Involved Populations to assist in successful community reintegration and improved health and well-being	New	Improve and customize the coordination of care and supports available before and during transitions	Identify and assess causes of disparities, including the identification and revision of policies and operations that perpetuate healthcare disparities, to effectively close gaps and improve healthcare access, quality, and outcomes.
3	Violence Prevention and Intervention community-led initiatives, in partnership with local and state agencies, along with person-centered and trauma-informed case management and other services, to prevent and reduce the health impact of violence in communities and homes	New	Prevent violence, including gun violence, as well as reduce the impact of prolonged, chronic stress and trauma resulting from it	Identify and assess causes of disparities, including the identification and revision of policies and operations that perpetuate healthcare disparities, to effectively close gaps and improve healthcare access, quality, and outcomes.
4	Outreach and Engagement to promote health and well-being, with a focus on preventive health in underserved communities through culturally responsive, enhanced care management services	New	Improve the health and well-being of individuals in underserved communities	Offer culturally and linguistically responsive care, providing communities with improved health care, patient safety, and experiences.

No.	Pilot Initiative	Status within this Extension Request	Medicaid Program Goal(s)	Supports the Primary 1115 Goal/Objective(s)
5	Community Health Worker (CHW) Training that will create a workforce of CHWs who serve people of the communities in which they live	New	Identify, recruit, train, and certify a workforce of CHWs who serve the communities in which they live	Create and sustain capacity within healthcare organizations with a workforce skilled at meeting the unique needs of the communities of Illinois.
6	Safety Net Hospital Health Equity and Access Leadership (HEAL) Grant Program that will support projects that reduce health disparities, advance health equity, and improve access to quality healthcare services	New	Ensure that vulnerable people and communities have access to quality healthcare	Implement effective technologies and solutions that expand data collection, reporting, and analysis to make data-informed and person-centered decisions that will lead to better access to equitable care and coverage.
7	Treatment for Individuals with Substance Use Disorder (SUD) Pilot that will continue to authorize expenditures for primary SUD treatment services to short-term residents in facilities that meet the definition of an institution for mental diseases (IMD), including providing SUD case management services to assist beneficiaries with accessing needed medical, social, educational, and other services	Current and continuing without changes	Maintain critical access to OUD and SUD services and continue delivery system improvements for these services to provide more coordinated and comprehensive OUD/SUD treatment for Medicaid beneficiaries	Tailor programs to individuals and communities, resulting in improved access to care and services.  Case management services are individualized for beneficiaries in treatment, reflecting needs identified in the assessment process, and those developed within the treatment plan.
8	Housing Support Services Pilot that will authorize pre-tenancy supports and tenancy sustaining services	Current and continuing with proposed changes	Provide care coordination and other proven strategies to help people experiencing homelessness, or at risk of becoming homeless, to stay in stable and secure housing situations	Identify and assess causes of disparities, including the identification and revision of policies and operations that perpetuate healthcare disparities, to effectively close gaps in health and improve healthcare

No.	Pilot Initiative	Status within this Extension Request	Medicaid Program Goal(s)	Supports the Primary 1115 Goal/Objective(s)
				access, quality, and outcomes.
9	Supported Employment Services Pilot that will authorize supported employment services to eligible beneficiaries through a person-centered planning process when eligible services are identified in the individuals' plan of care	Current and continuing with proposed changes	Promote an Illinois workforce that is sufficiently sized, diversified, culturally competent and trained	Create and sustain capacity within healthcare organizations with a workforce skilled at meeting the unique needs of the communities of Illinois.

## Benefits and Eligibility

Through these nine pilot initiatives, the proposed demonstration extension will provide the HRSN services listed in the table below in accordance with the pilot eligibility criteria also defined in the table. The proposed demonstration benefits will be additional services not yet permissible for coverage under the state's Medicaid program or Children's Health Insurance Program (CHIP) in accordance with federal regulations.

The proposed HRSN benefit will be administered through the statewide Medicaid managed care program. Illinois Medicaid managed care enrollment is mandatory for all eligible state plan populations, except as follows:

- Medicaid managed care is voluntary for American Indians and/or Natives of Alaska and full benefit dual-eligible adults (MMAI) who are not accessing long-term services and supports (LTSS).
- Children enrolled in the Medically Fragile Technology Dependent (MFTD) Waiver
- Individuals not eligible for full Medicaid coverage under the state plan but are eligible for certain limited program benefits or are subject to Medicaid "spend down" requirements to become eligible for coverage. These populations are:
  - o Individuals in a Spenddown Program
  - Individuals receiving temporary medical benefits
  - o Individuals getting care in the Illinois Breast and Cervical Cancer Program
  - o Individuals receiving private insurance that pays for hospital and doctor visits
  - o Individuals getting care in the Medicaid Family Planning Program

All Medicaid state plan populations enrolled in full-scope Medicaid coverage will be eligible for this demonstration. Individuals who are eligible for voluntarily enrollment in a Medicaid managed care will be eligible to receive clinically appropriate HRSN services upon enrollment into a plan. Individuals only eligible for limited benefit Medicaid plans are not eligible for the demonstration.

1115 Benefit	Eligible Medicaid Population(s)	Eligibility Needs Criteria	Benefit Description
Housing Support	Individuals enrolled in Medicaid managed care who meet the needs criteria	Are experiencing homelessness, at risk for homelessness or institutional placement, including individuals fleeing violence, assault, or other dangerous, unsafe, life-threatening circumstances related to violence, and meet one of the following:  • Have received care in EDs, hospitals, or crisis centers on multiple occasions (twice in six months or four times in 12 months); or  • Have been determined to be high-risk or high cost based on service utilization or healthcare history; or  • Have complex physical health needs (persistent, disabling, or progressively life-threatening physical health conditions that require improvement or stabilization to prevent deteriorated functioning); or  • Have a behavioral or mental health need requiring improvement or stabilization to prevent deteriorated functioning; or  • Are experiencing a high-risk pregnancy or complications associated with pregnancy, or are infants (up to one year old) born of such pregnancies; or  • Is a young adult, aged 18 through 26 who has aged out of Foster Care; or  • Are transitioning from institutions or carceral settings	<ul> <li>Pre-tenancy supports</li> <li>Intensive case management/care coordination to support housing stability, including access to Supplemental Security Income (SSI)/ Social Security Disability Insurance (SSDI) benefits using models such as SOAR (SSI/SSDI Outreach, Access, and Recovery) to provide application assistance and support through determination</li> <li>Housing navigation, including location assistance</li> <li>Inspection fees for housing safety and quality</li> <li>Application fees and fees to secure needed identification</li> <li>Home accessibility and safety modifications, including medically necessary air conditioners, heaters, humidifiers, air filtration devices and ventilation improvements/repairs or mold/pest remediation, generators, refrigeration units, as well as accessibility ramps, handrails, and grab bars</li> <li>Security deposit and rent/temporary housing up to six months (including arrears)</li> <li>Utility deposits, activation fees, and back payments</li> <li>Other one-time transition and moving costs, including movers, and essential home furnishings</li> <li>Tenancy sustaining supports</li> <li>Intensive case management/care coordination to support housing stability, including tenant rights education and eviction prevention</li> <li>Early identification of at-risk behaviors</li> <li>Education and connection to resources</li> </ul>

1115 Benefit	Eligible Medicaid Population(s)	Eligibility Needs Criteria	Benefit Description
Medical Respite	Individuals enrolled in Medicaid managed care who meet the needs criteria	Are experiencing homelessness or are at risk for homelessness, and meet one of the following:  • Are at risk for ED/hospitalization or institutional care; or • Currently in the ED or hospitalized; or • In institutional care	<ul> <li>Recuperative care may be offered for up to six months and includes:</li> <li>Specialized, onsite case management</li> <li>Connections to other health related services</li> <li>Transition support</li> <li>Limited support for activities of daily living and/or instrumental activities of daily living</li> <li>Monitoring of the individual's ongoing medical or behavioral health condition(s) (e.g., monitoring of vital signs, assessments, wound care, medication monitoring)</li> </ul>
Food and Nutrition Services	Individuals enrolled in Medicaid managed care who meet the needs criteria	Identified as being food insecure, and meet one of the following:  Have a chronic condition, such as diabetes or cancer; or  Have a behavioral or mental health condition; or  Are pregnant or up to 60 days postpartum	<ul> <li>Up to six months of:         <ul> <li>Case management</li> <li>Nutrition education, coaching, and skill development</li> <li>Group nutrition classes</li> </ul> </li> <li>Assistance in identifying healthy foods and permanent food sources</li> <li>Application assistance for SNAP and other available resources</li> <li>Stocked refrigerator and pantry when transitioning out of institutional settings or a prolonged hospitalization</li> <li>Medically tailored, home-delivered (or for pick-up) meals (up to three meals a day for up to six months)</li> <li>Cooking supplies for meal prep and nutritional welfare, such as pots, pans, and utensils</li> </ul>
Employment Assistance	Adults 18 years of age and older who are enrolled in Medicaid managed care who meet the needs criteria	Identified as needing employment assistance, and meet one of the following:  • Have a physical, intellectual, or developmental disability; or  • Have a behavioral or mental health condition; or	<ul> <li>Pre-vocational/job-related discovery or assessment</li> <li>Person-centered employment planning</li> <li>Job development and placement assistance, including job carving and vocational analysis</li> <li>Benefits education and planning</li> <li>Assessing and developing natural supports</li> <li>Job training and coaching</li> </ul>

1115 Benefit	Eligible Medicaid Population(s)	Eligibility Needs Criteria	Benefit Description
		<ul> <li>Are very low income         (e.g., recipients of         Temporary Assistance for         Needy Families)</li> </ul>	<ul> <li>Career advancement services</li> <li>Employee/employer negotiations</li> <li>Asset development</li> <li>Follow-along supports</li> </ul>
Violence Prevention and Intervention	Individuals enrolled in Medicaid managed care who are identified as needing this service	Survivors of violence, people currently experiencing violence, and individuals at risk of experiencing violence	<ul> <li>Injury, prevention, and violence case management services</li> <li>Violence intervention services</li> <li>Evidence-based parenting curriculum</li> <li>Home visitation services</li> <li>Dyadic therapy</li> </ul>
Non-medical Transportation	Individuals enrolled in Medicaid managed care who are identified as needing this service	Are identified as needing transportation to needed, non-medically related services, supports, or locations	<ul> <li>Grocery store or food pantry trips</li> <li>Pharmacy trips</li> <li>Trips to social services agencies for application assistance/support</li> <li>Trips to Support Groups or similar meetings</li> <li>Trips to other HRSN services, such as violence intervention services, housing support, or employment support (including to and from job interviews)</li> </ul>
Justice- Involved Community Reintegration — Transitioning from Incarceration	Individuals enrolled in Medicaid managed care and involved with the justice system	Individuals transitioning from incarceration	Re-entry case management services, including:     Obtaining identification     Connecting to the HRSN employment assistance services if needed as well as addressing the additional preparation needed to navigate employment for post-incarcerated individuals     Connecting to the HRSN housing support services if needed as well as addressing the

1115 Benefit	Eligible Medicaid Population(s)	Eligibility Needs Criteria	Benefit Description
Community Reintegration – Transitioning from Institutions	Individuals enrolled in Medicaid managed care who are transitioning out of institutional settings, including, but not limited to, Class Members of the Williams and Colbert Consent Decrees	Individuals transitioning from institutional settings	additional housing barriers for post-incarcerated individuals  Physical and behavioral health clinical consultation services provided in-person or via telehealth  Laboratory and radiology services  Medications and medication administration  MAT for all types of SUD with accompanying counseling  Services of community health workers and community navigators with lived experiences  Upon exit, a minimum 30-day supply, as clinically appropriate and consistent with the approved Medicaid State Plan, of covered outpatient prescribed medications and over-the-counter drugs and durable medical equipment  Linkages to various HRSN services including Housing Support, Food and Nutrition, Employment Assistance, and Non-Medical Transportation  Transition assistance and coaching, including peer-based outreach, engagement, and support pre- and post-transition  Individualized plan to address social isolation using person-centered goals  Linkages to social supports and recreation to mitigate impact or risk of health impacts from social isolation, including transportation to community and senior centers, places of worship, park districts, libraries, etc.

1115 Benefit	Eligible Medicaid Population(s)	Eligibility Needs Criteria	Benefit Description
SUD Case Management	Individuals enrolled in Medicaid managed care or Medicaid fee-for- service with an OUD/SUD diagnosis	Individuals with an OUD/SUD diagnosis who qualify for diversion into treatment from the criminal justice system	<ul> <li>Comprehensive assessment and periodic reassessment of individual needs to determine the need for continuation of case management services</li> <li>Transition to a higher or lower level of SUD care</li> <li>Development and periodic revision of a client plan that includes service activities</li> <li>Communication, coordination, referral, and related activities including connections to deflection and diversion programs and HRSN services</li> <li>Monitoring service delivery to ensure beneficiary access to services and the service delivery system</li> <li>Monitoring the individual's progress</li> <li>Patient advocacy, linkages to physical and mental health care, transportation and retention in primary care services</li> </ul>
SUD Services in Institutions for Mental Diseases (IMDs)	Individuals enrolled in Medicaid managed care or Medicaid fee-for- service with an OUD/SUD diagnosis	Individuals with an OUD/SUD diagnosis who are primarily receiving treatment and withdrawal management services for SUD while a short-term resident in a facility that meets the definition of an IMD	Clinically appropriate SUD treatment services for short-term residents in residential and inpatient treatment settings that qualify as an IMD

## Impact of Demonstration Extension on Traditional Medicaid Program Eligibility

The proposed demonstration extension does not propose any changes to Medicaid eligibility. Standards for eligibility remain set forth under the state plan. All individuals will continue to derive their eligibility through the Medicaid state plan and are subject to all applicable Medicaid laws and regulations in accordance with the Medicaid state plan. All Medicaid eligibility standards and methodologies for these eligibility groups remain applicable. This demonstration extension is therefore not expected to impact Medicaid program eligibility or enrollment trends. All full-scope Medicaid state plan populations with an identified need for an SUD or HRSN benefit, who meet the state's eligibility needs criteria as defined in the above table will receive 1115 support services as described above.

## **Demonstration Cost-Sharing**

No cost-sharing requirements will be associated with this section 1115 demonstration extension.

## **Delivery System**

The proposed 1115 benefits will be implemented statewide through managed care and HFS is engaging its provider community and managed care organizations (MCOs) on appropriate phases for rolling out the provision of HRSN services. SUD case management services and SUD services provided to enrollees while in a short-term IMD stay will be provided under either managed care or fee-for-service. All other 1115 benefits will be provided exclusively through an MCO. The rollout of certain HRSN services may be prioritized based on level of need, such as medical respite and housing supports.

## Other Program Modifications proposed for Demonstration Extension:

- Repurposing Cook County Medicaid Disproportionate Share Hospital (DSH) payments to Create a New "Community Reinvestment Pool" – Illinois requests expenditure authority to repurpose a portion or all of Cook County's annual DSH allotment (up to approximately \$331 million) to be spent on HRSN initiatives in underserved communities as another tool to advance goals around equity. Cook County safety net patients and families experience significant system complexity and inequities that impact both their health and ability to access healthcare. Unmet healthcare and social needs persist and are rooted in long-term systemic oppression across the lived experience. Significant portions of the population served by the safety net remained uninsured or underinsured. Along with barriers to healthcare access, safety net patients endure the effects of the inequitable impacts of SDOH, including housing, food, transportation, jobs and economic security, safety and freedom from violence. The repurposed Cook County DSH allotment will create a pool to finance strategies that tie directly to improving health and health equity in underserved communities. This "pool" approach is expected to complement the goals and outcomes of the nine proposed pilot initiatives. All other aspects of the annual DSH allotment and hospital-specific DSH payments made to qualifying Illinois hospitals will remain the same.
- Continuum of Care Facility Licensure The Illinois General Assembly enacted the Continuum of Care Services for the Developmentally Disabled Act¹ to authorize a new type of license for organizations providing services to individuals with developmental disabilities to be known as a "continuum of care" license. This new licensing category will create an "umbrella" license for organizations that provide a continuum of services to people with intellectual or developmental disabilities I/DD. The basis for the enactment of "continuum of care" license is to protect the welfare, safety, and rights of individuals with disabilities; provide additional options for care and services for individuals with developmental disabilities; and provide a model of care that can transition individuals with developmental disabilities in a seamless and timely manner across the continuum of residential care settings and supportive services in a manner that maximizes enrollee choice and satisfaction. The Act directs HFS to request from the government a "waiver pursuant to the federal Social Security Act" in order to define the requirements for a "continuum of care" facility

licensure, to establish a process to receive and maintain such a license, and to establish an alternative budget-neutral reimbursement approach for adopting "continuum of care" facility licensure. The new "continuum of care" license will be implemented in compliance with the CMS home & community-based settings criteria.

<sup>&</sup>lt;sup>1</sup> See Illinois Compiled Statutes at <a href="https://www.ilga.gov/legislation/ilcs/ilcs3.asp?ActID=3741&ChapterID=21">https://www.ilga.gov/legislation/ilcs/ilcs3.asp?ActID=3741&ChapterID=21</a>

Provider Rate Increase Requirements – In accordance with other CMS 1115
approvals with HRSN related authorities, HFS expects that as a condition of CMS'
approval of this extension request, HFS will be required to increase and sustain
Medicaid fee-for-service (currently only SUD services) provider base payment rates
and managed care payment rates in primary care, behavioral health, or obstetrics
care, should the state's Medicaid to Medicare provider rate ratio be below 80
percent in one of these categories. HFS will work with CMS to implement this
program change upon approval to the extent applicable.

Enrollment and Expenditure Estimates for the Proposed Extension by Demonstration Year (DY): In accordance with other CMS 1115 approvals with HRSN related authorities, HFS is requesting a "hypothetical" budget neutrality methodology for the HRSN service and infrastructure initiatives to be implemented over the extension period. HFS is similarly requesting hypothetical (i.e. "passthrough") expenditures to implement the legislatively directed "continuum of care" license and the DSH Community Reinvestment pool components of the proposal. The total estimated expenditures to implement all program initiatives under the 1115 extension are listed below. These expenditure estimates reflect total costs for the approximate 400,000 Medicaid eligibles that will be enrolled in each year of the proposed demonstration extension period. More detail on these annual, aggregate estimates are available in Section XII of the proposed extension application for public comment.

Demonstration Year (DY) (annual cycle = July 1 through June 30)	Estimated 1115 Expenditures
DY6	\$1,338,697,241
DY7	\$1,354,983,835
DY8	\$1,560,924,469
DY9	\$1,756,891,694
DY10	\$1,905,817,045
Estimated 5-Year Total	\$7,917,314,284

### Budget Neutrality Assessment over the Current 5-year Demonstration Period:

The start-up and implementation delays of the original demonstration pilots additionally impacted the level of financial spending under the current demonstration period. As mentioned above, only 4 of the 10 original pilots were implemented to varying degree. As implementation of these four original pilots began to ramp up, HFS experienced another unforeseen complication caused by an internal system edit to the state's Medicaid eligibility system that impacted the ability to separately identify certain claims derived from the coverage authorized under the 1115 demonstration. Thereby expenditure data for the initial 5-year period is limited as described below. However, since identification of the issue, HFS has worked diligently to fully assess and develop a solution to the claiming issue going forward with the extension of the demonstration that will be discussed further below. While the current claiming system edit is still in effect, HFS utilized alternative approaches to extract available enrollment and expenditure data for the current, original demonstration approval period. Data was pulled from the

HFS Enterprise Data Warehouse (EDW) using a known set of identifiers for applicable providers, the participants, and the service pilots. While the below enrollment and expenditure data does not lend to a traditional "without waiver" versus "with waiver" comparative approach to budget neutrality, we believe the data does suggest that the four 1115 pilots implemented did not exceed the expected "without waiver" ceiling approved for the current 5-year demonstration period.

### SUD Case Management Pilot

The current approved budget neutrality "without waiver" capped enrollment for each demonstration year. HFS was able to extract some data on the unduplicated number of individuals who received a service under this pilot and cost data when certain service procedure codes were utilized in alignment with the benefit. That data is reflected in the below table.

Demonstration Year (DY)	Estimated 1115 Enrollees that Received SUD Case Management	Estimated 1115 Expenditures SUD Case Management
DY01	351	\$1,067
DY02	1008	\$3,645
DY03	911	\$75,367
DY04	1054	\$196,139
DY05	1054	\$196,139

While the above enrollment and expenditure data does not lend to a traditional "without waiver" versus "with waiver" comparative approach to budget neutrality, we believe the data does soundly suggest that this 1115 pilot did not exceed the expected "without waiver" ceiling for the current demonstration period. The state stayed well within the established STC enrollment limits that ranged from 2,040 in DY1 up to 2,835 enrollees in DY5. Per the approved STCs, the "without waiver" ceiling for this pilot just for demonstration year one was expected to be \$3,236,746 (this number is based on the full enrollment limit of 2,040 enrollees or 24,480 member months at the "without waiver" PMPM cost of \$132.22). Due to the limited ability to fully implement this pilot as discussed, the total estimated 5-year cost of \$472,357 (totaling the above annual estimated costs) is far less than the level of spending that was anticipated for the demonstration pilot. Thereby, while not a traditional PMPM budget neutrality calculation, it does align with the intended nature of budget neutrality in that is indicates that the expenditures were no more than expected federal Medicaid outlays.

#### Peer Recovery Support Services Pilot

The approved budget neutrality "without waiver" authorized capped enrollment for each demonstration year. The implementation of this pilot occurred nearly concurrent to the effective date of the HFS eligibility system edit that limited the separate identification of 1115 specific service costs. Thereby, no claims data or utilization data could be identified in the MCO data set examined for the initial 5-year demonstration period. Because payment for peer recovery support services happened through capitated MCO payments, the level of spending is expected to be within the parameters of the

STC PMPM "without waiver" expenditure ceilings for this pilot, which ranged from \$162.50 in DY1 up to \$173.83 in DY5. Enrollment was also limited due to implementation challenges; however, the claims data reviewed allowed identification of unduplicated person counts by unique ID. The state stayed well within the established enrollment limits as reflected below.

Demonstration Year (DY)	Estimated "Without Waiver" Enrollee Limit per STCs	Estimated 1115 Enrollees that Received Peer Recovery Support
DY01	160	23
DY02	240	38
DY03	240	54
DY04	320	47
DY05	320	47 (estimated)

Although the data does not permit a traditional PMPM budget neutrality calculation, the limited implementation of this pilot along with the level funding for MCO capitation payments, suggests that this pilot did not exceed expected federal Medicaid outlays for current the demonstration period.

### Clinically Managed Withdrawal Management Services Pilot

The current approved budget neutrality "without waiver" capped enrollment for each demonstration year. The limited implementation of this demonstration pilot was compounded by low beneficiary take- up of this 1115 service. HFS was able to extract data on the unduplicated number of individuals who received a service under this pilot as reflected in the below table. The claims data reviewed allowed identification of persons by unique ID but did not support a calculation of "member months." The expenditures reported on the MBES/CBES CMS 64 as reflected in the below table were too limited to produce a traditional PMPM assessment.

Demonstration Year (DY)	Estimated Number of 1115 Enrollees that Received Withdrawal Management Services	1115 Expenditures Reported on CMS 64 as of Qtr 1/2023
DY01	15	\$1,003
DY02	45	\$3,620
DY03	8	\$0
DY04	1	\$0
DY05	1	\$0

While the above enrollment and expenditure data does not lend to a traditional "without waiver" versus "with waiver" comparative approach to budget neutrality, we believe the data does suggest that this 1115 pilot did not exceed the expected "without waiver" ceiling for the current demonstration period.

Per the approved STCs, the "without waiver" ceiling for this pilot just for demonstration year one was expected to be \$25,947,000 (this number is based on the full enrollment limit of 3,875 enrollees or 46,500 member months at the DY1 PMPM cost ceiling of \$558.00). Although the data does not permit a traditional PMPM budget neutrality calculation, the limited implementation of this pilot along with the level funding for MCO capitation payments, suggests that this pilot did not exceed expected federal Medicaid outlays for current the demonstration period.

#### SUD IMD Pilot

The expenditures in the below table are derived from HFS EDW fee-for-service and encounter claims that had certain procedure codes that aligned with the SUD criteria. There are expenditures reported on the MBES/CBES CMS 64 for the first three demonstration years, but these expenditures do not reflect full implementation of this service initiative based on the reporting issues. HFS was able to extract data on the unduplicated number of individuals who received a service under this pilot as reflected in the below table. The claims data reviewed allowed identification of persons by unique ID but did not support a calculation of "member months."

Demonstration Year (DY)	Estimated Number of 1115 Enrollees that Received SUD IMD Services	Estimated "With Waiver" Expenditures (total computable)
DY01	1,581	\$ 5,355,026
DY02	2,323	\$ 10,745,703
DY03	4,051	\$ 20,902,571
DY04	4,110	\$ 22,855,131
DY05	1,989	\$ 9,416,253

While the above enrollment and expenditure data does not lend to a traditional "without waiver" versus "with waiver" comparative approach to budget neutrality, we believe the total estimated cost of \$69,274,684 did not exceed the expected "without waiver" expenditure levels approved for the current 5-year demonstration period.

#### Program Adjustments for the Extension

HFS has assessed the full reach of the current eligibility system edit as it pertains to the HRSN benefits proposed for the 1115 extension of this demonstration. Learning from early implementation challenges, HFS is implementing the following steps to ensure data is captured, tracked, and available for reporting in accordance with CMS's expectations for budget neutrality:

- Recipient Data Base (RDB) Clients eligible for the demonstration will be flagged on the RDB with begin and end dates denoting their eligibility for the demonstration;
- Provider Enrollment (PE) Providers participating in the waiver will be enrolled in the PE system with the services they are eligible to provide under the demonstration;
- Edits in the system will be configured to allow the providers eligible to provide the
  demonstration services to bill for those services and the claims will be flagged in the
  system as demonstration services for federal reporting; and,

• MCO reporting will include those recipients eligible for the demonstration so the MCOs can ensure they are receiving the services as part of their care coordination.

HFS will closely monitor claims upon effectuation of these eligibility system edits to ensure no further programming edits may be needed, though none are currently foreseen.

<u>Preliminary Evaluation Parameters for the Proposed Demonstration Extension</u>: In alignment with the new focus of the Illinois Healthcare Transformation Section 1115 Demonstration, the below table describes the proposed preliminary evaluation plan design framework for the demonstration extension, including the goals, hypotheses, and possible measures.

Initiative	Initiative-Specific Goals	Hypotheses	Possible Measures
Treatment for	Increased rates of	The demonstration will	Process:
Individuals with	identification, initiation,	increase the percent of	<ul> <li>Initiation and</li> </ul>
Substance Use	and engagement in	members referred to and	engagement in
Disorder (SUD)	treatment	engaging in SUD treatment	SUD treatment
			<ul> <li>Initiation and</li> </ul>
	Increased adherence to	The demonstration will	engagement of
	and retention in	increase the percent of	SUD treatment
	treatment	members adhering to SUD	Access to
		treatment	preventive and
	Reductions in overdose		ambulatory
	deaths, particularly those	The demonstration will	health services
	due to opioids	result in decreased opioid-	for adult
		related overdose deaths	Medicaid
	Reduced use of EDs and		beneficiaries with
	inpatient hospital settings	The demonstration will	SUD SUD
	for treatment in cases	result in fewer ED visits for	Tobacco use
	where the utilization is	SUD in the member	screening and
	preventable or medically	population	follow-up for
	inappropriate through	Population	people with
	improved access to other	The demonstration will	alcohol or other
	continuum of care	reduce readmissions to the	drug dependence
	services	same or higher levels of	Annual dental
		SUD care	visits (SUD
	Fewer readmissions to		diagnosis)
	the same or higher level	The demonstration will	Adolescent well-
	of care where the	increase the percentage of	
	readmission is	members with SUD who	care visits (SUD
	preventable or medically	access care for physical	diagnosis)  • Prenatal and
	inappropriate	health conditions	
	appropriate		postpartum care
	Improved access to care		timeliness (SUD
	for physical health and		diagnosis)
	behavioral health		Prenatal and
	conditions among		postpartum care
	beneficiaries		(SUD diagnosis)
			Outcome (stratified
			by race/ethnicity):
			Percentage of
			beneficiaries with
			an OUD/SUD
			diagnosis who
			used SUD
			services per
			month
			Continuity of
			pharmacotherapy
			for OUD

Initiative	Initiative-Specific Goals	Hypotheses	Possible Measures
midative	Initiative specific doals	- нурошезез	<ul> <li>Continuity of care</li> </ul>
			after inpatient or
			residential
			treatment for
			SUD
			Continuity of care
			after medically
			managed
			withdrawal from
			alcohol and/or
			drugs
			<ul> <li>Opioid overdose</li> </ul>
			deaths
			Use of opioids at
			high dosage in
			people without
			cancer per 1,000 Medicaid
			beneficiaries
			Concurrent use
			of opioids and
			benzodiazepines
			per 1,000
			Medicaid
			beneficiaries
			ED utilization for
			SUD per 1,000
			Medicaid
			beneficiaries
			ED utilization for
			OUD per 1,000
			Medicaid
			beneficiaries
			Inpatient stays
			for SUD per 1,000 Medicaid
			beneficiaries
			Inpatient stays
			for OUD per
			1,000 Medicaid
			beneficiaries
			• 30-day
			readmission for
			SUD treatment
Healthcare	Reorient the healthcare	HTCs will increase access to	Process:
Transformation	delivery system in Illinois	services, decrease	Completed SDOH
Collaboratives		avoidable ED use and	assessments

Initiative	Initiative-Specific Goals	Hypotheses	Possible Measures
	around people and	hospitalizations, improve	HRSN service use
	communities.	maternal and infant health	CHW workforce
		outcomes, and improve	trained and hired
	Address SDOH, improve	health and quality of life.	Outcome (stratified
	care delivery at the local		by race/ethnicity):
	level and address racist		<ul> <li>ED utilization</li> </ul>
	structures that create		<ul> <li>Hospital</li> </ul>
	disparate health		utilization and
	outcomes		length of stay
			<ul> <li>HEDIS measures</li> </ul>
			such as: use of
			preventive
			services (e.g.,
			PCP visits) and
			use of SUD
			and/or BH
			services
			Health Outcomes
			(stratified by
			race/ethnicity):
			Control and
			prevalence of
			chronic
			conditions such
			as asthma,
			diabetes, COPD, heart disease
			Maternal and
			infant morbidity
			and mortality
Justice-Involved	Improve the coordination	Better coordination and	Process:
Reentry	of care and supports	supports for justice-	Numbers of
Recitary	available before and	involved individuals to	individuals auto
	during transitions	prepare for and assist in	enrolled
		community integration will	HRSN service use
		result in lower rates of	Outcome:
		recidivism, decrease ED	Recidivism rates
		utilization, increase use of	ED utilization
		preventive care, and	Employment
		improve health outcomes	rates
		related to SUD and/or BH,	HEDIS measures
		as well as co-occurring	such as: use of
		conditions	preventive
			services (e.g.,
			PCP visits) and
			use of SUD

Initiative	Initiative-Specific Goals	Hypotheses	Possible Measures
			and/or BH
			services
Violence Prevention and Intervention	Prevent violence, including gun violence, as well as reduce the health impacts of prolonged and chronic stress and trauma resulting from violence	Community-led violence prevention initiatives, coupled with personcentered and traumainformed case management and other services will reduce violence, including gun violence, and will reduce health effects of prolonged and chronic stress and trauma	Process:  Violence Prevention Community Support team service use HRSN service utilization Outcome: Violence rates Reports of chronic stress or trauma
Outreach and Engagement	To improve the health and well-being of individuals in underserved communities	By coordinating primary care services with a focus on preventive health and culturally responsive enhanced care management services in underserved communities, this program will increase access to services, decrease avoidable ED use and hospitalizations, and improve health and quality of life.	Process: Service utilization Patient hub utilization Outcome (stratified by race/ethnicity): ED utilization Hospital utilization and length of stay HEDIS measures such as: use of preventive services (e.g., PCP visits) and usage of SUD and/or BH services Health Outcomes (stratified by race/ethnicity): Control and prevalence of chronic conditions such as asthma, diabetes, COPD, heart disease Maternal and infant morbidity and mortality

Initiative	Initiative-Specific Goals	Hypotheses	Possible Measures
Community Health	To identify, recruit, train,	Investments in CHW	Process:
Worker Training	and certify a workforce of	training and certification	Number of CHWs
	community health	will:	trained and
	workers who serve in the	Increase access to	certified in the
	communities where they	services through the	state
	live	HTCs, thus reducing	Number of
		avoidable ED use and	trained and
		hospitalizations,	certified CHWs
		improve maternal and	working in the
		infant health	HTCs
		outcomes, other health	CHW retention
		outcomes, and	and turnover
		enhance quality of life	rates within HTCs
		Promote a pathway for	Outcome:
		employment and	CHW caseloads
		career development,	and ED utilization
		which will increase job	and
		satisfaction and	hospitalization
		retention	rates
		Bridge the gap	CHW caseloads
		between health-	and maternal and
		related social and	infant outcomes
		medical needs, which	Health Outcomes
		will increase use of	(stratified by
		preventive care	race/ethnicity):
		preventive dare	Control and
			prevalence of
			chronic
			conditions such
			as asthma,
			diabetes, COPD,
			heart disease
			<ul> <li>Maternal and infant morbidity</li> </ul>
Safety Net	To ensure that vulnerable	Intentional investments in	and mortality Process:
Hospital Health	people and communities	projects that reduce health	Hospital quality
Equity	have access to quality	disparities, advance health	indicators
Transformation	healthcare	equity, improve access to	Outcome (stratified
Program	neartheare	providers of care, or the	by race/ethnicity):
i i Ograili		quality of healthcare	ED utilization
		services will improve the	
		quality indicators of a	Hospitalization     and length of
		hospital and improve the	and length of
		health outcomes in a	stay
			HEDIS measures
		community	such as: use of
			preventive

Initiative	Initiative-Specific Goals	Hypotheses	Possible Measures
Housing Support Services	To provide care coordination and other proven strategies to help people experiencing homelessness, or at risk of becoming homeless, to stay in stable and secure housing situations	Coordinated and comprehensive housing support services will reduce the burden of chronic health conditions as well as reducing costs related to ED/hospitalizations and institutional care	services (e.g., PCP visits) and SUD and/or BH services Health Outcomes (stratified by race/ethnicity):  Control and prevalence of chronic conditions such as asthma, diabetes, COPD, heart disease  Maternal and infant morbidity and mortality  Process:  HRSN service use Outcome:  Report of stable housing  Control and prevalence of chronic conditions such as asthma, diabetes, COPD, heart disease  ED utilization  Hospital utilization and length of stay
Supported Employment Services	To promote an Illinois workforce that is sufficiently sized, diversified, culturally competent and trained	Coordinated and comprehensive employment support services will improve quality of life, mental health, and global functioning	Process:  HRSN service use Outcome:  Employment rates  Service utilization for mental health related issues  Global function assessment
Continuum of Care Licensure	To protect the welfare, safety, and rights of individuals with I/DD by establishing a model of	<ul> <li>Promote disability inclusion by addressing SDOH to increase the</li> </ul>	Process:  • Employment Support Services usage

Initiative	Initiative-Specific Goals	Hypotheses	Possible Measures
	care that can transition	health and well-	<ul> <li>Transitions</li> </ul>
	persons in a seamless and	being of these	between
	timely manner across the	Medicaid	locations
	continuum.	beneficiaries	Outcome:
			Resident/family
		There will be a decrease in	report of
		resident and family report	administrative
		of administrative burden	burden
		related to any transition as	
		a result in a change in level	
		of care need	

Section 1115 Waiver and Expenditure Authorities proposed for Demonstration Extension: Waiver Authority – The state is requesting the below list of waivers pursuant to section 1115(a)(1) of the Social Security Act to enable Illinois to implement the demonstration extension:

Section 1902 Provisions Proposed for Waiver	Rationale
Section 1902(a)(1) – State wideness	To enable Illinois to implement waiver elements on a regional and/or county basis.
Section 1902(1)(10)(B) Amount, Duration, and Scope and Comparability	To enable Illinois to provide different services or interventions in various regions of the state and for different populations with the goal of directly addressing issues that affect health disparities and increase health equity.
Section 1902(a)(23) Freedom of Choice	To the extent necessary to require default enrollment of the Justice-Involved Populations into selected managed care entities.
Section 1902(a)(13)(A) (insofar as it incorporates Section 1923) DSH	To exempt Illinois from making DSH payments to otherwise qualified institutions in cases where DSH funds are redirected toward approved Healthcare Transformation Collaborative activities focused on health equity.

Expenditure Authority – The state is requesting the below expenditure authorities pursuant to section 1115(a)(2) of the Social Security Act:

- Payments directly to Healthcare Transformation Collaboratives and to the Outreach and Engagement Initiative for activities not traditionally included as Medicaid State Plan services to advance health equity and build capacity in underserved areas
- 2. Payments to support Violence Prevention and Intervention community-led activities not traditionally included as Medicaid State Plan services to

- advance health equity and improve safety in Illinois communities
- 3. Services provided by "continuum of care licensed facilities
- 4. Payments to cover infrastructure spending as part of the state's HRSN framework, including technology, development of business or operational practices, workforce development, and outreach, education, and stakeholder convening, including expenditure authority to cover Community Health Worker Training, certification, and recruitment activities not traditionally included as Medicaid State Plan services to advance health equity, promote individual meaningful employment, and expand the workforce that provides high-quality care and services to Medicaid-eligible Illinoisans
- 5. Payments to cover the HRSN activities implemented under the Cook County Community Reinvestment Pool (Redirected DSH)
- 6. Payments to support projects identified through the Safety Net Hospital Health Equity Transformation Program
- 7. Services provided in residential and inpatient treatment settings that qualify as an institution for mental disease (IMD)
- 8. Substance Use Disorder (SUD) case management services
- 9. The following services to address HRSN:
  - Housing Support
  - Medical Respite
  - Food and Nutrition
  - Employment Assistance

and location of public hearings are listed below:

- Violence Prevention and Intervention
- Non-Medical Transportation
- o Justice-Involved Community Reintegration: Transitioning from Incarceration
- o Community Reintegration: Transitioning from Institutions

#### **Public Notice and Comment Process**

As announced in the abbreviated public notice issued by HFS on May 12, 2023 via notice in the Illinois Register, the draft section 1115 demonstration extension and related materials, along with this the full public notice, are posted for a minimum 30-day public comment period starting May 12, 2023 through June 12, 2023, on the 1115 Demonstration Waiver Home page located on the HFS website: <a href="https://hfs.illinois.gov/medicalproviders/cc/1115demonstrationwaiverhome.html">https://hfs.illinois.gov/medicalproviders/cc/1115demonstrationwaiverhome.html</a>. Three public hearings will be held to solicit input on the proposed extension. The date, time,

#### Public Hearing One:

May 19, 2023 1:00 pm to 3:00 pm Illinois Department of Transportation Hanley Building Conference Center – Auditorium 2300 S. Dirksen Parkway Springfield, IL 62764

Parking information for the Hanley Building: Please refer to the Hanley Building Parking and Traffic Circulation Map at <a href="https://public.powerdms.com/IDOT/documents/2081507">https://public.powerdms.com/IDOT/documents/2081507</a>. Attendees may use any of the non-restricted parking spaces on the Hanley Building Campus.

Violators are subject to towing. The department does not guarantee parking or assume responsibility for damage to any vehicles.

### Public Hearing Two:

May 22, 2023 10:00 am to 12:00 pm University of Illinois Chicago - College of Pharmacy 833 South Wood Street - Room 134-1 Chicago, IL 60612

Paid parking is available on the UIC campus at the Wood Street Parking Structure, 1100 South Wood Street, or at the Paulina Street Parking Structure, 915 South Paulina Street. For map and additional details, visit <a href="https://pharmacy.uic.edu/programs/pharmd/maps-and-directions/">https://pharmacy.uic.edu/programs/pharmd/maps-and-directions/</a>

The first two public hearings will be held in-person only. The third public hearing will be held via audio conference only.

## Public Hearing Three:

May 25, 2023 10:00 am to 12:00 pm via WebEx Please Register at the following link:

https://illinois.webex.com/weblink/register/rd11246f9d640a2caabbf0cf3c3881cae

#### Other Pertinent Hearing Information:

- Attendees must sign in at the registration desk outside of the public hearing location.
- People who want to provide oral testimony should indicate their intentions during registration and are encouraged to submit a written copy of the testimony at that time.
- Written testimony from individuals choosing not to speak also will be accepted during the registration period.
- Speakers will be heard on a first come, first serve basis.
- Individuals giving oral testimony should limit their comments to three minutes.
- Organizations are asked to select one spokesperson to present oral testimony on their behalf and will be asked to limit their comments to five minutes.
- To assist the orderly conduct of the hearing and ensure that the opinions of all interested individuals and/or groups are considered, the department may impose other rules of procedure as necessary, including, but not limited to, adjusting the time limit or the order of presentation.

<u>Submission of Public Comments</u>: Any interested party may direct comments, data, views, or arguments concerning this proposal. Comments not provided at the hearing must be submitted and received by June 12, 2023, through the following methods:

- Email to <a href="https://example.com/HFS.BBPC@Illinois.gov">HFS.BBPC@Illinois.gov</a>; or
- Mail to:

Kelly Cunningham
Medicaid
Administrator
Division of Medical Programs
Department of Healthcare and Family
Services 201 South Grand Avenue East,
3rd Floor Springfield, IL 62763

Individuals who wish to obtain a copy of the demonstration application and related materials for review and comment during the 30-day public comment period, may obtain a copy from the above address.

Individuals needing special accommodation, please contact Mary Doran at (217)-524-7436. Each public hearing will have an American Sign Language Interpreter present and the WebEx will have closed captioning.

This notice is provided in accordance with the federal requirements in 42 CFR 431.408.

#### **ILLINOIS REGISTER**

#### DEPARTMENT OF HEALTHCARE AND FAMILY SERVICES

#### NOTICE OF PUBLIC INFORMATION

- 1) <u>Statutory Authority:</u> 5 ILCS 100/5-70(c)
- Summary of Hearing: The Illinois Department of Healthcare and Family Services is seeking a five-year extension of the Behavioral Health Transformation Section 1115

  Demonstration (Project Number 11-W-00316/5) approved by the Centers for Medicare & Medicaid Services (CMS). The proposed extension application and other related materials are available for review and public input through June 12, 2023 as described in this notice. Pursuant to CMS federal rules for section 1115 demonstrations, the hearings will provide the opportunity to learn about and provide input on the draft extension proposal.

Illinois is proposing to extend the demonstration with a revamped program design that broadens the focus of this section 1115 demonstration program to address several key social determinants of health (SDOH) by implementing health related social needs (HRSN) benefits to reduce found healthcare disparities in Illinois' healthcare system. Accordingly, the proposed new name for this demonstration program extension is the "Illinois Healthcare Transformation Section 1115 Demonstration."

This section 1115 demonstration was originally approved on May 7, 2018, to pilot the provision of targeted services aimed at treating addictions to opioids and other substances that were not directly available to Illinois Medicaid beneficiaries. Through the implementation of 10 pilot programs, the state intended to test how the provision of additional opioid use disorder/substance use disorder (OUD/SUD) services informed its efforts to transform the behavioral health system in Illinois. These OUD/SUD pilots provided access to less costly community-based services that were anticipated to help beneficiaries improve their health and avoid more costly services provided through an institution. Illinois implemented the demonstration effective July 1, 2018, and the demonstration is currently set to end on June 30, 2023.

The initiatives within the draft extension Section 1115 demonstration will help HFS achieve the following goals:

- Identify and assess causes of disparities, including the identification and revision of policies and operations that perpetuate health inequities in order to effectively close gaps in health and improve healthcare access, quality, and outcomes;
- Implement effective technologies and solutions that expand data collection, reporting, and analysis in order to make data-informed and person-centered decisions that will lead to better access to equitable care and coverage;
- Create and sustain capacity within healthcare organizations with a workforce skilled at meeting the unique needs of the communities of Illinois;

  RECEIVED

#### ILLINOIS REGISTER

#### DEPARTMENT OF HEALTHCARE AND FAMILY SERVICES

#### NOTICE OF PUBLIC INFORMATION

- Offer culturally and linguistically responsive care, providing communities with improved health care, patient safety, and experiences; and,
- Tailor programs to individuals and communities, resulting in improved access to care and services.

The following are the proposed benefits within the draft extension:

- SUD Services in Institutions for Mental Diseases (IMD)
- SUD Case Management
- Housing Supports
- Employment Assistance
- Medical Respite
- Food and Nutrition Services
- Violence Prevention and Intervention, Addressing Adverse Childhood Events
- Non-Medical Transportation
- Community Reintegration: Transitioning from Incarceration
- Community Reintegration: Transitioning from Institutions

The following are the proposed pilots or program features within the draft extension:

- Healthcare Transformation Collaboratives that drive local, innovative approaches to deliver high-quality health care, with an intentional focus on HRSN
- Supports for Justice-Involved Populations to assist in successful community reintegration and promote health and well-being
- Violence Prevention and Intervention community-led initiatives, in partnership with local and state agencies, along with person-centered and trauma-informed case management and other services, to prevent and reduce the health impact of violence in communities and homes
- Outreach and Engagement to promote health and well-being, with a focus on preventive health in underserved communities through culturally responsive, enhanced care management services
- Community Health Worker (CHW) Training that will create a workforce of CHWs who serve people of the communities in which they live
- Safety Net Hospital Health Equity and Access Leadership (HEAL) Grant Program that will support projects that reduce health disparities, advance health equity, and improve access to quality healthcare services
- Treatment for Individuals with SUD Pilot that will continue to authorize expenditures for primary SUD treatment services to short-term residents in facilities that meet the definition of an IMD, including providing SUD case management services to assist beneficiaries with accessing needed medical, social, educational, and other services
- Housing Support Services Pilot that will authorize pre-tenancy supports and

- tenancy sustaining services
- Supported Employment Services Pilot that will authorize supported employment services to eligible beneficiaries through a person-centered planning process when eligible services are identified in the individuals' plan of care
- Continuum of Care Facility Licensure that will provide individuals with intellectual or developmental disabilities with a person-centered and inclusive environment by allowing seamless transitions and promoting choice

The draft section 1115 demonstration extension, the full public notice, and related materials were posted for a minimum 30-day public comment period starting May 12, 2023 through June 12, 2023, on the 1115 Demonstration Waiver Home page located on the HFS website:

https://hfs.illinois.gov/medicalproviders/cc/1115demonstrationwaiverhome.html.

## 3) <u>Date, Time, and Location of Public Hearings:</u>

May 19, 2023

1:00 pm to 3:00 pm

Illinois Department of Transportation

Hanley Building Conference Center – Auditorium 2300 S. Dirksen Parkway

Springfield, IL 62764

May 22, 2023

10:00 am to 12:00 pm

University of Illinois Chicago - College of Pharmacy 833 South Wood Street - Room 134-1

Chicago, IL 60612

May 25, 2023

10:00 am to 12:00 pm

Via WebEx. Please Register at the following link:

https://illinois.webex.com/weblink/register/rd11246f9d640a2caabbf0cf3c3881cae

#### 4) Other Pertinent Information:

- Attendees must sign in at the registration desk outside of the public hearing location.
- People who want to provide oral testimony should indicate their intentions during registration and are encouraged to submit a written copy of the testimony at that time.
- Written testimony from individuals choosing not to speak also will be accepted

- during the registration period.
- Speakers will be heard on a first come, first serve basis.
- Individuals giving oral testimony should limit their comments to three minutes.
- Organizations are asked to select one spokesperson to present oral testimony on their behalf and will be asked to limit their comments to five minutes.
- To assist the orderly conduct of the hearing and ensure that the opinions of all interested individuals and/or groups are considered, the department may impose other rules of procedure as necessary, including, but not limited to, adjusting the time limit or the order of presentation.
- 5) Name and Address of Agency Contact Person: Any interested party may direct comments, data, views, or arguments concerning this proposal. Comments not provided at the hearing must be submitted and received by June 12, 2023, through the following methods:
  - Email to HFS.BBPC@Illinois.gov; or
  - Mail to:

Kelly Cunningham Medicaid Administrator Division of Medical Programs Department of Healthcare and Family Services 201 South Grand Avenue East, 3<sup>rd</sup> Floor Springfield, IL 62763

This notice is provided in accordance with the federal requirements in 42 CFR 431.408.



## OFFICE OF THE SECRETARY OF STATE

## **ALEXI GIANNOULIAS** • Secretary of State

May 9, 2023

HEALTHCARE AND FAMILY SERVICES OMAR SHAKER 69 WW ASHINGTON ST 4THFL CHICAGO, IL 60602

#### Dear OMAR SHAKER

Your rules Listed below met our codification standards and have been published in Volume 47, Issue 19 of the Illinois Register, dated 5/12/2023.

#### OTHER INFORMATION REQUIRED BY LAW TO BE PUBLISHED IN THE ILLINOIS REGISTER

Notice of Public Information

Point of Contact: Stacy Lerch 6595

If you have any questions, you may contact the Administrative Code Division at (217) 782 - 7017.

Index Department - Administrative Code Division - 111 East Monroe Springfield, IL 62756

#### STATE OF ILLINOIS DEPARTMENT OF HEALTHCARE AND FAMILY SERVICES

Agenda for Public Hearings on

#### Behavioral Health Transformation Section 1115 Waiver Extension

Friday, May 19, 2023, 1:00 pm - 3:00 pm CDT

Held at the following location:

Illinois Department of Transportation Hanley Building Conference Center – Auditorium

> 2300 S. Dirksen Parkway Springfield, IL 62764

Monday, May 22, 2023, 10:00 am - 12:00 pm CDT

Held at the following location:

University of Illinois Chicago - College of Pharmacy 833 South Wood Street - Room 134-1 Chicago, IL 60612

Thursday, May 25, 2023, 10:00 am - 12:00 pm CDT

Held via WebEx

Register at the following link:

https://illinois.webex.com/weblink/register/rd11246f9d640a2caabbf0cf3 c3881cae

#### **AGENDA**

- Public Hearing Procedures and Guidelines
- Presentation: Behavioral Health Transformation Section 1115 Waiver Extension
- · Comments and Testimony from the Public
- Public Comment Period Reminders
- Adjournment

# 1115 Demonstration Waiver Home

1115 Demonstration Waiver – Continuity of Care and Administrative Simplification

• **Documents** 

1115 Demonstration Waiver – Behavioral Health Transformation 5-Year Extension

• **Documents** 

## 1115 Demonstration Waiver – Behavioral Health Transformation 5-Year Extension

The Illinois Department of Healthcare and Family Services (HFS) is seeking a five-year extension of the Behavioral Health Transformation Section 1115 Demonstration (Project Number 11-W-00316/5) approved by the Centers for Medicare & Medicaid Services (CMS). Pursuant to CMS federal rules for section 1115 demonstrations at 42 CFR 431.408, HFS is providing notice that the proposed draft extension application and other related materials are available for review and public input for a minimum 30-day period starting May 12, 2023, through June 12, 2023. All published public notices required by federal rules at 42 CFR 431.408 (that is, abbreviated, full, and tribal notices) are also listed below. As described in the extension materials, the demonstration will be renamed the "Illinois Healthcare Transformation Section 1115 Demonstration" for the requested extension period.

- Draft Extension Application
- <u>Draft Preliminary Interim Evaluation Report</u>
- Abbreviated Notice of Public Hearing published May 12, 2023
- Full Public Notice published May 12, 2023
- Tribal Public Notice published May 12, 2023

### **Other Public Notice Documents**

- Overview
- Proposed Benefits
- Public Hearing Agenda
- <u>Public Hearing Presentation Slides</u>

#### **Public Comment Process**

#### Submission of Public Comments:

Any interested party may direct comments, data, views, or arguments concerning this proposal by June 12, 2023, through the following methods:

- Email to <u>HFS.BBPC@Illinois.gov</u>; or
- Mail to:

Kelly Cunningham Medicaid Administrator Division of Medical Programs Department of Healthcare and Family Services 201 South Grand Aveue East, 3rd Floor Springfield, IL 62763

Individuals who wish to obtain a copy of the demonstration application and related materials for review and comment during the 30-day public comment period, may obtain a copy from the above address.

## **Public Hearings:**

Three public hearings will be held to solicit input on the proposed extension:

## **Public Hearing One:**

May 19, 2023

1:00 pm to 3:00 pm

Illinois Department of Transportation

Hanley Building Conference Center - Auditorium 2300 S. Dirksen Parkway

Springfield, IL 62764

## **Public Hearing Two:**

May 22, 2023

10:00 am to 12:00 pm

University of Illinois Chicago - College of Pharmacy 833 South Wood Street - Room 134-1

Chicago, IL 60612

The first two public hearings will be held in-person only. The third public hearing will be held via audio conference only.

## **Public Hearing Three:**

May 25, 2023

10:00 am to 12:00 pm via WebEx

Please Register at the following link:

### https://illinois.webex.com/weblink/register/rd11246f9d640a2caabbf0cf3c3881cae

## **Other Pertinent Hearing Information:**

- Attendees must sign in at the registration desk outside of the public hearing location.
- People who want to provide oral testimony should indicate their intentions during registration and are encouraged to submit a written copy of the testimony at that time.
- Written testimony from individuals choosing not to speak also will be accepted during the registration period.
- Speakers will be heard on a first come, first serve basis.
- Individuals giving oral testimony should limit their comments to three minutes.
- Organizations are asked to select one spokesperson to present oral testimony on their behalf and will be asked to limit their comments to five minutes.
- To assist the orderly conduct of the hearing and ensure that the opinions of all interested individuals and/or groups are considered, the department may impose other rules of procedure as necessary, including, but not limited to, adjusting the time limit or the order of presentation.

Individuals needing special accommodation, please contact **Mary Doran at (217)-524-7436**. Each public hearing will have an American Sign Language Interpreter present and the WebEx will have closed captioning

From: <u>HFS.Webmaster</u>

To: <u>Doran, Mary</u>

**Subject:** 05/12/2023 - Public Notice – Behavioral Health Transformation Section

1115 Demonstration Extension

**Date:** Friday, May 12, 2023 1:29:56 PM

The Illinois Department of Healthcare and Family Services (HFS) is seeking a five-year extension of the Behavioral Health Transformation Section 1115 Demonstration (Project Number 11-W-00316/5) approved by the Centers for Medicare & Medicaid Services (CMS). Pursuant to CMS federal rules for section 1115 demonstrations at 42 CFR 431.408, HFS is providing notice that the proposed draft extension application and other related materials are available for review and public input for a minimum 30-day period starting May 12, 2023, through June 12, 2023. All published public notices required by federal rules at 42 CFR 431.408 (that is, abbreviated, full, and tribal notices) are also listed below. As described in the extension materials, the demonstration will be renamed the "Illinois Healthcare Transformation Section 1115 Demonstration" for the requested extension period.

Thank You,
HFS Webmaster



We improve lives.

---

You are currently subscribed to hfs-waiver as: mary.doran@illinois.gov. To unsubscribe click

here: <a href="http://lists.illinois.gov/u?">http://lists.illinois.gov/u?</a>

 $\underline{\mathsf{id}} = 94778610.b6c845c1fa216681b7f424cea0095f9f\&n = T\&l = hfs-waiver\&o = 1929750$ 

or send a blank email to leave-1929750-94778610.b6c845c1fa216681b7f424cea0095f9f@lists.illinois.gov