DEPARTMENT OF HEALTH & HUMAN SERVICES

Centers for Medicare & Medicaid Services 7500 Security Boulevard, Mail Stop S2-01-16 Baltimore, Maryland 21244-1850



State Demonstrations Group

May 21, 2019

Nicole Comeaux Director, Medical Assistance Division New Mexico Human Services Department State Capitol Room 400 Santa Fe, NM 87501

Dear Ms. Comeaux:

The state of New Mexico submitted its Substance Use Disorder (SUD) Implementation Protocol as required by special terms and condition (STC) 51 of the state's section 1115(a) demonstration (11W-00285/6) entitled "Centennial Care 2.0 1115 Medicaid Demonstration." The Centers for Medicare & Medicaid Services has reviewed the SUD Implementation Protocol and determined it is consistent with the requirements outlined in the STCs; therefore, with this letter, the state may begin receiving Federal Financial Participation for New Mexico Medicaid recipients residing in the Institutions for Mental Disease setting under the terms of this demonstration for the period starting with the date of this approval letter through December 31, 2023. A copy of this approved protocol is enclosed and is also hereby incorporated into the STCs as Attachment M.

If you have any questions, please contact your project officer, Ms. Sandra Phelps, at (410) 786-1968 or by email at Sandra.Phelps@cms.hhs.gov.

We appreciate your cooperation throughout the review process.

Sincerely,

/s/

Angela D. Garner Director Division of System Reform Demonstration

Enclosure

cc: Bill Brooks, Director DMFO CMCS – South Shantrina Roberts, Deputy Director DMFO CMCS – South

Centennial Care 2.0 Medicaid 1115 Demonstration Appendix M SUD Implementation Plan Protocol

Introduction

The prevalence of Substance Use Disorders (SUDs) in the United States occurs in 5-6 percent of the population (Ritchie, H. & Roser M, (2018), Substance Use, *Institute of Health Metrics and Evaluation*), with alcohol substantially outweighing other substances. In New Mexico, the statistics exceed those of the nation:

- Alcohol related injury deaths are 1.6 times the national average;
- In the reporting period 2012-2016, drug overdoses surpassed alcohol related motor vehicle traffic crashes;
- Unintentional drug overdoses account for almost 86% of drug overdose deaths with the
 most common drugs accounting for deaths in descending order being prescription
 opioids, benzodiazepines, cocaine, and methamphetamines;
- New Mexico records 1.9 times the national average for deaths from suicide;
- The negative consequences of excessive alcohol use in New Mexico are not limited to death but also include domestic violence, crime, poverty, and unemployment as well as chronic liver disease, motor vehicle crash and other injuries, mental illness, and a variety of other medical problems.

New Mexico has made significant advances in recent years in our services to both combat and treat OUD and SUD. We halted the increasing overdose trend from the highest rate among states to 13th. We must consider, however, that the upward trends of other states also impact this. However, New Mexico continues to be the top state in alcohol-related deaths and 3rd in suicides. We still have much work to do. The following link represents NM OUD/SUD statistics: https://www.nmpharmacy.org/resources/2018%2006%2023%20-%20NMPhA%20Law%20Update.pdf.

Research reported by Ritchie and Roser suggests that "the transition from intermittent or regular use toward addiction and relapse are most strongly influenced by a mixture of stress response, environmental factors, genetic predisposition to addiction and importantly the drug-induced effects which often create a cycle of addiction and relapse." The Ritchie/Rose article also relates mental health as a risk factor for SUD postulating that a person with a mental health condition is 1.1 to 6.3 times more likely to develop a SUD. ADHD, bipolar disorder, intermittent explosive disorder, and PTSD are among the top diagnoses signaling risk.

For these reasons New Mexico's continuum of SUD services and its implementation plan also includes:

- Treatment of co-occurring mental health conditions with a primary diagnosis of SUD;
- A focus on the integration of SUD screening in physical health provider locations;
- The introduction of behavioral health counselors in primary care agencies, and primary care practitioners in behavioral health agencies; and
- Interdisciplinary teaming with the Medicaid beneficiary and his/her natural supports to treat not only the person with the SUD, but also the family or natural support system.

New Mexico's 1115 waiver application supports and focuses its SUD evaluation on the six goals developed by CMS:

- 1. Increased rates of identification, initiation and engagement in treatment for OUD and other SUDs;
- 2. Increased adherence to and retention in treatment for OUD and other SUD;
- 3. Reductions in overdose deaths, particularly those due to opioids;
- 4. Reduced utilization of emergency departments and inpatient hospital settings for OUD and other SUD treatment where the utilization is preventable or medically inappropriate through improved access to other continuum of care services;
- 5. Fewer readmissions to the same or higher level of care where readmission is preventable or medically inappropriate for OUD and other SUD; and
- 6. Improved access to care for physical health conditions among beneficiaries with OUD or other SUDs.

This implementation plan will describe services currently in place, and put forward our plans to implement new services, i.e. our gaps in service options. It is based upon American Society of Addiction Medicine (ASAM) levels of care for the continuum of care, and is organized by CMS's SUD milestones:

- 1. Access to critical levels of care for OUD and other SUDs
- 2. Widespread use of evidence-based, SUD-specific patient placement criteria;
- 3. Use of nationally recognized, evidence-based, SUD program standards to set residential treatment provider qualifications;
- 4. Sufficient provider capacity at each level of care, including Medication Assisted Treatment (MAT);
- 5. Implementation of comprehensive treatment and prevention strategies to address opioid abuse and OUD; and
- 6. Improved care coordination and transitions between levels of care.

Milestone 1: Access to critical levels of care for OUD and other SUDs

0.5 – Early Intervention: Screening & prevention

Current State:

Screening, Brief Intervention, and Referral for Treatment: New Mexico is in the final year of a SAMHSA grant to promulgate Screening, Brief Intervention and Referral for Treatment (SBIRT) for adults. NM SBIRT services are intended to identify individuals with risky alcohol and drug behavior and provide a brief intervention or a referral to treatment, if necessary. NM SBIRT has provided services to emergency rooms, health clinics, and primary care offices in targeted areas, and in an Indian Health clinic.

Both the NM Managed Care organizations and the CareLink New Mexico Health Homes (CLNM) promote prevention through their disease management programs to manage chronic illnesses and prevent risk factors such as SUD.

NM State Plan does not support all screening and prevention activities in the categorically needy:

Screening & prevention	3.1-A	Pg 5	

Future State Implementation Plan:

Strategic importance: Early detection of SUD and concomitant behavioral health conditions in a physical health environment at which an individual is more likely to visit has not been a focus. Moving this service and a behavioral health practitioner into an environment that is more natural for an individual can offset what may be an escalating behavioral health condition.

- 1) Expand SBIRT to include adolescents.
- 2) Include SBIRT in other physical health settings beyond the targeted areas identified in the discretionary grant. This will include eligible providers and practitioners.
 - A) Providers:
 - Primary care offices including FQHCs, IHS and 638 tribal facilities;
 - Patient centered medical homes;
 - Urgent care centers;
 - Hospital outpatient facilities;
 - Emergency departments;
 - Rural health clinics;
 - Specialty physical health clinics; and
 - School based health centers.
 - B) Practitioners, who must be trained in SBIRT, may include:
 - Licensed nurse;
 - Licensed certified nurse practitioner or licensed clinical nurse specialist;
 - Behavioral health practitioner;
 - Certified peer support worker;
 - Certified family peer support worker;
 - Certified community health worker;
 - Licensed physician assistant;
 - Physician;
 - Medical assistant: and
 - Community health representative in tribal clinics.
- 3) Staff training and/or certification requirements for SBIRT approved practitioners:
 - A) General requirements (can be in person or webinar based):
 - Attest to all agency/clinic mandatory trainings and clearances;
 - Evidence of current professional licensure;
 - Peer and family Peer Support Workers evidence of current CPSW/CFPSW certification or enrollment in classes to receive certification; and
 - Evidence of annual HIPAA training.
 - Harm Reduction 101;
 - SBIRT 101 including a warm handoff process;
 - Training in the scoring of the screening tools utilized;
 - 42 CFR part 2; and
 - Naloxone/Overdose prevention.
 - B) Specific training for the clinician delivering the BI (all required):
 - Motivational Interviewing (by a MINT trainer);
 - QPR (Suicide Prevention);
 - Community Reinforcement Approach (CRA); and
 - Reviews of Audit-10; GAD-7; PCL-C; PHQ-9 and DAST-10
 - C) Suggested for Behavioral Health Counselors/Therapists

- Seeking Safety
- IMPACT

Subject to Approval of 1115 Demonstration and State Plan Amendment Summary of Actions Needed – Early Intervention

Action	Timeline	Responsible entity
Submit to CMS the SUD State Plan	3/1/19 – 3/31/19	MAD
Amendment including screening, prevention,		
and SBIRT services		
Solicitation of interested providers for SBIRT	1/01/19 – 3/31/19	BHSD
	(ongoing)	
Provider Staff Training and University clinical	1/01/19 – 12/31/20	BHSD, LifeLink,
student training for SBIRT	by groups	UNM
Implementation of SBIRT in provider agencies	4/01/19 - 12/31/20	BHSD, UNM,
	by groups	LifeLink
Complete BH rule promulgation	1/01/19 – 12/31/19	Program Policy
		Bureau
Add SUD to beneficiary eligibility criteria for	6/31/19 – 12/31/19	Medicaid BH
CLNM health homes through SPA and rule -		Manager & BHSD
which includes all OUD/ SUD screening		HH Program
		Manager
Update and Publish CLNM policy Manual	7/01/19 – 12/31/19	HH Program
		Manager
Continue the statewide education of naloxone	1/01/19 – 12/31/20	HSD
use and availability of the kits		

1.0 – Outpatient Services: Less than 9 hours of services/week for adults, and less than 6 hours of services/week for youth.

Current State:

Outpatient Treatment: Medicaid enrolled providers currently deliver outpatient services to New Mexicans throughout each region of the State. Outpatient programs include individual, group and family counseling and provide services specific to elders, adolescents, youth, men and women both within managed care and fee-for-service which is primarily our Native American population. Tele-medicine is also available for many services to accommodate frontier regions with few resident practitioners.

<u>Specialized OP services targeting SUD</u> are available in some areas and are inclusive comprised of:

- Comprehensive Community Support Services to promote recovery, rehabilitation and resiliency for SUD, SED and SMI all ages. This culturally sensitive service coordinates and provides services and resources to an eligible recipient and his or her family necessary to promote recovery, rehabilitation and resiliency. CCSS identifies and addresses the barriers that impede the development of skills necessary for independent functioning in the eligible recipient's community, as well as strengths that may aid the eligible recipient and family in the recovery or resiliency process
- Crisis intervention services for BH crises all ages, beneficiaries

- Family Support Services to enhance the family's strengths, capacities and resources to promote recovery and resiliency, and the behavioral health goals of the beneficiary all ages
- Medication assisted treatment (MAT) for opioid use disorders any age with OUD: MAD pays for coverage for medication assisted treatment (MAT) for opioid use disorder to an eligible recipient as defined in the Drug Addiction Treatment Act of 2000 (DATA 2000) and subsequent Comprehensive Addiction and Recovery Act (CARA) 114-198. Services include 1) an assessment and diagnosis by the prescribing practitioner as to whether the recipient has an opioid abuse diagnosis and their readiness for change; 2) an assessment for concurrent medical or behavioral health illnesses; 3) an assessment for co-occurring substance abuse disorders; 4) educating the recipient as to differing treatment options prior to starting treatment; 5) a service plan that prescribes either in house counseling or therapy, or referral to outside services; and 6) skills building and recovery and resiliency support. Multi-systemic therapy for SED, SUD, justice involved, and at risk for out of home placement 10 to 18 years of age
- Opioid Treatment Program in methadone clinics for withdrawal treatment adults
- Recovery Services with peer-to-peer support to develop and enhance wellness and health care practices for chronic SUD, SMI and SED all ages
- Legislation is in place to facilitate the use of telehealth to expand access to clinical services and telehealth is a reimbursable service through NM Medicaid.

Recent initiatives currently in place:

- Expanded access to counseling and therapy beyond normal business hours to include evening and weekend hours through rate differential
- Expanded access to recovery services, peer and family support services through additional training and reimbursable codes
- Updated NMAC regulation to cover peer support workers for individual and group skill building work, particularly for SUD beneficiaries;
- Added community-based crisis stabilization centers for less than 24 hours of triage, deescalation, and stabilization services with trained behavioral health and physical health
 practitioners. This is available for ages 14 and over. It serves as an alternative to
 emergency department use, or incarceration, and will target overdose and threatened
 suicidal events.
- Added family peer support workers to the workforce to emphasize not only "person centered" service, but "family-centered" service, as recovery and resiliency rests on not only individual efficacy, but on a strong and educated support system.
- Increased rate for mobile crisis teams to incentivize more teams; particularly in frontier areas where there is limited access to services

<u>Opiate Treatment Program (OTP)</u>: Daily or several times weekly opioid agonist medication and counseling to maintain multidimensional stability for those with severe opioid use.

New Mexico has a system for development of OTPs and process for expanding throughout the state. The OTPs offer medication assisted treatment using methadone or buprenorphine and counseling. They are regulated and approved through the state opioid treatment authority (SOTA). Appendix M, Attachment A outlines the process for adding new OTPs.

NM State Plan supports OP and OTP services:

Crisis services	State Supplement A to attachment 3.1A	Page 21
Medication Assisted	State Supplement A to attachment 3.1A	Page 21d
Treatment		
CCSS	State Supplement A to attachment 3.1A	Page 21b
MST	State Supplement A to attachment 3.1A	Page 21c
OP hospital	State Supplement A to attachment 3.1A	Pages 1,2
FQHC, CMHC	State Supplement A to attachment 3.1A	Pages 5b, 5c
Behavioral Health	State Supplement A to attachment 3.1A	Pages 9 – 10a
EPSDT	State Supplement A to attachment 3.1A	Pages 5a – 5g

Implementation Plan for Future State of 1.0 Outpatient Medicaid covered services:

- 1) Include the ability to expand treatment services for OTPs. Previously, our methadone clinics did not provide many outpatient services except for the mandated one hour of counseling per month, and the initial physical exam and prescribing and administering methadone. We are now adding other forms of MAT, additional counseling and therapy, intensive outpatient services, recovery support services, and comprehensive community support services. This will facilitate a recipient receiving services in one location, particularly the one within which they are most comfortable. Additional medical treatments may also be added to serve the individuals in an integrated care model
- 2) Add Behavioral Health Agencies to the provider types that can deliver Comprehensive Community Support Services (CCSS) to expand this highly needed service for SUD beneficiaries in more areas of the state. CCSS builds the skills necessary for an individual to live more successfully in the community, offers recovery and resiliency support, and links the recipient with other services to meet their needs such as housing, nutrition and employment supports. Most of the work is accomplished in the community rather than in a clinic with the certified peer support worker often accompanying the recipient until the recipient becomes more self-sufficient. Because the providers are most often peer support workers under supervision, they have demonstrated maximum effectiveness.
- 3) Add SUD as admission criteria for CCSS; it was previously restricted to those with a serious mental illness (adults) or severe emotional disturbance for children/adolescents. This service is focused on surrounding individuals/families with the services and resources necessary to promote recovery, rehabilitation and resiliency. Community support activities address goals specifically in the following functional domains: independent living, learning, working, socializing and recreation.
- 4) Further the "Treat First Clinical Model" which allows treatment of presenting conditions without requiring a full comprehensive assessment or diagnostic evaluation before attending to the reason for which the recipient presented. A provisional diagnosis is utilized for billing purposes. It also allows for immediate referral to CCSS services often rendered by a peer. This has already been shown to decrease the "no show" rate, particularly in the SUD and homeless population. Providers already certified in Treat First, have also significantly increased their open access hours to immediately capture

- individuals when their need presents without being placed on a "wait list" for an appointment.
- 5) Add coverage for interdisciplinary teaming to incentivize the collaboration of physical health, mental health, and social determinants of health, as many of the NM population with substance use disorders also have significant mental health and physical health disorders and navigating all concerns is difficult for these beneficiaries. Interdisciplinary teaming requires the recipient be present with the differing practitioner disciplines at significant times in their rehabilitative journey.
- 6) Expand training in best practices for substance use detoxification by UNM/CBHTR (see Appendix M, Attachment B)
- 7) Ambulatory withdrawal management: via administrative code add as a service in crisis stabilization centers
- 8) Add crisis intervention services that are community-based crisis intervention services which are immediate, crisis-oriented services designed to ameliorate or minimize an acute crisis episode or to prevent inpatient psychiatric hospitalization or medical detoxification. Services include four types of crisis services: telephone crisis services; face-to-face crisis intervention in a clinic setting; mobile crisis services; and outpatient crisis stabilization services. Crisis stabilization services are outpatient services for up to 24-hour stabilization of crisis conditions which may, but do not necessarily, include ASAM level two withdrawal management, and can also serve as an alternative to the emergency department or police department. Eligible population is 14 years and older or adult only.
- 9) BHSD has disseminated the HHS guidance for prescribing MAT via telehealth to all opioid treatment programs which is attached. This guidance is included in the NM Medicaid Behavioral Health Policy Manual.

All STR and SOR funded trainings related to Medication Assisted Treatment include specific information and guidance to attendees about the use of telehealth when setting up buprenorphine initiatives. This new guidance provides a hands on mentorship experience for providers in rural areas who are considering applying their own DEA waiver to prescribe buprenorphine and is consistent with New Mexico's goal of increasing capacity for Medication Assisted Treatment throughout the state.

Summary of Actions Needed – LOC 1.0

Action	Timeline	Responsible entity
Schedule further trainings such as	Ongoing	HSD, UNM
MAT, DATA waiver 2000, to		
expand access to buprenorphine.		
Alert Behavioral Health providers to	1/01/19 – 6/31/19	HSD, CYFD, Primary Care
the additional benefits effective		Assoc., NM Hospital Assoc.,
1/01/19: additional counseling in an		NM BH Provider Association
OTP, MAT through telehealth, crisis		
stabilization, additional access after-		

hours and week-ends, reimbursable		
interdisciplinary teaming with the		
recipient; peer support; family peer		
support the use of non-independent		
practitioners in more agency types;		
and CADCs which are now		
reimbursable.	1/01/10	26.5
Complete promulgation of BH rule	1/01/19 – 12/31/19	MAD
which adds the above listed benefits		
Complete the publication of the BH	1/01/19 - 3/31/19	MAD
Billing and Policy manual which		
clarifies many benefits intended to		
encourage provider participation:		
the reimbursement of masters level		
behavioral health interns, the		
addition of agency types that can		
utilize non-independent licensed		
practitioners and peer support		
workers, i.e. opioid treatment		
programs, behavioral health		
agencies, political subdivision of the		
state such as court systems, counties,		
cities once they are enrolled in		
Medicaid, and crisis stabilization		
and triage centers.		
Expand the learning communities	On-going	BHSD
for the treat first model, and the	0 8 8	
Treat First University to continue		
exploring new initiatives to expand		
1		
access to BH services;	4/01/10 10/01/00	HGD MAA CG
Explore collaborative opportunities	4/01/19 – 12/31/22	HSD, NM Assoc. of Counties
with County organizations for crisis		
services.		
Work with opioid treatment	4/01/19 – 12/31/19	BHSD
programs to expand services with		
additional counseling, peer support,		
and buprenorphine in addition to		
methadone.		
Process and add 2 new OTPs that	1/01/19 – 6/31/19	BHSD
have applied and are pending	1/01/17 0/31/17	
	7/01/10 12/21/10	DIICD
Process and add 4 new OTPs that	7/01/19 – 12/31/19	BHSD
are in process		
Process and add new OTPs as they	Ongoing	BHSD
apply		
Conduct an analysis for results on	10/01/19 –	HSD
CY 1 activities related to availability	12/31/19	
of providers for OP services in all		
1 of providers for or services in an	1	

regions of the state, including MAT,	
tele-medicine, and after-hours access	

2.1– Intensive Outpatient Services: Adult: 9 or more hours of services/week; youth: 6 or more hours of services per week to treat multi-dimensional instability

Current State:

Certified Medicaid enrolled providers offer intensive outpatient (IOP) services for SUD to New Mexicans throughout each region of the State. IOP programs offer treatment activities weekly based on individual needs and the evidence-based practice that the providers use. These activities consist of a combination of psycho-educational groups, individual, group, and/or family therapy sessions.

NM State Plan supports intensive outpatient services:

Behavioral Health	State Supplement A to attachment	Pages 9 – 10a
	3.1A	

Future State Implementation:

Strategic importance: IOP, through the weekly hours of engagement, offers the support for both recovery and developing the resiliency necessary to change the habits that have adversely affected an individual's life. Both through education based on the reasons why, and the effects on the brain, body and behaviors, and the support of group activities with individuals with similar struggles, positive changes are more likely to occur. In offering evidence-based models and groups specific to the range of ages of enrollees, success is more likely.

Expand this level of service to Opioid Treatment Programs. This will enhance the continuity of care and provide more access to this service in an environment in which the individuals are comfortable.

Continue to add more evidence-based models for specific ages or distinct groups, for example drug court individuals through moral reconation therapy to decrease recidivism.

There is no waiver request

Summary of Actions Needed:

Action	Timetable	Responsible entity
Complete the promulgation of the BH rule	1/01/19 -12/31/19	MAD
Support the OTPs in the application and	4/01/19 – 12/31/19	BHSD
training process for adding IOP as a service.		
Complete the publication of the BH Billing	1/01/19 – 3/31/19	HSD
and Policy manual which clarifies many		
benefits intended to encourage provider		
participation: the reimbursement of		
licensed substance abuse associates for		
some services; the use of interns, the		
addition of agency types that can utilize		

non-independent licensed practitioners and		
peer support workers, i.e. for 2.1 level of		
care such as behavioral health agencies,		
political subdivision of the state such as		
court systems, counties, and cities once they		
are enrolled in Medicaid.		
Continue to investigate and add more EBPs	1/01/19 - ongoing	HSD
to the approved list of proven models for		
recovery		
Conduct an analysis of available programs	10/01/19 - 12/31/19	HSD & CYFD
for all applicable age levels across the state.		

2.5 - Partial Hospitalization: 20 hours or more per week of clinically intensive programming with direct access to psychiatric, medical and lab services.

Current State:

Partial hospitalization is a covered service for youth as part of EPSTD in a psychiatric hospital.

NM State Plan supports partial hospitalization services:

OP hospital	State Supplement A to attachment 3.1A	Pages 1,2
EPSDT services	State Supplement A to attachment 3.1A	Page 5a

Future State Implementation:

No waiver request; through SPA and administrative code

Strategic importance: This service is particularly important because it is designed to stabilize deteriorating conditions in a supportive medical and behavioral environment and avert inpatient hospitalization. It can also be a step-down strategy for supportive transitions for individuals with SUD, SMI, or SED who have required inpatient hospitalization, and are not yet ready for complete community existence. It keeps them in a structured environment with intensive services, while preparing for community living by having them return home in the evening. The program works with the family as well as the individual to enhance success at home and avert additional hospitalizations.

- 1) Expand partial hospitalization to cover adults, youth and children with SMI/SED/SUD, and
- 2) Expand partial hospitalizations to acute care hospitals with a psychiatric unit.
- 3) Increase reimbursement rate for partial hospitalization to encourage greater service delivery.

Summary of Actions Needed:

Action	Timetable	Responsible entity
Complete the promulgation of the BH rule	1/01/19 - 12/31/19	MAD
which re-drafts regulation and		
reimbursement for partial hospitalization to		
encourage hospitals to add this service.		
Include in State Plan Amendment for SUD	1/01/19 – 3/31/19	MAD
continuum of care		
Work with hospitals to add this service	1/01/19 – 12/31/19	HSD

- **2.0 withdrawal management:** Ambulatory withdrawal management with exended on-site monitoring
- **3.1 Clinically managed low-intensity residential services:** 24 hour structure; at least 5 hours of clinical service/week
- **3.2** withdrawal management (WM) clinically managed residential withdrawal management: 24 hour structure
- **3.3** Clinically managed population specific residential services: 24-hour structure, high intensity clinical services with a less intense milieu and group treatment for those with cognitive or other impairments
- **3.5** Clinically managed high intensity residential services: 24 hour care, high intensity services for persons who cannot be treated in less intensive levels to stabilize mult-dimensional needs and/or safety issues
- **3.7 Medically Monitored intensive residential services**: 24 hour nursing care with physician availability for significant problems with acute intoxication and/or withdrawal potential, biomedical conditions and complications, or emotional, behavioral, or cognitive conditions and complications with 16 hour/day counselor availability.
- **3.7 withdrawal management (WM)** medically monitored residential withdrawal management with 24 hour care with physician availability

Current State:

Not currently available for adult Medicaid population

NM State Plan supports hospitalization and residential treatment for youth through EPSDT services:

EPSDT Services not	State Supplement A to attachment 3.1A	Page 5a
otherwise in the State Plan		

Future State Implementation subject to 1115 waiver and State Plan Amendment approval:

Strategic importance: When a less restrictive setting is not sufficient to engender change, residential care is often medically necessary.

- 1) Include 2 WM, 3.2, 3.5, and 3.7 WM in crisis triage centers for adults and adolescents;
- 2) Include 3.1 in step down accredited residential treatment centers for SUD and cooccurring conditions to prepare beneficiaries for community-based services and living;
- 3) Include 3.2, 3.3, and 3.5 in adult accredited residential settings for individuals with SUD and co-occurring conditions; and
- 4) Include 3.7 and 3.7 WM in shorter term accredited residential settings with enhanced clinical support for beneficiaries with SUD

Summary of Actions Needed:

Action	Timetable	Responsible entity
Develop & submit State Plan Amendment	1/01/19 - 4/01/19	HSD
which delineates new services at every level of		
care for both MCO members and fee-for-		
service recipients. The new services are		
SBIRT and other screening tools (ASAM 0.5);		
peer support and family peer support services,		
ambulatory withdrawal management in crisis		
stabilization centers (ASAM 1.0); IOP for		
SUD in an OTP (ASAM 2.1); partial		
hospitalization for SUD from ages 14 and over		
(ASAM 2.5); accredited residential treatment		
centers for adults with SUD (ASAM 3), and		
SUD treatment in an inpatient IMD (ASAM		
3.7 & 4.0).		
Align Department of Health standards for	1/01/19 – 6/31/19	HSD
crisis triage centers with behavioral health		
certification and with BH rule;		
Complete promulgation of the behavioral	1/01/19 – 12/31/19	HSD
health rule that includes crisis triage centers;		
Provide technical support to residential	1/01/19 – ongoing	HSD
providers to become accredited;		
Schedule trainings on best practices for	1/01/19 – 12/31/19	UNM
withdrawal management through		
UNM/CBHTR;		

3.7 - Medically Monitored Inpatient Withdrawal Management: 24-hour nursing care with physician availability for significant problems with acute intoxication and/or withdrawal potential, biomedical conditions and complications, or emotional, behavioral, or cognitive conditions and complications. 16 hour/day counselor availability

4.0 - Medically Managed Intensive Inpatient: 24-hour nursing care and daily physician care for severe unstable problems with acute intoxication and/or withdrawal potential, biomedical conditions and complications, or emotional, behavioral, or cognitive conditions and complications. Counseling available to engage patient in detox treatment.

Current State:

New Mexico funds inpatient services through acute care hospitals. At present this service is underutilized for withdrawal management (de-toxification).

IMDs currently have a 15-day limit for ages 21 through 64 for MCO coverage only as an "in lieu of service" and restricts services to withdrawal management. There is no coverage for the over 65 age range.

NM State Plan supports IP services in acute care and limited IMD services:

Inpatient	Supplement A to attachment 3.1A	Page 1
EPSDT IP and residential for	Supplement A to attachment 3.1A	Page 5a
psychiatric/SUD		
IMD – over 65	Attachment 3.1A	Page 6
IMD – under 22	Attachment 3.1A	Page 7

Future State Implementation subject to 1115 demonstration and SPA approval:

Strategic importance: Emergency rescue education for overdose through naloxone must be made increasingly pervasive, and then follow-up de-toxification in a hospital if medically necessary must be available. There is much encouragement to hospitals still needed.

- 1) No regulatory changes are expected for acute care hospitals; continue educational opportunities.
- 2) Delete the 15-day time restriction in IMDs, and add coverage for over 65 age range, but continue SUD specificity.

Summary of Actions Needed:

Action	Date	Responsible entity
Schedule trainings for acute care hospitals on	10/01/19 -	UNM
best practices for withdrawal management	12/31/19	
Complete the promulgation of NM	1/01/19 –	MAD
Administrative code for behavioral health;	12/31/19	
Offer directive to MCOs and IMDs to re-	1/01/19 –	MAD
negotiate contracts related to reimbursement	6/31/19	
for IMDs;		
Develop and submit to CMS the State Plan	1/01/19 –	MAD
Amendment for SUD which includes coverage	4/01/19	
for adults with SUD from ages 18 and above,		
and adults over 65 for SUD and mental illness.		
Develop a report that shows the average length	7/01/19 –	HSD
of stay for adult ARTCs across the state. LOS	12/31/19	
will be specific for each of the 3 levels of care		
within an ARTC.		

Milestone 2: Widespread use of evidence-based, SUD-specific patient placement criteria

Strategic importance: One size does not fit all. The medical necessity for residential care is very specific for differing stages and intensity of illness, and for different age groups, and for individuals with different cognitive abilities and readiness for change and are perfectly articulated through the ASAM placement criteria. That is why New Mexico's placement criteria will be based on ASAM criteria, and why we will require all accredited residential centers and MCOs that will be providing prior approval to have the same training so that consistency across all entities can be the expectation. To assure the most effective placement for the individual, we will also not require authorization until five days into a stay so that appropriate assessment as to

level of care needed has been determined. Prior authorization will also be required between transitioning to a different level of residency and care.

Current state:

New Mexico relies on evidence-based practices and clinical practice guidelines for all aspects of provider development, treatment authorization and recovery. The State developed level of care guidelines for some services and will utilize ASAM level of care guidelines for SUD services. The NM Human Services Department has created a BH policy manual that informs providers of expectations for specific placement, staffing and treatment guidelines for SUD treatment services.

Future State Implementation:

Schedule trainings on ASAM	1/01/19 – 12/31/19	CYFD, HSD
The state is developing the standards for prior	1/01/19 - 6/31/19	
authorization for the MCO and the review		
tools for appropriate placement and utilization,		
together the instruments will ensure proper		
placement aligned with ASAM criteria.		
Edit current report #41 (attached as C:	7/01/19 – 9/30/19	HSD
Utilization Mgmt Review Tool) to specify		
each ASAM level of care		
Train and standardize prior authorization	1/01/19 - 6/31/19	BHSD
procedures for all MCO and FFS authorization		
staff in ASAM placement criteria to assure		
beneficiaries are placed in the correct LOC, i.e.		
extended partial hospitalization, accredited		
residential treatment centers, and inpatient		
admissions.		
Conduct an independent evaluation of	10/01/21 – 12/31/21	HSD
placement criteria and utilization management		
for all levels of ARTCs		

Milestone 3: Use of nationally recognized, evidence-based SUD program standards to set residential treatment provider qualifications

Current State: NM Medicaid does not cover adult residential treatment centers

Future State Implementation subject to 1115 waiver and State Plan Amendment CMS approval:

• Standards: Because all residential treatment centers must be accredited by Joint Commission (JC), or Commission on Accreditation of Rehabilitation Facilities (CARF), or Council on Accreditation (COA) our regulation states that "all MAD services are subject to utilization review for medical necessity, inspection of care, and program compliance. Follow up auditing is done by the accrediting agency per their standards". A composite of their standards includes:

- Leadership
- Governance
- Workforce Development and Management
- Financial Planning and Management
- Information Management
- Legal Requirements
- Rights of Persons Served
- National Patient Safety Goals
- Infection Prevention and Control
- Care, Treatment and Services including record keeping of same
- Screening and Access to Services
- Assessment
- Service Planning and Monitoring
- Emergency Management
- Risk Management
- Medication Management
- Medical Care and Clinical Support Team
- Detoxification Treatment
- Promoting Non-Violent Practices
- Transition/Discharge
- After Care and Follow-Up
- Performance Improvement

In addition, HSD will certify each ARTC before they are enrolled in Medicaid to assure compliance with ASAM standards of care for each level, staffing plans, and hours of service, and types of service. Below are the proposed sections of the HSD ARTC certification, to be completed in the first quarter.

Recommended requirements:

- Review of Policies and Procedures
 - o Listing of specific policies and procedures to be submitted are in development.
- Documentation of staff ASAM training
- Copies of clinical staff licensure, also DEA# (for physician)
- Table of Organization demonstrating staffing appropriate to ASAM Level(s) of Care and appropriate oversight
- Copy of service schedule
- Attestation showing that required clinical staff are available at the required times per ASAM Level(s) of Care (attest to understanding of requirements and standards, bullet pointing the requirements for the specific ASAM Level of Care). Attestations shall be signed by the CEO/ED or designee and notarized.
- Copy of Assessment Template (including ASAM assessment for each domain, summary, and placement recommendations)
- Copy of Treatment Plan Template (to include ASAM
- Copy of Current Accreditation Certificate (JC, CARF, COA)
- Electronic submission of application materials is acceptable.
- Site visit: Chart review ASAM Risk matches ASAM Level of Care Provided, services provided match schedule provided and meet agencies chosen ASAM Level(s) of Care

- o Review Tool in development.
- Review all ARTCs for inclusion of MAT either on-site or through referral relationships;

Notes:

- No provisional certification.
- Cost Analysis/Rate Setting application submitted, reviewed, approved, and sent to MCO's (rate for each of the Levels of Care). Cost Analysis based on state fiscal year.
- Interim rate might be available through Myers and Stauffer through January 2019.
- If nationally recognized accreditation body (JC, CARF, COA) and ASAM develop a
 Level Three specific certification that exceeds these proposed review standards, BHSD
 may reconsider state deemed status for certified programs
- 1) Train all current residential treatment centers that are not covered by Medicaid and not accredited in ASAM placement and treatment standards to prepare them for becoming accredited and, therefore, covered by Medicaid.
- 2) Train all potential crisis triage centers in ASAM standards of care
- 3) Assure JC or CARF or COA service and quality standards are incorporated into ARTC policy and procedures for NM tiered ARTCs: a) 3.1 in step down accredited residential treatment centers for SUD and co-occurring conditions; b) 3.2, 3.3, and 3.5 in adult accredited residential settings mid-level services, and c) 3.7 and 3.7 WM in shorter term accredited residential settings with enhanced clinical support for beneficiaries with SUD.

Summary of Actions Needed:

Action	Timetable	Responsible entity
Complete promulgation of the behavioral health rule that includes accredited residential treatment centers	1/01/19 – 12/31/19	HSD
Provide technical support to residential providers to become accredited;	1/01/19 – ongoing	HSD
Notify and educate providers and authorization centers on ASAM requirements;	1/01/19 - 6/31/19	HSD,
Schedule trainings on ASAM criteria	1/01/19 – 12/31/19	CYFD HSD
Research state and national staffing ratios and provider types; and include in BHSD's certification process for ARTCs	4/01/19 – 6/31/19	HSD
Compare to The Joint Commission, CARF and COA standards.	7/01/19 – 9/30/19	HSD
Set standards for NM ARTCs	10/01/19 – 12/31/19	HSD, CYFD, DOH
Work with accrediting agencies and ARTCs to access evaluation results of standards of care at each ASAM level, and institute corrective action if needed	4/01/20 - 6/30/20	HSD
Develop certification criteria for new ARTCs	1/01/19 – 6/31/19	BHSD

Develop on-site audit tool for ARTCs to assure	1/01/19 – 9/31/19	BHSD
placement, staffing, service standards, and		
placement criteria meet ASAM criteria. This		
will be conducted every two years		
Review all ARTCs for inclusion of MAT	annually	HSD
either on-site or through referral relationships;	-	

Milestone 4: Sufficient provider capacity at each level of care, including Medication Assisted Treatment

Strategic importance: Adequate workforce is the precursor to access of care throughout the state. Workforce is the primary issue within New Mexico as this is a frontier state where areas of the state are without behavioral health providers, and access is a problem. Also, the majority of the population are enrolled in Medicaid where reimbursement isn't adequate to afford competitive salaries.

Rates have been increased in several areas to assist providers in these efforts. Below is a summary of rate increases:

- Treatment foster care 20% increase
- ARTC for youth from \$270/day to \$350/day
- Supportive housing \$450/month
- Preventive education in an OTP \$40.05/30 min or \$32.50 for groups
- Interdisciplinary teaming from \$70,00 to \$280 dependent on # of participants
- SBIRT \$27.00 for screen; \$54.00 for brief intervention
- BH screening \$16.36
- BH brief intervention \$22.79
- Partial hospitalization \$875 for full day
- Group homes for youth \$112/day to \$150/day
- Peer support individual \$12.00/15 min group \$7.20

The New Mexico Behavioral Health Collaborative, which includes all State Departments, developed a strategic plan with one arm of it being devoted to workforce. The work of this group continues with the second CY summit having just occurred. It included students interested in health-related careers and accentuated the need to reach out to students through internship programs and relationships with existing providers.

The new Behavioral Health Gaps Analysis is attached as Appendix M, Attachment D Behavioral health system barriers begin on page 19 of the New Mexico Health Gaps Analysis. The conclusion and recommendations begin on page 30.

- A range of behavioral health evidence-based practices (EBPs) are available in agencies
 throughout New Mexico. These EBPs include Cognitive Behavioral Therapy (CBT) and
 Motivational Interviewing (MI). However, counties are also lacking important services,
 such as detox services and crisis mobile outreach services. With the high rates of overdose
 related to substance use in New Mexico, funding for these types of services should be
 prioritized.
 - Through the STR and SOR grants the state has been able to increase provider training on EBPs such as Motivational Interviewing, Seeking Safety Community

Reinforcement Approach, American Society of Addiction Medicine criteria, Nurtured Heart, Medication Assisted Treatment, multiple trainings regarding opioid use disorder through the ECHO model,

- Given the racial and ethnic diversity of our state, it was encouraging to learn that many behavioral health agencies in NM have adapted or created behavioral health services for Hispanic and Native American populations. However, with this being the case for less than 50% of the agencies, more work needs to be done with respect to developing culturally appropriate services. Noteworthy is the need to extend this work to other cultures, including LGBTQ and people with developmental disabilities.
 - The state is currently offering LGBTQ 101 to all community BH providers (8-10) trainings across the state and delivered the same amount last FY.
- Less than 30% of behavioral health agencies consistently develop psychiatric advance directives. Psychiatric advance directives promote autonomy and empowerment, enhance communications between providers and consumers, and help prevent crisis situations. Training should be provided to agencies to encourage the use of this recovery-oriented practice.
 - BHSD has been in on-going communications to develop an electronic platform for Advanced Directives with Trilogy. Trilogy designs the state's Network of Care on-line resource and information site for BHSD.
- More agencies in urban counties (33%), compared to those in rural counties (22%) utilize telehealth/telemedicine to ensure consumers have access to treatment services. While this is a growth area for agencies throughout NM, this is especially true for those in rural counties.
 - BHSD has disseminated the HHS guidance for prescribing MAT via telehealth to all opioid treatment programs which is attached. This guidance is included in the NM Medicaid Behavioral Health Policy Manual.
 - All STR and SOR funded trainings related to Medication Assisted Treatment include specific information and guidance to attendees about the use of telehealth when setting up buprenorphine initiatives. This new guidance provides a hands-on mentorship experience for providers in rural areas who are considering applying their own DEA waiver to prescribe buprenorphine and is consistent with New Mexico's goal of increasing capacity for Medication Assisted Treatment throughout the state. Current research from UNM led by Dr. Salvador confirms that clinicians are looking for opportunities to observe experienced clinicians when prescribing buprenorphine including induction. The presence of a clinician at the originating site with a patient who is receiving buprenorphine by telehealth is an important component of learning new skills.
 - New Mexico already legislation in place to facilitate the use of telehealth to expand access to clinical services and telehealth is a reimbursable service through NM Medicaid.
- Another area of growth is the integration of electronic health systems into an information exchange to increase the sharing of information between providers. This integration of information is only available in about 26% of agencies in urban counties and 20% of agencies in rural counties.
- With only 50% of agencies having a process for using data to impact services, training and possibly even incentives need to be provided to agencies to make this a standard practice.

- While we know access to medication assisted treatment (MAT) has increased throughout NM since these data were collected, especially through initiatives such as the SAMHSA-funded State Targeted Response (STR) grants, the number of MAT providers needs to increase throughout NM. At the time these data were collected approximately 30% of agencies had providers who could prescribe and manage medications used to treat substance use disorders. For agencies where this is not possible, agreements or relationships with agencies who can provide these necessary services need to be developed.
 - Through efforts established in NM's Hub and Spoke model and the use of ECHO.
 - In addition the State's Opioid Treatment Authority works to expand the opioid treatment programs (OTP). Currently there are three new providers working on completing the numerous licensing steps through SAMHSA, accreditation, the Drug Enforcement agency and the Board of Pharmacy. The state will offer CARF 101 training and ASAM training open to all potential OTPs. In addition there are monies in the SOR to give OTP financial assistance for accreditation.
- Lack of reimbursement for trainees/interns was the most commonly cited barrier to independent licensure for both rural and urban clinical directors. In order to alleviate this barrier, funds should be made available to compensate a higher number of supervised trainees in NM. Funds should also be made available to compensate the clinical supervision of master's level social work and counseling professionals to facilitate independent licensure either through stipends/salaries or changes to existing Medicaid reimbursement laws. In response to this feedback from providers,
 - NM Medicaid issued a new proposed rule change that allows community behavioral health agencies to bill Medicaid for services provided by trainees as long as supervisory requirements are met. This new rule change takes effect January 1, 2019.

Summary of Actions Needed:

Action	Date	Responsible entity
Expand allowable agencies to include	1/01/19 – 3/31/19	HSD
political subdivisions and other behavioral		
health agencies		
Expand practitioners who can deliver SUD	1/01/19 – 3/31/19	HSD, CYFD
services, e.g. trainees under supervision,		
certified peer support workers, certified		
family support workers, and other qualified		
paraprofessionals		
Develop trainings focused on SUD for	10/01/19 –	HSD, UNM and CYFD
certified peer support workers, licensed	12/31/19	
clinicians, and prescribers		
Schedule further trainings such as MAT,	On-going	HSD, UNM
DATA waiver 2000, to expand access to		
buprenorphine.		
Expand statewide behavioral health	On-going	HSD, UNM, CYFD
workforce coalition		
Collaborate with professional licensing	1/01/2021 -	HSD, CYFD
boards to review scopes of practice for all	3/31/2021	
licensed professionals		

Edit the HSD network adequacy report to	4/01/19 - 6/31/19	HSD
include BH services for all ASAM levels		
and incorporate composite into annual CMS		
reporting - identifying the types of services		
that are challenging to access and also		
identifying where in the state there are		
access challenges for those types of		
services.		

Milestone 5: Implementation of comprehensive treatment and prevention strategies to address opioid abuse and OUD

Current State:

Recovery Supports:

New Mexico's Office of Peer Recovery and Engagement (OPRE) is developing and delivering trainings with a special focus on OUD for certified peer support specialists who can work in regional hubs to provide recovery services. One of our peer-run recovery agencies will have dedicated staff trained to support local agencies and providers in implementing MAT for OUD.

In addition, Medicaid covers the following recovery services:

- Comprehensive Community Support Services;
- Behavioral Management Skills Development;
- Adaptive Skills Building;
- Psychosocial Rehabilitation;
- Family Support Services;
- Recovery Services; and
- BH Respite Services.

PAX Good Behavior Game

PAX Good Behavior Game® is a powerful evidence-based practice, consisting of proven instructional and behavioral health strategies used daily by teachers and students in the classroom. This universal preventive approach provides lifetime of benefits for every child by improving self-regulation and co-regulation with peers.

<u>Prescription Monitoring Program (PMP):</u>

16.19.29 NMAC, the rule regulating the PMP recently underwent a major rewrite addressing issues such as registration requirements to the PMP, restrictions on the disclosure of PMP information and mandatory reporting to one (1) business day.

State legislation and each healthcare professional licensing board enacted legislation/rules that mandate PMP utilization. The NM Board of Pharmacy has partnered with the NM Department of Health to analyze practitioner utilization compared to the controlled substances that were dispensed using their credentials. This analysis is then disseminated by the NM Board of Pharmacy to each of those healthcare licensing boards who have oversight of their licensees, and the licensing board can use this information to develop communication or initiate an investigation.

To help practitioners and pharmacists query PMP patient reports, medical staff (licensed and unlicensed) have the ability to query PMP patient reports for their supervising practitioners, and licensed pharmacy technicians and pharmacy interns also have the ability to query PMP patient reports on behalf of their pharmacists. Although a practitioner or pharmacist can only have four (4) delegates, a delegate can act in this role for an unlimited number of practitioners and pharmacists. As previously mentioned, the delegate usage and association to the practitioner's profile allows for the data analysis to link the delegate's query to the practitioner's PMP utilization.

The NM Board of Pharmacy is now requiring dispensers (i.e. pharmacies and dispensing physicians) to report both prescription records or zero reports (i.e. no prescription-controlled substances dispensed during the reporting period) within one business day. While the PMP Director sends courtesy reminders and will work with data submitters experiencing temporary issues with reporting, 16.19.29 NMAC states very clearly that this is a requirement of dispensers dispensing controlled substances. If necessary, the NM Board of Pharmacy will open a case on those pharmacies who do not meet compliance needs. Ensuring that dispensers report daily ensures that the PMP is a valuable clinical tool to all authorized users with the most up-to-date prescription record data.

The NM Board of Pharmacy and the NM Department of Health developed a feature called a Prescriber Feedback Report (PFR), which provides a summary to the individual practitioner regarding the controlled substance dispensed using their credentials as reflected in the PMP. This report is informational which includes a comparison of prescribing measures to the average prescriber in the practitioner's specialty and graphical representation. It also includes information on several factors shown to increase the risk of overdose death involving prescription-controlled substances.

This link shows the NM statistics published at the 2018 Pharmacy Convention: https://www.nmpharmacy.org/resources/2018%2006%2023%20-%20NMPhA%20Law%20Update.pdf

Future State Implementation:

Strategic importance: Treatment of existing SUD has been part of New Mexico's array of services, however, prevention has not had enough focus. SUD is often a means of self-medication for those with serious mental illness (SMI) or severe emotional disturbances (SED) for adolescents. If this risk factor becomes part of the consciousness of all providers, the individual, and the natural support systems for individuals with a SMI or SED, and psychoeducation and other preventive measures become common practice we can, hopefully, diminish the on-set of SUD.

There are no planned enhancements to the PMP at this time.

Opioid Prescribing Guidelines

The state has developed best practice protocols for opioid prescribing that are in keeping with the CDC guidelines. DOH and STR have contracted with Dr. Robert Rhyne to deliver trainings and follow up on these guidelines.

NM Medicaid ensures that best practices are followed by limiting the following opioid prescriptions through a soft edit process within the MCOs and FFS:

- Total daily doses above 90 MME of opioids
- Maximum of 7 days for all new opioid prescriptions for all patients who are new to opioids
- Refill threshold of 90% before opioid prescriptions can be filled
- 1) Centennial Care MCOs will monitor the use of controlled substances retrospectively to detect potential abuse or overuse and to assure the appropriate use of the drugs items with diversion potential. In addition, the Centennial Care MCOs will work together on the drug utilization review committee (DUR) to develop a standard monitoring program for controlled substance utilization. The program, at a minimum, must include how monitoring will be conducted; the frequency of monitoring; indicators and thresholds for suspicious utilization and suspicious prescribing patterns; actions that will be taken when suspicious utilization and prescribing patterns are identified; and plans for the DUR oversight group to report regularly to HSD and the Behavioral Health Collaborative, as requested. The MCOs shall notify the appropriate providers in their networks regarding this initiative and shall inform providers that utilization and prescribing patterns will be monitored.
- 2) Continue and expand PAX Good Behavior Games in early childhood education through the New Mexico public school system for early development of self-regulation and co-regulation with peers.
- 3) Add SUD to the admission criteria for individuals with SMI or SED in the NM CareLink health home program and enhance the risk factor education for SUD with all SMI/SED participants. The Health Home Steering committee will oversee the CLNM community providers in creating and implementing a health education program that informs participants with SMI/SED about the increased risk factors for SUD
- 4) Overdose Prevention Education Coordinator (OPEC) whose task is to implement and coordinate trainings, technical assistance, and distribution of naloxone. The OPEC implements a Train the Trainer model, prioritized based on local need, local capacity, and overdose data, focused on increasing training access throughout 29 of the 33 New Mexico This model focuses on providing overdose education and naloxone distribution (OEND) training to local individuals to serve as a county-based trainer for all OEND training needs. In addition, the SOR OPEC utilizes stipends as a mechanism to support the establishment of local trainers within the community. This will increase the ability of local providers to allot the necessary time needed to become trainers within their counties. The SOR OPEC also provides training and naloxone to special populations who are often underserved and at high risk of overdosing. These populations include adults age 55 and older, lesbian, gay, bisexual, and transgender community members, and youth under age 18. To assist with statewide capacity building, special population trainings, and fidelity checks with new trainers, the OPEC subcontracts with two statewide Overdose Prevention Educators and one Tribal Liaison. These individuals work regionally to orchestrate trainings, fidelity checks, and other local community needs identified by the SOR OPEC.

A continued commitment must be established in order to effectively serve special and high need populations and the agencies that serve these populations. For example, law enforcement often serves as the first professional on the scene of an overdose. Due to

turnover with law enforcement officers, there must be a continued emphasis on training and educating law enforcement agencies to be best equipped to recognize and respond in cases of an overdose. For entities like corrections and treatment programs or homeless shelters, these individuals also experience turnover at the staff level as well as turnover with clientele. This requires a focus on a continuous relationship around training and distribution to these populations and encourages OSAP to coordinate activities across grants.

- To date, the STR OPEC has distributed 6,009 kits with 1,975 people being trained.
- To date, the Community-based Organizations funded through STR have distributed 953 kits with 814 people being trained.
- The Santa Fe Mountain Center (SFMC), who will expand opioid overdose prevention education/outreach and naloxone distribution specifically targeting youth, outpatient programs, LGBT, and community agencies, is anticipated to conduct 15 trainings reaching approximately 225 people.
- 32 reversals have been reported to date.
- An upcoming February 2019 purchase of Narcan will provide approximately 5,300 additional kits for distribution.
- The SOR OPEC is anticipated to conduct 120 trainings over the next 12 month period.
- The Law Enforcement Training Institute (LETI), who trains law enforcement agencies throughout the state, is anticipated to conduct 150 trainings to approximately 3000-5000 law enforcement officers over the next 12 month period.
- OSAP will purchase approximately 6,000 additional kits for distribution in 2020.
- 5) New Mexico has invested a great deal to implement and sustain a health IT infrastructure that supports Medicaid recipients. Like many states, substance use disorders (SUD) plague the health care system in New Mexico. The state will pull together stakeholders across the health care system to refine existing health IT plans or to develop a new plan that will detail the necessary health IT capabilities that will be implemented to support Medicaid recipient health outcomes to address the SUD goals of the demonstration. Stakeholder engagement and plan development will occur in first year of the demonstration. Applicable standards and best practices will be incorporated into the plan. During the first year of the demonstration, New Mexico will look for opportunities to leverage the Medicaid Management Information System (MMIS) replacement project to achieve the goals that will be developed in the plan.

In years 2 and 3 of the demonstration, New Mexico will enhance its existing master client index (MCI) to support the state's MMIS replacement. The enhanced MCI is part of a broader master data management strategy and will function as a shared service to a variety of stakeholders within the health care system in New Mexico.

Years two through five of the demonstration will see execution and monitoring of the plan. New Mexico will utilize existing governance structures and processes in place to monitor the execution and success of the plan.

Summary of Actions Needed:

Action	Timetable	Responsible Entity
Expand reimbursable services under home visiting initiatives to improve	4/01/19 - ongoing	HSD, DOH, CYFD, UNM

early identification and engagement in treatment for parents with SUD		
Continue and expand PAX Good Behavior Game	ongoing	HSD
Add SUD to CLNM admission criteria and expand risk factor education for members with SMI, SED	1/01/21 — 4/01/21	HSD
Drug utilization review committee to continually adjust monitoring guidelines (see IT Plan – Appendix M, Attachment F)	Ongoing	HSD & MCOs
Leverage the Medicaid Management Information System (MMIS) replacement project to achieve the SUD goals that will be developed in the plan.	1/01/19 – 12/31/19	HSD
Enhance the existing master client index (MCI) to support the state's MMIS replacement.	1/01/20 - 12/31/22	HSD
Execution and monitoring of the MMIS replacement plan	1/01/20 – 12/31/24	HSD

Milestone 6: Improved care coordination and transitions between levels of care

Current state:

Care coordination is currently provided by the four MCOs and is inclusive of transitions between levels of care, including a new transition between correctional facilities and the community. Care Coordination can include face to face contact during transitions, warm hand-offs to appropriate community providers such as the CLNM health homes, and/or information and referral to community resources.

In addition, they have delegated care coordination to the existing 9 health homes for our highest need chronically ill recipients with behavioral health conditions categorized as serious mental illness (SMI) or severe emotional disturbances (SED for children. These recipients most often have multiple co-morbidities. They must agree to becoming a CLNM health home member (opt-in). The 9 health homes, in 11 counties, are providing services to individuals with SMI/SED and all co-occurring conditions. There will be 13 counties targeted across the state for expansion. Approximately 1/3 of the counties are currently open for health homes, and the rest will be implemented in 2 future phases. In Appendix M, Attachment E on page 3 the potential population is calculated. However, it should be understood that these numbers are not unique to the diagnosis, meaning that a person that has an SMI diagnosis and an SUD could potentially be counted in both.

Six services include:

1) Comprehensive care management

- 2) Care coordination
- 3) Health promotion
- 4) Comprehensive transitional care and follow-up
- 5) Individual and family support
- 6) Referral to community and social support services

NM State Plan supports CLNM Health Homes and transitions between levels of care:

CareLink NM Health Home	NM-15-0014 Attachment 3.1 - H	
CareLink NM Health Home	NM-18-0002 6A.1	
Discharge Planning & QA	Attachment 3.1-C	Page 1F
Review		

Future state implementation:

Strategic importance: For this high need population, comprehensive care coordination has proven to be more effective in the community in which the recipient lives, and in the behavioral health agency where he or she can receive multiple behavioral health or integrated services. Support of an individual between levels of care, which is one of the six core services, particularly from IP or residential or correctional facilities to the community, is most frequently the time for relapse and eventual recidivism. This is a crucial time for support to ensure the individual is well situated with the care and social determinants needed for a successful life.

- 1) Move some care coordination services to the beneficiaries' community through:
 - a. The expansion of health homes into more counties;
 - b. Expansion of delegated or partially delegated care coordination to other providers such as: PCMHs, FQHCs, etc. These will usually operate under value-based purchasing agreements with targeted populations.
- 2) Develop transition protocols for most at-risk populations;
- 3) Under State Plan Amendment authority, CLNM expansion for health homes will incorporate the addition of SUD to the eligible population. It has been the intention to add moderate to severe substance use disorder to the qualifying conditions for Health Homes, and this intention was included in the first SPA. SUD can be added to the existing HHs and will be included in the new SPA for the 2020 roll out. Table one of Appendix M, Attachment E identifies the number of Medicaid beneficiaries with this diagnosis. In addition to having the highest numbers of beneficiaries with SMI, SED, and SUD claims, the recommended counties also have several providers that could serve as Health Homes or participate as part of the provider network. Please see Appendix M, Attachment E for an executive summary of plans.

Summary of actions needed:

Action	Date	Responsible entity
MCOs delegate care coordination to	1/01/19 - ongoing	HSD, MCOs
community agencies		
CLNM Steering committee to establish	1/01/19 - 6/31/19	HSD, CYFD, MCOs
new requirements for SUD addition to		
CLNM HHs		
		1

Submit health home SPA to CMS	7/01/19 - 7/01/20	HSD
Solicit potential providers in 13 targeted counties (see Appendix M, Attachment E for the targeted expansion counties)	TBD	HSD
Evaluate potential health home applications	TBD	HSD, CYFD, MCOs,
Educate applicants on health home requirements and provision of additional services expected.	TBD	HSD, CYFD, MCOs
Develop reimbursement per facility	TBD	HSD
Activate HH in 13 counties	1/01/2021	HSD, CYFD
Repeat above steps and activate all remaining counties for Health Homes	1/01/2022	HSD, CYFD

Attachment A: Opioid Treatment Program Initiation Process

Attachment B: Best practices for substance use detoxification by UNM/CBHTR

Attachment C: Utilization Management Review Tool

Attachment D: New Mexico Gaps Analysis

Attachment E: CareLink New Mexico Health Home Expansion Plan

Attachment F: Information Technology Plan

Opioid Treatment Program (OTP)

Application Process

- 1. Send interested provider the following:
 - OTP application (attached);
 - 7.32.8 NMAC (attached); and
 - Crosswalk for NMACs (attached).
- 2. Have interested provider review NMACs so they familiarize themselves with what is required to operate an OTP.
- 3. Have them submit application and their Policy and Procedure (P&P) manual for review.
- 4. Have then fill out the crosswalk for NMACs and <u>reference</u> by page number and section as to where each policy can be located by so that the review team knows where to find it.
- 5. Once the SOTA has received this information, they can review the application using the Review Tool for OTP Applications (attached).
- 6. Pertinent information should be recorded in the "discovered" section of the review tool.
- 7. Questions, requests for clarification, or missing documentation should be recorded in the "incomplete" section of the review tool.
- 8. Once the application has been reviewed by the SOTA, the SOTA should ask Staff Manager whom from the Clinical Review Team (CIR) will also review the document.
- 9. Once Staff Manager has identified the proper personnel, the SOTA should send the application along with their review tool to the appropriate person so they can add their comments/questions.
- 10. Once the application has been reviewed by the CIR staff and they have submitted their response to the SOTA, the SOTA shall save the review tool as a separate document and rename it. The SOTA shall transfer the questions/clarification to the middle column and rename it "Incomplete" and rename the last column "Program Response" so the program can answer questions or indicate where BHSD can locate.
- 11. The SOTA shall send the new document back to the program that submitted the application and ask for clarification.
- 12. Once the program has clarified items in need, the application can be approved pending the approval of their P&P manual.
- 13. While waiting for the CIR staff to review the application, the SOTA can begin reviewing the program's P&P manual using the Review Tool for Policy & Procedure Manuals (attached).
- 14. SOTA shall transfer information from the Crosswalk for NMACs to this document and list the location where the policy can be found in the middle column named "location".
- 15. SOTA shall review P&P manual and questions or requests for clarification should be documented in the "incomplete column.
- 16. Once the P&P manual has been reviewed by the SOTA, the SOTA should ask Staff Manager whom from the Clinical Review Team (CIR) will also review the manual.
- 17. Once Staff Manager has identified the proper personnel, the SOTA should send the P&P manual along with their review tool to the appropriate person so they can add their comments/questions.
- 18. Once the P&P manual has been reviewed by the CIR staff and they have submitted their response to the SOTA, the SOTA shall save the review tool as a separate document and rename it. The SOTA shall transfer the questions/clarification to the middle column and re-

Appendix M/Attachment A: Opioid Treatment Program Initiation

- name it "Incomplete" and rename the last column "Program Response" so the program can answer questions or indicate where BHSD can locate.
- 19. The SOTA shall send the new document back to the program that submitted the P&P manual and ask for clarification.
- 20. Once the program has clarified items in need, the application can be approved.
- 21. The SOTA shall send an approval letter to the interested provider so they can move forward with the process.

OTP Process outside of SOTA

- 1. The provider shall obtain pertinent permits for site (city, county, etc.)
- 2. The provider shall contact the following entities and inform them that they are interested in opening and OTP:
- SAMHSA/Center for Substance Abuse and Treatment (CSAT);
- Accreditation Body (CARF, TJC, COA)
- New Mexico Board of Pharmacy
- Drug Enforcement Association
 Each organization will direct the provider on their own application process.
- 3. Once the provider has completed all applications and the site has been approved by the DEA and the New Mexico Board of Pharmacy, the provider will send all completed paperwork to CSAT for final approval.
- 4. CSAT will submit a request for approval to the SOTA.
- 5. The SOTA should visit the site to ensure it is ready to operate. Once this is completed, the SOTA shall fill out the form they received from CSAT, sign, date and submit to CSAT.
- 6. Once the clinic has been open for six months, the SOTA shall conduct a site review to ensure the OTP is compliant with the NMACs.

Welcome

Demystifying Ambulatory and Hospital Detoxification and Withdrawal

Monday, June 19, 2017

9:00 am - 1:30 pm

Lunch served at noon

4 CME credit hours provided by Health Insight

Introduction

Presenters:

Jeanne Bereiter, M.D.C.M.

Adan Carriaga, LADAC

Donald Hume, Peer Support Specialist

Larissa Maley, Ph.D.

Marcello Maviglia, MD, MPH

Coordinators:

Hannah Jones, P-LMSW

Pari Noskin, P-LMSW

Continuing Medical Education (CME) Faculty/Speaker Disclosure

In compliance with the ACCME/NMMS Standards for Commercial Support of CME,

Jeanne Bereiter, M.D.C.M.
Adan Carriaga, LADAC
Donald Hume, Peer Support Specialist
Larissa Maley, Ph.D.
Marcello Maviglia, MD, MPH

has asked to advise the audience that he/she has or has no relevant financial relationships to disclose.

This activity has been planned and implemented in accordance with the Essential Areas and polices of the New Mexico Medical Society (NMMS) through the joint sponsorship of HealthInsight New Mexico and [name of organization(s)]. HealthInsight New Mexico is accredited by the NMMS to provide Continuing Medical Education for physicians.

HealthInsight New Mexico designates this [learning format] for a maximum of **[number of credit]** *AMA PRA Category 1 Credit(s)* tm. Physicians should claim only the credit commensurate with the extent of their participation in the activity.

Continuing Medical Education (CME) Planning Committee Disclosure:

In compliance with the ACCME/NMMS Standards for Commercial Support of CME,

Hannah Jones, P-LCSW Pari Noskin, P-LCSW

has asked to advise the audience that he/she has or has no relevant financial relationships to disclose.

This activity has been planned and implemented in accordance with the Essential Areas and polices of the New Mexico Medical Society (NMMS) through the joint sponsorship of HealthInsight New Mexico and [name of organization(s)]. HealthInsight New Mexico is accredited by the NMMS to provide Continuing Medical Education for physicians.

HealthInsight New Mexico designates this [learning format] for a maximum of **[number of credit]** *AMA PRA Category 1 Credit(s)* tm. Physicians should claim only the credit commensurate with the extent of their participation in the activity.



SCREENING AND REFERRAL FOR TREATMENT

Larissa Maley, PhD

Chief of Clinical Programming, Addictions and Substance Abuse Programming,

University of New Mexico Hospital

Imaley@salud.unm.edu

Acknowledgements

This lecture was adapted from presentations previously created by T. Pendleton, DO; K. Lenberg, PhD; D. Turpin, MA; C. Chavkin & the University of Washington

Agenda:

- Purpose and use of SUD screenings
- Referral to treatment SBIRT
- Review of DSM-5 diagnostic criteria
- Review of screening tools:
 - CAGE Questionnaire
 - CRAFFT (adolescent)
 - AUDIT/AUDIT-C
 - NM-ASSIST
 - UDM

The Purpose of Screenings:

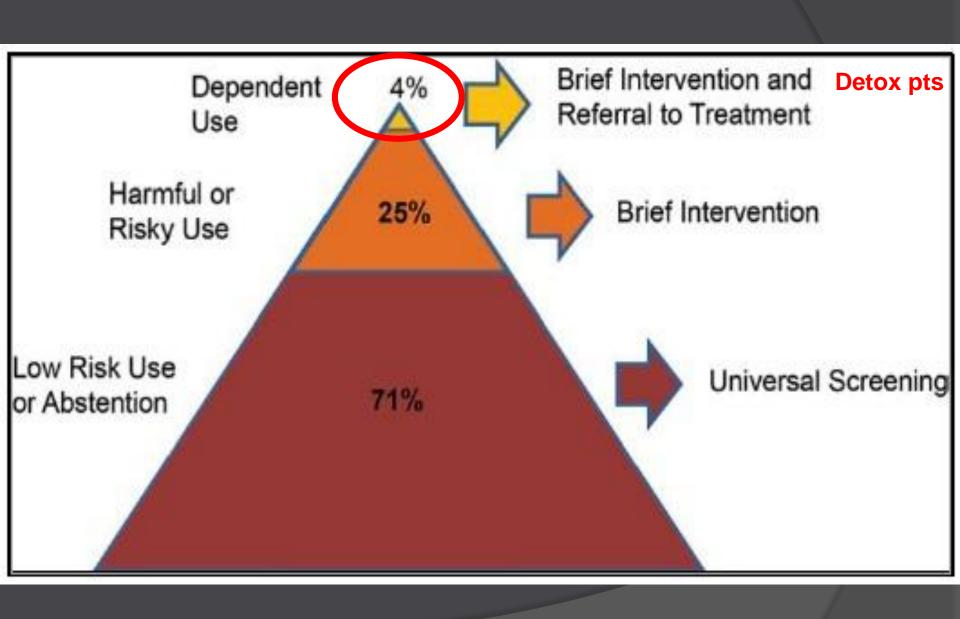
- Detect <u>ANY</u> unhealthy/problematic substance use
 - Unhealthy substance use = any use that increases risk of/or leads to health consequences
- Provide brief intervention
- Provide appropriate referral to treatment

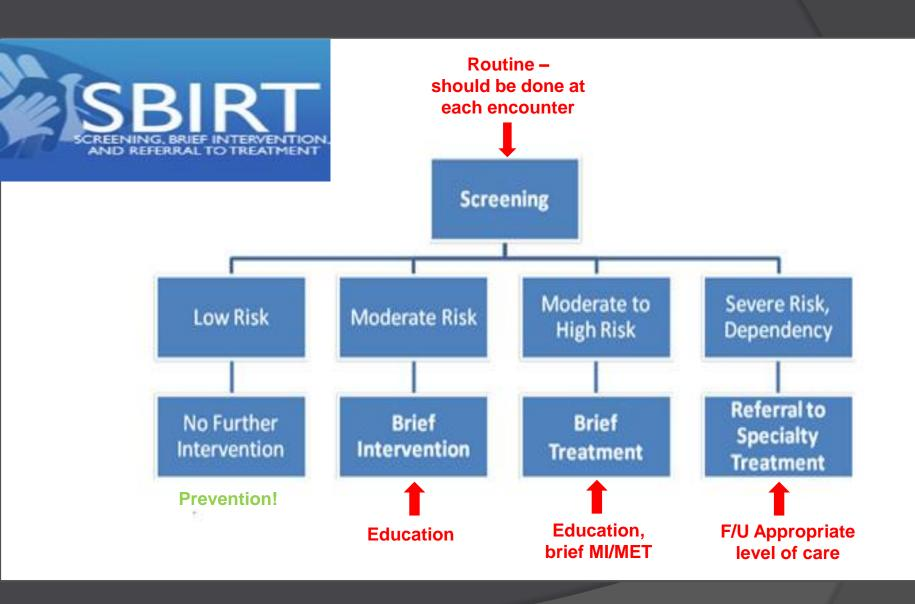


SBIRT

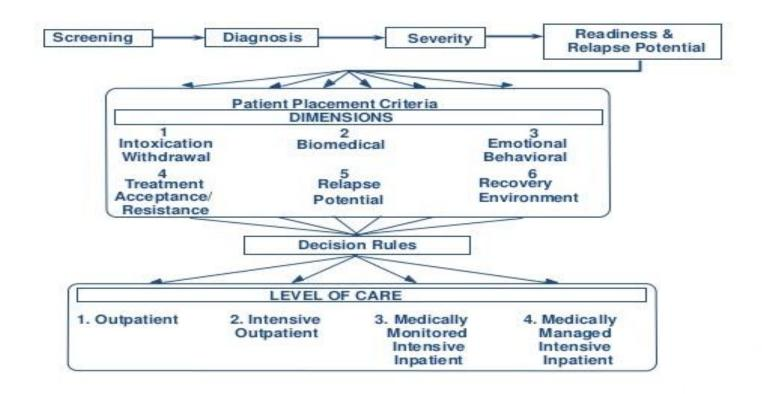


- Screening a healthcare professional assesses a patient for risky substance use behaviors using standardized screening tools. Screening can occur in any healthcare setting
- Brief Intervention a healthcare professional engages a patient showing risky substance use behaviors in a short conversation, providing feedback and advice
- Referral to Treatment a healthcare professional provides a referral to brief therapy or additional treatment to patients who screen in need of additional services
- SBIRT app:
- https://itunes.apple.com/us/app/sbirt/id877624835?mt=8
- SBIRT tool kits:
- http://www.integration.samhsa.gov/clinical-practice/reducing_patient_at_risk_drinking.pdf
- http://www.integration.samhsa.gov/clinical-practice/SBIRT.pdf



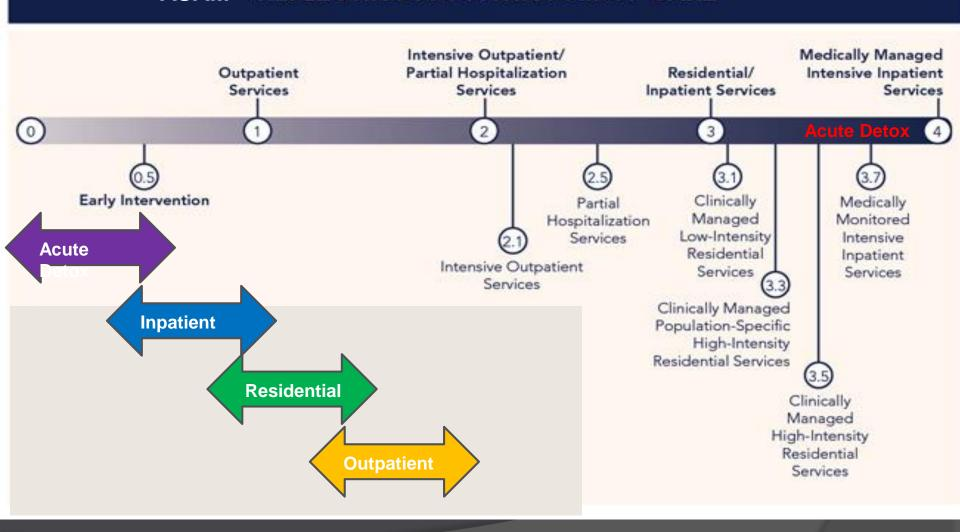


ASAM Patient Placement Criteria




American Society of Addiction Medicine

ASAM - REFLECTING A CONTINUUM OF CARE



DSM-5 Criteria for SUD:

- Criterion A: A problematic pattern of (substance) use leading to clinically significant impairment or distress, as manifested by at least 2 of the following, occurring within a 12-month period:
 - (Substance) is often taken in larger amounts or over a longer period than was intended
 - Persistent desire or unsuccessful efforts to cut down/control use
 - 3. Great deal of time spent in activities necessary to obtain (substance), use it, or recover from its effects
 - 4. Craving or strong desire/urge to use
 - 5. Recurrent (substance) use resulting in failure to fulfill major role obligations at work, school, or home
 - 6. Continued (<u>substance</u>) use despite persistent/recurrent social or interpersonal problems caused/exacerbated by substance's effects
 - 7. Important social, occupational, or recreational activities are given up/reduced due to use
 - 8. Recurrent (substance) use in situations in which it is physically hazardous
 - Use is continued despite knowledge of having a persistent or recurrent physical or psychological problem likely due to/exacerbated by (<u>substance</u>)
 - 10. Tolerance (need increased amounts or diminished effects w/same amount)
 - Withdrawal (characteristic w/d syndrome or (substance) taken to relieve w/d)



DSM-5 Criteria for SUD:

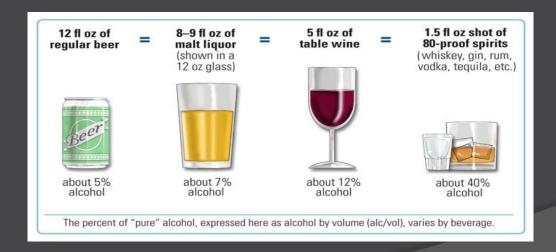
- 1) Severity based on number of symptoms
 - Mild: 2-3 symptoms
 - Moderate: 4-5 symptoms
 - Severe: 6+ symptoms
- 2) Remission: early= 3-12 months; sustained= > 12 months
- 3) Controlled environment
- 4) On maintenance therapy- opioids

Commonly Used Screening Tools:

- CAGE Questionnaire (Etoh specific)
- AUDIT/AUDIT-C (Etoh specific)
- CRAFFT (General / <21yrs)
- NM-ASSIST (General / >21yrs)

CAGE:

- Consists of 4 screening questions
- Score of 2+ suggestive of SUD dx
- Limitations:
 - Can identify possible substance use disorder but not the spectrum of unhealthy use
 - Not helpful for ASAM level referral
 - **Men**> 4 per day or > 14 per week
 - Women> 3 per day or > 7 per week



CAGE Questionnaire for Detecting Alcoholism

Question	Yes	No
C: Have you ever felt you should C ut down on your drinking?	1	0
A: Have people A nnoyed you by criticizing your drinking?	1	0
G: Have you ever felt G uilty about your drinking?	1	0
E: Have you ever had a drink first thing in the morning (E ye opener)?	1	0

A total score of 0 or 1 suggests low risk of problem drinking

A total score of 2 or 3 indicates high suspicion for alcoholism

A total score of 4 is virtually diagnostic for alcoholism

AUDIT & AUDIT-C:



- Alcohol Use Disorder Identification Test
- Developed by the WHO to collect more information than the CAGE
- AUDIT-C (3 questions): > 3 for women / > 4 for men = + screen
- AUDIT (10 Questions): > 8 = + screen
- Will indicate whether an individual is drinking at increasing or higher risk levels
 - Pros: connected to ASAM level of care criteria for referral to treatment

AUDIT ALCOHOL SCREENING TOOL

1 unit is typically:

UNIT GUIDE

Half-pint of regular beer, lager or cider; 1 small glass of low ABV wine (9%); 1 single measure of spirits (25ml)



The following drinks have more than one unit:

A pint of regular beer, lager or cider, a pint of strong /premium beer, lager or cider, 440ml regular can cider/lager, 440ml "super" lager, 175ml glass of wine (12%)

3	1.5	2



0	Scoring system							
Questions	O	1	2	3	4	score		
How often do you have a drink containing alcohol?	Never	Monthly or less	2 - 4 times per month	2 - 3 times per week	4+ times per week			
How many units of alcohol do you drink on a typical day when you are drinking?	1 -2	3 - 4	5 - 6	7 - 9	10+			
How often have you had 6 or more units if female, or 8 or more if male, on a single occasion in the last year?	Never	Less than monthly	Monthly	Weekly	Daily or almost daily			
How often during the last year have you found that you were not able to stop drinking once you had started?	Never	Less than monthly	Monthly	Weekly	Daily or almost daily			
How often during the last year have you failed to do what was normally expected from you because of your drinking?	Never	Less than monthly	Monthly	Weekly	Daily or almost daily			
How often during the last year have you needed an alcoholic drink in the morning to get yourself going after a heavy drinking session?	Never	Less than monthly	Monthly	Weekly	Daily or almost daily			
How often during the last year have you had a feeling of guilt or remorse after drinking?	Never	Less than monthly	Monthly	Weekly	Daily or almost daily			
How often during the last year have you been unable to remember what happened the night before because you had been drinking?	Never	Less than monthly	Monthly	Weekly	Daily or almost daily			
Have you or somebody else been injured as a result of your drinking?	No		Yes, but not in the last year		Yes, during the last year			
Has a relative or friend, doctor or other health worker been concerned about your drinking or suggested that you cut down?	No		Yes, but not in the last year		Yes, during the last year			

Scoring: 0 - 7 Lower risk, 8 - 15 Increasing risk, 16 - 19 Higher risk, 20+ Possible dependence



CRAFFT Screening Test

- Car, Relax, Alone, Forget, Friends, Trouble
- Self report and clinician administered versions for under 21yrs
- 9 Questions in yes/no format
- >2 indicated HIGH RISK for substance use issues



Begin: '1'm going to ask you a few questions that I ask all my patients. honest. I will keep your answers confidential."	Please t	æ
A		
During the PAST 12 MONTHS, did you:	No	Yes
 Drink any <u>alcohol</u> (more than a few sips)? (Do not count sips of alcohol taken during family or religious events.) 		
2. Smoke any marijuana or hashish?		
 Use <u>anything else</u> to <u>get high</u>? ("anything else" includes illegal drugs, over-the-counter and prescription drugs, and things that you sniff or "huff") 		
For clinic use only: Did the patient answer "yes" to any questions in Pa	rt A?	
No I		
Ask CAR question only, then stop Ask all 6 CRAFFT qu	estions	
₽	No	Yes
1. Have you ever ridden in a <u>CAR</u> driven by someone (including yourself) who was "high" or had been using alcohol or drugs?		
Do you ever use alcohol or drugs to <u>RELAX</u>, feel better about yourself, or fit in?		
3. Do you ever use alcohol or drugs while you are by yourself, or ALONE?		
4. Do you ever FORGET things you did while using alcohol or drugs?		
5. Do your <u>FAMILY</u> or <u>FRIENDS</u> ever tell you that you should cut down on your drinking or drug use?		
6. Have you ever gotten into TROUBLE while you were using alcohol or drugs?		
CONFIDENTIALITY NOTICE: The information recorded on this page may be protected by special federal confidentiality rules (42 CFR P prohibit disclosure of this information unless authorized by specific enter consent. A general authorization is NOT sufficient for this number.		

© Children's Hospital Boston, 2009.
Reproduced with permission from the Center for Adolescent Substance Abuse Research, CeASAR, Children's Hospital Boston.

NM-ASSIST:

- NIDA-Modified Alcohol, Smoking, and Substance Involvement Screening Test
- Web-based interactive tool
- Screens for 10 different substance classes
 - >27 = High risk / 4-26 = Moderate risk / 0-3 = Low risk
- Can be completed by clinician or patient using an online or a printed version
- Pros:
 - Provides links to resources for brief intervention and treatment referral (SBIRT Model)
- https://www.drugabuse.gov/nmassist/



NIDA QUICK SCREEN

Clinician's Screening Tool for Drug Use in General Medical Settings*

Note: This website collects no personally identifiable information and does not store your responses to any of the following auestions.

Instructions: Ask your patient each question, then mark answers affirmative when appropriate (the default setting is a negative response). At the end of the survey, the screening tool will tally the responses to generate a substance involvement score, determine risk and recommended level of intervention, and provide additional resources.

Quick Screen

Quick Results (1) (2) (3) (4) (5) (6) (7) (8) (Results Start

In the <i>past year</i> , how many times have you used the following?										
Drug Type	Never	Once or Twice	Monthly	Weekly	Daily or Almost Daily					
Alcohol For Men , 5 or more drinks in a day	•	0	0	0	0					
Tobacco products	•	0	©	0	0					
Prescription Drugs for Nonmedical Reasons	•	0	0	0	0					
Illegal drugs	•	0	0	0	0					
Civa Foodback					Moud					



UDM:



	Mechanism	Pros	Cons
Presumptive (Screening)	ELISA	Cheaper Faster	False positives False negatives General results
Definitive (Confirmatory)	GC/MS or LC/MS	Accurate Specific	Expensive Longer processing time

The American Psychiatric Publishing Textbook of Substance Abuse Treatment 5th Edition

UDM- Detection Windows by Sample Type

Drug	Detection time in blood (H)	Detection time in saliva (H)	Detection time in urine (H)
Amphetamine/metha mphetamine	46/48	40/24	72/72
MDMA	24	24	48
THC	5	34	87 h episodic use 4 weeks chronic use
Cocaine/benzoylecog nine	12/48	12/24	72
Heroin/morphine	20	8/24	11-54

Verstraete A, Therapeutic drug monitoring, 2004;26(2):200-205

Take Homes:

- Screenings are easy to administer and <u>VERY</u> important for prevention and referral to treatment
- Screenings should be done with <u>ALL</u> patients
- Screening is the first link in the chain for SBIRT or ASAM referral to treatment models
- Acute detox is only the first step in the treatment process and screenings can help with follow-up treatment plans (level of care)

References:

- American Psychiatric Association. Diagnostic and Statistical Manual of Mental Disorders, 5th Edition. Arlington, VA, American Psychiatric Association, 2013.
- American Psychiatric Association. The American Psychiatric Publishing Textbook of Substance Abuse Treatment. Arlington: American Psychiatric Publishing, 2015.
- Maisto SA, Saitz R. Alcohol Use Disorders: Screening and Diagnosis. Am J Addict 2003; 12 Suppl 1:S12.
- Ries RK, Fiellin DA, Miller SC, Saitz R. The ASAM Principles of Addiction Medicine. Wolters Kluwer Health, 2014.
- UpToDate.com. Testing for drugs of abuse (DOA); Retrieved from https://www-uptodatecom.libproxy.unm.edu/contents/testing-for-drugs-of-abuse-doa?

Types of Withdrawal & How to Triage

Jeanne Bereiter, MD

Department of Psychiatry

University of New Mexico School of Medicine

Adapted from slides created by Dan Duhigg, DO

Goals and Objectives

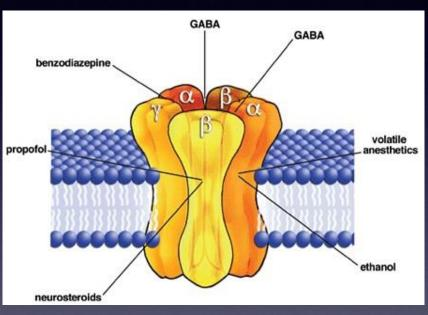
 Identify common withdrawal symptoms and how to triage patients based upon severity

It's Easy, You Can Do It

- Simple protocols
- Takes little extra time
- Uses the unique relationship you have with your patients
- You can bill for it
- You can save lives
- Resources are available for help with complex patients and situations

Alcohol & Benzodiazepines

Alcohol & Benzodiazepines

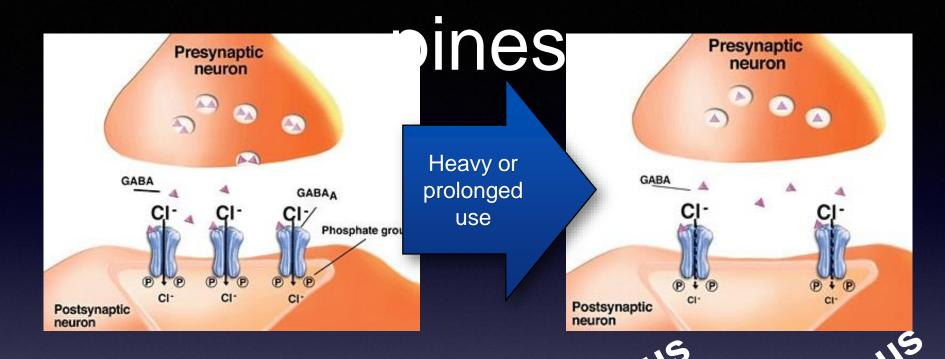


Intoxicating mechanism of action is via activation of the GABA-A receptor



Global reduction in metabolism is seen with acute alcohol intoxication on fMRI

Alconol/Denzoglaze



Endogenous Glutamate Endogenous

GABA Endogenous

GUtamate

Exogenous



While Using Alcohol

Endogenous Glutamate

Exogenous GABA

Withdrawal

Endogenous Glutamate

Alcohol Intoxication

- We often evaluate patients while they are still intoxicated on alcohol
- Alcohol intoxication can also be lethal
- Blood alcohol levels for men and women differ

BAC Chart for Men

	Approximate Blood Alcohol Percentage									
Drinks		В	Body \	Neigh	nt in F	ound	Notes			
	100	120	140	160	180	200	220	240	Notes	
0	.00	.00	.00	.00	.00	.00	.00	.00	Only Safe Driving Limit	
1	.04	.03	.03	.02	.02	.02	.02	.02		
2	.08	.06	.05	.05	.04	.04	.03	.03	Driving Skills Significantly Affected	
3	.11	.09	.08	.07	.06	.06	.05	.05	Possible Criminal Penalties	
4	.15	.12	.11	.09	.08	.08	.07	.06		
5	.19	.16	.13	.12	.11	.09	.09	.08		
6	.23	.19	.16	.14	.13	.11	.10	.09	Legally Intoxicated	
7	.26	.22	.19	.16	.15	.13	.12	.11		
8	.30	.25	.21	.19	.17	.15	.14	.13	Criminal Penalties	
9	.34	.28	.24	.21	.19	.17	.15	.14		
10	.38	.31	.27	.23	.21	.19	.17	.16	Death Possible	

Subtract .01% for each 60 minutes of drinking.

One drink is 1.5 oz. of 80 proof liquor, 5 oz. of wine, or 12 oz. of beer.

BAC Chart for Women

	Approximate Blood Alcohol Percentage									
Drinks	Drinks		Bod	y We	ight i	n Po	unds	Notes		
	90	100	120	140	160	180	200	220	240	Notes
0	.00	.00	.00	.00	.00	.00	.00	.00	.00	Only Safe Driving Limit
1	.05	.05	.04	.03	.03	.03	.02	.02	.02	Driving Skills Significantly Affected
2	.10	.09	.08	.07	.06	.05	.05	.04	.04	
3	.15	.14	.11	.10	.09	.08	.07	.06	.06	Possible Criminal Penalties
4	.20	.18	.15	.13	.11	.10	.09	.08	.08	
5	.25	.23	.19	.16	.14	.13	.11	.10	.09	
6	.30	.27	.23	.19	.17	.15	.14	.12	.11	Legally Intoxicated
7	.35	.32	.27	.23	.20	.18	.16	.14	.13	Criminal Penalties
8	.40	.36	.30	.26	.23	.20	.18	.17	.15	
9	.45	.41	.34	.29	.26	.23	.20	.19	.17	
10	.51	.45	.38	.32	.28	.25	.23	.21	.19	Death Possible

Subtract .01% for each 60 minutes of drinking.

One drink is 1.5 oz. of 80 proof liquor, 5 oz. of wine, or 12 oz. of beer.

Acute Alcohol Withdrawal

Alcohol Withdrawal

- A. Cessation of (or reduction in) alcohol use that has been heavy and prolonged.
- B. Two (or more) of the following, developing within several hours to a few days after the cessation of (or reduction in) alcohol use described in Criterion A:
 - Autonomic hyperactivity (e.g., sweating or pulse rate greater than 100 bpm)
 - Increased hand tremor
 - 3. Insomnia
 - 4. Nausea or vomiting
 - 5. Transient visual, tactile, or auditory hallucinations or illusions
 - 6. Psychomotor agitation
 - 7. Anxiety
 - 8. Generalized tonic-clonic seizures
- C. The signs or symptoms in Criterion B cause clinically significant distress or impairment in social, occupational, or other important areas of functioning.
- D. The signs or symptoms are not attributable to another medical condition and are not better explained by another mental disorder, including intoxication or withdrawal from another substance.

Alcohol Withdrawal

- B.A.L. changes +/- 0.02 mg/dL per drink, per hour
- Withdrawal RELIABLY occurs in this order:

Time since last drink	Symptom	
0 - 24 Hours	Autonomic Dysregulation	
24 - 48 Hours	Seizure	
48 - 72 Hours	Delirium	
70 12 Hours	Tremens	
	Death	

Intervene Early

Uncomplicated vs. Complicated Withdrawal

Uncomplicated: Usually not life threatening

diaphoresis, tremor, hypertension, anxiety, tachycardia

Complicated: Life threatening

withdrawal seizures, delirium tremens, Werinke-Korsakoff Syndrome

Complicated Withdrawal Part 1

Withdrawal Seizure:

 Tonic-clonic seizure (full body symmetric convulsions with limited/lost consciousness)

Delirium Tremens:

- Disturbance in attention (can't maintain consciousness, attention)
- Disturbance in cognition (memory, disorientation, language, perception)
- Change from baseline, fluctuates in severity

Complicated

· Wernike-Korsakok/strarentaWa

Part 2

1. Wernike's Encephalopathy: abducens palsy (usually bilateral), ataxia (can't keep balance or coordinate muscles), confusion, weakness, anterograde amnesia



Abducens Nerve Palsy NEJM, 2012;367:e5

2. Korsakoff Psychosis: anterograde & retrograde amnesia (can't make new memories or recall past memories), confabulation (makes up new memories without knowing it)

Predictors of Complicated Withdrawal

- Medical illness
- Recent surgery
- Older age
- History of complicated withdrawal
- History of seizures
- Elevated liver enzymes

- High blood alcohol at start of withdrawal
- Longer duration of alcohol misuse (75% with 6 years of use)
- Presence of alcohol associated gastrointestinal illness

Triage: Inpatient vs. Outpatient

- Relative indications for inpatient alcohol detoxification
 - A. History of complicated withdrawal
 - в. Lack of reliable support network
 - c. Multiple past alcohol detoxifications
 - D. Recent high level of alcohol consumption
 - E. Pregnancy
 - F. Severe withdrawal (CIWA-Ar > 15)

Opioids

Opioid Withdrawal

- Discontinuation of opioids or use of an opioid antagonist resulting in:
- 3 or more of the following:
 - 1. Dysphoric mood
 - 2. Nausea or vomiting
 - 3. Muscle aches
 - 4. Lacrimation or rhinorrhea

- 5. Pupillary dilation, piloerection, or sweating
- 6. Diarrhea
- 7. Yawning
- 8. Fever
- 9. Insomnia

Triage: Inpatient vs. Outpatient

- Relative indications for inpatient supervision of opioid withdrawal
 - A. Pregnancy*
 - в. Unstable cardiac status

Mixed Opioid & Alcohol/Benzodiazepine Withdrawal

Mixed Withdrawal

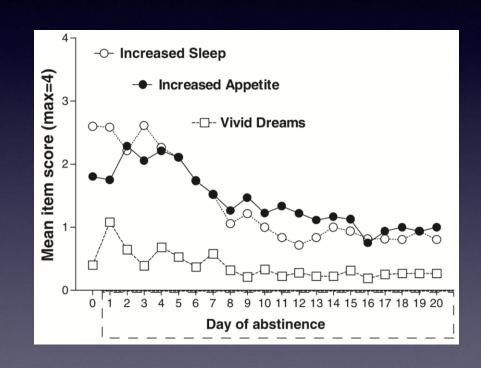
- Two options:
 - 1. Treat the withdrawal with lethal potential
 - 2. Treat both concurrently

Stimulant Withdrawal

Stimulant Withdrawal

- 1. Hyperphagia
- 2. Hypersomnia
- 3. Depressed mood

Time limited.



Cannabis Withdrawal

Cannabis Withdrawal

- A. Cessation of cannabis use that has been heavy and prolonged (i.e., usually daily or almost daily use over a period of at least a few months).
- B. Three (or more) of the following signs and symptoms develop within approximately 1 week after Criterion A:
 - 1. Irritability, anger, or aggression.
 - 2. Nervousness or anxiety.
 - 3. Sleep difficulty (e.g., insomnia, disturbing dreams).
 - 4. Decreased appetite or weight loss.
 - Restlessness.
 - 6. Depressed mood.
 - 7. At least one of the following physical symptoms causing significant discomfort: abdominal pain, shakiness/tremors, sweating, fever, chills, or headache.
- C. The signs or symptoms in Criterion B cause clinically significant distress or impairment in social, occupational, or other important areas of functioning.
- D. The signs or symptoms are not attributable to another medical condition and are not better explained by another mental disorder, including intoxication or withdrawal from another substance.

Inpatient and Outpatient Detoxification

Jeanne Bereiter, MD
Department of Psychiatry, University of New Mexico School of
Medicine

Adapted from slides created by Dan Duhigg, DO and Steven Jenkusky, MD

Goals of this Presentation

- Provide guidance on how to provide safe inpatient and outpatient detox from alcohol, benzodiazepines opiates, and stimulants
- Provide guidance on proper patient selection for inpatient and outpatient detox

What is Detox?

- A set of medical interventions (detoxification)
- Designed to safely manage a person through:
 - Intoxication with alcohol and/or drugs
 - Acute withdrawal from alcohol and/or drugs
- Involves evaluation, stabilization, and introduction to and initiation of substance abuse treatment

Adapted from SAMHSA Tip 45 (Detoxification and Substance Abuse Treatment)

Detox is Not...

- Detox is NOT substance abuse treatment
- It is not designed to resolve psychological, social, and behavioral problems associated with substance abuse

3 Components of Substance Abuse Treatment

- Evaluation
 - Screening and assessment
- Stabilization
 - Assist through acute intoxication and withdrawal (may include detox)
- Treatment or rehabilitation
- Maintenance
 - Adapted from SAMHSA Tip 45 (Detoxification and Substance Abuse Treatment)

7 Key Assumptions and Principles for Detox and Substance Abuse Treatment (SAMHSA Tip 45)

- Detox is not complete treatment
- Detox includes evaluation, stabilization, and fostering treatment readiness
- Detox takes place in a wide variety of settings
- All treatment must be of the same quality and thoroughness
- Insurance coverage for complete detox is cost-effective
- Detox programs must be culturally competent
- Success depends on continuation of treatment after detox

Medical and Psychiatric Issues

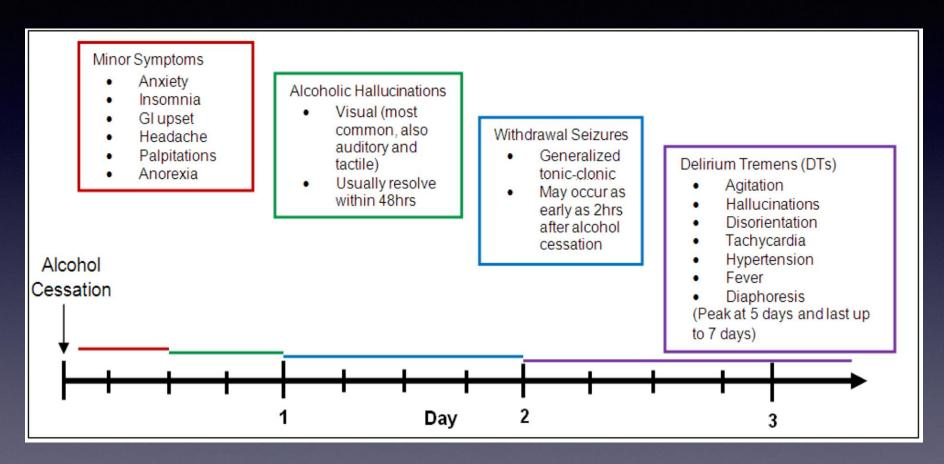
- Substance use affects all body systems
- Medical problems are likely to co-occur
- Mental health problems are common
 - As a result of substance use
 - Pre-existing, leading to substance use

Alcohol Detoxification & Withdrawal

Alcohol Withdrawal Syndrome: Definition

 Symptoms that occur when a heavy drinker suddenly stops or significantly reduces their alcohol intake

Alcohol withdrawal



Alcohol Withdrawal and Delirium Tremens (DTs)

	Alcohol Withdrawal	Alcohol Withdrawal Delirium (Delirium Tremens/DTs)
A. B.	Cessation of (or reduction in) alcohol use that has been heavy and prolonged. Two (or more) of the following, developing within several hours to a few days after the cessation of (or reduction in) alcohol use described in Criterion A: 1. Autonomic hyperactivity (e.g., sweating or pulse rate greater than 100 bpm) 2. Increased hand tremor 3. Insomnia 4. Nausea or vomiting 5. Transient visual, tactile, or auditory hallucinations or illusions 6. Psychomotor agitation 7. Anxiety	 A. A disturbance in attention (i.e., reduced ability to direct, focus, sustain, and shift attention) and awareness (reduced orientation to the environment). B. The disturbance develops over a short period of time (usually hours to a few days), represents a change from baseline attention and awareness, and tends to fluctuate in severity during the course of a day. C. An additional disturbance in cognition (e.g., memory deficit, disorientation, language, visuospatial ability, or perception). D. The disturbances in Criteria A and C are not better explained by another preexisting, established, or evolving neurocognitive disorder and do not occur in the context of a severely reduced level of arousal, such as coma.
C.	8. Generalized tonic-clonic seizures The signs or symptoms in Criterion B cause clinically significant distress or impairment in social, occupational, or other important areas of functioning.	E. There is evidence from the history, physical examination, or laboratory findings that the disturbance is a direct physiological consequence of another medical condition, substance intoxication or withdrawal (i.e., due to a drug of abuse or to a
D.		medication), or exposure to a toxin, or is due to multiple etiologies.

Alcohol Withdrawal Syndrome (AWS)

- Increases acute medical and surgical complications
 - Increased number of ventilator days
 - Increased rates of infections and sepsis
 - Increased hospital mortality
- Increases length of hospital stay
- Increases hospital costs

Alcohol Withdrawal Syndrome (AWS)

Each episode of AWS worsens the severity and consequences of subsequent episodes

Babor & Higgins-Biddle, Addiction, 2000;95:677-686

Duka, et al. Alcoholism: clinical and experimental research, 2004;28:233-246

 There is no doubt that AWS-prophylaxis is the key to the prevention of complications and progression to seizures and frank delirium tremens

Risk factors for AWS

- Personal or family history of alcohol withdrawal or Delirium Tremens (DTs)
 - Strongest predictor of developing AWS
- History alcohol withdrawal seizures
 - Aşşaciated with a doubling of risk of
- History of delirium tremens
 - Duration of delirium tremens is correlated with number of previous episodes of DTs
- History of multiple detoxifications from alcohol
- Previous episodes of blackouts
 - Suggests heavy drinking and the development of tolerance
- Concomitant use of CNS

- depressants (benzodiazepines/barbiturates)
- Concomitant use of other illicit substances
- Recent episode of alcohol intoxication
- BAL on admission
 - BAL > 200 mg/dL increases risk of AWS 30-fold
- Evidence of increased autonomic activity
 - Systolic BP > 150 mmHg and temperature > 38 C both independently associated with increased risk of DTs

Withdrawal Severity Scale

Part A: Threshold Criterion			
1.	Have you consumed any amount of alcohol (i.e. been drinking) within the last 30 days?		
	OR did the patient have a positive blood alcohol level (BAL) on admission?		
If the answer is Yes to either question, proceed with test:			
Part B: Patient Interview			
2.	Have you ever experienced previous episodes of alcohol withdrawal?		
3.	Have you ever experienced an alcohol withdrawal seizure?		
4.	Have you ever experienced delirium tremens or DT's?		
5.	Have you ever undergone alcohol rehabilitation treatment? (i.e., inpatient, outpatient treatment programs or alcoholic anonymous attendance)		
6.	Have you ever experienced blackouts?		
7.	Have you combined alcohol with other "downers" like benzodiazepines or barbiturates during the last 90 days?		
8.	Have you combined alcohol with any other substance of abuse during the 90 days?		
Part C: Clinical Evidence			
9.	Was the patient's blood alcohol level (BAL) on presentation > 200 mg/dL?		
10.	Is there evidence of increased autonomic activity? (i.e., HR > 120 bpm, tremor, sweating, agitation, nausea)		

Total Score

Notes: Maximum score = 10. This instrument is intended as a **screening tool**. The greater the number of positive findings, the higher the risk for development of alcohol withdrawal syndromes. A score of \geq 4 suggests HIGH RISK for moderate to severe AWS; prophylaxis and/or treatment may be indicated.

Number of items	Specificity (%)
1	90.6
2	98.4
3+	100

Maldonado, et al. Alcohol, 2014;48:375-390

Risk-based intervention

If no delirium

CIWA-Ar Assessment Parameters CIWA-Ar Score	VS and CIWA-Ar Frequency	Medication (IVP / PO / NG)
8	Q4H x 6 – If CIWA-AR score < 8, stop	None
8-14	Q2H	Lorazepam (Ativan) 1 mg
15-20*	Q1H	Lorazepam (Ativan) 2 mg
21-30*	Q1H	Lorazepam (Ativan) 3 mg
31-45*	Q1H	Lorazepam (Ativan) 4 mg
For breakthrough	Q30 Minutes	Lorazepam (Ativan) 1-2 mg

^{*} For persistent CIWAA score > 15, patient is at moderate risk. Use fixed-dose benzodiazepine taper.

Medications**

Medication	Dose / Frequency	Comments
Lorazepam (Ativan)***	1-4 mg	Based on CIWA-Ar score
Lorazepam (Ativan)***	1-2 mg Q30Min	PRN breakthrough symptoms
Thiamine (Vitamin B1)	100 mg PO/IVP STAT and then 100 mg PO/IVP QAM X 2 doses	Before IV dextrose to prevent Wernicke's encephalopathy (give PO if feasible)
Magnesium oxide (Mag Ox)	As needed	For low serum magnesium

Treatment of Delirium Tremens (DTs)

- Guideline: Mayo-Smith, et al. Arch Int Med, 2004;164:1405-1412
- When alcohol withdrawal delirium is present: maintain light somnolence for duration of delirium with benzodiazepines (or barbiturates)
- RR of mortality when DTs treated with antipsychotic versus sedative-hypnotic: 6.6 (95% CI, 1.2-34.7)

Example regimen:

Diazepam

- Initial dose: 5mg IV over 2 minutes
- If not effective: repeat in 5-10 minutes
- If second dose not effective: use 10mg for third and fourth doses every 5-10 minutes
- If not effective: use 20mg for each subsequent doses until sedated
- Then use 5-20mg q Hour to maintain sedation

Adjunctive Antipsychotic for severe agitation:

 haloperidol 0.5-5mg q 30-60 min IV/IM PRN

Adjuvant medications in AWS

Medication	Dose & Frequency	Comments
Folic Acid	1mg PO/IV daily	Folate deficient anemia associated with heavy alcohol use
Magnesium	Replete IV/PO	
Multivitamin	1 dose PO/IV daily	Not needed if tube-fed
Thiamine*	To prevent Wernicke's encephalopathy: 250 mg IV/IM daily x 3-5 days For suspected Wernicke's: 500 mg IV STATx1 then 500mg IV/IM daily x 2 days (3 doses) then 100 mg PO/IV/IM thereafterx 2 weeks	Give BEFORE IV dextrose/glucose to prevent Wernike's Encephalopathy

NEJM, 2012;367:e5

Outpatient Detox

Assessment

- Preliminary assessment:
 - Thorough history of recent substance use, including time since last use
 - Assess patient's motivation for sobriety.
 - Assess for contraindications including history of withdrawal attempts and symptoms.
 - Confirm availability of home support to monitor withdrawal.
 - Confirm patient's commitment to follow up with psychosocial treatments (AA, intensive outpatient treatment, church groups, etc).
 - Routine physical exam and labs (LFT's, CBC, BMP, Urine tox screen, as indicated).
 - Withdrawal security assessment tool:
 - CIWA-Ar: alcohol withdrawal
 - COWS: opioid withdrawal
 - CIWA-B: benzodiazepine withdrawal

Contraindications for Outpatient Alcohol Detox

- Coexisting acute or chronic illness requiring inpatient treatment.
- Severe liver disease including cirrhosis.
- Current severe alcohol withdrawal, especially with delirium.
- Pregnancy.
- Seizure disorder or history of alcohol withdrawal seizures.
- No possibility for follow up.
- No reliable contact person to monitor patient.
- Suicide risk, psychiatric instability

Supportive Treatment

- Educate the patient and support person as to what to expect in withdrawal
- Recommend a quiet, evenly lit place
- Caregivers should offer frequent re-assurance and non-caffeinated beverages to prevent dehydration.
- Explain withdrawal time-course
- Explain circumstances for seeking emergency care:
 - Seizures
 - Psychosis
 - Chest pain

Alcohol Detox Pharmacotherapy

- Thiamine 100mg po daily x 7
- Multivitamin one daily
- Withdrawal seizure prevention:
 - Long acting benzodiazepines or
 - Anti-epileptic drugs

One example of an alcohol withdrawal treatment protocol for fixed benzodiazepine dosing in the outpatient setting.

Note: benzodiazepines have a high abuse potential, and can be lethal if combined with alcohol. Optimal treatment should include a family member to dispense medications and frequent (e.g. Daily) contact.

If hepatic disease is present, lorazepam should be used.

Muncie, et al. American Family Physician, 2013;88(9):589-595

Table 4. Fixed and Symptom-Triggered Dosing for Oral Alcohol Withdrawal Medications

		Symptom-triggered			
Medication	Fixed schedule	schedule*			
Day 1					
Diazepam (Valium)	10 mg every 6 hours	10 mg every 4 hours			
Chlordiazepoxide (Librium)	25 to 50 mg every 6 hours	25 to 50 mg every 4 hours			
Lorazepam (Ativan)	2 mg every 8 hours	2 mg every 6 hours			
Day 2					
Diazepam	10 mg every 8 hours	10 mg every 6 hours			
Chlordiazepoxide	25 to 50 mg every 8 hours	25 to 50 mg every 6 hour			
Lorazepam	2 mg every 8 hours	2 mg every 6 hours			
Day 3					
Diazepam	10 mg every 12 hours	10 mg every 6 hours			
Chlordiazepoxide	25 to 50 mg every 12 hours	25 to 50 mg every 6 hour			
Lorazepam	1 mg every 8 hours	1 mg every 8 hours			
Day 4					
Diazepam	10 mg at bedtime	10 mg every 12 hours			
Chlordiazepoxide	25 to 50 mg at bedtime	25 to 50 mg every 12 hours			
Lorazepam	1 mg every 12 hours	1 mg every 12 hours			
Day 5					
Diazepam	10 mg at bedtime	10 mg every 12 hours			
Chlordiazepoxide	25 to 50 mg at bedtime	25 to 50 mg every 6 hours			
Lorazepam	1 mg at bedtime	1 mg every 12 hours			

^{*—}For patients with a SAWS (Short Alcohol Withdrawal Scale) score ≥ 12, or CIWA-Ar (Clinical Institute Withdrawal Assessment for Alcohol, Revised) score > 9.

CARBAMAZEPINE

Equal efficacy with oxazepam and lorazepam in outpatient double-blind trials in reducing withdrawal symptoms

Malcolm, et al. American Journal of Psychiatry, 1989;146:617-621

Malcolm, et al. Journal of General Internal Medicine, 2002;17:349-355

Day	Dose schedule A	Dose schedule B
1	800mg	200mg QID
2	700mg	200mg QID
3	600mg	200mg TID
4	500mg	200mg TID
5	400mg	200mg BID
6	300mg	200mg BID
7	200mg	200mg

Additional Considerations

- A responsible person should monitor the patient during detox
 - for worsening of withdrawal symptoms
 - to ensure proper use of prescribed meds.
- No driving or operating machinery during detox period.
- Full detox usually takes about five days.

Detox is Only the First Stage of Treatment

- Detox is not sufficient treatment for alcohol dependence!
- Treatment and recovery occur through participation in a treatment program once detoxed.
- Best to arrange treatment program before detoxing.

Medications for Follow Up Care

- Monitor for mood and anxiety symptoms
 - commonly occur early in recovery.
- Addicting medications like benzodiazepines should not be used to treat anxiety in this population.
- Antidepressants such as SSRIs may be used
 - especially if pre-existing anxiety or depression
- Consider prescribing medications that help maintain sobriety such as naltrexone or acamprosate

Key Points:

- Continuous treatment with benzodiazepines will not prevent problematic use of alcohol!
- Prescribe benzo's <u>ONLY</u> for detox and no more than once (subsequent detox should be treated with AEDs)
- Detox is not treatment for addictions!
- It is only a first step to allow engagement in therapy.

Benzodiazepine Detoxification & Withdrawal

Benzodiazepine (BZD) Withdrawal

- Symptoms similar to alcohol withdrawal:
 - Anxiety, tremors, nightmares, insomnia, anorexia, nausea, vomiting, orthostatic hypotension, seizures, delirium and hyperpyrexia.
 - More rarely, confusion, visual and auditory hallucinations.
- Onset and duration of symptoms influenced by pharmacokinetics of the BZD used and medical status of the patient.

Benzodiazepine Conversion

Name	Time to peak concentration	Equivalent doses			
Diazepam	30-90 min	5 mg			
Alprazolam	60 min	0.5 mg			
Clonazepam	2-3 hours	0.5 mg			
Lorazepam	2 hours	1 mg			
Oxazepam	2-3 hours	20 mg			
Temazepam	30-60 min	20 mg			

Weaning (detox) Strategy

- Like alcohol, abruptly stopping high-dose benzodiazepines (BZD) carries a risk of death.
- Can wean rapidly (days to weeks) or slowly (months)
- Pace of weaning depends upon duration of BZD use, safety concerns, patient preference
- Evidence favors:
 - Gradual reduction of the prescribed BZD.
 - If the patient was on a high-potency, short-acting BZD, eg, alprazolam (Xanax), switch to a long-acting BZD such as clonazepam or diazepam,
 - Then taper the long-acting BZD for a smoother withdrawal.

Convert & Wean-Rapid

If the dose of benzodiazepines taken is known:

- 1. Convert the dose to diazepam equivalents
- 2. If under 50mg daily: wean by 25% daily, using QID dosing
- 3. If over 50mg daily: follow this schedule:

Patients using more than 50mg/day diazepam equivalent									
		Total daily							
	08:00	12:00	17:00	21:00	dose				
Starting dose	10mg	10mg	10mg	10mg	40mg				
1 st reduction	10mg	5 mg	5mg	10mg	30mg				
2 nd reduction	5mg	-	5mg	10mg	20mg				
3 rd reduction	-	-	-	10mg	10mg				
4 th reduction	-	-	-	5mg	5mg				

Convert & Wean-Rapid

If the dose of benzodiazepines taken is NOT known:

OPTION 1:

- 1. Load with diazepam 20mg q 2 hours until sedated
- 1. Wean by 25% daily with QID split dosing

OPTION 2:

- 1. Phenobarbital 200mg x1 dose
- 2. Phenobarbital 100mg q 4 hours x5 doses
- 3. Phenobarbital 60mg q 4 hours x4 doses
- 4. Phenobarbital 60mg q 8 hours X 3 doses

Convert & Wean-Gradual

patient on 3 mg/day of alprazolam (Xanax)

Rapid

- Switch to 3 mg of Clonazepam
- Decrease by 0.5 mg per week first two weeks
- Then decrease by 0.25 mg per week

Slightly Less Rapid

- Alternatively, use diazepam, 60 mg/day
- Decrease by 10 mg per week for first two weeks
- Then decrease by 5 mg a week (10 weeks total)
- If needed can slow down to 2.5 mg a week (18 weeks total)

Sow

- Switch to 3 mg of Clonazepam
- Decrease by 0.125 mg weekly for 6 months

Opioid Detoxification & Withdrawal

Opioid Withdrawal

- All opioids can produce similar withdrawal symptoms, but the time of onset and duration of withdrawal can vary.
- Not fatal "but you feel like you are going to die"
- Symptoms can begin 8-12 hours after last use, last 5-7 days (up to 1 month for methadone)
- Severity of withdrawal is based on:
 - drug used
 - total daily dose
 - interval between doses
 - duration of use
 - health and personality of the patient

Opioid Withdrawal Symptoms

Early:

- Anxiety
- Diaphoresis
- Lacrimation/rhinorrhea
- Yawning
- Piloerection
- Restlessness
- Anorexia
- Irritability
- Dilated pupils

Advanced:

- ×Insomnia
- ×Nausea and vomiting
- ×Diarrhea
- **×**Weakness
- ×Abdominal cramps
- ×Tachycardia
- ×Muscle spasms
- Muscle and bone pain

Measuring Opioid Withdrawal

Clinical Opioid Withdrawal Scale (COWS)

Resting Pulse Rate:beats/minute	GI Upset: over last 1/2 hour
Measured after patient is sitting or lying for one minute	0 no GI symptoms
0 pulse rate 80 or below	1 stomach cramps
1 pulse rate 81-100	2 nausea or loose stool
2 pulse rate 101-120	3 vomiting or diarrhea
4 pulse rate greater than 120	5 multiple episodes of diarrhea or vomiting
Sweating: over past 1/2 hour not accounted for by	Tremor observation of outstretched hands
room temperature or patient activity.	0 no tremor
0 no report of chills or flushing	1 tremor can be felt, but not observed
1 subjective report of chills or flushing	2 slight tremor observable
2 flushed or observable moistness on face	4 gross tremor or muscle twitching
3 beads of sweat on brow or face	
4 sweat streaming off face	
Restlessness Observation during assessment	Yawning Observation during assessment
0 able to sit still	0 no yawning
1 reports difficulty sitting still, but is able to do so	1 yawning once or twice during assessment
3 frequent shifting or extraneous movements of legs/arms	2 yawning three or more times during assessment
5 unable to sit still for more than a few seconds	4 yawning several times/minute
Pupil size	Anxiety or Irritability
0 pupils pinned or normal size for room light	0 none
1 pupils possibly larger than normal for room light	1 patient reports increasing irritability or anxiousness
2 pupils moderately dilated	2 patient obviously irritable or anxious
5 pupils so dilated that only the rim of the iris is visible	4 patient so irritable or anxious that participation in the assessment is difficult
Bone or Joint aches If patient was having pain	Gooseflesh skin
previously, only the additional component attributed	0 skin is smooth
to opiates withdrawal is scored	3 piloerrection of skin can be felt or hairs standing up
0 not present	on arms
1 mild diffuse discomfort	5 prominent piloerrection
2 patient reports severe diffuse aching of joints/muscles	
4 patient is rubbing joints or muscles and is unable to sit still because of discomfort	
Runny nose or tearing Not accounted for by cold	
symptoms or allergies O not present	Total Score
1 nasal stuffiness or unusually moist eyes	The total score is the sum of all 11 items
2 nose running or tearing	
4 nose constantly running or tears streaming down cheeks	Initials of person
4 nose constantly running or tears streaming down cheeks	completing assessment:

Score: 5-12 = mild: 13-24 = moderate; 25-36 = moderately severe; more than 36 = severe withdrawal

Wesson & Ling, Journal of psychoactive drugs, 2003;35(2):253-259

Opioid Replacement

- Drug Addiction Treatment Act 2000
- Updates the Narcotic Addiction Treatment Act 1974
 - Methadone can be started ONLY by a federally approved methadone treatment center
 - Schedule III, IV,V drugs to treat addiction require a special DEA waiver (E.g. Buprenorphine)
 - Only those drugs with an FDA indication for opioid dependence
 - Can continue opioid-agonist if started prior to admission
 - Can Administer 3 Days Worth Without Waiver
 - Title 21, Code of Federal Regulations, Part 1306.07(b)

Symptomatic Detox, Adults

- Study of 344 adults with Acute Opioid Withdrawal treated with clonidine (n=110) or buprenorphine (n=234)
- Bupe: flexible dosing up to 8/2mg on day 1, up to 16/4 on day 3, taper to 2/0.5 on day 13
- Clonidine: flexible dosing of 0.05-0.1mg q4h on day 1, then 1-6 0.1mg transdermal patches (based on weight), replaced on day 7 and removed on day 13

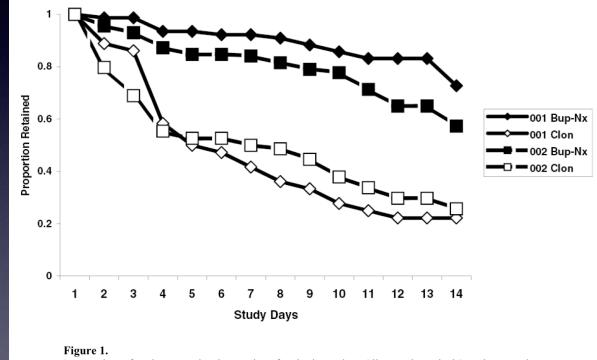


Figure 1.Proportion of patients retained over time for the in-patient (diamond symbols) and out-patient (square symbols) protocols as a function of assignment to bup-nx (closed symbols) or clonidine (open symbols)

Inpatient versus Outpatient Opioid Detox?

- Consider inpatient detox if:
 - Medically fragile
 - Comorbid psychiatric illness
 - Lack of clean & sober social support
 - Need to get away from their environment in order to be successful

Inpatient Opioid Detox

- Ultra-rapid detox not recommended
- Opioid replacement IS recommended

Buprenorphine:

- Patient must be in withdrawal
- Give 8mg subutex or 8/2mg suboxone
- Repeat in 1 hour if still symptomatic
- *Decrease dose by 1/3 daily
- **Decrease dose by 2mg daily

Methadone:

- Patient need not be in withdrawal
- If not on Methadone
 Maintenance, or if dose of opioids is unknown, can generally give 30mg on day 1 without respiratory compromise
- Decrease dose by 1/3 daily
- No PRN dosing!

*without DATA2000 waiver **with DATA2000 waiver

Outpatient Opioid Detox

- Options:
 - "cold-turkey"
 - Comfort medications
 - Opioid assisted (methadone or buprenorphine)

Comfort Medications

- Usually needed for 4-5 days, longer for insomnia
- 1. Clonidine 0.1 mg q 4-6 hrs, may increase to 0.2 mg if tolerated (BP>90/60) for sx of noradrenergic rebound
 - Transdermal patch may also be used (0.1, 0.2, 0.3mg patches, may double up, good for one week)
- 2. Ibuprofen 600-800mg qid for bone pain, muscle aches
- 3. Hyoscyamine (Levsinex) 0.125-0.25mg q 4 hr prn GI spasms, or Dicyclomine (Bentyl) 10mg q 8 hrs
- 4. Methocarbamol (Robaxin) 1000mg qid for muscle spasms
- 5. Loperamide 2-4mg, up to 16mg daily
- 6. Hydroxyzine (Vistaril) 25-50 mg QID prn anxiety or insomnia
- 7. Trazodone 50-200 mg qhs prn insomnia

AVOID BENZODIAZEPINES

Methadone

- Can be prescribed outpatient only by a licensed methadone clinic
- Used outpatient for methadone maintenance

Buprenorphine

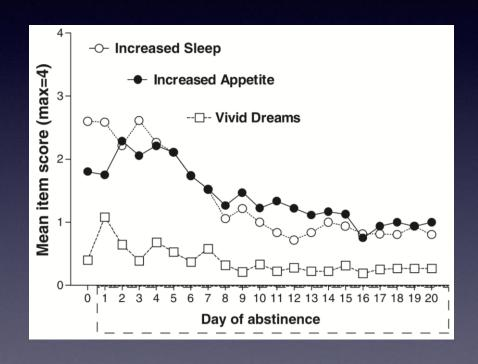
- Need a DEA "X" license to prescribe for opioid use disorder (provider needs waiver training)
- Consider buprenorphine maintenance
- For buprenorphine detox, begin with 12-16 mg/day, decreasing 2 mg/day, for a 5-7 day taper
- Add comfort medications as needed, especially sleep medication

Methamphetamine/Cocaine Detoxification & Withdrawal

Stimulant withdrawal

- 1. Hyperphagia
- 2. Hypersomnia
- 3. Depressed mood

Time limited.
Treatment often not required.



Intoxication/Withdrawal Management

- Symptomatic treatment for prominent symptoms:
 - Agitation:
 - Lorazepam 1-2mg IM/PO PRN
 - Diazepam 10mg IV q 5 minutes until sedated
 - AVOID succinylcholine due to interactions with cocaine, hyperthermia prolonging MOA
 - Psychosis: Haldol 5mg IM/PO PRN
 - Evaluate for hyperthermia
- Evaluate for hypertensive emergency
 - Phentolamine is preferred agent: 1mg q 3 min
- Evaluate for dysrhythmias
 - Calcium channel blockers preferred in cocaine toxicity (avoid beta-blockers)
 - Evaluate for hyponatremia (MDMA)

Detoxification:
Unique
Populations

Larissa Maley, PhD
Chief of clinical Programming, ASAP, UNMH
Imaley@salud.unm.edu

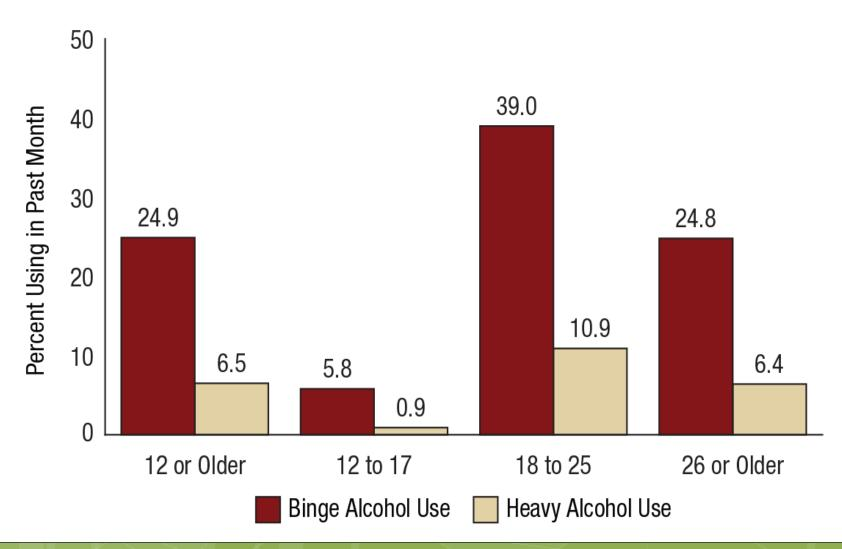
Acknowledgements

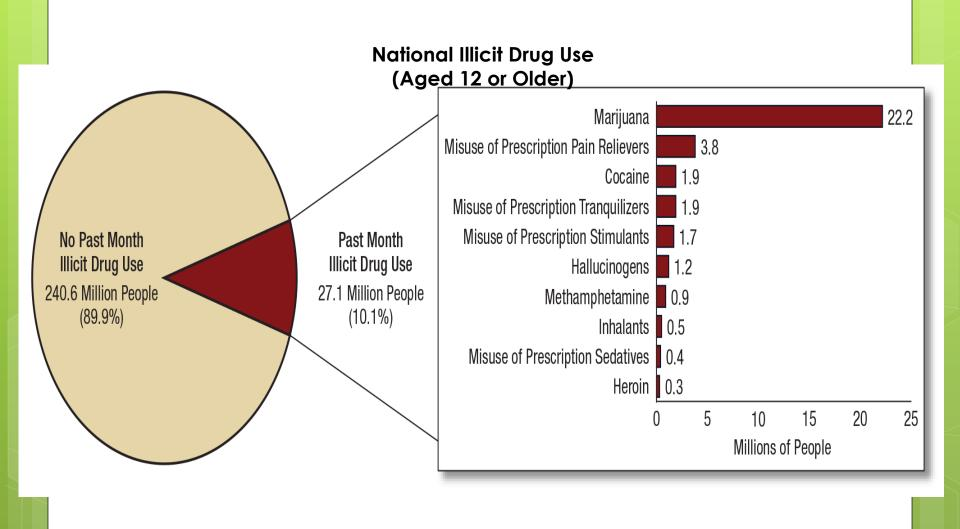
This lecture was adapted from presentations previously created by P. Romo, M.D., K. Lenberg, PhD, D. Turpin, MA, C. Chavkin

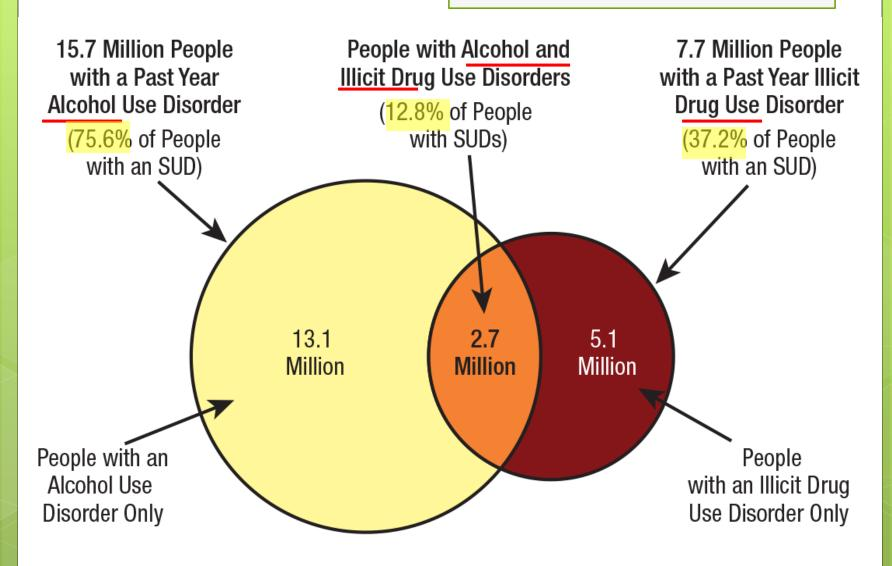
Agenda

- Briefly review epidemiological data on use
- Briefly review considerations for conducting detox with the following special populations:
 - Pregnant
 - Medically Fragile/Geriatric
 - Adolescent
 - Comorbid/Severe Mental Illness (SMI)

National Binge and Heavy Alcohol Use (Aged 12 or Older)







20.8 Million People Aged 12 or Older with Past Year SUDs

Drug Use, Past Year Substance Dependence or Abuse, Past Year Mental Health Measures in *New Mexico*: (in Thousands)

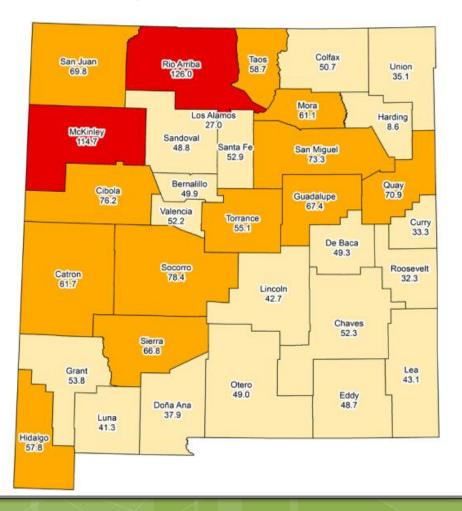
Measure	12+	12-17	18-25	26+	18+			
ILLICIT DRUGS								
Past Month Illicit Drug Use ¹	189	17	49	_122_	172			
Past Year Marijuana Use	267	27	72	168	240			
Past Month Marijuana Use	163	13	44	106	150			
Past Month Use of Illicit Drugs Other Than Marijuana ¹	59	6	14	39	54			
Past Year Cocaine Use	37	1	14	22	36			
Past Year Nonmedical Pain Reliever Use	76	9	18	49	67			
Perception of Great Risk from Smoking Marijuana Once a Month	462	36	34	391	425			
Average Annual Number of Marijuana Initiates ^{2,3}	18	9	7	2	8			
ALCOHOL								
Past Month Alcohol Use	830	16	128	686	814			
Past Month Binge Alcohol Use ⁴	417	10	85	321	407			
Perception of Great Risk from Drinking Five or More								
Drinks Once or Twice a Week	766	66	90	610	700			
Past Month Alcohol Use (Individuals Aged 12 to 20)	485							
Past Month Binge Alcohol Use (Individuals Aged 12 to 20) ⁴	33 ⁵							
TOBACCO PRODUCTS								
Past Month Tobacco Product Use ⁶	450	13	91	346	437			
Past Month Cigarette Use	376	9	78	289	367			
Perception of Great Risk from Smoking One or More								
Packs of Cigarettes per Day	1,201	99	145	957	1,103			
PAST YEAR DEPENDENCE, ABUSE, AND TREATMENT ⁷	, in the second				,			
Illicit Drug Dependence ¹	32	3	9	20	29			
Illicit Drug Dependence or Abuse ¹	51	7	14	31	45			
Alcohol Dependence	58	2	13	43	57			
Alcohol Dependence or Abuse	118	4	30	84	114			
Alcohol or Illicit Drug Dependence or Abuse ¹	149	9	37	104	141			
Needing But Not Receiving Treatment for Illicit Drug Use ^{1,8}	44	6	13	25	38			
Needing But Not Receiving Treatment for Alcohol Use ⁸	113	4	28	80	109			
PAST YEAR MENTAL HEALTH ISSUES								
Major Depressive Episode ^{3,9}		16	20	77	96			
Serious Mental Illness ^{3,10}			10	57	67			
Any Mental Illness ^{3,10}			47	262	309			
Had Serious Thoughts of Suicide ¹¹			16	45	61			

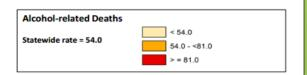
Alcohol-Related Deaths and Rates (per 100,000), New Mexico

		Deaths				Rates*				
Cav	Page/Ethnicity	Ages	Ages	Ages	All	Ages	Ages	Ages	All	
Sex	Race/Ethnicity	0-24	25-64	65+	Ages	0-24	25-64	65+	Ages*	
Male	American Indian	57	559	88	704	28.4	266.8	283.9	185.0	
	Asian/Pacific Islander	1	12	3	16	4.2	30.5	57.6	26.0	
	Black	7	51	13	71	15.2	82.4	136.6	63.8	
	Hispanic	153	1,311	318	1,782	15.2	110.3	157.1	82.9	
	White	71	929	447	1,446	12.5	80.6	110.9	57.5	
	Total	289	2,887	875	4,051	15.6	108.9	134.3	77.9	
Female	American Indian	22	267	54	343	11.3	116.2	120.5	80.0	
	Asian/Pacific Islander	1	5	1	8	5.6	9.7	16.4	9.7	
	Black	1	12	4	17	2.7	24.7	42.8	18.4	
	Hispanic	46	433	174	653	4.7	35.9	68.2	29.1	
	White	23	401	302	726	4.3	34.1	63.3	25.8	
	Total	94	1,122	536	1,753	5.3	41.4	67.4	31.4	
Total	American Indian	79	827	141	1,047	19.9	187.9	187.4	128.8	
	Asian/Pacific Islander	3	17	5	24	4.9	18.9	32.6	16.5	
	Black	8	62	18	88	9.6	57.4	87.7	43.1	
	Hispanic	200	1,744	492	2,435	10.0	72.8	107.6	55.1	
	White	94	1,330	749	2,172	8.5	57.1	85.0	41.2	
	Total	384	4,008	1,411	5,804	10.6	74.8	97.5	54.0	

^{*} Age-specific rates (e.g., Ages 0-24) are per 100,000; all-ages rate is per 100,000, age-adjusted to the 2000 US standard population

Alcohol-related Death Rates by County, New Mexico, 2010-2014



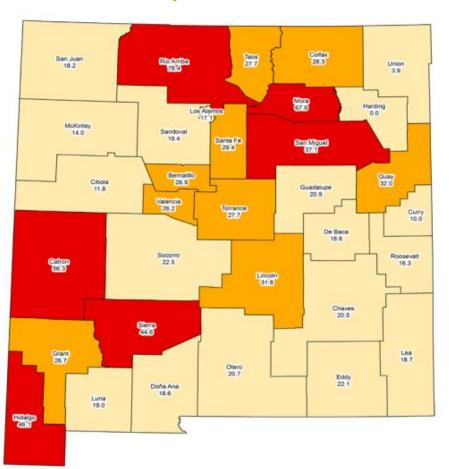


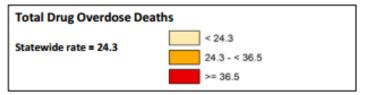
Total Drug Overdose Deaths and Rates (per 100,000) New Mexico, 2010 – 2014

			Deaths			Rates*			
		Ages	Ages	Ages	All	Ages	Ages	Ages	AII
Sex	Race/Ethnicity	0-24	25-64	65+	Ages	0-24	25-64	65+	Ages*
Male	American Indian	7	66	0	73	3.5	31.5	0.0	18.6
	Asian/Pacific Islander	0	7	0	7	0.0	17.8	0.0	8.8
	Black	3	31	1	35	6.3	50.3	10.4	29.0
	Hispanic	82	684	16	782	8.1	57.6	7.9	34.7
	White	49	471	28	548	8.6	40.8	7.0	25.8
	Total	141	1,277	48	1,466	7.6	48.2	7.4	29.4
Female	American Indian	4	39	1	44	2.0	16.9	2.2	9.9
	Asian/Pacific Islander	0	4	0	4	0.0	8.0	0.0	4.0
	Black	3	11	0	14	7.7	23.4	0.0	14.5
	Hispanic	38	344	13	395	3.9	28.5	5.1	17.3
	White	25	453	54	532	4.7	38.6	11.3	23.5
	Total	70	859	69	998	3.9	31.7	8.7	19.2
Total	American Indian	11	105	1	117	2.8	23.9	1.3	14.1
	Asian/Pacific Islander	0	11	0	11	0.0	12.3	0.0	6.2
	Black	6	42	1	49	6.9	38.7	5.0	22.7
	Hispanic	120	1,028	29	1,177	6.0	42.9	6.3	26.0
	White	74	924	82	1,080	6.7	39.7	9.3	24.7
	Total	211	2,136	117	2,464	5.8	39.8	8.1	24.3

^{*} Age-specific rates (e.g., Ages 0-24) are per 100,000; all-ages rate is per 100,000, age-adjusted to the 2000 US standard population

Drug-Overdose Death Rates by County, New Mexico, 2010-2014





Pregnant patients

- 4-6% patients use substances during pregnancy
- 16% of teens use substances while pregnant
 - screening is VERY important (pregnancy and SUD)
- First Trimester is the <u>most</u> sensitive time period for fetal development and the impact of tetrogens
- The telescoping effect of gender
 - SBIRT model or other interventions should be used

Pregnant patients and alcohol

- Alcohol is one of the most debilitating teratogenetic substances
 - FASD Fetal Alcohol Syndromes
 - Increased risk of miscarriage, stillbirth and preterm birth
- Women drinking >2 standardized drinks per week have 2x greater chance of negative outcomes for fetus
- Inpatient detoxification is recommended due to medically complicated issues associated with treating mother and fetus

Considerations for detox:

Pregnant patients and opiate use

Mother

Resp. depression Aspiration Overdose ACOG recommends against opiate detox during pregnancy

vication Yakish de

Mother

Tachycardia Hypertension Nausea/vomiting Metabolic demand

Intoxication

Withdrawal

Fetus

Hypoxemia Acidosis IUGR IUFD

Fetus

Miscarriage Preterm labor PPROM IUGR IUFD

Legend: IUGR=Intrauterine growth restriction; IUFD=Intrauterine fetal demise; PPROM=Premature preterm rupture of membranes

Pregnant patients and stimulant use

- Limited evidence that prenatal cocaine or methamphetamine exposure is associated with developmental toxic effects compared to other factors: tobacco, thc, etoh, <u>poor environment and prenatal care</u>, etc.
- Some limited studies on prenatal exposure to methamphetamine have found:
 - an increase risk of defects of the fetal central nervous system, cardiovascular system, gastrointestinal system, as well as oral cleft and limb defects

Medically Fragile patients

- Risk of complicated withdrawal markedly increases with number of complicating medical illnesses
- ***Patients with SUD often have neglected medical issues and avoid routine medical care
 - Screening for medical issues should be routine when treating a SUD pt to evaluate for possible complicating and undiagnosed medical issues
 - Cardiovascular issues
 - Electrolyte derangements
 - CVA
 - Acute coronary syndromes
 - Respiratory tract diseases

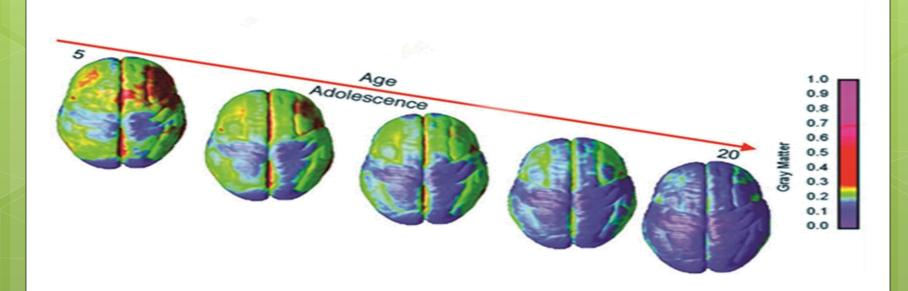
- Upper gastrointestinal bleeds
- Liver disease
- Toxic syndromes
- Infectious diseases (pericarditis)

Geriatric patients

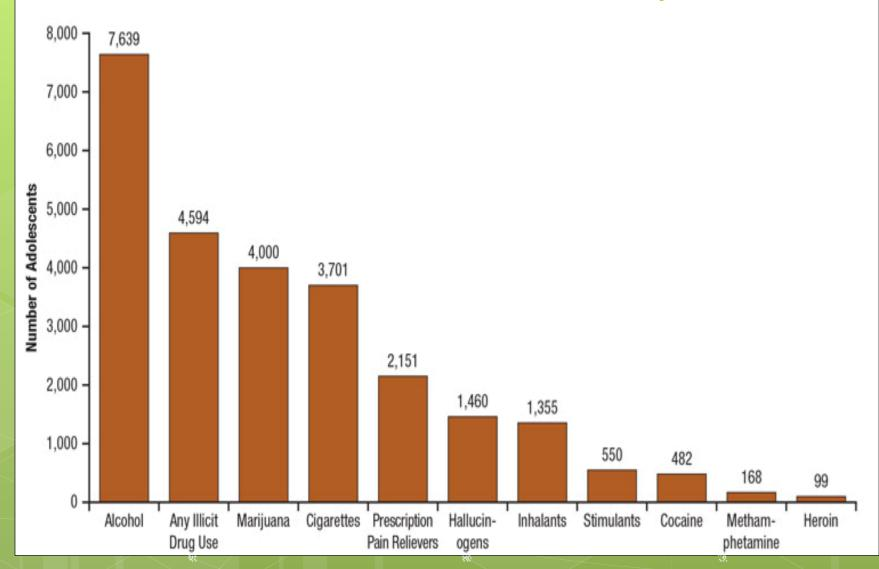
- Providers often fail to detect SUD in older adults increased need for screening in this population
 - SI and completed suicide is highest in male >65 (SUD involvement common)
- Higher rates of chronic illnesses in addition to SUD (evaluation similar to medically fragile), as well as more complicated medication regimes (interaction potential with detox medications)
- Older adults have lower lean body mass, body water, decreased metabolism, and impaired ability to develop tolerance
- ***Due to higher risk of morbidity and mortality with complicated detox, there should be a lower threshold for referral to inpatient detox with this population

Adolescent patients

- Adolescents are <u>not</u> smaller versions of adults
- Adolescence is a major risk period for the onset of SUD
 - The earlier the initiation, the worse the prognosis and more rapid the progression of SUD
- Inpatient detoxification is recommended, however the majority of



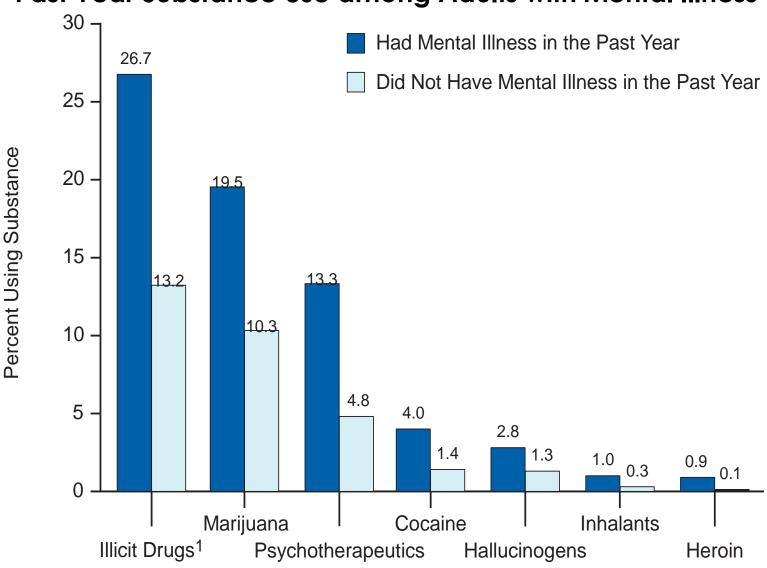
Adolescent first time use pattern



Dually diagnosed

- SUD and mental illness co-occur at high rates (33-75% of SUD pts depending on dx)
- Serious mental illness includes major depression, schizophrenia, and bipolar disorder, PTSD, etc.
- Co-occurring mental illness and SUD, or Dual Diagnosis, have poorer prognosis with more severity in presentation for both conditions
- Best practice = simultaneous treatment
 - Treating in sequence leads to poorer outcomes

Past Year Substance Use among Adults with Mental Illness



References

- Substance Abuse and Mental Health Services Administration, Office of Applied Studies. Table 1.1A—Types of Illicit drug use in lifetime, past year, and past month among persons aged 12 or older: numbers in thousands, 2010 and 2010. In: Results from the 2011 National Survey on Drug Use and Health: detailed tables. Rockville (MD): SAMHSA; 2010. Available at: http://www.oas.samhsa.gov/NSDUH/2k9NSDUH/tabs/Sect1peTabs1to10.pdf.
- Substance Abuse and Mental Health Services Administration, Office of Applied Studies. Table 1.1A—Types of Illicit drug use in lifetime, past year, and past month among persons aged 12 or older: numbers in thousands, 2011 and 2012. In: Results from the 2012 National Survey on Drug Use and Health: detailed tables. Rockville (MD): SAMHSA; 2010. Available at: http://www.samhsa.gov/data/sites/default/files/NSDUHresultsPDFWHTML2013/Web/NSDUHresults2013.htm.
- Selected Drug Use, Perceptions of Great Risk, Average Annual Marijuana Initiates, Past Year Substance
 Dependence or Abuse, Needing But Not Receiving Treatment, and Past Year Mental Health Measures in New
 Mexico, by Age Group: Estimated Numbers (in Thousands), Annual Averages Based on 2013-2014 NSDUHs
 Available at: http://www.samhsa.gov/data/sites/default/files/NSDUHStateEst2012-2013p1/Methodology/NSDUHsaeMethodology2013.htm
- Substance Abuse and Mental Health Services Administration, Office of Applied Studies. Drug Abuse Warning Network, 2007: national estimates of drug-related emergency department visits. Rockville (MD): SAMHSA; 2010. Available at: https://dawninfo.samhsa.gov/files/ED2007/DAWN2k7ED.pdf.
- Substance Abuse and Mental Health Services Administration, Office of Applied Studies. Treatment Episode Data Set (TEDS): 1996-2006. National admissions to substance abuse treatment services, DASIS Series: S-43, DHHS Publication No. (SMA) 08–4347. Rockville (MD): SAMHSA; 2008. Available at: http://www.dasis.samhsa.gov/teds06/teds2k6aweb508.pdf.
- Methamphetamine abuse in women of reproductive age. Committee Opinion No. 479. American College of Obstetricians and Gynecologists. Obstet Gynecol 2011;117:751–5.

Insurance Coverage and Billing for Detox Services

With contributed content from Dan Duhigg, DO, MBA

Continuum of Care

Outpatient

Intensive Outpatient Partial Hospitalization

Residential

Hospitalization

Benefit Coverage

Inpatient and outpatient detoxification are covered benefits!

- Inpatient detox settings
 - Medical hospital
 - Ability of facility to manage acute co-morbid psychiatric (mental health) symptoms
 - Psychiatric hospital
 - When co-morbid acute psychiatric symptoms present an imminent risk of harm to patient or others
 - Ability of facility to provide appropriate medical care

Medical (Inpatient) Detoxification

- Medical Detoxification is a covered benefit for hospital and acute care inpatient settings by: Medicaid, Medicare, commercial plans
- Includes ASAM Patient Placement Criteria Levels
 - Level 3.7 "Medically Monitored Inpatient Withdrawal Management" and
 - Level 4 "Medically Managed Intensive Inpatient Withdrawal Management"

Billing for Detox Services

- Your contract may have stipulations or guidance about what services you should/will/want to bill for
- There are standard services and associated billing codes
- There is some overlap in codes
- Check with your payer for guidance as needed

Inpatient Detoxification Services

- Nursing and physician assessments
- Physician consultations
- Access to hourly nursing assessment of patient's progress and medication administration
- Lab testing and toxicology testing
- Group or individual interventions as clinically indicated to enhance patient's understanding of addiction, completion of withdrawal process and referral to the next level of care
- Health education
- Multidisciplinary assessment and treatment planning
- Access to ICU if needed (ASAM level 4)

Clinical Indications for Inpatient Care

(excerpted from MCG)

- Outpatient or lower level of care is inappropriate/unavailable
- Inadequate response to pharmacotherapy (e.g. benzodiazepines)
- Need for psychiatric hospitalization (imminent risk to self/others)
- Delirium due to sedative withdrawal
- Serious electrolyte disturbance = correction requires inpatient setting
- Marked signs of withdrawal
 - Heart rate > 120
 - Temp > 101F (38.3 C)
 - Severe vomiting
 - Grossly visible tremor
 - Profuse perspiration
 - Severe withdrawal per CIWA (e.g. CIWA-Ar > 20)
- Signs of withdrawal plus comorbid or historical factors
 - History of seizures
 - History of delirium
 - other conditions assessed to be at risk for destabilization due to withdrawal (i.e. severe cardiac disease)

Hospital Care Associated with Inpatient Service

(excerpted from MCG)

- Frequent clinical assessment
- IV hydration, glucose, electrolyte repletion
- Micronutrient supplement (e.g. thiamine)
- Symptom-triggered benzodiazepines for alcohol withdrawal (for both PRN and scheduled medication regimens)

Example Billing — Professional Services for Medical Detoxification

- Service Code
 - Initial Hospital Care: CPT codes 9922x series
 - Subsequent Hospital Care: CPT codes 9923x series
 - Discharge Day Management: CPT codes 99238, 99239
- Diagnosis Codes (examples)
- Alcohol withdrawal
 - F10.232 with perceptual disturbances (hallucinations)
 - F10.239 without perceptual disturbances
 - F10.231 withdrawal delirium
- Benzodiazepine withdrawal
 - F13.230 uncomplicated withdrawal
 - F13.231 withdrawal delirium
- Cocaine dependence with withdrawal
 - F14.23
- Other stimulant dependence with withdrawal
 - F15.23
- Cocaine dependence with withdrawal
 - F14.23

- Other stimulant dependence with withdrawal
 - F15.23
- Nicotine withdrawal
 - Cigarettes F17.213
 - Oral tobacco F17.223
 - Other forms F17.293
- Opioid withdrawal
 - F11.23
- Other psychoactive substance withdrawal
 - Uncomplicated F19.230
 - Withdrawal delirium F19.231
 - With perceptual disturbance F19.232

Billing for Medical Detox — Facility Fees

- Per diem versus via DRG (diagnosis related group) methodology
- Check your contracts with payers

Per Diem Reimbursement - Detox

Per diem reimbursement is based on bed type in accordance with the following rev codes for detoxification

Revenue Code	Description
•126	Room & Board – Semi-Private (Two Beds) Detoxification
•136	Room & Board — Semi-Private (Three and Four Beds) Detoxification
•156	Room & Board — Ward
Detoxification	
•250	Pharmacy
•260	IV Therapy
•270	Medical/Surgical Supplies & Devices
•300	Laboratory
•320	Radiology – Diagnostic
•450	Emergency Room
•730	EKG/ECG (Electrocardiogram)
•740	EEG (Electroencephalogram)

Diagnostic Related Group (DRG) - Detox

895: Alcohol/ Drug abuse or dependence with rehabilitation therapy 896: Alcohol/ Drug abuse or dependence without rehabilitation therapy with major complications or comorbidities 897: Alcohol/ Drug abuse or dependence without rehabilitative therapy without major complications or comorbidities

Rehabilitation services can include:

- Individual counselling or psychotherapy using modalities such as CBT, MI, spiritual, 12 step, family therapy etc.
- Medication Assisted Treatment (MAT) for ongoing care to include initiation of buprenorphine, acamprosate, naloxone, Antabuse, etc.

Lower Levels of Care and "Ambulatory" Detoxification - Examples

- IOP HCPCS Code H0015 or Revenue Code 0906
- Outpatient
 - CPT codes for professional services alone
 - Methadone, MAT, detox, clinic services H0020 or Rev 0944 (detox) or 0529

Resources

- Medicare:
- https://www.cms.gov/medicare-coverage-database/
- Medicaid: http://www.hsd.state.nm.us/providers/fee-forservice.aspx
- Commercial: MCO websites and provider liaisons

Beyond Psychiatry Into Recovery

Marcello Maviglia, MD, MPH December 3, 2016

Presentation Goals & Data Sources

Goals

- To share knowledge on educating health care workers and trainees in Recovery-Oriented Systems of Care and Principles of Recovery.
- To promote healthcare professionals beyond Psychiatry into Recovery.

Data Sources

 My part of presentation is based on my professional experience, the mentoring received by Peer Support Specialists and individuals in Recovery, dialogues with colleagues about Recovery, and an extended review of the Recovery literature.

Content Overview

- Defining Recovery
- Myth of Recovery & The Lived Experience
- Recovery Oriented Systems of Care
- Community Resources to enhance Recovery
- References

Defining Recovery

- One of the problems for psychiatrists and BH professionals is to come to terms with a non-medical definition of Recovery.
- The Recovery Movement focuses on rebuilding a rewarding and meaningful life, something that has been overlooked by psychiatric /substance use research and clinical work.
- Recovery is a personal journey rather than a set outcome, and involve developing hope, supportive relationships, empowerment, social inclusion, coping skills, and meaning.

The Myth of Recovery From Mental Illness (Whitwell, 1999)

- Identification of a group of people "who had recovered from mental illness and learned about their Recovery".
- Over nine months only a small number of people could potentially fit the definition of Medical Recovery.
- Almost all the subjects took issue with the concept of medical Recovery:
 - They had 'not really recovered'.
 - They were strongly aware of "not being the same as they had been".
 - Subjects described continuing psychological sequelae of their illness including reduced tolerance of stress, loss of self-confidence and recurring unpleasant memories.
 - They described unemployment, divorce, housing problems, lack of money and social isolation.

The Myth of Recovery (cont'd.)

- If Recovery is framed as absence of symptoms and we believe that evidence-based treatment will result in Recovery, then the majority of individuals may feel that recovery has not been attained and may not be even possible.
- An additional risk with the medical model is that it leads to framing Recovery as an end state instead of a process in which the individual may attain their full potentials as a human being.

Lived Experience

- Many people's lives are battered and altered by experience.
- The strength to carry on and survive personal damage is one of the recurrent themes in real life, literature, and art forms endeavoring to represent life.
- Teachers, healers and leaders are not "fresh and untouched by the world". They derive strength from the damage that they have sustained and overcome.
- These themes seem to be insufficiently recognized in psychological/psychiatric theories and modalities that continue to offer quantifiable outcome based on presence or absence of symptoms.

Principles of the Evidence-based Recovery Model

- When people are in the greatest distress they need hope, social connection, and a belief that they can regain control of their life.
- Use of approaches based on the Recovery model is crucial at the beginning of the recovery process and throughout it.
- To wait and apply these principles only later in people's treatment may rob them of their chance to recover.

Evidence-based Recovery Model:

Research indicates that the principles underlying the Recovery model are evidenced-based.

VERMONT

 Practices based on the principles of hope, social connection, and self-determination—those of the recovery model—were essential ingredients in the high rate of recovery among seriously disabled persons, consumers of mental health services.

MAINE

 A much lower rate of Recovery was found where treatment was based on maintenance and medication compliance, the essence of the medical model.

Evidence-based Recovery Model:

• Currently, the medical model benchmark for evidence-based practice is symptom reduction and medication compliance.

 When community integration is used as the outcome measure, the Recovery model is clearly more evidence-based than the medical model.

Evidence-based Recovery Model

- Soteria House study: Persons in their first episode of schizophrenia had more significant Recovery when their treatment was provided in the context of relationships characterized by hope, trust, and selfdetermination rather than in accordance with the principles of the medical model.
- In Falum, Sweden, persons experiencing psychosis who were treated according to the principles of the Recovery Model had better outcomes than those whose treatment followed the medical model.

The Institute of Medicine (IOM) Reports

- The Institute of Medicine (IOM) issued two seminal reports—
 Crossing the Quality Chasm (2001) and Improving the Quality of
 Health Care for Mental and Substance-Use Conditions (2006)—that
 inform the foundational qualities of recovery-oriented systems of
 care.
- In these reports IOM highlights that patients' self-management of their own recovery is central to improving the quality of care.
- The 2006 IOM report on mental and substance-use conditions recognizes the importance of peer support services and calls for reimbursement for peer support services and other recovery support services.

Evidence-based Recovery Model

- A number of studies have been conducted on specific aspects of recovery support services. Several studies indicate that for people with low recovery capital and high disease severity, social supports provided by sober living communities are critically important to long-term recovery (Jason, Davis, Ferrari, & Bishop, 2001; Jason, Davis, & Ferrari, 2007).
- Other studies on recovery support services involving family members and other allies found that providing social supports helps maintain recovery (Gruber & Fleetwood, 2004; Brown & Lewis, 1998).
- Studies have also shown that providing comprehensive services assists recovery (Pringle et al., 2002) and that strong social supports also improve recovery outcomes (Humphreys, Moos, & Finney, 1995).
- Research on peer-recovery support, in addition to the many studies that have been conducted on mutual aid groups, provides evidence for the effectiveness of services in supporting recovery (Humphreys et al., 2004).
- A study randomly assigned 150 individuals to either an Oxford House or usual-care conditions after substance abuse treatment. At 24-month follow-up, those in the Oxford House condition had significantly lower substance use, significantly higher monthly income, and significantly lower incarceration rates that did those in the usual-care condition (Jason, Olson, Ferrari, & Lo Sasso, 2006).
- Additional studies support the benefit of recovery coaches, mutual aid societies, and social and community supports in achieving long-term recovery (Scott, Dennis, & Foss, 2005; Laudet, Savage, & Mahmood, 2002).

- MacDonald-Willson KL, Deegan PE, Hutchison HL, Parrotta N, Schuster JM (2013). Integrating Self-Management Strategies into Mental Health Service Delivery: Empowering People in Recovery. *Psychiatric Rehabilitation Journal*, 36,4 258-263.
- Spencer, K. (2013). A look at peer support within Common Ground sites: A personal perspectiveEBP Times, Office of Mental Health Research and Training, School of Social Welfare, University of Kansas, (May 2013).
- Institute of Medicine (2001). *Crossing the Quality Chasm.* Washington, DC: National Academy of Science.
- Institute of Medicine (2006). *Improving the Quality of Health Care for Mental and Substance-Use Conditions*. Washington, DC: National Academy of Science.
- Humphreys, K., Wing, S., McCarty, D., Chappel, J., Gallant, L., Haberle, B., et al. (2004). Self-help organizations for alcohol and drug problems: toward evidence-based practice and policy. *Journal of Substance Abuse Treatment*, *26*, 151-158.

- Substance Abuse and Mental Health Services Administration, *Building Bridges: People in Recovery from Addictions and Mental Health Problems in Dialogue*. HHS Publication No. (SMA) 12-4680. Rockville, MD: Substance Abuse and Mental Health Services Administration (2012).
- Gruber, K.J., & Fleetwood, T.W. (2004). In-home continuing care services for substance use affected families. *Substance Use & Misuse*, *39*, 1370-1403.
- Ptasznik, A (2011). The person in Personal Medicine: Moving consumers from periphery to center of decision making. Journal of Addiction and Mental Health, Spring, 14:3.
- Torrey WC, Drake RE (2010). Practicing shared decision making in the outpatient psychiatric care of adults with severe mental illnesses: redesigning care for the future. Community Mental Health Journal, 46(5):433-40.
- Brown, S. & Lewis, V. (1998). *The alcoholic family in recovery: a developmental model.* New York, NY: Guilford Press.
- Laudet, A.B., Savage, R., & Mahmood, D. (2002). Pathways to long-term recovery: A preliminary investigation. *Journal of Psychoactive* Drugs, 34, 305-311.

- Curtis LC, Wells SM, Penney DJ, Ghose SS, Mistler LA, Mahone IH, Delphin-Rittmon M, del Vecchio P, Lesko S. (2010). Pushing the envelope: shared decision making in mental health. Psychiatric Rehabilitation Journal, 34(1):14-22.
- Drake, R.E., Deegan, P.E., & Rapp, C. (2010). The promise of shared decision making in mental health. Psychiatric Rehabilitation Journal, 34(1):7-13.
- Drake, R.E., Deegan, P.E., Woltmann, E., Haslett, W., Drake, T., & Rapp, C. (2010). Comprehensive electronic decision support systems. Psychiatric Services, 61:714–717.
- Humphreys, K., Moos, R.H., & Finney, J.W. (1995). Two pathways out of drinking problems without professional treatment. Addiction Behaviors, 20, 427-441.
- Jason, L.A., Olson, B.D., Ferrari, J.R., & Lo Sasso, A.T. (2006). Communal housing settings enhance substance abuse recovery. American Journal of Public Health, 96 (10), 1727-1729.
- The myth of recovery from mental illness, David Whitwell (1999), British Journal Psychiatric Bulletin
 - http://pb.rcpsych.org/content/23/10/621

- Deborah Mountain, Premal J. Shah (Jun 2008). Editorial: Recovery and the medical model. Advances in Psychiatric Treatment, 14 (4) 241-244.
- Jason, L.A., Davis, M.I., & Ferrari, J.R., (2007). The need for substance abuse after-care: Longitudinal analysis of Oxford House. *Addiction Behaviors*, *32*, 803-818.
- Jason, L.A., Davis, M.I., Ferrari, J.R., & Bishop, P.D. (2001). Oxford House: A review of research and implications for substance abuse recovery and community research. *Journal of Drug Education*, *31*, 1-27.
- Jason, L.A., Olson, B.D., Ferrari, J.R., & Lo Sasso, A.T. (2006). Communal housing settings enhance substance abuse recovery. *American Journal of Public Health,* 96 (10), 1727-1729.
- Scott, C.K., Dennis, M.L., & Foss, M.A. (2005). Utilizing recovery management checkups to shorten the cycle of relapse, treatment reentry, and recovery. *Drug and Alcohol Dependence*, 78, 325-338.

Recovery-Oriented System of Care (ROSC)

Donald Hume, Lead Support Specialist
Molina Health Care NM

What is ROSC?


Recovery-Oriented System of Care (ROSC) builds framework for a system *promoting:*

- ✓ recovery
- ✓ improved health, wellness
- ✓ better quality of life



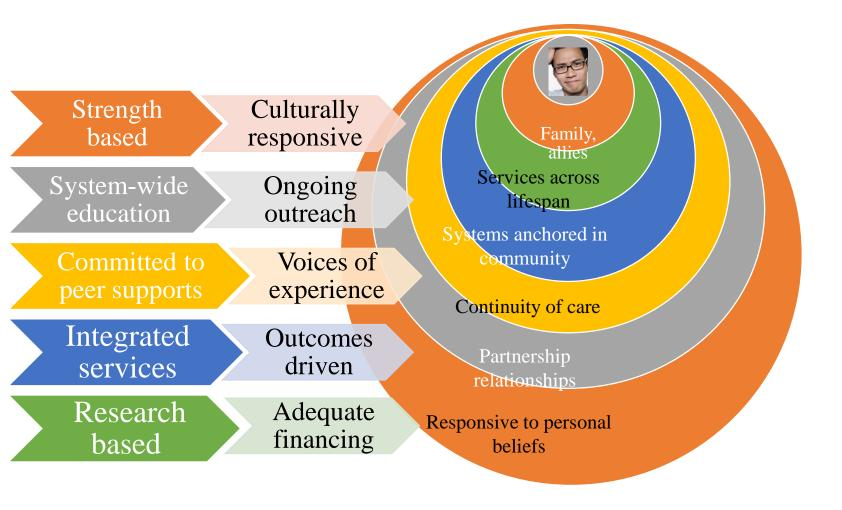


Recovery-Oriented System of Care

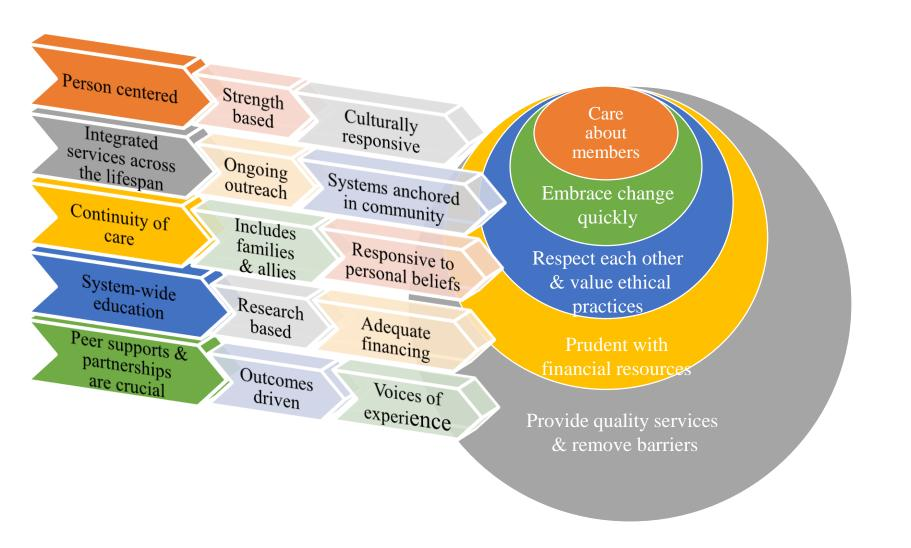


Source: SAMHSA ROSC Guide 2010

17 Elements of ROSC



Core Values, Recovery System Align



Recovery-Oriented System of Care

ROSC INTEGRATED INTO HEALTHCARE



The Consumers

- ✓ Communities
 - ➤ Where consumers live
 - ➤ Of choice: recovery, religious/spiritual, mental health
- ✓ Consumers
- ✓ Families:
 - ➤ Of origin or foster family
 - ➤ Of choice

Meet them where they're at to *develop trusting* relationship



Community Consumer Family



Services & Supports



Recovery will happen with









Each community is unique in wha





Services & Support

Peer Support Traditional Healing

Housing / **Transportation Child Care**

Alcohol / Drug

In / Out Patient

Mental Health

Health care

Financial

Educational

Spiritual

Self Help

12 Step

Vocational Rehab.

Community **Support**

Core Services Agency

Care Coordination

Helps Consumers:

- ✓ Get lives on track
- ✓ Slowly rejoin community
- ✓ Sustain long-term recovery
- ✓ Take responsibility for lives





Services and supports obtained in timely, efficient manner







Improved Quality of Life

There are many paths to recovery.

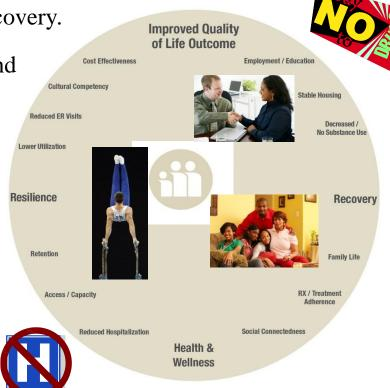
Recovery is self-directed and

Person-centered.



Consumer recovers.





ROSC's 12 Guiding Principles

Recovery <u>Is</u>:



Many Paths



Self-Directed & Empowering



Recognizing Need for Change



Holistic



Cultural Dimensions



Health & Wellness

ROSC's 12 Guiding Principles

Recovery <u>Is</u>:



Hope & Gratitude



Healing & Self-Redefinition



Transcending Shame



Support by Peers, Allies



Rejoining Community



Reality

ROSC Path to Recovery



✓ Person-centered

to

- > health
- > quality of life
 - > wellness





What's in it for Consumers?



Improved Quality of Life Recovery:

Journey of healing, transformation enabling person to live meaningful life in a community & strive to achieve his or her fullest potential



Ability to face life with a sense of mastery, competency & engagement after adversity



Health & Wellness

The ability to maintain a quality of life worth living





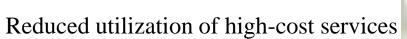


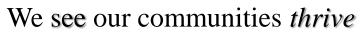
Conclusions

Consumers improve their quality of life















Recovery Oriented System of Care (ROSC) on the ground for the people we serve

Adán Carriaga, LADAC, Molina Healthcare

Recovery Resources

Know the NM Populations: This knowledge is pivotal to understand how culture affects the Recovery Process, as shown by the literature on the subject.

U.S. Census Male Female	Colfax County 50.1% 49.9%	12,997	(Population Estimates July 1, 2015)
Median age	47.6	\$32,380	(Medium Household Income)
Hispanic immigrants	48.6%	NM old fa	nmilies (1600's +)1 st generation – 2 nd generation - new
	Traditional Healing	Mexika m	edicine; promatora, curandera
	Treatments	Mainstrea	am treatment modalities; 12 step programs
	Faith Based	Counselin	g, Catholic, Christian, Muslim etc
White (non-Hispanic/latino)	47.9%	Born in N	M or New to the State
	Treatments	Mainstrea	am treatment modalities
	Faith Based	Counselin	ng, Christian, Catholic etc
African Americans	0.3%	New Mex	ico - City, Rural
	Treatments	Mainstrea	am Treatment Modalities; 12 step programs
	Faith Based	Counselin	ng, Catholic, Christian, Muslim, etc
Native American	0.8%	Diné, Che	erokee, Sioux
	Traditional Healing Treatments		preference, Medicine Man, faith based, – traditional am treatment modalities; 12 step programs
	Faith-Based	Counselin	g, Catholic, Christian, Muslim etc

STAY INVOLVED WITH, TRENDS AND REASEARCH IN YO	UR COMMUNITIES AND STATE:	Colfax County
Colfax County	Health Council	
Out of County Long Term Programs		Recovery
Precious Gifts	Albuquerque (women)	Resources
Oxford House	Albuquerque (men and women)	Resources
NM Men Recovery Academy	Los Lunas (corrections P&P)	
 NM Women's Recovery Academy (corrections P&P) 	Albuquerque (corrections P&P)	
Step up Sober Living Home	Alamogordo (women)	575-615-9276
• Devotions	Alamogordo (women)	575-434-8804
House of Hope	Alamogordo (men &women)	575-439-6585
Opportunity Center	Hobbs	575-391-8873
Villa Esperanza	Carlsbad (men and women)	575-885-1689
 NM Men Recovery Academy (corrections P&P) 	Los Lunas	
 NM Women's Recovery Academy (corrections P&P) 	Albuquerque	
Out of County Faith Based Long Term Programs (Statew	vide Referrals)	
Salvation Army	Albuquerque	505-242-3112
Peaceful Habitation	Albuquerque	505-440-5937
 Adult and Teen Challenge 	Clayton (48-bed men's facility)	505-280-4920
	Tijeras (25 women)	505-280-4920
Life House	Carlsbad (12 men)	575-725-3245
Behavioral Health, Substance Abuse, Health Services a	nd Social Services Data Links:	
 New Mexico Substance Abuse Epidemiology Profile 	http://www.nmhealth.org/publ	ication/view/data/474/
 Health Highlight Report (Colfax County) https://ibis.health.state.nm.us/community/h 	nighlight/profile/DrugOverdoseDt	h.Cnty/GeoCnty/7.html
 YRRS (Substance Abuse Report by County) 	http://youthrisk.org/	

Recovery Resources

Recovery Resources (Medicaid and non-Medicaid)

I will review several treatment modalities in terms of their cultural relevancy and availability, specifically for Colfax county. I will comment on difficulties and gaps in need for SUD intervention. This is the conclusion of our spill on Recovery and we want it to be focused on the issues that consumers/clients/program participants/returning citizens and providers encounter on a daily basis.

State and Locally Government funded— Alcohol and/or Drug Detox and Treatment

Santa Fe, NM	505-476-9265
ent Referrals	
Albuquerque, Detox and Tx	505-841-8978
Roswell - IOP	575-347-3400
Farmington, 31 day Tx	575 347-3400
Silver City, 28 day Tx	(575-537-3302
Raton	575-445-2754
Raton, First Methodist	575-445-3265
Raton, Holy Trinity Episcopal	575-445-9884
Taos	575-758-5857
Taos- Mobile Wellness Unit	505-367-3500
<u> </u>	Albuquerque, Detox and Tx Roswell - IOP Farmington, 31 day Tx Silver City, 28 day Tx Raton Raton, First Methodist Raton, Holy Trinity Episcopal

- Idsa, D. (2007). Cultural competency and recovery within diverse populations, Psychiatric Rehabilitation Journal, 31 (1), 49.
- Jacobson, N. & Farah, D. (2012). Recovery through the lens of cultural diversity, Psychiatric Rehabilitation Journal, 35 (4), 333
- New Zealand Government, Mental Health Commission (2001)
 Recovery competencies for New Zealand mental health workers, 1-7 and 87-91.
- O'Hagan, M., (2004). Recovery in New Zealand: Lessons for Australia? The Australian e-Journal for the Advancement of Mental Health, 3 (1), 5-7.

Resources for Challenging Cases

PCSS-MAT

Providers Clinical Support System for Medication Assisted Treatment http://pcssmat.org/

ECHO

Integrated Addictions and Psychiatry Clinic http://echo.unm.edu/nm-teleecho-clinics/integrated-addiction-and-psychiatry-clinic/

Buprenorphine Waiver Training

- Waiver is required for office based treatment of opioid use disorders
- Training is available through:
 - ASAM (American Society of Addiction medicine)
 http://www.asam.org/education/live-online-cme/buprenorphine-course
 - 8 hour online course (\$199) also blended and in person courses
 - PCSS-MAT -blended and in person courses
 - ECHO –in person courses TBA (always holds a course in July)

Thank you to these content contributors

Gray Clarke, MD
Daniel Duhigg, DO, MBA
Steven Jenkusky, MD
Mariam Komaromy, MD, FACP
Tiffany Pendleton, DO
Paul Romo, MD

Thank you to these organizations

Molina Healthcare
New Mexico Behavioral Health Collaborative
Consortium for Behavioral Health Training and Research
New Mexico Hospital Association
Presbyterian Health Services
UNM Hospitals
UNM Project ECHO
UNM Department of Psychiatry and Behavioral Sciences



Reporting Period		through		T		
MCO Name		unougn		1		
Report Run Date						
				_		
Please note all available CPT, HCPCS, CDT, Revenue and Services Codes are provided in the instructions for this re	port.					
PROGRAM AREA LEVEL - TOTAL BH - ALL CATEGORIES - ALL AGES						
Total Number of Unduplicated Members Receiving Service at Program Level (BH)	Quarter 1	Quarter 2	Quarter 3	Quarter 4	YTD	
Total Dollar Amount All Service Categories at Program Level (BH)	\$ 0	\$ 0	\$ 0	\$ 0	•	0
Total Donal Allouit All Gervice Categories at Program Level (Dri)	9 0	9 0	9	Ψ	9	U
PROGRAM AREA LEVEL - TOTAL BH - ALL CATEGORIES - AGE BREAKDOWN			Quarter 1			
	Under 18	18-20	21-64	65+	Total	
Total Number of Unduplicated Members Receiving Service at Program Level (BH)	\$ 0	S 0	S 0	\$ 0	s	0
Total Dollar Amount All Service Categories at Program Level (BH)	\$ 0	\$ 0	\$ 0	3 0	3	U
INPATIENT SERVICES CATEGORY						
Inpatient Hospitalization - Psychiatric Free Standing or Psych. Unit-Facility Charges			Quarter 1			
Revenue Code: 0114, 0124, 0134, 0144, 0154, 0204	Under 18	18-20	21-64	65+	Total	
Total Number of Unduplicated Members Receiving Service						
Total Number of Services (Per Diem)	ND	ND	ND	ND	0 ND	
Per Diem Per Client Receiving Service Total Dollar Amount for Service(s)	NU	ND	NU	ND	e ND	0
Total Dullar Alliquit for Service(5)	1				ų.	- 0
Inpatient Hospital Care - PH Services Performed by a BH Practitioner			Quarter 1			
CPT: 99221, 99222, 99223, 99231, 99232, 99233, 99234, 99235, 99236	Under 18	18-20	21-64	65+	Total	
Total Number of Unduplicated Members Receiving Service						
Total Number of Services (Hour)		110	110		0	
Hour Per Client Receiving Service Total Dollar Amount for Service(s)	ND	ND	ND	ND	ND	0
Total Dollar Almount for Service(s)				l .	3	U
Initial Inpatient Consultations - PH Services Performed by a BH Practitioner			Quarter 1			
CPT: 99251, 99252, 99253, 99254, 99255	Under 18	18-20	21-64	65+	Total	
Total Number of Unduplicated Members Receiving Service						
Total Number of Services (Hour)					0	
Hour Per Client Receiving Service Total Dollar Amount for Service(s)	ND	ND	ND	ND	ND S	0
						U
Initial Observation Care, Per Day – PH Services Performed by a BH Practitioner			Quarter 1			
CPT: 99217, 99218, 99219, 99220	Under 18	18-20	Quarter 1 21-64	65+	Total	
CPT: 99217, 99218, 99219, 99220 Total Number of Unduplicated Members Receiving Service	Under 18	18-20		65+		
CPT: 99217, 99218, 99219, 99220 Total Number of Unduplicated Members Receiving Service Total Number of Services (Per Diem)			21-64		0	
CPT: 99217, 99218, 99219, 99220 Total Number of Unduplicated Members Receiving Service Total Number of Services (Per Diam) Per Diem Per Client Receiving Service	Under 18	18-20 ND		65+ ND		0
CPT: 99217, 99218, 99219, 99220 Total Number of Unduplicated Members Receiving Service Total Number of Services (Per Diem)			21-64		0 ND	0
CPT: 99217, 99218, 99219, 99220 Total Number of Unduplicated Members Receiving Service Total Number of Services (Per Diam) Per Diem Per Client Receiving Service			21-64 ND		0 ND	0
CPT: 99217, 99218, 99219, 99220 Total Number of Unduplicated Members Receiving Service Total Number of Services (Per Diem) Per Diem Per Cleim Receiving Service Total Dollar Amount for Service(s)	ND	ND	21-64 ND Quarter 1	ND	0 ND \$	0
CPT: 99217, 99218, 99219, 99220 Total Number of Undurinized Members Receiving Service Total Number of Services (Per Diem) Per Diem Per Clean Receiving Service Total Dollar Amount for Service(s) Inpatient Professional Services - Nursing Facility PH Services Performed by a BH Practitioner CPT: 99304, 99305, 99306, 99307, 99308, 99309, 99310			21-64 ND		0 ND	0
CPT: 99217, 99218, 99219, 99220 Total Number of Unduplicated Members Receiving Service Total Number of Services (Per Diem) Per Diem Per Cleim Receiving Service Total Dollar Amount for Service(s) Inpatient Professional Services - Nursing Facility PH Services Performed by a BH Practitioner CPT: 99304, 99305, 99306, 99307, 99308, 99309, 99310 Total Number of Unduplicated Members Receiving Service	ND	ND	21-64 ND Quarter 1	ND	0 ND \$	0
CPT: 99217, 99218, 99219, 99220 Total Number of Undurleicated Members Receiving Service Total Number of Services (Per Diem) Per Diem Per Clern Recolving Service Total Dollar Amount for Service(s) Total Dollar Amount for Service(s) Inpatient Professional Services - Nursing Facility PH Services Performed by a BH Practitioner CPT: 99304, 99305, 99306, 99307, 99308, 99309, 99310 Total Number of Unduplicated Members Receiving Service Total Number of Services (Nour)	ND Under 18	ND 18-20	21-64 ND Quarter 1 21-64	ND 65+	0 ND \$	0
CPT: 99217, 99218, 99219, 99220 Total Number of Undupleated Members Receiving Service Total Number of Services (Per Diam) Per Diem Per Cleim Receiving Service Total Dollar Amount for Service(s) Inpatient Professional Services - Nursing Facility PH Services Performed by a BH Practitioner CPT: 99304, 99305, 99306, 99307, 99308, 99309, 99310 Total Number of Undupleated Members Receiving Service Total Number of Services (Hour) Hour Per Cleim Receiving Service	ND	ND	21-64 ND Quarter 1	ND	0 ND \$	
CPT: 99217, 99218, 99219, 99220 Total Number of Undurleicated Members Receiving Service Total Number of Services (Per Diem) Per Diem Per Clern Recolving Service Total Dollar Amount for Service(s) Total Dollar Amount for Service(s) Inpatient Professional Services - Nursing Facility PH Services Performed by a BH Practitioner CPT: 99304, 99305, 99306, 99307, 99308, 99309, 99310 Total Number of Unduplicated Members Receiving Service Total Number of Services (Nour)	ND Under 18	ND 18-20	21-64 ND Quarter 1 21-64	ND 65+	0 ND \$	0
CPT: 99215, 99219, 99220 Total Number of Unduplicated Members Receiving Service Total Number of Services (Per Diem) Per Diem Per Client Receiving Service Total Total Amount for Service(s) Inpatient Professional Services - Nursing Facility PH Services Performed by a BH Practitioner CPT: 99304, 99305, 99306, 99307, 99308, 99309, 99310 Total Number of Unduplicated Members Receiving Service Total Number of Services (Nour) Hour Per Client Receiving Service Total Dollar Amount for Service(s)	ND Under 18	ND 18-20	21-64 ND Quarter 1 21-64 ND	ND 65+	0 ND \$	
CPT: 99215, 99216, 99220 Total Number of Unduplicated Members Receiving Service Total Number of Unduplicated Members Receiving Service Total Number of Services (Per Diem) Per Diem Per Client Receiving Service Total Dollar Amount for Service(s) Inpatient Professional Services - Nursing Facility PH Services Performed by a BH Practitioner CPT: 99304, 99305, 99305, 99306, 99307, 99308, 99309 Total Number of Unduplicated Members Receiving Service Total Number of Services (Hour) Hour Per Client Receiving Service Total Dollar Amount for Service(s) Room and Board - Psych. Awaiting Placement (DAP) - Free Standing or Psych. Unit	ND Under 18	ND 18-20 ND	21-64 ND Quarter 1 21-64 ND Quarter 1 Quarter 1	ND	O ND S Total O ND S	
CPT: 99217, 99218, 99219, 99220 Total Number of Unduplicated Members Receiving Service Total Number of Services (Per Diam) Per Diem Per Client Receiving Service Total Dellar Amount for Service(s) Impatient Professional Services - Nursing Facility PH Services Performed by a BH Practitioner CPT: 99304, 99305, 99306, 99307, 99308, 99309 Intollar Mumber of Unduplicated Members Receiving Service Total Number of Services (Hour) Hour Per Calma Receiving Service Total Number of Services (Hour) Hour Per Calma Receiving Service Total Pumber of Services (Hour) Soor Per Calma Receiving Service Total Pumber of Services (Hour) Room and Board - Psych, Awaiting Placement (DAP) - Free Standing or Psych, Unit Revenue Code: 0195	ND Under 18	ND 18-20	21-64 ND Quarter 1 21-64 ND	ND 65+	0 ND \$	
CPT: 99217, 99218, 99219, 99220 Total Number of Unduplicated Members Receiving Service Total Number of Unduplicated Members Receiving Service Total Dollar Amount for Services (Per Diem) Per Diem Per Client Receiving Service Total Dollar Amount for Services • Nursing Facility PH Services Performed by a BH Practitioner CPT: 99304, 99305, 99305, 99306, 99307, 99308, 99309 Total Number of Unduplicated Members Receiving Service Total Number of Services (Hour) Hour Per Client Receiving Service Total Dollar Amount for Service(s) Room and Board - Psych. Awaiting Placement (DAP) - Free Standing or Psych. Unit Revenue Code: 0169 Total Number of Unduplicated Members Receiving Service	ND Under 18	ND 18-20 ND	21-64 ND Quarter 1 21-64 ND Quarter 1 Quarter 1	ND	Total O ND S Total Total Total	
CPT: 99217, 99218, 99219, 99220 Total Number of Unduplicated Members Receiving Service Total Number of Services (Per Diam) Per Diem Per Client Receiving Service Total Dellar Amount for Service(s) Inpatient Professional Services - Nursing Facility PH Services Performed by a BH Practitioner CPT: 99304, 99305, 99306, 99307, 99308, 99309 Total Number of Unduplicated Members Receiving Service Total Number of Unduplicated Members Receiving Service Total Number of Services (Hour) Pace The Receiving Service Total Total Pollar Amount for Service(s) Room and Board - Psych. Awaiting Placement (DAP) - Free Standing or Psych. Unit Revenue Code: 9169 Total Number of Services (Poll) Total Number of Services (Services Total Number of Services Total Number of Services (Total Number of Services (Pollim)	ND Under 18 ND Under 18	ND 18-20 ND 18-20	21-64 ND Quarter 1 21-64 ND Ouarter 1 21-64	ND 65+	Total Total O ND S Total O ND S	
CPT: 99217, 99218, 99219, 99220 Total Number of Unduplicated Members Receiving Service Total Number of Unduplicated Members Receiving Service Total Dollar Amount for Services (Per Diem) Per Diem Per Client Receiving Service Total Dollar Amount for Services - Nursing Facility PH Services Performed by a BH Practitioner CPT: 99304, 99305, 99305, 99306, 99307, 99308, 99309 Total Number of Unduplicated Members Receiving Service Total Number of Services (Hour) Hour Per Client Receiving Service Total Dollar Amount for Service(s) Room and Board - Psych. Awaiting Placement (DAP) - Free Standing or Psych. Unit Revenue Code: 0169 Total Number of Unduplicated Members Receiving Service Total Number of Unduplicated Members Receiving Service Total Number of Unduplicated Members Receiving Service Total Number of Services (Per Diem) Per Diem Per Client Receiving Service	ND Under 18	ND 18-20 ND	21-64 ND Quarter 1 21-64 ND Quarter 1 Quarter 1	ND	Total O ND S Total Total Total	
CPT: 99217, 99218, 99219, 99220 Total Number of Unduplicated Members Receiving Service Total Number of Services (Per Diam) Per Diem Per Client Receiving Service Total Dellar Amount for Service(s) Inpatient Professional Services - Nursing Facility PH Services Performed by a BH Practitioner CPT: 99304, 99305, 99306, 99307, 99308, 99309 Total Number of Unduplicated Members Receiving Service Total Number of Unduplicated Members Receiving Service Total Number of Services (Hour) Pace The Receiving Service Total Total Pollar Amount for Service(s) Room and Board - Psych. Awaiting Placement (DAP) - Free Standing or Psych. Unit Revenue Code: 9169 Total Number of Services (Poll) Total Number of Services (Services Total Number of Services Total Number of Services (Total Number of Services (Pollim)	ND Under 18 ND Under 18	ND 18-20 ND 18-20	21-64 ND Quarter 1 21-64 ND Ouarter 1 21-64	ND 65+	Total Total O ND S Total O ND S	
CPT: 99217, 99218, 99219, 99220 Total Number of Unduplicated Members Receiving Service Total Number of Unduplicated Members Receiving Service Total Dollar Amount for Service(s) Inpatient Professional Services - Nursing Facility PH Services Performed by a BH Practitioner CPT: 99304, 99305, 99306, 99307, 99308, 99309, 99310 Total Number of Unduplicated Members Receiving Service Total Number of Services (Hour) House Fer Clemt Receiving Service Total Dollar Amount for Service(s) Room and Board - Psych, Awaiting Placement (DAP) - Free Standing or Psych, Unit Revenue Code: 0199 Total Number of Unduplicated Members Receiving Service Total Number of Services (PS) Total Number of Unduplicated Members Receiving Service Total Dollar Amount for Service(s)	ND Under 18 ND Under 18	ND 18-20 ND 18-20	21-64 ND Ouarter 1 21-64 ND Ouarter 1 21-64 ND Ouarter 1 21-64 ND ND	ND 65+	Total Total O ND S Total O ND S	
CPT: 99217, 99218, 99219, 99220 Total Number of Unduplicated Members Receiving Service Total Number of Unduplicated Members Receiving Service Total Discourage (Per Dism) Per Diem Per Client Receiving Service Total Dollar Amount for Service(s) Inpatient Professional Services - Nursing Facility PH Services Performed by a BH Practitioner CPT: 99304, 99305, 99305, 99306, 99307, 99308, 99309 Total Number of Unduplicated Members Receiving Service Total Number of Services (Hour) Hour Per Client Receiving Service Total Dollar Amount for Service(s) Room and Board - Psych. Awaiting Placement (DAP) - Free Standing or Psych. Unit Revenue Code: 0169 Total Number of Unduplicated Members Receiving Service Total Number of Unduplicated Members Receiving Service Total Number of Unduplicated Members Receiving Service Total Dollar Amount for Service(s) Hospital Discharge Services - PH Service Performed by BH Provider	ND Under 18 ND Under 18	ND 18-20 ND ND ND	21-64 ND Quarter 1 21-64 ND Quarter 1 21-64 ND Quarter 1 Quarter 1 Quarter 1 Quarter 1	ND ND ND ND ND	0 ND S Total 0 ND S S S S S S S S S S S S S S S S S S	
CPT: 99215, 99216, 99219, 99220 Total Number of Unduplicated Members Receiving Service Total Number of Unduplicated Members Receiving Service Total Dellar Amount for Service(s) Inpatient Professional Services - Nursing Facility PH Services Performed by a BH Practitioner CPT: 99304, 99305, 99306, 99307, 99308, 99309 Inpatient Professional Services - Nursing Facility PH Services Performed by a BH Practitioner CPT: 99304, 99305, 99306, 99307, 99308, 99309 Inpatient Professional Services (Hour) House Fer Claim Receiving Service Total Number of Services (Hour) House Fer Claim Receiving Service Total Dollar Amount for Service(s) Room and Board - Psych, Avraiting Placement (DAP) - Free Standing or Psych, Unit Revenue Code: 9199 Total Number of Unduplicated Members Receiving Service Total Dumber of Services (PD Gervices (PD Gervices) Per Diem Per Client Receiving Service Total Dollar Amount for Service(s) Hospital Discharge Services - PH Service Performed by BH Provider CPT: 99238, 99239	ND Under 18 ND Under 18	ND 18-20 ND 18-20	21-64 ND Ouarter 1 21-64 ND Ouarter 1 21-64 ND Ouarter 1 21-64 ND ND	ND 65+	Total Total O ND S Total O ND S	
CPT: 99217. 99218. 99219. 99220 Total Number of Unduplicated Members Receiving Service Total Number of Unduplicated Members Receiving Service Total Diana Amount for Service(s) Inpatient Professional Services - Nursing Facility PH Services Performed by a BH Practitioner CPT: 99304, 99305, 99305, 99306, 99307, 99308, 99309 99310 Total Number of Unduplicated Members Receiving Service Total Number of Services (Hour) Hour Per Client Receiving Service Total Diana Amount for Service(s) Room and Board - Psych. Awaiting Placement (DAP) - Free Standing or Psych. Unit Revenue Code: 0169 Total Number of Unduplicated Members Receiving Service Total Number of Unduplicated Members Receiving Service Total Number of Unduplicated Members Receiving Service Total Number of Services (Per Diem) Per Diem Per Client Receiving Service Total Dollar Amount for Service(s) Hospital Discharge Services - PH Service Performed by BH Provider CPT: 99338, 99239	ND Under 18 ND Under 18	ND 18-20 ND ND ND	21-64 ND Quarter 1 21-64 ND Quarter 1 21-64 ND Quarter 1 Quarter 1 Quarter 1 Quarter 1	ND ND ND ND ND	0 ND S Total 0 ND S Total 1 Total 1 ND S Tot	
CPT: 99217, 99218, 99219, 99220 Total Number of Unduplicated Members Receiving Service Total Number of Unduplicated Members Receiving Service Total Dellar Amount for Service(s) Inpatient Professional Services - Nursing Facility PH Services Performed by a BH Practitioner CPT: 99304, 99305, 99306, 99307, 99308, 99309 Inpatient Professional Services - Nursing Facility PH Services Performed by a BH Practitioner CPT: 99304, 99305, 99306, 99307, 99308, 99309 Total Number of Unduplicated Members Receiving Service Total Number of Services (Hour) Hour Per Claim Receiving Service Total Dellar Amount for Service(s) Recense Code: 9130 Revenue Code: 9130 Revenue Code: 9130 Per Diem Per Client Receiving Service Total Dellar Amount for Service (PDP) Per Diem Per Client Receiving Service Total Dellar Amount for Service (PDP) Per Diem Per Client Receiving Service Total Dollar Amount for Service(s) Hospital Discharge Services - PH Service Performed by BH Provider CPT: 99238, 99239 Total Number of Unduplicated Members Receiving Service Total Number of Services (PDP)	ND Under 18 ND Under 18 Under 18 Under 18	ND 18-20 ND 18-20 ND 18-20 ND ND	21-64 ND Ouarter 1 21-84 ND Quarter 1 21-64 ND Quarter 1 21-64	ND 65+ ND 65+	0 ND S Total 0 ND S Total 0 ND S Total 0 ND S ND	
CPT: 99217. 99218. 99219. 99220 Total Number of Unduplicated Members Receiving Service Total Number of Unduplicated Members Receiving Service Total Dian Amount for Services (Per Diam) Per Diem Per Client Receiving Service Total Dollar Amount for Services • Nursing Facility PH Services Performed by a BH Practitioner CPT: 99304. 99305. 99305. 99305. 99305. 99306. 99307. 99308. 99309. Total Number of Unduplicated Members Receiving Service Total Number of Services (Hour) Hour Per Client Receiving Service Total Dollar Amount for Service(s) Room and Board - Psych. Awaiting Placement (DAP) - Free Standing or Psych. Unit Revenue Code: 0169 Total Number of Unduplicated Members Receiving Service Total Number of Unduplicated Members Receiving Service Total Number of Unduplicated Members Receiving Service Total Number of Services (Per Diam) Per Diem Per Client Receiving Service Total Dollar Amount for Service(s) Hospital Discharge Services - PH Service Performed by BH Provider CPT: 99238, 99239 Total Number of Services (Hour) Hour Per Client Receiving Service Total Number of Receiving Service Total Number of Receiving Services - PH Service Performed by BH Provider CPT: 99238, 99239 Total Number of Services (Hour)	ND Under 18 ND Under 18	ND 18-20 ND ND ND	21-64 ND Quarter 1 21-64 ND Quarter 1 21-64 ND Quarter 1 Quarter 1 Quarter 1 Quarter 1	ND ND ND ND ND	0 ND S Total 0 ND S Total 1 Total 1 ND S Tot	
CPT: 99217, 99218, 99219, 99220 Total Number of Unduplicated Members Receiving Service Total Number of Unduplicated Members Receiving Service Total Dellar Amount for Service(s) Inpatient Professional Services - Nursing Facility PH Services Performed by a BH Practitioner CPT: 99304, 99305, 99306, 99307, 99308, 99309 Inpatient Professional Services - Nursing Facility PH Services Performed by a BH Practitioner CPT: 99304, 99305, 99306, 99307, 99308, 99309 Total Number of Unduplicated Members Receiving Service Total Number of Services (Hour) Hour Per Claim Receiving Service Total Dellar Amount for Service(s) Recense Code: 9130 Revenue Code: 9130 Revenue Code: 9130 Per Diem Per Client Receiving Service Total Dellar Amount for Service (PDP) Per Diem Per Client Receiving Service Total Dellar Amount for Service (PDP) Per Diem Per Client Receiving Service Total Dollar Amount for Service(s) Hospital Discharge Services - PH Service Performed by BH Provider CPT: 99238, 99239 Total Number of Unduplicated Members Receiving Service Total Number of Services (PDP)	ND Under 18 ND Under 18 Under 18 Under 18	ND 18-20 ND 18-20 ND 18-20 ND ND	21-64 ND Ouarter 1 21-84 ND Quarter 1 21-64 ND Quarter 1 21-64	ND 65+ ND 65+	0 ND S Total 0 ND ND ND ND ND ND	0
CPT: 99215, 99216, 99219, 99220 Total Number of Vanutices (Per Diam) Per Diem Per Client Receiving Services Total Dellar Amount for Service(s) Inpatient Professional Services - Nursing Facility PH Services Performed by a BH Practitioner CPT: 99304, 99305, 99306, 99307, 99308, 99309, 99310 Total Number of Unduplicated Members Receiving Service Total Number of Vanutices (Hour) Hour Per Client Receiving Services Total Dellar Amount for Service(s) Room and Board - Psych. Awaiting Placement (DAP) - Free Standing or Psych. Unit Revenue Code: 0169 Total Number of Unduplicated Members Receiving Service Total Number of Services (Per Diem) Per Diem Per Client Receiving Service Total Total Total Total Total Total Service (Per Diem) Per Diem Per Client Receiving Service Total Services (Per Diem) Per Diem Per Client Receiving Services - PH Service Performed by BH Provider CPT: 99238, 99239 Total Number of Linduplicated Members Receiving Service Total Number of Services - PH Service Performed by BH Provider CPT: 99238, 99239 Total Number of Linduplicated Members Receiving Service Total Dellar Amount for Service(s)	ND Under 18 ND Under 18 Under 18 Under 18	ND 18-20 ND 18-20 ND 18-20 ND ND	21-64 ND Ouarter 1 21-64 ND Quarter 1 21-64 ND Ouarter 1 21-64 ND ND Ouarter 1 And ND Ouarter 1 Ouarter 1 Ouarter 1 Ouarter 1 Ouarter 1	ND 65+ ND 65+	0 ND S Total 0 ND ND ND ND ND ND	0
CPT: 99215, 99216, 99219, 99220 Total Number of Varioses (Per Diam) Per Diam Per Client Receiving Service Total Dialar Amount for Services (Per Diam) Per Diam Per Client Receiving Service Total Dollar Amount for Service(s) Impatient Professional Services - Nursing Facility PH Services Performed by a BH Practitioner CPT: 99304, 99305, 99305, 99307, 99308, 99307 Total Number of Unduplicated Members Receiving Service Total Number of Services (Not) Total Per Client Receiving Service Total Dollar Amount for Service(s) Room and Board - Psych. Awaiting Placement (DAP) - Free Standing or Psych. Unit Revenue Code: 9169 Total Number of Vinduplicated Members Receiving Service Total Number of Services (Per Diam) Per Diam Per Client Receiving Service Total Number of Services (Per Diam) Per Diam Per Client Receiving Service Total Dollar Amount for Services (Per Diam) Per Diam Per Client Receiving Service Total Dollar Amount for Services (Per Diam) Per Diam Per Client Receiving Service CPT: 99236, 99239 Total Number of Receiving Service Total Dollar Amount for Services (Per Diam) Hospital Discharge Services - PH Service Performed by BH Provider CPT: 99236, 99239 Total Number of Receiving Service Total Dollar Amount for Service(s) Observation Room Free Standing or Psych. Unit	ND Under 18 ND Under 18 Under 18 ND Under 18	ND 18-20 ND 18-20 ND ND ND ND	21-64 ND Quarter 1 21-64 ND Quarter 1 21-64 ND Quarter 1 21-64 ND Quarter 1 21-64 Quarter 1 Quarter 1 Quarter 1	ND ND 65+ ND ND ND ND ND ND	Total	0
CPT: 99215, 99216, 99219, 99220 Total Number of Vanvices (Per Diam) Per Diem Per Client Receiving Services Total Dellar Amount for Service(s) Inpatient Professional Services - Nursing Facility PH Services Performed by a BH Practitioner CPT: 99304, 99305, 99306, 99307, 99308, 99309, 99310 Total Number of Unduplicated Members Receiving Service Total Number of Vanvices (Hour) Hour Per Client Receiving Services Total Dellar Amount for Service(s) Room and Board - Psych. Awaiting Placement (DAP) - Free Standing or Psych. Unit Revenue Code: 0169 Total Number of Unduplicated Members Receiving Service Total Number of Services (Per Diem) Per Diem Per Client Receiving Service Total	ND Under 18 ND Under 18 Under 18 Under 18	ND 18-20 ND 18-20 ND 18-20 ND ND	21-64 ND Ouarter 1 21-64 ND Quarter 1 21-64 ND Ouarter 1 21-64 ND ND Ouarter 1 And ND Ouarter 1 Ouarter 1 Ouarter 1 Ouarter 1 Ouarter 1	ND 65+ ND 65+	0 ND S Total 0 ND ND ND ND ND ND	0
CPT: 99215, 99216, 99219, 99220 Total Number of Services (Per Diam) Per Diam Per Client Receiving Service Total Dollar Amount for Service(s) Inpatient Professional Services - Nursing Facility PH Services Performed by a BH Practitioner CPT: 99304, 99305, 99305, 99305, 99305, 99309 Total Number of Unduplicated Members Receiving Service Total Number of Unduplicated Members Receiving Service Total Number of Services (Hour) Pace The Center Receiving Service Total Number of Services (Hour) Pace The Center Receiving Service Total Number of Services (Pour) Pace The Center Receiving Service Total Number of Services (Pour) Room and Board - Psych. Awaiting Placement (DAP) - Free Standing or Psych. Unit Revenue Code: 6169 Total Number of Unduplicated Members Receiving Service Total Number of Services (Pour) Per Diem Per Client Receiving Service Total Dellar Amount for Service(s) Hospital Discharge Services - PH Service Performed by BH Provider CPT: 99238, 99239 Total Number of Unduplicated Members Receiving Service Total Number of Services (Phour) Total Dollar Amount for Service(s) Observation Room Free Standing or Psych. Unit Revenue Code: 6762 Total Number of Unduplicated Members Receiving Service Total Dollar Amount for Service(s)	ND Under 18 ND Under 18 Under 18 ND Under 18	ND 18-20 ND 18-20 ND ND ND ND	21-64 ND Quarter 1 21-64 ND Quarter 1 21-64 ND Quarter 1 21-64 ND Quarter 1 21-64 Quarter 1 Quarter 1 Quarter 1	ND ND 65+ ND ND ND ND ND ND	Total	0
CPT: 99217. 99218. 99219. 99220 Total Number of Unduplicated Members Receiving Service Total Number of Unduplicated Members Receiving Service Total Dellar Amount for Service(s) Inpatient Professional Services - Nursing Facility PH Services Performed by a BH Practitioner CPT: 99304. 99305. 99306. 99307. 99308. 99309. 99310 Total Number of Unduplicated Members Receiving Service Total Number of Unduplicated Members Receiving Service Total Number of Services (Hour) Hour Per Client Receiving Service Total Dellar Amount for Service(s) Room and Board - Psych. Awaiting Placement (DAP) - Free Standing or Psych. Unit Revenue Code: 0169 Total Number of Unduplicated Members Receiving Service Total Number of Unduplicated Members Receiving Service Total Number of Unduplicated Members Receiving Service Total Number of Services (Per Diem) Per Diem Per Client Receiving Service Total Dellar Amount for Service(s) Total Dellar Amount for Service(s) Total Dellar Amount for Service(s) Total Sumber of Unduplicated Members Receiving Service Total Number of Services - PH Service Performed by BH Provider CPT: 99238, 99239 Total Number of Unduplicated Members Receiving Service Total Dellar Amount for Service(s) Observation Room Free Standing or Psych, Unit Revenue Code: 0762 Total Number of Services (PCD Dem)	ND Under 18 Under 18 ND Under 18 ND Under 18	ND 18-20 ND 18-20 ND 18-20 ND ND 18-20 ND ND	21-64 ND Ouarter 1 21-64 ND Quarter 1 21-64 ND Ouarter 1 21-64 ND Ouarter 1 21-64 AD Ouarter 1 21-64	85+ ND ND 65+ ND ND 65+	Total	0
CPT: 99215, 99216, 99219, 99220 Total Number of Services (Per Diam) Per Diam Per Client Receiving Service Total Dollar Amount for Service(s) Inpatient Professional Services - Nursing Facility PH Services Performed by a BH Practitioner CPT: 99304, 99305, 99305, 99305, 99305, 99309 Total Number of Unduplicated Members Receiving Service Total Number of Unduplicated Members Receiving Service Total Number of Services (Hour) Pace The Center Receiving Service Total Number of Services (Hour) Pace The Center Receiving Service Total Number of Services (Pour) Pace The Center Receiving Service Total Number of Services (Pour) Room and Board - Psych. Awaiting Placement (DAP) - Free Standing or Psych. Unit Revenue Code: 6169 Total Number of Unduplicated Members Receiving Service Total Number of Services (Pour) Per Diem Per Client Receiving Service Total Dellar Amount for Service(s) Hospital Discharge Services - PH Service Performed by BH Provider CPT: 99238, 99239 Total Number of Unduplicated Members Receiving Service Total Number of Services (Phour) Total Dollar Amount for Service(s) Observation Room Free Standing or Psych. Unit Revenue Code: 6762 Total Number of Unduplicated Members Receiving Service Total Dollar Amount for Service(s)	ND Under 18 ND Under 18 Under 18 ND Under 18	ND 18-20 ND 18-20 ND ND ND ND	21-64 ND Quarter 1 21-64 ND Quarter 1 21-64 ND Quarter 1 21-64 ND Quarter 1 21-64 Quarter 1 Quarter 1 Quarter 1	ND ND 65+ ND ND ND ND ND ND	Total	0



Please note all available CPT, HCPCS, CDT, Revenue and Services Codes are provided in the instructions f	or this rep				
PROGRAM AREA LEVEL - TOTAL BH - ALL CATEGORIES - ALL AGES					
Total Number of Unduplicated Members Receiving Service at Program Level (BH)					
Total Dollar Amount All Service Categories at Program Level (BH)					
			Quarter 2		
PROGRAM AREA LEVEL - TOTAL BH - ALL CATEGORIES - AGE BREAKDOWN	Under 18	18-20	21-64	65+	Total
otal Number of Unduplicated Members Receiving Service at Program Level (BH)	\$ 0	\$ 0	\$ 0	\$ 0	\$
otal Dollar Allibunt All Service Gategories at Program Level (Bri)	•	, v		, u	
NPATIENT SERVICES CATEGORY					
npatient Hospitalization – Psychiatric Free Standing or Psych. Unit-Facility Charges			Quarter 2	_	
tevenue Code: 0114, 0124, 0134, 0144, 0154, 0204 otal Number of Unduplicated Members Receiving Service	Under 18	18-20	21-64	65+	Total
otal Number of Services (Per Diem)					0
er Diem Per Client Receiving Service	ND	ND	ND	ND	ND S
otal Dollar Amount for Service(s)		+	+		\$
patient Hospital Care - PH Services Performed by a BH Practitioner			Quarter 2		
PT: 99221, 99222, 99223, 99231, 99232, 99233, 99234, 99235, 99236	Under 18	18-20	21-64	65+	Total
otal Number of Unduplicated Members Receiving Service					
otal Number of Services (Hour) our Per Client Receiving Service	ND	ND	ND	ND	0 ND
otal Dollar Amount for Service(s)	.,,	110	.,,,	1,0	\$
nitial Inpatient Consultations - PH Services Performed by a BH Practitioner			Quarter 2		
PT: 99251, 99252, 99253, 99254, 99255 otal Number of Unduplicated Members Receiving Service	Under 18	18-20	21-64	65+	Total
otal Number of Ondupilcated Members Receiving Service otal Number of Services (Hour)					0
our Per Client Receiving Service	ND	ND	ND	ND	ND
otal Dollar Amount for Service(s)					\$
itial Observation Care, Per Day – PH Services Performed by a BH Practitioner			Quarter 2		
PT: 99217, 99218, 99219, 99220 otal Number of Unduplicated Members Receiving Service	Under 18	18-20	21-64	65+	Total
otal Number of Services (Per Diem)					0
er Diem Per Client Receiving Service	ND	ND	ND	ND	ND \$
otal Dollar Amount for Service(s)		+		+	\$
patient Professional Services - Nursing Facility PH Services Performed by a BH Practitioner PT: 99304, 99305, 99306, 99307, 99308, 99309, 99310	Under 18	18-20	Quarter 2 21-64	65+	Total
otal Number of Unduplicated Members Receiving Service	Crider 10	10-20	21-04	03+	Total
otal Number of Services (Hour)					0
our Per Client Receiving Service otal Dollar Amount for Service(s)	ND	ND	ND	ND	ND S
coom and Board - Psych, Awaiting Placement (DAP) - Free Standing or Psych, Unit			Quarter 2		
evenue Code: 0169	Under 18	18-20	21-64	65+	Total
otal Number of Unduplicated Members Receiving Service otal Number of Services (Per Diem)					0
er Diem Per Client Receiving Service	ND	ND	ND	ND	ND
otal Dollar Amount for Service(s)					\$
ospital Discharge Services - PH Service Performed by BH Provider PT: 99238, 99239	Under 18	18-20	Quarter 2 21-64	65+	Total
ptsl Number of Unduplicated Members Receiving Service	Under 18	18-20	21-04	+60	Total
otal Number of Services (Hour)	ND	ND.	ND	ND	0
our Per Client Receiving Service otal Dollar Amount for Service(s)	ND	ND	ND	ND	ND \$
		+	+	+	
bservation Room Free Standing or Psych. Unit			Quarter 2		
evenue Code: 0762	Under 18	18-20	21-64	65+	Total
otal Number of Unduplicated Members Receiving Service		_			0
otal Number of Services (Per Diem) Per Diem Per Client Receiving Service	ND	ND	ND	ND	ND
Fotal Dollar Amount for Service(s)					\$



Please note all available CPT, HCPCS, CDT, Revenue and Services Codes are provided in the instructions for	r this rep				
PROGRAM AREA LEVEL - TOTAL BH - ALL CATEGORIES - ALL AGES					
Total Number of Unduplicated Members Receiving Service at Program Level (BH)					
Total Dollar Amount All Service Categories at Program Level (BH)					
PROGRAM AREA LEVEL - TOTAL BH - ALL CATEGORIES - AGE BREAKDOWN	Under 18	18-20	Quarter 3 21-64	65+	Total
Total Number of Unduplicated Members Receiving Service at Program Level (BH)					
Total Dollar Amount All Service Categories at Program Level (BH)	\$ 0	\$ 0	\$ 0	\$ 0	\$
NPATIENT SERVICES CATEGORY					
npatient Hospitalization – Psychiatric Free Standing or Psych. Unit-Facility Charges			Quarter 3		
Revenue Code: 0114, 0124, 0134, 0144, 0154, 0204	Under 18	18-20	21-64	65+	Total
Total Number of Unduplicated Members Receiving Service					
Total Number of Services (Per Diem)	ND	ND	ND	ND	0 ND
Per Diem Per Client Receiving Service Total Dollar Amount for Service(s)	ND	ND	NU	ND	e ND
otal Donal Amount for Service(s)					3
			Quarter 3		
Inpatient Hospital Care - PH Services Performed by a BH Practitioner CPT: 99221, 99222, 99223, 99231, 99232, 99233, 99234, 99235, 99236	Under 18	18-20	Quarter 3 21-64	65+	Total
Total Number of Unduplicated Members Receiving Service	Under 18	18-20	21-04	+60	rotal
Total Number of Services (Hour)					0
Hour Per Client Receiving Service	ND	ND	ND	ND	ND
Total Dollar Amount for Service(s)					\$
nitial Inpatient Consultations - PH Services Performed by a BH Practitioner			Quarter 3		
CPT: 99251, 99252, 99253, 99254, 99255	Under 18	18-20	21-64	65+	Total
Total Number of Unduplicated Members Receiving Service					
Total Number of Services (Hour)					0
Hour Per Client Receiving Service Total Dollar Amount for Service(s)	ND	ND	ND	ND	ND
otal Dollar Amount for Service(s)					\$
nitial Observation Care, Per Day – PH Services Performed by a BH Practitioner			Quarter 3		
CPT: 99217, 99218, 99219, 99220	Under 18	18-20	21-64	65+	Total
Total Number of Unduplicated Members Receiving Service					
Total Number of Services (Per Diem)	ND	ND	ND	ND	0
Per Diem Per Client Receiving Service Total Dollar Amount for Service(s)	ND	ND	NU	ND	ND e
Otal Dollar Alliquit for Service(s)					•
npatient Professional Services - Nursing Facility PH Services Performed by a BH Practitioner			Quarter 3	1	
CPT: 99304, 99305, 99306, 99307, 99308, 99309, 99310	Under 18	18-20	21-64	65+	Total
Total Number of Unduplicated Members Receiving Service Total Number of Services (Hour)					0
Hour Per Client Receiving Service	ND	ND	ND	ND	ND
Fotal Dollar Amount for Service(s)	110	110	1,0	1,0	s
Soom and Board Bough Augisting Placement (DAD). Exac Standing or Bough Unit			Quarter 3		
Room and Board - Psych. Awaiting Placement (DAP) - Free Standing or Psych. Unit	Under 18	18-20	Quarter 3	654	Total
Revenue Code: 0169	Under 18	18-20	Quarter 3 21-64	65+	Total
Revenue Code: 0169 Total Number of Unduplicated Members Receiving Service Total Number of Services (Per Diem)			21-64		0
Revenue Code: 0169 Cotal Number of Unduplicated Members Receiving Service Cotal Number of Services (Per Diem) Fore Diem Per Client Receiving Service	Under 18	18-20 ND		65+ ND	
Avenue Code: 0169 Cotal Number of Unduplicated Members Receiving Service Cotal Number of Services (Per Diem) For Diem Per Client Receiving Service For Diem Per Client Receiving Service			21-64		0
Revenue Code: 0169 Total Number of Undiplicated Members Receiving Service Total Number of Services (Per Diem) Per Client Receiving Service Total Dollar Amount for Service(s)			21-64 ND		0
Revenue Code: 0169 Total Number of Unduplicated Members Receiving Service Total Number of Londuplicated Members Receiving Service Total Number of Londuplicated Members Receiving Service Total Dollar Receiving Service Total Dollar Amount for Service(s) Hospital Discharge Services - PH Service Performed by BH Provider	ND ND	ND	ND Quarter 3	ND	0 ND \$
Revenue Code: 0169 Total Number of Unduplicated Members Receiving Service Total Number of Unduplicated Members Receiving Service Total Number of Unduplicated Members Receiving Service Per Diem Per Client Receiving Service Total Dollar Amount for Service(s) Hospital Discharge Services - PH Service Performed by BH Provider PT: 99238, 99239			21-64 ND		0 ND \$
Revenue Code: 0169 Total Number of Unduplicated Members Receiving Service Total Number of Londplicated Members Receiving Service Total Number of Londplicated Members Revice Total Dollar Amount for Service(s) Hospital Discharge Services - PH Service Performed by BH Provider PFT: 99333, 99239	ND ND	ND	ND Quarter 3	ND	0 ND \$
Avenue Code: 0169 Crotal Number of Unduplicated Members Receiving Service Crotal Number of Unduplicated Members Receiving Service Crotal Number of Services (Per Diem) Per Diem Per Client Receiving Service Total Dollar Amount for Service(s) Hospital Discharge Services - PH Service Performed by BH Provider PFT: 99238, 99239 Total Number of Unduplicated Members Receiving Service Total Number of Gervices (Hour)	ND ND	ND	ND Quarter 3	ND	0 ND \$
Revenue Code: 0169 Total Number of Unduplicated Members Receiving Service Total Number of Londuplicated Members Receiving Service Total Number of Londuplicated Members Receiving Service Total Dollar Receiving Service Total Dollar Amount for Service(s) Hospital Discharge Services - PH Service Performed by BH Provider	ND Under 18	ND 18-20	21-64 ND Quarter 3 21-64	ND 65+	0 ND S
Avenue Code: 0169 fotal Number of Unduplicated Members Receiving Service fotal Number of Unduplicated Members Receiving Service fotal Number of Services (Per Diem) For Diem Per Client Receiving Service fotal Dollar Amount for Service(s) disspiral Discharge Services - PH Service Performed by BH Provider PFT: 99233, 99239 fotal Number of Unduplicated Members Receiving Service fotal Number of Services (Hour) four Per Client Receiving Services	ND Under 18	ND 18-20	21-64 ND Quarter 3 21-64	ND 65+	0 ND S
Revenue Code: 0169 Total Number of Unduplicated Members Receiving Service Total Number of Unduplicated Members Receiving Service Total Number of Unduplicated Members Receiving Service Total Dellar Receiving Service Total Dollar Amount for Service(e) Hospital Discharge Services - PH Service Performed by BH Provider OFF: 90238, 90239 Total Number of Unduplicated Members Receiving Service Total Dollar Amount for Service(e)	ND Under 18	ND 18-20	21-64 ND Quarter 3 21-64 ND	ND 65+	0 ND S
Alexenue Code: 0169 Total Number of Unduplicated Members Roceiving Service Total Number of Unduplicated Members Roceiving Service Total Number of Londuplicated Members Roceiving Service Total Dollar Receiving Service Total Dollar Amount for Service(e) Hospital Discharge Services - PH Service Performed by BH Provider CPT: 99233, 99239 Total Number of Unduplicated Members Roceiving Service Total Number of Services (Hour) Hour Per Clant Roceiving Service Total Dollar Amount for Service(e) Disservation Room Free Standing or Psych. Unit	ND Under 18	ND 18-20 ND	21-64 ND Quarter 3 21-64 ND Quarter 3	ND	0 ND S Total 5 0 0.00 S
Revenue Code: 0169 Total Number of Unduplicated Members Receiving Service Total Number of Unduplicated Members Receiving Service Total Number of Unduplicated Members Receiving Service Total Dellar Receiving Service Total Dollar Amount for Service(e) Hospital Discharge Services - PH Service Performed by BH Provider OFF: 90238, 90239 Total Number of Unduplicated Members Receiving Service Total Dollar Amount for Service(e)	ND Under 18	ND 18-20	21-64 ND Quarter 3 21-64 ND	ND 65+	0 ND S
Revenue Code: 0169 Total Number of Unduplicated Members Receiving Service Total Number of Unduplicated Members Receiving Service Total Number of Unduplicated Members Receiving Service Total Dollar Receiving Service Total Dollar Amount for Service(e) Hospital Discharge Services - PH Service Performed by BH Provider OFF: 96238, 99239 Organization Number of Unduplicated Members Receiving Service Total Dollar Amount for Service(e) Total Dollar Amount for Service(e) Doservation Room Free Standing or Psych. Unit Revenue Code: 0762	ND Under 18	ND 18-20 ND	21-64 ND Quarter 3 21-64 ND Quarter 3	ND	0 ND S Total 5 0 0.00 S



Please note all available CPT, HCPCS, CDT, Revenue and Services Codes are provided in the instructions f	or this rep				
PROGRAM AREA LEVEL - TOTAL BH - ALL CATEGORIES - ALL AGES					
otal Number of Unduplicated Members Receiving Service at Program Level (BH) otal Dollar Amount All Service Categories at Program Level (BH)					
otal Dollar Amount All Service Categories at Program Level (BH)					
			Quarter 4		
PROGRAM AREA LEVEL - TOTAL BH - ALL CATEGORIES - AGE BREAKDOWN	Under 18	18-20	21-64	65+	Total
Total Number of Unduplicated Members Receiving Service at Program Level (BH) Fotal Dollar Amount All Service Categories at Program Level (BH)	\$ 0	\$ 0	\$ 0	\$ 0	s
lotal Dollar Amount All Service Categories at Program Level (BH)	3 0	3 0	\$ 0	3 0	3
NPATIENT SERVICES CATEGORY					
Inpatient Hospitalization – Psychiatric Free Standing or Psych. Unit-Facility Charges			Quarter 4		
Revenue Code: 0114, 0124, 0134, 0144, 0154, 0204	Under 18	18-20	21-64	65+	Total
Total Number of Unduplicated Members Receiving Service Total Number of Services (Per Diem)					0
Per Diem Per Client Receiving Service	ND	ND	ND	ND	ND
Total Dollar Amount for Service(s)					\$
Inpatient Hospital Care - PH Services Performed by a BH Practitioner			Quarter 4		
CPT: 99221, 99222, 99223, 99231, 99232, 99233, 99234, 99235, 99236	Under 18	18-20	21-64	65+	Total
Total Number of Unduplicated Members Receiving Service Total Number of Services (Hour)				+	0
Hour Per Client Receiving Service	ND	ND	ND	ND	ND
Total Dollar Amount for Service(s)				_1	\$
nitial Inpatient Consultations - PH Services Performed by a BH Practitioner			Quarter 4		
CPT: 99251, 99252, 99253, 99254, 99255 Fotal Number of Unduplicated Members Receiving Service	Under 18	18-20	21-64	65+	Total
Total Number of Services (Hour)					0
Hour Per Client Receiving Service	ND	ND	ND	ND	ND
Total Dollar Amount for Service(s)					\$
Initial Observation Care, Per Day – PH Services Performed by a BH Practitioner CPT: 99217, 99218, 99219, 99220	Under 18	18-20	Quarter 4 21-64	65+	Total
Total Number of Unduplicated Members Receiving Service	Under 18	18-20	21-04	65+	Total
Total Number of Services (Per Diem)					0
Per Diem Per Client Receiving Service Total Dollar Amount for Service(s)	ND	ND	ND	ND	ND \$
Total Bonal Amount for Corriot(c)		_			·
Inpatient Professional Services - Nursing Facility PH Services Performed by a BH Practitioner			Quarter 4		
inpatient Professional Services - Nursing Facility PH Services Performed by a BH Practitioner CPT: 99304, 99305, 99306, 99307, 99308, 99309, 99310	Under 18	18-20	21-64	65+	Total
Total Number of Unduplicated Members Receiving Service					
Total Number of Services (Hour)	ND	ND	ND	ND	0 ND
Hour Per Client Receiving Service Total Dollar Amount for Service(s)	ND	ND	ND	ND	S ND
Room and Board - Psych, Awaiting Placement (DAP) - Free Standing or Psych, Unit			Quarter 4		
Revenue Code: 0169	Under 18	18-20	21-64	65+	Total
Total Number of Unduplicated Members Receiving Service					
Fotal Number of Services (Per Diem) Per Diem Per Client Receiving Service	ND	ND	ND	ND	0 ND
Total Dollar Amount for Service(s)	,,,,	110	110	1,0	\$
Hospital Discharge Services - PH Service Performed by BH Provider			Quarter 4		
CPT: 99238, 99239	Under 18	18-20	21-64	65+	Total
Fotal Number of Unduplicated Members Receiving Service Fotal Number of Services (Hour)				+	0
Hour Per Client Receiving Service	ND	ND	ND	ND	ND ND
Total Dollar Amount for Service(s)					\$
Observation Room Free Standing or Psych. Unit			Quarter 4		
Revenue Code: 0762	Under 18	18-20	21-64	65+	Total
Total Number of Unduplicated Members Receiving Service Total Number of Services (Per Diem)				1	0
Per Diem Per Client Receiving Service	ND	ND	ND	ND	ND
Total Dollar Amount for Service(s)					\$



	or this rep													
PROGRAM AREA LEVEL - TOTAL BH - ALL CATEGORIES - ALL AGES														
otal Number of Unduplicated Members Receiving Service at Program Level (BH) Total Dollar Amount All Service Categories at Program Level (BH)														
otal Dollar Amount All Service Categories at Program Level (BH)														
							YT	n						_
PROGRAM AREA LEVEL - TOTAL BH - ALL CATEGORIES - AGE BREAKDOWN		Under 18			18-20		21-			65+			Total	
otal Number of Unduplicated Members Receiving Service at Program Level (BH) otal Dollar Amount All Service Categories at Program Level (BH)	\$		0	\$		0	S) \$		0	\$		0
otal Dollar Amount All Service Categories at Program Level (BH)	ð		U	· ·		0	\$, 12		- 0	ð		- 0
NPATIENT SERVICES CATEGORY														
npatient Hospitalization – Psychiatric Free Standing or Psych. Unit-Facility Charges							YT 21-					1		
Revenue Code: 0114, 0124, 0134, 0144, 0154, 0204 Total Number of Unduplicated Members Receiving Service		Under 18			18-20		21-	D 4		65+			Total	
Total Number of Services (Per Diem)		0 ND			0 ND		(N			0 ND			0 ND	_
Per Diem Per Client Receiving Service Fotal Dollar Amount for Service(s)	S	ND	0	S	ND	0	S N	. () S	ND	0	s	ND	0
			-									•		Т
Inpatient Hospital Care - PH Services Performed by a BH Practitioner							YT							
CPT: 99221, 99222, 99223, 99231, 99232, 99233, 99234, 99235, 99236 Total Number of Unduplicated Members Receiving Service		Under 18			18-20		21-	64		65+			Total	
otal Number of Onduplicated Members Receiving Service otal Number of Services (Hour)		0			0		(0			0	
four Per Client Receiving Service		ND			ND		N			ND			ND	
Total Dollar Amount for Service(s)	\$		0	\$		0	\$	() \$		0	\$		0
Initial Inpatient Consultations - PH Services Performed by a BH Practitioner							YT	D						
CPT: 99251, 99252, 99253, 99254, 99255		Under 18			18-20		21-			65+			Total	
Fotal Number of Unduplicated Members Receiving Service Fotal Number of Services (Hour)		0			0		(0			0	_
Hour Per Client Receiving Service		ND ND			ND ND		N			ND			ND	=
Fotal Dollar Amount for Service(s)	\$		0	\$		0	\$	(\$		0	\$		0
nitial Observation Care, Per Day – PH Services Performed by a BH Practitioner							YT	D						
PT: 99217, 99218, 99219, 99220		Under 18			18-20		21-			65+			Total	
otal Number of Unduplicated Members Receiving Service													_	=
Total Number of Services (Per Diem) Per Diem Per Client Receiving Service		0 ND			0 ND		(N			0 ND			0 ND	_
Total Dollar Amount for Service(s)	\$		0	\$		0	\$	() \$		0	S		0
							YT							
CPT: 99304, 99305, 99306, 99307, 99308, 99309, 99310		Under 18			18-20		YT 21-			65+			Total	
PT: 99304, 99305, 99306, 99307, 99308, 99309, 99310 Total Number of Unduplicated Members Receiving Service							21-	64						
PT: 99304, 99305, 99306, 99307, 99308, 99309, 99310 olal Number of Unduplicated Members Receiving Service olal Number of Services (Hour)		0			0		21-	64		0			0	
CPT: 99304, 99305, 99306, 99307, 99308, 99309, 99310 Total Number of Unduplicated Members Receiving Service Total Number of Services (Hour) Hour Per Client Receiving Services	\$		0	\$		0	21-	64) \$		0	\$		0
PT: 93934, 93935, 93936, 93937, 9338, 93399, 93310 Total Number of Unduplicated Members Receiving Service Total Number of Services (Hour) Hour Per Client Receiving Service Total Dollar Amount for Service(s)	\$	0	0	\$	0	0	21- (N	64 D) \$	0		\$	0	0
PT: 9303.4, 9303.6, 9303.6, 9303.0, 9303.0, 9303.0, 9303.0 colan Number of Unduplicated Members Receiving Service foat Number of Services (Hour) tout Per Cliant Receiving Services fotal Dollar Amount for Service(s) toom and Board - Psych. Awaiting Placement (DAP) - Free Standing or Psych. Unit	S	0 ND	0	\$	0 ND	0	21- (N \$	D () \$	0 ND		\$	0 ND	0
PT : 9803.4, 99305, 99306, 99307, 99308, 99309, 99310 Cotal Number of Undulicitated Members Receiving Service Cotal Number of Services (Hour) four Per Client Receiving Service Cotal Dollar Amount for Service(s) Room and Board - Psych. Awaiting Placement (DAP) - Free Standing or Psych. Unit Revenue Code: 0169	S	0	0	\$	0	0	21- (N	D () \$	0		\$	0	0
PT: 9304, 9305, 9306, 9307, 9308, 9309, 93010 Total Number of Undusticated Members Receiving Service Total Number of Undusticated Members Receiving Service Total Number of Services (Hour) Total Dollar Amount for Service(s) Room and Board - Psych. Awaiting Placement (DAP) - Free Standing or Psych. Unit Revenue Code: 0169 Total Number of Unduplicated Members Receiving Service Total Number of Unduplicated Members Receiving Service Total Number of Services (Per Diem)	\$	0 ND Under 18	0	\$	0 ND 18-20	0	21- (N \$ YT 21-	D 64	\$	0 ND 65+		\$	0 ND Total	0
PTF: 93034, 93036, 93036, 93036, 93036, 93039, 93010 fotal Number of Unduplicated Members Receiving Service fotal Number of Unduplicated Members Receiving Service fotal Pumber of Services (Hour) fotal Port Client Receiving Service fotal Dollar Amount for Service(s) Room and Board - Psych. Awaiting Placement (DAP) - Free Standing or Psych. Unit Revenue Code: 0169 fotal Number of Unduplicated Members Receiving Service fotal Number of Services (Per Diem) Fore Diem Per Client Receiving Service	\$	0 ND		\$	0 ND	0	21- (N \$	D (0		0 ND	0	\$	0 ND	
PTT : 93034, 93036, 93036, 93037, 93038, 93030, 93310 otal Number of Unduplicated Members Receiving Service otal Number of Services (Hour) tour Per Client Receiving Service otal Dollar Amount for Service(s) toom and Board - Psych. Awaiting Placement (DAP) - Free Standing or Psych. Unit evenue Code: 0169 otal Number of Unduplicated Members Receiving Service otal Number of Services (Per Diem) To liber Per Client Receiving Service	S	0 ND Under 18	0	\$	0 ND 18-20	0	21- (N \$ YT 21-	D 64		0 ND 65+		\$	0 ND Total	
PTF 98034, 93056, 9306, 9307, 9308, 93089, 93010 otal Number of Unduplicated Members Receiving Service otal Number of Unduplicated Members Receiving Service otal Number of Services (Hour) four Per Client Receiving Service otal Dollar Amount for Service(s) toom and Board - Psych. Awaiting Placement (DAP) - Free Standing or Psych. Unit tevenue Code: 0169 otal Number of Unduplicated Members Receiving Service otal Number of Services (Per Diem) for Diem Per Client Receiving Service otal Dollar Amount for Service(s)	S	0 ND Under 18		\$	0 ND 18-20	0	21- (N \$ YT 21-	D (0 ND 65+	0	S	0 ND Total	
PT: 9334, 9305, 9306, 9307, 9308, 9309, 9310 all Number of Unduplicated Members Receiving Service dal Number of Unduplicated Members Receiving Service data Number of Services (Hour) lour Per Client Receiving Service otal Dollar Amount for Service(s) toom and Board - Psych. Awaiting Placement (DAP) - Free Standing or Psych. Unit tevenine Code: 0169 all Number of Unduplicated Members Receiving Service otal Dollar Amount for Service(s) total Dollar Amount for Service(s) total Dollar Amount for Service(s) lospital Discharge Services - PH Service Performed by BH Provider PT: 93238, 9323 3939	\$	0 ND Under 18		\$	0 ND 18-20	0	21- (N S YT 21- (N N S YT 21-	D (0 ND 65+	0	S	0 ND Total	
PTT: 93034, 93056, 93056, 93057, 93036, 93030, 93310 dal Number of Unduplicated Members Receiving Service datal Number of Services (Hour) dour Per Client Receiving Service datal Dollar Amount for Service(s) domain Board - Psych. Awaiting Placement (DAP) - Free Standing or Psych. Unit evenue Code: 0169 datal Number of Unduplicated Members Receiving Service datal Number of Services (Per Diem) er Diem Per Client Receiving Service datal Dollar Amount for Service(s) dopplicated Services (Per Diem) group House (Per Diem) dotal Dollar Amount for Service(s) dospital Discharge Services - PH Service Performed by BH Provider PTT: 99238, 99239	\$	0 ND Under 18 0 ND		\$	0 ND 18-20 0 ND	0	21- (N) \$ YT 21- (N) \$	D (CD)		0 ND 65+	0	\$	O ND Total O ND Total	
PTF 99304, 99305, 99306, 99307, 99308, 99309, 99310 folial Number of Unduplicated Members Roceiving Service folial Number of Unduplicated Members Roceiving Service folial Number of Unduplicated Members Roceiving Service fotal Dollar Amount for Service(s) Room and Board - Psych. Awaiting Placement (DAP) - Free Standing or Psych. Unit tevereuse Code: 9169 colar Number of Unduplicated Members Roceiving Service foral Number of Services (Per Diam) for Power Members Roceiving Service foral Pounber of Services (Per Diam) for Power Roceiving Service foral Dollar Amount for Service(s) lospital Discharge Services - PH Service Performed by BH Provider FPT; 99238, 99329 folial Number of Unduplicated Members Roceiving Service folial Number of Unduplicated Members Roceiving Service folial Number of Services (Hour)	S	0 ND Under 18 0 ND		\$	0 ND 18-20 0 ND	0	21- (N N S) (N N S) (N N S) (N N S) (N N S)	D 64		0 ND 65+ 0 ND	0	s	O ND Total O ND Total O O O	
PTF: 98304. 98305. 98306. 98307, 98308. 98309. 98310 cotal Number of Unduplicated Members Receiving Service cotal Number of Unduplicated Members Receiving Service cotal Number of Unduplicated Members Receiving Service cotal Dollar Amount for Service(e) com and Board - Psych. Awaiting Placement (DAP) - Free Standing or Psych. Unit evenue Code: 0169 cotal Number of Unduplicated Members Receiving Service cotal Number of Services (Per Diem) Per Diem Per Client Receiving Service fotal Dollar Amount for Service(e) diospital Discharge Services - PH Service Performed by BH Provider PTF: 98328. 99239 cotal Number of Unduplicated Members Receiving Service cotal Number of Services (Houry)	\$ \$	0 ND Under 18 0 ND		\$	0 ND 18-20 0 ND	0	21- (N) \$ YT 21- (N) \$	D 64	\$	0 ND 65+	0	\$	O ND Total O ND Total	
PT: 9303.4, 9305.6, 9306.9, 9307.9, 9308.9, 93010 otal Number of Unduplicated Members Receiving Service otal Number of Unduplicated Members Receiving Service otal Dollar Amount for Service(e) toom and Board - Psych. Awaiting Placement (DAP) - Free Standing or Psych. Unit tevenue Code: 0169 toom and Board - Psych. Awaiting Placement (DAP) - Free Standing or Psych. Unit tevenue Code: 0169 otal Number of Unduplicated Members Receiving Service otal Number of Unduplicated Members Receiving Service otal Number of Unduplicated Members Receiving Service otal Dollar Amount for Service(s) lospital Discharge Services - PH Service Performed by BH Provider PT: 9923.9, 99239 otal Number of Unduplicated Members Receiving Service otal Dollar Amount for Service(s)	S	0 ND Under 18 0 ND	0	\$	0 ND 18-20 0 ND	0	21- (N S S S S S S S S S S S S S S S S S S	D (0	\$	0 ND 65+ 0 ND	0	\$	O ND Total O ND Total O O O	0
PTF: 93804, 93305, 93306, 93306, 93309, 93310 olan Number of Unduplicated Members Receiving Service olan Number of Unduplicated Members Receiving Service olan Number of Unduplicated Members Receiving Service olan Olan Amount for Service(s) toom and Board - Psych. Awaiting Placement (DAP) - Free Standing or Psych. Unit tevenue Code: 0169 olan Number of Unduplicated Members Receiving Service olan Number of Unduplicated Members Receiving Service olan Number of Unduplicated Members Receiving Service olan Olan Amount for Service(s) lospital Discharge Services - PH Service Performed by BH Provider PTF: 99238, 99239 olan Number of Unduplicated Members Receiving Service olan Olar Amount for Service(s)	S	Under 18 Under 18 Under 18 Under 18	0	\$	0 ND ND 18-20 0 ND 18-20	0	21- (N N S S S S S S S S S S S S S S S S S	D () () () () () () () () () (\$	0 ND 65+ 0 ND	0	\$	Total O ND Total O ND Total O ND	0
PTF: 9303.0, 93036, 93036, 93036, 93030, 93010 fotal Number of Unduplicated Members Receiving Service fotal Number of Unduplicated Members Receiving Service fotal Public Part (Date Receiving Service) fotal Dollar Amount for Service(s) Room and Board - Psych. Awaiting Placement (DAP) - Free Standing or Psych. Unit Revenue Code: 0169 fotal Number of Unduplicated Members Receiving Service fotal Number of Unduplicated Members Receiving Service fotal Number of Unduplicated Members Receiving Service fotal Dollar Amount for Service(s) disspiral Discharge Services - PH Service Performed by BH Provider PTF: 99238, 99239 fotal Number of Unduplicated Members Receiving Service fotal Number of Unduplicated Members Receiving Service fotal Number of Unduplicated Members Receiving Service fotal Dollar Amount for Service(s) Disservation Room Free Standing or Psych. Unit Revenue Code: 0762 fotal Number of Unduplicated Members Receiving Service	S	Under 18 Under 18 Under 18 Under 18 Under 18	0	\$	0 ND 18-20 0 ND 18-20 0 ND	0	21- (N N S	D (0	\$	0 ND ND 65+ 0 ND	0	S	Total Total Total Total Total Total	0
Incastient Professional Services - Nursing Recility PM Services Performed by a BH Practitioner CPT: 9304, 9305, 9306, 9309. 10761 Number of Undurinated Members Receiving Service Total Number of Services (1976) 1081 Part Client Receiving Service (1976) 1081 Part Client Service (1976) 1081 Part Client Receiving Service (1976) 1081 Part Client Receiving Service (1976) 1081 Part Client Receiving Service (1976) 1082 Part Client Receiving Service (1976) 1081 Part Client Receiving Service (1976) 1082 Part Client Receiving Service (1976) 1083 Part Client Receiving Service (1976) 1084 Part Client Receiving Service (1976) 1085 Part Client Receiving Service (1976) 1084 Part Client Receiving Service (1976) 1085 Part Client Receiving Service (1976) 1085 Part Client Receiving Service (1976) 1084 Part Client Receiving Service (1976) 1085 Part Client Receiving Service (1976) 1085 Part Client Receiving Service (1976) 1086 Part Client Receiving Service (1976)	S	Under 18 Under 18 Under 18 Under 18	0	\$	0 ND ND 18-20 0 ND 18-20	0	21- (N N S S S S S S S S S S S S S S S S S	D () () () () () () () () () (\$	0 ND 65+ 0 ND	0	S	Total O ND Total O ND Total O ND	0



		through		Ī		
Reporting Period MCO Name		unougn				
Report Run Date						
Please note all available CPT, HCPCS, CDT, Revenue and Services Codes are provided in the instructions for this re						
Other Behavioral Health Treatment/Services — Indian Health Service (IHS) & Tribal Facility	port.		Quarter 1			
Revenue Code: 0919	Under 18	18-20	21-64	65+	Total	
Total Number of Unduplicated Members Receiving Service						
Total Number of Services (Per Diem) Per Diem Per Client Receiving Service	ND	ND	ND	ND	0 ND	
Total Dollar Amount for Service(s)	IND	IND	ND	IND	S	0
			Overden 4			
SERVICE CATEGORY LEVEL - TOTAL - INPATIENT SERVICES CATEGORY	Under 18	18-20	Quarter 1 21-64	65+	Total	
Total Number of Unduplicated Members Receiving Service						
Total Dollar Amount per Service Category	\$ 0	\$ 0	\$ 0	\$ 0	\$	0
RESIDENTIAL SERVICES CATEGORY – Services provided to under 21 only						
BH Accommodation - Group Home	Heder 40	40.00	Quarter 1	05:	Total	
Revenue Code: 1005 Total Number of Unduplicated Members Receiving Service	Under 18	18-20	21-64	65+	Total	
Total Number of Services (Per Diem)	1				0	
Per Diem Per Client Receiving Service	ND	ND	ND	ND	ND	
Total Dollar Amount for Service(s)	.1	1			\$	0
BH Accommodation - Residential Treatment (Accredited RTC)			Quarter 1			
Revenue Code: 1001, 1002, 1000	Under 18	18-20	21-64	65+	Total	
Total Number of Unduplicated Members Receiving Service Total Number of Services (Per Diem)					0	
Per Diem Per Client Receiving Service	ND	ND	ND	ND	ND.	
Total Dollar Amount for Service(s)					\$	0
	·					
BH Accommodation - Residential Treatment (Non-Accredited RTC)			Quarter 1			
Revenue Code: 0190, 0191	Under 18	18-20	21-64	65+	Total	
Total Number of Unduplicated Members Receiving Service						
Total Number of Services (Per Diem)	ND		ND		0	
Per Diem Per Client Receiving Service Total Dollar Amount for Service(s)	ND	ND	ND	ND	ND e	0
Total Bottal Attiount for Gervice(a)	.1		Į.		,	- 0
BH Accommodation – Residential Treatment (Sub Acute) Revenue Code: 0194	Under 18	18-20	Quarter 1 21-64	65+	Total	
Total Number of Unduplicated Members Receiving Service	Under 18	18-20	21-04	65+	Total	
Total Number of Services (Per Diem)	+					
					0	
Per Diem Per Client Receiving Service	ND	ND	ND	ND	ND	
	ND	ND	ND	ND		0
Per Diem Per Client Receiving Service	ND	ND		ND	ND	0
Par Diem Par Client Receiving Service Total Dollar Amount for Service(s) Foster Care Therapeutic (TFC I)			Quarter 1		ND \$	0
Per Diem Per Client Recolving Service Total Dollar Amount for Service(s) Foster Care Therapeutic (TFC I) HCPC: SS145	ND Under 18	ND 18-20		ND 65+	ND	0
Per Diem Per Client Receiving Service Total Dollar Amount for Service(s) Foster Care Therapeutic (TFC I) HCPI:: S5145 Total Number of Unduplicated Members Receiving Service			Quarter 1		ND \$	0
Per Diem Per Client Receiving Service Total Dollar Amount for Service(s) Foster Care Therapeutic (TFC I) HCPI: SS145 Total Number of Unduplicated Members Receiving Service Total Number of Services (Per Diem) Per Diem Per Client Receiving Service			Quarter 1		Total O ND	
Per Diem Per Client Recolving Service Total Dollar Amount for Service(s) Foster Care Therapeutic (TFC I) HCDC: SS145 Total Number of Unduplicated Members Roceiving Service Total Number of Services (Per Diem)	Under 18	18-20	Quarter 1 21-64	65+	ND \$	0
Per Diem Per Client Receiving Service Total Dollar Amount for Service(s) Foster Care Therapeutic (TFC I) HCPI: SS145 Total Number of Unduplicated Members Receiving Service Total Number of Services (Per Diem) Per Diem Per Client Receiving Service	Under 18	18-20	Quarter 1 21-64	65+	Total O ND	
Per Diem Per Cilient Receiving Service Total Dollar Amount for Service(s) Foster Care Therapeutic (TFC I) HCPC: SS145 Total Number of Unduplicated Members Receiving Service Total Number of Services (Per Diem) Per Diem Per Cilient Receiving Service Total Dollar Amount for Service(s)	Under 18	18-20 ND	Quarter 1 21-64 ND Quarter 1	65+ ND	Total O ND	
Per Diem Per Client Recolving Service Total Dollar Amount for Service(s) Foster Care Therapeutic (TFC I) HCDC: SS145 Total Number of Unduplicated Members Receiving Service Total Number of Services (Per Diem) Per Diem Per Client Recalving Service Total Dollar Amount for Service(s) Foster Care Therapeutic (TFC II) HCDC: SS145-U1	Under 18	18-20	Quarter 1 21-64 ND	65+	Total O ND	
Per Diem Per Client Receiving Service Total Dollar Amount for Service(s) Foster Care Therapeutic (TFC I) HCPC: SS145 Total Number of Unduplicated Members Receiving Service Total Number of Services (Per Diem) Per Diem Per Client Receiving Service Total Dollar Amount for Service(s) Foster Care Therapeutic (TFC II) HCPC: SS145-U1 Total Number of Unduplicated Members Receiving Service	Under 18	18-20 ND	Quarter 1 21-64 ND Quarter 1	65+ ND	Total O ND S Total	
Per Diem Per Client Recolving Service Total Dollar Amount for Service(s) Foster Care Therapeutic (TFC I) HCPC: SS145 Total Number of Unduplicated Members Receiving Service Total Number of Services (Per Diem) Per Diem Per Client Receiving Service Total Dollar Amount for Service(s) Foster Care Therapeutic (TFC II) HCPC: SS145-U1 Total Number of Unduplicated Members Receiving Service Total Number of Services (Per Diem)	Under 18 ND Under 18	18-20 ND	Quarter 1 21-64 ND Quarter 1 21-64	85+ ND	Total O S Total O ND S	
Per Diem Per Client Receiving Service Total Dollar Amount for Service(s) Foster Care Therapeutic (TFC I) HCPC: SS145 Total Number of Unduplicated Members Receiving Service Total Number of Services (Per Diem) Per Diem Per Client Receiving Service Total Dollar Amount for Service(s) Foster Care Therapeutic (TFC II) HCPC: SS145-U1 Total Number of Unduplicated Members Receiving Service	Under 18	18-20 ND	Quarter 1 21-64 ND Quarter 1	65+ ND	Total O ND S Total	
Per Diem Per Client Receiving Service Total Dollar Amount for Service(s) Foster Care Therapeutic (TFC I) HCPC: SS145 Total Number of Unduplicated Members Receiving Service Total Number of Services (Per Diem) Per Diem Per Client Receiving Service Total Dollar Amount for Service(s) Foster Care Therapeutic (TFC II) HCPC: SS145-U1 Total Dollar Amount for Service (Per Diem) PER Diem Per Client Receiving Service Total Number of Unduplicated Members Receiving Service Total Number of Services (Per Diem) Per Diem Per Client Receiving Service	Under 18 ND Under 18	18-20 ND	Quarter 1 21-64 ND Quarter 1 21-64	85+ ND	Total O S Total O ND S	0
Per Diem Per Client Receiving Service Total Dollar Amount for Service(s) Foster Care Therapeutic (TFC I) HCDC:: SS145 Total Number of Unduplicated Members Receiving Service Total Number of Services (Per Diem) Per Diem Per Client Receiving Service Total Dollar Amount for Service(s) Foster Care Therapeutic (TFC II) HCDC:: SS145-U1 Total Number of Unduplicated Members Receiving Service Total Number of Services (Per Diem) Per Diem Per Client Receiving Service Total Number of Services (Per Diem) Per Diem Per Client Receiving Service Total Dollar Amount for Service(s)	Under 18 ND Under 18	18-20 ND	Ouarter 1 21-64 ND Quarter 1 21-64 ND ND	85+ ND	Total O S Total O ND S	0
Per Diem Per Client Receiving Service Total Dollar Amount for Service(s) Foster Care Therapeutic (TFC I) HCPC: SS145 Total Number of Unduplicated Members Receiving Service Total Number of Services (Per Diem) Per Diem Per Client Receiving Service Total Dollar Amount for Service(s) Foster Care Therapeutic (TFC II) HCPC: SS145-U1 Total Dollar Amount for Service (Per Diem) PER Diem Per Client Receiving Service Total Number of Unduplicated Members Receiving Service Total Number of Services (Per Diem) Per Diem Per Client Receiving Service	Under 18 ND Under 18	18-20 ND	Quarter 1 21-64 ND Quarter 1 21-64	85+ ND	Total O S Total O ND S	0
Per Diem Per Client Receiving Service Total Dollar Amount for Service(s) Foster Care Therapeutic (TFC I) HCPC: SS145 Total Number of Unduplicated Members Receiving Service Total Number of Services (Per Diem) Per Diem Per Client Receiving Service Total Dollar Amount for Service(s) Foster Care Therapeutic (TFC II) HCPC: SS145-U1 Total Number of Unduplicated Members Receiving Service Total Number of Unduplicated Members Receiving Service Total Dollar Amount for Services(Polem) Per Diem Per Client Receiving Service Total Total Romount for Services(Text) SERVICE CATEGORY LEVEL - TOTAL - RESIDENTIAL SERVICES CATEGORY Total Number of Unduplicated Members Receiving Service	Under 18 ND Under 18 ND Under 18	18-20 ND 18-20 ND	Quarter 1 21-64 ND Quarter 1 21-64 ND Quarter 1 21-64	65+ ND 65+ ND	Total O ND S Total O ND S Total	0
Per Diem Per Client Receiving Service Total Dollar Amount for Service(s) Foster Care Therapeutic (TFC t) HOPE: SS145 Total Number of Unduplicated Members Receiving Service Total Number of Services (Per Diem) Per Diem Per Client Receiving Service Total Dollar Amount for Service(s) Foster Care Therapeutic (TFC ti) HOPE: SS145-U1 Total Number of Unduplicated Members Receiving Service Total Number of Services (Per Diem) Per Diem Per Client Receiving Service Total Number of Services (Per Diem) Per Diem Per Client Receiving Service Total Dollar Amount for Service(s) SERVICE CATEGORY LEVEL - TOTAL - RESIDENTIAL SERVICES CATEGORY	Under 18 ND Under 18	18-20 ND 18-20	Quarter 1 21-64 ND ND Quarter 1 21-64 ND Quarter 1 Quarter 1	65+ ND 65+ ND	Total O ND S Total O ND S Total	0
Per Diem Per Client Receiving Service Total Dollar Amount for Service(s) Foster Care Therapeutic (TFC I) HCPC: SS145 Total Number of Unduplicated Members Receiving Service Total Number of Services (Per Diem) Per Diem Per Client Receiving Service Total Dollar Amount for Service(s) Foster Care Therapeutic (TFC II) HCPC: SS145-U1 Total Number of Unduplicated Members Receiving Service Total Number of Unduplicated Members Receiving Service Total Dollar Amount for Services(Polem) Per Diem Per Client Receiving Service Total Total Romount for Services(Text) SERVICE CATEGORY LEVEL - TOTAL - RESIDENTIAL SERVICES CATEGORY Total Number of Unduplicated Members Receiving Service	Under 18 ND Under 18 ND Under 18	18-20 ND 18-20 ND	Quarter 1 21-64 ND Quarter 1 21-64 ND Quarter 1 21-64	65+ ND 65+ ND	Total O ND S Total O ND S Total	0
Per Diem Per Client Receiving Service Total Dollar Amount for Service(s) Foster Care Therapeutic (TFC I) HOPE: SS145 Total Number of Unduplicated Members Receiving Service Total Number of Services (Per Diem) Per Diem Per Client Receiving Service Total Dollar Amount for Service(s) Foster Care Therapeutic (TFC II) HOPE: SS145-U1 Total Number of Unduplicated Members Receiving Service Total Number of Services (Per Diem) Per Diem Per Client Receiving Service Total Dollar Amount for Service(s) SERVICE CATEGORY LEVEL - TOTAL - RESIDENTIAL SERVICES CATEGORY Total Dollar Amount per Service Category	Under 18 ND Under 18 ND Under 18	18-20 ND 18-20 ND	Quarter 1 21-64 ND Quarter 1 21-64 ND Quarter 1 21-64	65+ ND 65+ ND	Total O ND S Total O ND S Total	0
For Diem Per Client Receiving Service	Under 18 ND Under 18 ND Under 18	18-20 ND 18-20 ND	Ouarter 1 21-64 ND Ouarter 1 21-64 ND Ouarter 1 21-64 S Ouarter 1 21-64	65+ ND 65+ ND	Total O ND S Total O ND S Total	0
Per Diem Per Client Receiving Service Total Dellar Amount for Service(s) Foster Care Therapeutic (TFC I) HOCP: SS145 Total Number of Unduplicated Members Receiving Service Total Number of Services (Per Diem) Per Diem Per Client Receiving Service Total Dellar Amount for Service(s) Foster Care Therapeutic (TFC II) HOCP: SS145-U1 Total Number of Unduplicated Members Receiving Service Total Number of Services (Per Diem) Per Diem Per Client Receiving Service Total Number of Services (Per Diem) Per Diem Per Client Receiving Service Total Dellar Amount for Service(s) SERVICE CATEGORY LEVEL - TOTAL - RESIDENTIAL SERVICES CATEGORY Total Dumber of Unduplicated Members Receiving Service Total Dollar Amount per Service Category INTENSIVE OUTPATIENT SERVICES CATEGORY INTENSIVE OUTPATIENT SERVICES CATEGORY INTENSIVE OUTPATIENT SERVICES CATEGORY Intensive Outpatient Program Services	Under 18 ND Under 18 ND Under 18 S 0	18-20 ND 18-20 ND 18-20 \$ 0	Quarter 1 21-64 ND Quarter 1 21-64 ND Quarter 1 21-64 S Quarter 1 21-64	65+ ND ND 65+ S 0	Total S Total O ND S Total S Total S Total	0
Per Diem Per Client Receiving Service Total Dollar Amount for Service(s) Foster Care Therapeutic (TFC I) HCPC: SS145 Total Number of Unduplicated Members Receiving Service Total Number of Unduplicated Members Receiving Service Total Dollar Amount for Service(s) Foster Care Therapeutic (TFC II) HCPC: SS145-U1 Total Number of Unduplicated Members Receiving Service Total Number of Unduplicated Members Receiving Service Total Number of Services (Per Diem) Per Diem Per Client Receiving Service Total Dollar Amount for Service(s) SERVICE CATEGORY LEVEL - TOTAL - RESIDENTIAL SERVICES CATEGORY Total Number of Unduplicated Members Receiving Service Total Dollar Amount for Service(s) SERVICE CATEGORY LEVEL - TOTAL - RESIDENTIAL SERVICES CATEGORY Total Number of Unduplicated Members Receiving Service Total Total Number of Unduplicated Members Receiving Service	Under 18 ND Under 18 ND Under 18	18-20 ND 18-20 ND	Ouarter 1 21-64 ND Ouarter 1 21-64 ND Ouarter 1 21-64 S Ouarter 1 21-64	65+ ND 65+ ND	Total O ND S Total O ND S Total	0
Per Diem Per Client Receiving Service Total Dellar Amount for Service(s) Foster Care Therapeutic (TFC I) HOCP: SS145 Total Number of Unduplicated Members Receiving Service Total Number of Services (Per Diem) Per Diem Per Client Receiving Service Total Dellar Amount for Service(s) Foster Care Therapeutic (TFC II) HOCP: SS145-U1 Total Number of Unduplicated Members Receiving Service Total Number of Services (Per Diem) Per Diem Per Client Receiving Service Total Number of Services (Per Diem) Per Diem Per Client Receiving Service Total Dellar Amount for Service(s) SERVICE CATEGORY LEVEL - TOTAL - RESIDENTIAL SERVICES CATEGORY Total Dumber of Unduplicated Members Receiving Service Total Dollar Amount per Service Category INTENSIVE OUTPATIENT SERVICES CATEGORY INTENSIVE OUTPATIENT SERVICES CATEGORY INTENSIVE OUTPATIENT SERVICES CATEGORY Intensive Outpatient Program Services	Under 18 ND Under 18 NO Under 18 Volume 18 Under 18	18-20 ND 18-20 ND 18-20 S 0	Quarter 1 21-64 ND Quarter 1 21-64 ND Quarter 1 21-64 S Quarter 1 21-64	85+ ND ND 65+ S 0	Total S Total O ND S Total S Total S Total	0
Fer Diem Per Client Receiving Service	Under 18 ND Under 18 ND Under 18 S 0	18-20 ND 18-20 ND 18-20 \$ 0	Quarter 1 21-64 ND Quarter 1 21-64 ND Quarter 1 21-64 S Quarter 1 21-64	65+ ND ND 65+ S 0	Total Total Total Total Total Total Total	0
Per Diem Per Client Receiving Service Total Dollar Amount for Service(s) Foster Care Therapeutic (TFC I) HCPC: SS145 Total Number of Unduplicated Members Receiving Service Total Number of Services (Per Diem) Per Diem Per Client Receiving Service Total Dollar Amount for Service(s) Foster Care Therapeutic (TFC II) HCPC: SS145-U1 Total Number of Unduplicated Members Receiving Service Total Number of Services (Per Diem) Per Diem Per Client Receiving Service Total Number of Services (Per Diem) Per Diem Per Client Receiving Service Total Dollar Amount for Service(s) SERVICE CATEGORY LEVEL - TOTAL - RESIDENTIAL SERVICES CATEGORY Total Number of Unduplicated Members Receiving Service Total Dollar Amount per Service Category INTENSIVE OUTPATIENT SERVICES CATEGORY Intensive Outpatient Program Services HTCPC: HODIS Total Number of Unduplicated Members Receiving Service Total Number of Services (Nov.)	Under 18 ND Under 18 NO Under 18 Volume 18 Under 18	18-20 ND 18-20 ND 18-20 S 0	Quarter 1 21-64 ND Quarter 1 21-64 ND Quarter 1 21-64 S Quarter 1 21-64	85+ ND ND 65+ S 0	Total Total Total Total Total Total Total Total Total	0



	_					
Reporting Period						
MCO Name Report Run Date						
Topor Nati Bate	-					
Please note all available CPT, HCPCS, CDT, Revenue and Services Codes are provided in the instructions for this re	р					
Other Behavioral Health Treatment/Services — Indian Health Service (IHS) & Tribal Facility Revenue Code: 0919	Under 18	18-20	Quarter 2 21-64	65+		Total
Total Number of Unduplicated Members Receiving Service	United 16	10-20	21-04	65+		TUIdi
Total Number of Services (Per Diem)						0
Per Diem Per Client Receiving Service	ND	ND	ND	ND		ND
Total Dollar Amount for Service(s)					\$	0
SERVICE CATEGORY LEVEL - TOTAL - INPATIENT SERVICES CATEGORY		1	Quarter 2			
Total Number of Unduplicated Members Receiving Service	Under 18	18-20	21-64	65+		Total
Total Pollar Amount per Service Category	\$ 0	\$ 0	\$ 0	\$ 0	\$	0
					-	
RESIDENTIAL SERVICES CATEGORY – Services provided to under 21 only						
BH Accommodation - Group Home			Quarter 2			
Revenue Code: 1005	Under 18	18-20	21-64	65+		Total
Total Number of Unduplicated Members Receiving Service Total Number of Services (Per Diem)			-			0
Per Diem Per Client Receiving Service	ND	ND	ND	ND		ND
Total Dollar Amount for Service(s)					\$	0
		·				
BH Accommodation - Residential Treatment (Accredited RTC)			Quarter 2			
Revenue Code: 1001, 1002, 1000	Under 18	18-20	21-64	65+		Total
Total Number of Unduplicated Members Receiving Service						
Total Number of Services (Per Diem)	ND	ND	ND	ND		0
Per Diem Per Client Receiving Service Total Dollar Amount for Service(s)	ND	ND	ND	ND	\$	ND 0
Total Solid Alliant for Service(s)	+	+			-	
BH Accommodation - Residential Treatment (Non-Accredited RTC) Revenue Code: 0190, 0191	Under 18	18-20	Quarter 2 21-64	65+		Total
Total Number of Unduplicated Members Receiving Service	United 16	10-20	21-04	65+		TUIdi
Total Number of Services (Per Diem)						0
Per Diem Per Client Receiving Service	ND	ND	ND	ND	_	ND
Total Dollar Amount for Service(s)					\$	0
BH Accommodation – Residential Treatment (Sub Acute)			Quarter 2			
Revenue Code: 0194 Total Number of Unduplicated Members Receiving Service	Under 18	18-20	21-64	65+		Total
Total Number of Services (Per Diem)						0
Per Diem Per Client Receiving Service	ND	ND	ND	ND		ND
Total Dollar Amount for Service(s)					\$	0
Foster Care Therapeutic (TFC I)			Quarter 2			
HCPC: S5145	Under 18	18-20	21-64	65+		Total
Total Number of Unduplicated Members Receiving Service Total Number of Services (Per Diem)						0
Per Diem Per Client Receiving Service	ND	ND	ND	ND		ND
Total Dollar Amount for Service(s)					\$	0
Foster Care Therapeutic (TFC II)			Quarter 2			
HCPC: S5145-U1	Under 18	18-20	21-64	65+		Total
Total Number of Unduplicated Members Receiving Service						
Total Number of Services (Per Diem) Per Diem Per Client Receiving Service	ND	ND	ND	ND		0 ND
Total Dollar Amount for Service(s)	ND	IND	ND	IND	s	0
			*			
			Quarter 2			
SERVICE CATEGORY LEVEL - TOTAL - RESIDENTIAL SERVICES CATEGORY	Under 18	18-20	21-64	65+		Total
Total Number of Unduplicated Members Receiving Service						
Total Dollar Amount per Service Category	\$ 0	\$ 0	\$ 0	\$ 0	\$	0
INTENSIVE OUTPATIENT SERVICES CATEGORY						
Intensive Outpatient Program Services			Quarter 2			
HCPC: H0015 Total Number of Unduplicated Members Receiving Service	Under 18	18-20	21-64	65+		Total
Total Number of Unduplicated Members Receiving Service Total Number of Services (Hour)			+			0
Hour Per Client Receiving Service	ND	ND	ND	ND		ND
	1	1	1	1	\$	0
Total Dollar Amount for Service(s)	1	,	'	•		



Reporting Period MCO Name						
Report Run Date						
Please note all available CPT, HCPCS, CDT, Revenue and Services Codes are provided in the instructions for this re						
Other Behavioral Health Treatment/Services Indian Health Service (IHS) & Tribal Facility	,p		Quarter 3			
Revenue Code: 0919	Under 18	18-20	21-64	65+	Tota	ıl
Total Number of Unduplicated Members Receiving Service					5	
Total Number of Services (Per Diem)					0	
Per Diem Per Client Receiving Service	ND	ND	ND	ND	0.00	0
Total Dollar Amount for Service(s)					\$	U
SERVICE CATEGORY LEVEL - TOTAL - INPATIENT SERVICES CATEGORY			Quarter 3			
Total Number of Unduplicated Members Receiving Service	Under 18	18-20	21-64	65+	Tota	ıl
Total Dollar Amount per Service Category	\$ 0	S 0	\$ 0	\$ 0	S	0
				•		
RESIDENTIAL SERVICES CATEGORY – Services provided to under 21 only						
BH Accommodation - Group Home			Quarter 3			
Revenue Code: 1005	Under 18	18-20	21-64	65+	Tota	ıl
Total Number of Unduplicated Members Receiving Service						
Total Number of Services (Per Diem)					0	
Per Diem Per Client Receiving Service Total Dollar Amount for Service(s)	ND	ND	ND	ND	e ND	0
Total Donal Amount for Del Vice(a)	.1	1	l	I .		U
BH Accommodation - Residential Treatment (Accredited RTC)			Quarter 3			
Revenue Code: 1001, 1002, 1000	Under 18	18-20	21-64	65+	Tota	d
Total Number of Unduplicated Members Receiving Service Total Number of Services (Per Diem)	+				0	
Per Diem Per Client Receiving Service	ND	ND	ND	ND	ND	1
Total Dollar Amount for Service(s)					\$	0
	•		•	•	•	
BH Accommodation - Residential Treatment (Non-Accredited RTC)			Quarter 3			
Revenue Code: 0190, 0191	Under 18	18-20	21-64	65+	Tota	ıl
Total Number of Unduplicated Members Receiving Service	Ondo: 10	10 20	2104	001	10.0	
Total Number of Services (Per Diem)					0	
Per Diem Per Client Receiving Service	ND	ND	ND	ND	ND	
Total Dollar Amount for Service(s)		L			\$	0
BH Accommodation - Residential Treatment (Sub Acute)			Quarter 3			
Revenue Code: 0194	Under 18	18-20	21-64	65+	Tota	d
Total Number of Unduplicated Members Receiving Service Total Number of Services (Per Diem)					0	
Per Diem Per Client Receiving Service	ND	ND	ND	ND	ND	1
Total Dollar Amount for Service(s)					\$	0
Forty Over Theorem the (TFO)			Quarter 2			
Foster Care Therapeutic (TFC I)	Linder 18	18-20	Quarter 3	65±	Tota	ıl
HCPC: S5145	Under 18	18-20	Quarter 3 21-64	65+	Tota	ıl
HCPC: SS145 Total Number of Unduplicated Members Receiving Service Total Number of Services (Per Diem)			21-64		0	
HCPC: S5145 Total Number of Unduplicated Members Receiving Service Total Number of Services (Per Diem) Per Diem Per Cleint Receiving Service	Under 18	18-20 ND		65+ ND	0 ND	1
HCPC: SS145 Total Number of Unduplicated Members Receiving Service Total Number of Services (Per Diem)			21-64		0	
HCPC: S5145 Total Number of Unduplicated Members Receiving Service Total Number of Services (Per Diem) Per Diem Per Citient Receiving Service Total Dollar Amount for Service(s)			21-64 ND		0 ND	1
INCPC: SS145 Total Number of Unduplicated Members Receiving Service Total Number of Services (Per Diem) Per Diem Per Cleint Receiving Service Total Dollar Amount for Service(s) Foster Care Therapeutic (IFC II)	ND	ND	21-64 ND Quarter 3	ND	0 ND	0
HCPC: S5145 Total Number of Unduplicated Members Receiving Service Total Number of Services (Per Diem) Per Diem Per Client Receiving Service Total Dollar Amount for Service(s) Foster Care Therapeutic (TFC II) HCPC: S5145-U1			21-64 ND		0 ND	0
INCPC: SS145 Total Number of Unduplicated Members Receiving Service Total Number of Services (Per Diem) Per Diem Per Client Receiving Service Total Dollar Amount for Service(s) Foster Care Therapeutic (TFC II) HCPC: SS145-U1 Total Number of Unduplicated Members Receiving Service	ND	ND	21-64 ND Quarter 3	ND	0 ND \$	0
HCPC: S5145 Total Number of Unduplicated Members Receiving Service Total Number of Services (Per Diam) Per Diam Per Client Receiving Service Total Dollar Amount for Service(s) Foster Care Therapeutic (TFC II) HCPC: S5145-U1 Total Number of Unduplicated Members Receiving Service Total Number of Services (Per Diam)	ND	ND 18-20	21-64 ND Quarter 3	ND	0 ND \$	0
INCPC: SS145 Total Number of Unduplicated Members Receiving Service Total Number of Services (Per Diem) Per Diem Per Client Receiving Service Total Dollar Amount for Service(s) Foster Care Therapeutic (TFC II) HCPC: SS145-U1 Total Number of Unduplicated Members Receiving Service	ND Under 18	ND	21-64 ND Quarter 3 21-64	ND 65+	0 ND \$	0
INCPC: SS145 Total Number of Unduplicated Members Receiving Service Total Number of Services (Per Diem) Per Diem Per Cleint Receiving Service Total Dollar Amount for Service(s) Foster Care Therapeutic (TFC II) HCPC: SS145-U1 Total Number of Unduplicated Members Receiving Service Total Number of Services (Per Diem) Per Diem Per Cleint Receiving Service	ND Under 18	ND 18-20	21-64 ND Quarter 3 21-64	ND 65+	0 ND \$	0
INCPC: SS145 Total Number of Unduplicated Members Receiving Service Total Number of Services (Per Diam) Per Diem Per Client Receiving Service Total Dollar Amount for Service(s) Foster Care Therapeutic (TFC II) HCPC: SS145-U1 Total Number of Unduplicated Members Receiving Service Total Number of Services (Per Diam) Per Diem Per Client Receiving Service Total Dollar Amount for Service(s)	ND Under 18	ND 18-20	21-64 ND Quarter 3 21-64 ND	ND 65+	0 ND \$	0
INCPC: SS145 Total Number of Unduplicated Members Receiving Service Total Number of Services (Per Diem) Per Diem Per Cleint Receiving Service Total Dollar Amount for Service(s) Foster Care Therapeutic (TFC II) HCPC: SS145-U1 Total Number of Unduplicated Members Receiving Service Total Number of Services (Per Diem) Per Diem Per Cleint Receiving Service	ND Under 18	ND 18-20	21-64 ND Quarter 3 21-64	ND 65+	0 ND \$	0
INCPC: SS145 Total Number of Unduplicated Members Receiving Service Total Number of Services (Per Diem) Per Diem Per Client Receiving Service Total Dollar Amount for Service(s) Foster Care Therapeutic (TFC II) HCPC: SS145-U1 Total Number of Unduplicated Members Receiving Service Total Number of Services (Per Diem) Per Diem Per Client Receiving Service Total Dollar Amount for Service(s) SERVICE CATEGORY LEVEL - TOTAL - RESIDENTIAL SERVICES CATEGORY Total Number of Unduplicated Members Receiving Service	ND Under 18 ND Under 18	ND 18-20 ND 19-20	21-64 ND Quarter 3 21-64 ND Quarter 3 Quarter 3 21-64	ND ND ND ND ND	O ND S	0
INCPC: SS145 Total Number of Unduplicated Members Receiving Service Total Number of Services (Per Diam) Per Diem Per Cleint Receiving Service Total Dollar Amount for Service(s) Foster Care Therapeutic (TFC II) HCPC: SS145-UI Total Number of Unduplicated Members Receiving Service Total Number of Services (Per Diam) Per Diem Per Cleint Receiving Service Total Onliar Amount for Services (Per Diam) Per Diem Per Cleint Receiving Service Total Onliar Amount for Service(s)	ND Under 18	ND 18-20 ND	21-64 ND Quarter 3 21-64 ND Quarter 3	ND 65+	O ND S	0
INCPC: SS145 Total Number of Unduplicated Members Receiving Service Total Number of Services (Per Diem) Per Diem Per Client Receiving Service Total Dollar Amount for Service(s) Foster Care Therapeutic (TFC II) HCPC: SS145-U1 Total Number of Unduplicated Members Receiving Service Total Number of Services (Per Diem) Per Diem Per Client Receiving Service Total Dollar Amount for Service(s) SERVICE CATEGORY LEVEL - TOTAL - RESIDENTIAL SERVICES CATEGORY Total Number of Unduplicated Members Receiving Service	ND Under 18 ND Under 18	ND 18-20 ND 19-20	21-64 ND Quarter 3 21-64 ND Quarter 3 Quarter 3 21-64	ND ND ND ND ND	O ND S	0
INCPC: SS145 Total Number of Unduplicated Members Receiving Service Total Number of Services (Per Diem) Per Diem Per Client Receiving Service Total Dollar Amount for Service(s) Foster Care Therapeutic (TFC II) HCPC: SS145-U1 Total Number of Unduplicated Members Receiving Service Total Number of Services (Per Diem) Per Diem Per Client Receiving Service Total Dollar Amount for Service(s) SERVICE CATEGORY LEVEL - TOTAL - RESIDENTIAL SERVICES CATEGORY Total Number of Unduplicated Members Receiving Service	ND Under 18 ND Under 18	ND 18-20 ND 19-20	21-64 ND Quarter 3 21-64 ND Quarter 3 Quarter 3 21-64	ND ND ND ND ND	O ND S	0
INCPC: SS145 Total Number of Unduplicated Members Receiving Service Total Number of Services (Per Diem) Per Diem Per Client Receiving Service Total Dollar Amount for Service(s) Foster Care Therapeutic (TFC II) HCPC: SS145-U1 Total Number of Unduplicated Members Receiving Service Total Number of Services (Per Diem) Per Diem Per Client Receiving Service Total Dollar Amount for Service(s) SERVICE CATEGORY LEVEL - TOTAL - RESIDENTIAL SERVICES CATEGORY Total Number of Unduplicated Members Receiving Service	ND Under 18 ND Under 18	ND 18-20 ND 19-20	21-64 ND Quarter 3 21-64 ND Quarter 3 Quarter 3 21-64	ND ND ND ND ND	O ND S	0
INCEC: SS145 Total Number of Unduplicated Members Receiving Service Total Number of Services (Per Diem) Per Diem Per Client Receiving Service Total Dollar Amount for Service(s) Foster Care Therapeutic (TFC II) HCPC: SS145-U1 Total Number of Unduplicated Members Receiving Service Total Number of Services (Per Diem) Per Diem Per Client Receiving Service Total Dollar Amount for Service(s) SERVICE CATEGORY LEVEL - TOTAL - RESIDENTIAL SERVICES CATEGORY Total Number of Unduplicated Members Receiving Service Total Dollar Amount for Service(s)	ND Under 18 ND Under 18 Under 18	ND 18-20 ND 18-20 S 0	21-64 ND Quarter 3 21-64 ND Quarter 3 21-64 \$ 0	ND N	Tota O ND S Tota	0
INCEC: SS145 Total Number of Unduplicated Members Receiving Service Total Number of Services (Per Diam) Fer Diem Per Client Receiving Service Total Dollar Amount for Service(s) Foster Care Therapeutic (TFC II) HCPC: SS145-UI Total Number of Unduplicated Members Receiving Service Total Number of Services (Per Diam) Fer Diem Per Client Receiving Service Total Dollar Amount for Service(s) SERVICE CATEGORY LEVEL - TOTAL - RESIDENTIAL SERVICES CATEGORY Total Number of Unduplicated Members Receiving Service Total Dollar Amount for Service(s) INTENSIVE OUTPATIENT SERVICES CATEGORY Intensive Outpatient Program Services LICE: 18015	ND Under 18 ND Under 18	ND 18-20 ND 19-20	21-64 ND Ouarter 3 21-64 ND Ouarter 3 21-64 S Ouarter 3	ND ND ND ND ND	O ND S	0
INCPC: SS145 Total Number of Unduplicated Members Receiving Service Total Number of Services (Per Diem) Per Diem Per Client Receiving Service Total Dollar Amount for Service(s) Foster Care Therapeutic (TFC II) HCPC: SS145-U1 Total Number of Unduplicated Members Receiving Service Total Number of Unduplicated Members Receiving Service Total Dollar Amount for Services (Per Diem) Per Diem Per Client Receiving Service Total Dollar Amount for Service(s) SERVICE CATEGORY LEVEL - TOTAL - RESIDENTIAL SERVICES CATEGORY Total Number of Unduplicated Members Receiving Service Total Dollar Amount per Service Category INTENSIVE OUTPATIENT SERVICES CATEGORY Intensive Outpatient Program Services HCPC: H0015 Total Number of Unduplicated Members Receiving Service	ND Under 18 ND Under 18 Under 18	ND 18-20 ND 18-20 S 0	21-64 ND Quarter 3 21-64 ND Quarter 3 21-64 \$ 0	ND N	O O O S ND	0
INCEC: SS145 Total Number of Unduplicated Members Receiving Service Total Number of Services (Per Diam) Fer Diem Per Client Receiving Service Total Dollar Amount for Service(s) Foster Care Therapeutic (TFC II) HCPC: SS145-UI Total Number of Unduplicated Members Receiving Service Total Number of Services (Per Diam) Fer Diem Per Client Receiving Service Total Dollar Amount for Services (Per Diam) SERVICE CATEGORY LEVEL - TOTAL - RESIDENTIAL SERVICES CATEGORY Total Number of Unduplicated Members Receiving Service Total Dollar Amount for Services (Service) INTENSIVE OUTPATIENT SERVICES CATEGORY Intensive Outpatient Program Services CPC: Hooft Services (Nov.) Total Number of Unduplicated Members Receiving Service INTENSIVE OUTPATIENT SERVICES CATEGORY Intensive Outpatient Program Services 100-100-100-100-100-100-100-100-100-100	ND Under 18 ND Under 18 S 0	ND 18-20 ND 18-20 S 0	21-64 ND Ouarter 3 21-64 ND Ouarter 3 21-64 \$ 0 Quarter 3 21-64	ND 65+ ND 65+ \$ 0	Tota Tota Tota Tota Tota Tota	0
INCPC: SS145 Total Number of Unduplicated Members Receiving Service Total Number of Services (Per Diem) Per Diem Per Client Receiving Service Total Dollar Amount for Service(s) Foster Care Therapeutic (TFC II) HCPC: SS145-U1 Total Number of Unduplicated Members Receiving Service Total Number of Unduplicated Members Receiving Service Total Dollar Amount for Services (Per Diem) Per Diem Per Client Receiving Service Total Dollar Amount for Service(s) SERVICE CATEGORY LEVEL - TOTAL - RESIDENTIAL SERVICES CATEGORY Total Number of Unduplicated Members Receiving Service Total Dollar Amount per Service Category INTENSIVE OUTPATIENT SERVICES CATEGORY Intensive Outpatient Program Services HCPC: H0015 Total Number of Unduplicated Members Receiving Service	ND Under 18 ND Under 18 Under 18	ND 18-20 ND 18-20 S 0	21-64 ND Quarter 3 21-64 ND Quarter 3 21-64 \$ 0	ND N	O O O S ND	0



Reporting Period MCO Name					
Report Run Date					
Please note all available CPT, HCPCS, CDT, Revenue and Services Codes are provided in the instructions Other Behavioral Health Treatment/Services — Indian Health Service (IHS) & Tribal Facility	for this rep		Quarter 4		
Revenue Code: 0919	Under 18	18-20	21-64	65+	Total
Total Number of Unduplicated Members Receiving Service					
Total Number of Services (Per Diem) Per Diem Per Client Receiving Service	ND	ND	ND	ND	0 ND
Total Dollar Amount for Service(s)	ND	IND	ND	IND	\$
	<u> </u>				
SERVICE CATEGORY LEVEL - TOTAL - INPATIENT SERVICES CATEGORY			Quarter 4		
	Under 18	18-20	21-64	65+	Total
Total Number of Unduplicated Members Receiving Service Total Dollar Amount per Service Category	\$ 0	\$ 0	\$ 0	\$ 0	S
,					
RESIDENTIAL SERVICES CATEGORY – Services provided to under 21 only					
BH Accommodation - Group Home			Quarter 4		
Revenue Code: 1005 Total Number of Unduplicated Members Receiving Service	Under 18	18-20	21-64	65+	Total
Total Number of Unduplicated Members Receiving Service Total Number of Services (Per Diem)	1			1	0
Per Diem Per Client Receiving Service	ND	ND	ND	ND	ND
Total Dollar Amount for Service(s)			1		\$
BH Accommodation - Residential Treatment (Accredited RTC)	Under 18	18-20	Quarter 4 21-64	65+	Total
Revenue Code: 1001, 1002, 1000 Total Number of Unduplicated Members Receiving Service	Under 18	18-20	21-64	65+	I otal
Total Number of Services (Per Diem)					0
Per Diem Per Client Receiving Service	ND	ND	ND	ND	ND
Total Dollar Amount for Service(s)			-		\$
BH Accommodation - Residential Treatment (Non-Accredited RTC)			Quarter 4		
Revenue Code: 0190, 0191 Total Number of Unduplicated Members Receiving Service	Under 18	18-20	21-64	65+	Total
Total Number of Services (Per Diem)					0
Per Diem Per Client Receiving Service	ND	ND	ND	ND	ND
Total Dollar Amount for Service(s)					\$
BH Accommodation – Residential Treatment (Sub Acute)			Quarter 4		
Revenue Code: 0194 Total Number of Unduplicated Members Receiving Service	Under 18	18-20	21-64	65+	Total
Total Number of Services (Per Diem)					0
Per Diem Per Client Receiving Service	ND	ND	ND	ND	ND
Total Dollar Amount for Service(s)					\$
Foster Care Therapeutic (TFC I)			Quarter 4		
HCPC: S5145 Total Number of Unduplicated Members Receiving Service	Under 18	18-20	21-64	65+	Total
Total Number of Services (Per Diem)			 		0
Per Diem Per Client Receiving Service	ND	ND	ND	ND	ND
Total Dollar Amount for Service(s)					\$
Foster Care Therapeutic (TFC II)			Quarter 4		
HCPC: S5145-U1 Total Number of Unduplicated Members Receiving Service	Under 18	18-20	21-64	65+	Total
Total Number of Unduplicated Members Receiving Service Total Number of Services (Per Diem)			<u> </u>		0
Per Diem Per Client Receiving Service	ND	ND	ND	ND	ND
Total Dollar Amount for Service(s)					\$
SERVICE CATEGORY LEVEL - TOTAL - RESIDENTIAL SERVICES CATEGORY			Quarter 4		
Total Number of Unduplicated Members Receiving Service	Under 18	18-20	21-64	65+	Total
Total Dollar Amount per Service Category	\$ 0	\$ 0	\$ 0	\$ 0	\$
INTENSIVE OUTPATIENT SERVICES CATEGORY					
			Quarter 4		
Intensive Outpatient Program Services	Under 40	40.00		05:	Total:
Intensive Outpatient Program Services HCPC: H0015	Under 18	18-20	21-64	65+	Total
Intensive Outpatient Program Services HPCP: MoDIS Total Number of Unduplicated Members Receiving Service Total Number of Services (Hour)			21-64		0
Intensive Outpatient Program Services HCPC: H0015 Total Number of Unduplicated Members Receiving Service	Under 18	18-20 ND		65+ ND	



	_													
Reporting Period MCO Name														
Report Run Date														
	-													
Please note all available CPT, HCPCS, CDT, Revenue and Services Codes are provided in the instructions for this re	p						YTD							
Other Behavioral Health Treatment/Services — Indian Health Service (IHS) & Tribal Facility Revenue Code: 0919	Llov	der 18		18-20			21-64		1	65+		1	Total	
Total Number of Unduplicated Members Receiving Service	Olid	uei 10		10-20			21-04			03+			Total	
Total Number of Services (Per Diem)		0		0			0			0			0	
Per Diem Per Client Receiving Service	1	ND	_	ND	0		ND	0		ND			ND	0
Total Dollar Amount for Service(s)	\$		0	\$	0	\$		0	\$		0	\$		0
SERVICE CATEGORY LEVEL - TOTAL - INPATIENT SERVICES CATEGORY	II.	der 18		18-20			YTD 21-64			65+			Total	
Total Number of Unduplicated Members Receiving Service	Und	der 18		18-20			21-64			65+			rotai	
Total Dollar Amount per Service Category	\$		0	\$	0	\$		0	\$		0	\$		0
RESIDENTIAL SERVICES CATEGORY – Services provided to under 21 only														
BH Accommodation - Group Home							YTD							
Revenue Code: 1005 Total Number of Unduplicated Members Receiving Service	Und	der 18		18-20			21-64			65+			Total	
Total Number of Unduplicated Members Receiving Service Total Number of Services (Per Diem)		0		0			0			0			0	
Per Diem Per Client Receiving Service		ND		ND			ND			ND			ND	
Total Dollar Amount for Service(s)	\$		0	\$	0	\$		0	\$		0	\$		0
BH Accommodation - Residential Treatment (Accredited RTC)							YTD							
Revenue Code: 1001, 1002, 1000	Unc	der 18		18-20			21-64			65+			Total	
Total Number of Unduplicated Members Receiving Service														
Total Number of Services (Per Diem) Per Diem Per Client Receiving Service		0 ND		0 ND			0 ND		1	0 ND			0 ND	
Total Dollar Amount for Service(s)	s		0	\$ IND	0	\$	ND	0	\$	IND	0	\$	ND	0
												•		
							YTD							
BH Accommodation - Residential Treatment (Non-Accredited RTC) Revenue Code: 0190, 0191	Unc	der 18		18-20			21-64		_	65+		1	Total	
Total Number of Unduplicated Members Receiving Service	Ond	uei 10		10-20			21-04			03+			Total	
Total Number of Services (Per Diem)		0		0			0			0			0	
Per Diem Per Client Receiving Service	s	ND	0	\$ ND	0		ND	0	s	ND	0	s	ND	0
Total Dollar Amount for Service(s)	\$		U	\$	U	\$		- 0	2		0	\$		U
BH Accommodation - Residential Treatment (Sub Acute)	1100	d 40		40.00			YTD			05.			Total	
Revenue Code: 0194 Total Number of Unduplicated Members Receiving Service	Und	der 18		18-20			21-64			65+			rotai	
Total Number of Services (Per Diem)		0		0			0			0			0	
Per Diem Per Client Receiving Service		ND		 ND		_	ND		L	ND			ND	
Total Dollar Amount for Service(s)	\$		0	\$	0	\$		0	\$		0	\$		0
Foster Care Therapeutic (TFC I)							YTD							
HCPC: S5145	Und	der 18		18-20			21-64			65+			Total	
Total Number of Unduplicated Members Receiving Service Total Number of Services (Per Diem)		0		0			0			0			0	
Per Diem Per Client Receiving Service		ND		ND			ND			ND			ND	
Total Dollar Amount for Service(s)	\$		0	\$	0	\$		0	\$		0	\$		0
Foster Care Therapeutic (TFC II)							YTD							
HCPC: S5145-U1	Unc	der 18		18-20			21-64			65+			Total	
Total Number of Unduplicated Members Receiving Service		•		-										
Total Number of Services (Per Diem) Per Diem Per Client Receiving Service		0 ND		0 ND			0 ND			0 ND			0 ND	
Total Dollar Amount for Service(s)	\$		0	\$ IND	0	\$	NU	0	\$	IND	0	\$	IND	0
	_						YTD							
SERVICE CATEGORY LEVEL - TOTAL - RESIDENTIAL SERVICES CATEGORY		dor 19		18-20			21-64			65+			Total	
	Und													
Total Number of Unduplicated Members Receiving Service	Unc					_						-		
Total Number of Unduplicated Members Receiving Service Total Dollar Amount per Service Category	Und \$		0	\$	0	\$		0	\$		0	\$		0
	Unc \$		0	\$	0	\$		0	\$		0	\$		0
Total Dollar Amount per Service Category	Und \$		0	\$	0	\$		0	\$		0	\$		0
Total Dollar Amount per Service Category INTENSIVE OUTPATIENT SERVICES CATEGORY	Unc		0	\$	0	\$		0	\$		0	\$		0
Total Dollar Amount per Service Category INTENSIVE OUTPATIENT SERVICES CATEGORY Intensive Outpatient Program Services	\$		0	\$ 49.00	0	\$	YTD	0	\$	051	0	\$	Tent	0
Total Dollar Amount per Service Category INTENSIVE OUTPATIENT SERVICES CATEGORY Intensive Outpatient Program Services HCPC: H0015	\$		0	\$ 18-20	0	\$	YTD 21-64	0	\$	65+	0	\$	Total	0
Total Dollar Amount per Service Category INTENSIVE OUTPATIENT SERVICES CATEGORY Intensive Outpatient Program Services	\$ Und		0	\$ 18-20	0	\$		0	\$	65+	0	\$	Total 0	0
Total Dollar Amount per Service Category INTENSIVE OUTPATIENT SERVICES CATEGORY Intensive Outpatient Program Services HCPC: H0015 Total Number of Unduplicated Members Receiving Service Total Number of Services (Hour) Hour Per Client Receiving Service	\$ Und	der 18 0 ND		\$		\$	21-64		\$			\$		0
Total Dollar Amount per Service Category INTENSIVE OUTPATIENT SERVICES CATEGORY Intensive Outpatient Program Services HOPE: HODI's Total Number of Unduplicated Members Receiving Service Total Number of Services (Hour)	\$ Und	der 18 0 ND	0	\$ 0	0	\$	21-64	0	\$	0	0	\$	0	0



Reporting Period		through					
MCO Name				İ			
Report Run Date				I			
Please note all available CPT, HCPCS, CDT, Revenue and Services Codes are provided in the instructions for this							
Intensive Outpatient Program Services	report.		Quarter 1				
HCPC: T1007-U6	Under 18	18-20	21-64	65+		Total	
Total Number of Unduplicated Members Receiving Service							
Total Number of Services (Product)						0	
Product Per Client Receiving Service	ND	ND	ND	ND		ND	_
Total Dollar Amount for Service(s)					\$		0
Multi-Systemic Therapy			Quarter 1				
HCPC: H2033-HO, H2033-HN	Under 18	18-20	21-64	65+		Total	
Total Number of Unduplicated Members Receiving Service							
Total Number of Services (Hour) Hour Per Client Receiving Service	ND	ND	ND	ND		0 ND	
Total Dollar Amount for Service(s)	1,0	110	1,0	110	s		0
Partial Hospitalization			Quarter 1 21-64	65+		Total	
Revenue Code: 0912 Total Number of Unduplicated Members Receiving Service	Under 18	18-20	21-64	65+		I otal	
Total Number of Onduplicated Members Receiving Service Total Number of Services (Per Diem)						0	
Per Diem Per Client Receiving Service	ND	ND	ND	ND		ND	
Total Dollar Amount for Service(s)					\$		0
Hospital Outpatient Psychiatric Services – Outpatient Hospital Professional Component BH Services			Quarter 1				
Revenue Code: 0914, 0915, 0916	Under 18	18-20	21-64	65+		Total	
Total Number of Unduplicated Members Receiving Service							
Total Number of Services (Session)						0	
Session Per Client Receiving Service	ND	ND	ND	ND		ND	0
Total Dollar Amount for Service(s)					\$		0
SERVICE CATEGORY LEVEL - TOTAL - INTENSIVE OUTPATIENT SERVICES CATEGORY			Quarter 1				
	Under 18	18-20	21-64	65+		Total	
Total Number of Unduplicated Members Receiving Service							
T-1-1 D-11-1 A-1-1-11 O-1-1-1 O-1-1-1-1		e 0	e 0	0	0 6		٥
Total Dollar Amount per Service Category	\$ 0	\$ 0	\$ 0	\$	0 \$		0
Total Dollar Amount per Service Category	\$ 0	\$ 0	\$ 0	\$	0 \$		0
	\$ 0	\$ 0	\$ 0	\$	0 \$		0
RECOVERY SERVICES CATEGORY	\$ 0	\$ 0		\$	0 \$		0
RECOVERY SERVICES CATEGORY Comprehensive Community Support Services			Quarter 1		0 \$		0
RECOVERY SERVICES CATEGORY	\$ 0	18-20		65+	0 \$	Total	0
RECOVERY SERVICES CATEGORY Comprehensive Community Support Services HCPC: 12015-HM, 12015-HM, 12015-HO Total Number of Unduplicated Members Receiving Service Total Number of Services (Hour)	Under 18	18-20	Quarter 1 21-64	65+	0 \$	Total 0	0
RECOVERY SERVICES CATEGORY Comprehensive Community Support Services HCPC: 12015-1M, 12015-1H, 12015-1O Total Number of Unduplicated Members Receiving Service Total Number of Services (Hour) Hour Per Client Receiving Service			Quarter 1		0 \$	Total 0 ND	
RECOVERY SERVICES CATEGORY Comprehensive Community Support Services HCPC: 12015-HM, 12015-HM, 12015-HO Total Number of Unduplicated Members Receiving Service Total Number of Services (Hour)	Under 18	18-20	Quarter 1 21-64	65+	0 \$	Total 0 ND	0
RECOVERY SERVICES CATEGORY Comprehensive Community Support Services HCPC: 12015-1M, 12015-1H, 12015-1O Total Number of Unduplicated Members Receiving Service Total Number of Services (Hour) Hour Per Client Receiving Service	Under 18	18-20	Quarter 1 21-64	65+	0 \$	Total 0 ND	
RECOVERY SERVICES CATEGORY Comprehensive Community Support Services HCPC: H2015-HM, H2015-HM, H2015-HD Total Number of Unduplicated Members Receiving Service Total Number of Services (Hour) Hour Per Clien Receiving Service Total Dollar Amount for Service(s) Behavior Management Skills Development (BMS)	Under 18	18-20 ND	Quarter 1 21-64 ND Quarter 1	65+ ND	0 \$	Total 0 ND	
RECOVERY SERVICES CATEGORY Comprehensive Community Support Services HCPC: H2015-HM, H2015-HM, H2015-HO Total Number of Unduplicated Members Receiving Service Total Number of Services (Hour) Hour Per Client Receiving Service Total Dollar Amount for Service(s) Behavior Management Skills Development (BMS) HCPC: H2014 4	Under 18	18-20	Quarter 1 21-64 ND	65+	0 \$	Total 0 ND	
RECOVERY SERVICES CATEGORY Comprehensive Community Support Services HCPC: H2015-HM, H2015-HM, H2015-HD Total Number of Unduplicated Members Receiving Service Total Number of Services (Hour) Hour Per Client Receiving Service Total Dollar Amount for Service(s) Behavior Management Skills Development (BMS) HCPC: H2014 Total Number of Unduplicated Members Receiving Service	Under 18	18-20 ND	Quarter 1 21-64 ND Quarter 1	65+ ND	\$	Total 0 ND	
RECOVERY SERVICES CATEGORY Comprehensive Community Support Services HCPC: H2015-HM, H2015-HM, H2015-HO Total Number of Unduplicated Members Receiving Service Total Number of Services (Hour) Hour Per Client Receiving Service Total Dollar Amount for Service(s) Behavior Management Skills Development (BMS) HCPC: H2014 Total Number of Unduplicated Members Receiving Service Total Number of Services (Hour) Total Number of Services (Hour)	Under 18 ND Under 18	18-20 ND	Quarter 1	65+ ND	\$	Total O ND Total	
RECOVERY SERVICES CATEGORY Comprehensive Community Support Services HCPC: 12015-14M, 12015-14M, 12015-14M Total Number of Unduplicated Members Receiving Service Total Number of Services (HOUT) HOUR Per Clent Receiving Service Total Number of Services (HOUT) HOUR Per Clent Receiving Service Total Other Amount for Service(s) Behavior Management Skills Development (BMS) HCPC: 12014 Total Number of Unduplicated Members Receiving Service Total Number of Services (Hour) Hour Per Clent Receiving Service	Under 18	18-20 ND	Quarter 1 21-64 ND Quarter 1	65+ ND	S S	Total O ND Total O ND	
RECOVERY SERVICES CATEGORY Comprehensive Community Support Services HCPC: H2015-HM, H2015-HM, H2015-HO Total Number of Unduplicated Members Receiving Service Total Number of Services (Hour) Hour Per Client Receiving Service Total Dollar Amount for Service(s) Behavior Management Skills Development (BMS) HCPC: H2014 Total Number of Unduplicated Members Receiving Service Total Number of Services (Hour) Total Number of Services (Hour)	Under 18 ND Under 18	18-20 ND	Quarter 1	65+ ND	s	Total O ND Total O ND	0
RECOVERY SERVICES CATEGORY Comprehensive Community Support Services HCPC: H2015-HM, H2015-HM, H2015-HO Total Number of Unduplicated Members Receiving Service Total Number of Services (H2017) Hour Per Client Receiving Service Total Dollar Amount for Service(s) Behavior Management Skills Development (BMS) HCPC: H2014 Total Number of Unduplicated Members Receiving Service Total Number of Services (H2017) Hour Per Client Receiving Service Total Dollar Amount for Service(s)	Under 18 ND Under 18	18-20 ND	Ouarter 1 21-64 ND Ouarter 1 21-64 ND	65+ ND	s	Total O ND Total O ND	0
RECOVERY SERVICES CATEGORY Comprehensive Community Support Services HCPC: H2015-HM, H2	Under 18 ND Under 18	18-20 ND 18-20	Quarter 1 21-64 ND Ouarter 1 21-64 NO Quarter 1	85+ ND ND 65+	s	Total 0 ND Total 0 ND	0
RECOVERY SERVICES CATEGORY Comprehensive Community Support Services HCPC: H2015-HM, H2015-HM, H2015-HO Total Number of Unduplicated Members Receiving Service Total Number of Services (Hour) Hour Per Client Receiving Service Total Dollar Amount for Service(s) Behavior Management Skills Development (BMS) HCPC: H2014 Total Number of Unduplicated Members Receiving Service Total Number of Services (Hour) Hour Per Client Receiving Service Total Number of Services (Hour) Hour Per Client Receiving Service Total Dollar Amount for Service(s)	Under 18 ND Under 18	18-20 ND	Ouarter 1 21-64 ND Ouarter 1 21-64 ND	65+ ND	s	Total O ND Total O ND	0
RECOVERY SERVICES CATEGORY Comprehensive Community Support Services HCPC: H2015-HM, H2	Under 18 ND Under 18	18-20 ND 18-20	Quarter 1 21-64 ND Ouarter 1 21-64 NO Quarter 1	85+ ND ND 65+	s	Total O ND Total O ND Total	0
RECOVERY SERVICES CATEGORY Comprehensive Community Support Services HCPC: H2015-HM, H2	Under 18 ND Under 18	18-20 ND 18-20	Quarter 1 21-64 ND Ouarter 1 21-64 NO Quarter 1	85+ ND ND 65+	s	Total 0 ND Total 0 ND	0
RECOVERY SERVICES CATEGORY Comprehensive Community Support Services HCPC: H2015-HM, H2015-HM, H2015-HO Total Number of Unduplicated Members Receiving Service Total Number of Services (Hour) Hour Per Client Receiving Service Total Dollar Amount for Service(s) Behavior Management Skills Development (BMS) HCPC: H2014 Total Number of Services (Hour) Hour Per Client Receiving Service Total Number of Services (Hour) Hour Per Client Receiving Service Total Number of Services (Hour) Hour Per Client Receiving Service Total Dollar Amount for Service(s) Adaptive Skills Building HCPC: H2014-U1 Total Number of Unduplicated Members Receiving Service Total Number of Services (Hour)	Under 18 ND Under 18 ND Under 18	18-20 ND 18-20 ND	Ouarter 1	65+ ND 65+ ND	s	Total O ND Total O ND Total O O ND	0
RECOVERY SERVICES CATEGORY Comprehensive Community Support Services HCPC: H2015-HM, H2	Under 18 ND Under 18 ND Under 18	18-20 ND 18-20 ND	Ouarter 1	65+ ND 65+ ND	s	Total O ND Total O ND Total O O ND	0
RECOVERY SERVICES CATEGORY Comprehensive Community Support Services HCPC: H2015-HM, H2	Under 18 ND Under 18 ND Under 18	18-20 ND 18-20 ND	Ouarter 1	65+ ND 65+ ND	s	Total O ND Total O ND Total O O ND	0
RECOVERY SERVICES CATEGORY Comprehensive Community Support Services HCPC: 12015-14M, 12015-14M, 12015-14M Total Number of Unduplicated Members Receiving Service Total Number of Services (Hour) Hour Per Clear Receiving Service Total Dollar Amount for Service(g) Behavior Management Skills Development (BMS) HCPC: 12014 Total Number of Services (Hour) Hour Per Clear Receiving Service Total Number of Services (Hour) Hour Per Clear Receiving Service Total Dollar Amount for Service(g) Adaptive Skills Building HCPC: 12014-U1 Total Number of Services (Hour) Hour Per Clear Receiving Service Total Dollar Amount for Service(g) Total Number of Services (Hour) Hour Per Clear Receiving Service Total Number of Services (Hour) Hour Per Clear Receiving Service Total Number of Services (Hour) Hour Per Clear Receiving Service Total Dollar Amount for Service(g) Per Per Clear Receiving Service Total Dollar Amount of Services (Hour) Hour Per Clear Receiving Service Total Dollar Amount for Service(g)	Under 18 ND Under 18 ND Under 18	18-20 ND 18-20 ND	Ouarter 1 21-64 ND ND Ouarter 1 21-64 ND Ouarter 1 And ND ND ND	65+ ND 65+ ND	s	Total O ND Total O ND Total O O ND	0
RECOVERY SERVICES CATEGORY Comprehensive Community Support Services HCPC: 12013-HM, 12013-HM, 12015-HO Total Number of Unduplicated Members Receiving Service Total Number of Services (Hour) Hour Per Client Receiving Service Total Dalar Amount for Service(s) Behavior Management Skills Development (BMS) HCPC: 12014 Total Number of Unduplicated Members Receiving Service Total Number of Services (Hour) Hour Per Client Receiving Service Total Number of Services (Hour) Hour Per Client Receiving Service Total Number of Services (Hour) Hour Per Client Receiving Service Total Number of Services (Hour) Hour Per Client Receiving Service Total Number of Unduplicated Members Receiving Service Total Number of Services (Hour) Hour Per Client Receiving Service Total Number of Services (Hour) Hour Per Client Receiving Service Total Dollar Amount for Service(s)	Under 18 Under 18 ND Under 18 Under 18	18-20 ND 18-20 ND	Ouarter 1 21-64 ND Ouarter 1 21-64 ND Ouarter 1 21-64 NO Ouarter 1 Ouarter 1	85+ ND ND 65+ ND ND ND	s	Total O NID Total O ND Total Total Total Total	0
RECOVERY SERVICES CATEGORY Comprehensive Community Support Services HCPC: 12015-14M, 12015-14M, 12015-14M Total Number of Unduplicated Members Receiving Service Total Number of Services (Hour) Hour Per Clerik Receiving Service Total Dollar Amount for Service(g) Behavior Management Skills Development (BMS) HCPC: 12014 Total Number of Services (Hour) Hour Per Clerik Receiving Service Total Number of Services (Hour) Hour Per Clerik Receiving Service Total Dollar Amount for Service(g) Adaptive Skills Building HCPC: 12014-U1 Total Number of Services (Hour) Hour Per Clerik Receiving Service Total Dollar Amount for Service(g) Total Number of Services (Hour) Hour Per Clerik Receiving Service Total Number of Services (Hour) Hour Per Clerik Receiving Service Total Number of Services (Hour) Hour Per Clerik Receiving Service Total Dollar Amount for Service(g) Total Dollar Amount for Service(g) Total Dollar Amount for Service(g) Total Dollar Amount for Service (Hour) Hour Per Clerik Receiving Service Total Dollar Amount for Service(g) Total Dollar Amount for Service(g) Total Dollar Amount for Service(g) Total Number of Unduplicated Members Receiving Service Total Number of Unduplicated Members Receiving Service Total Number of Services (Hour)	Under 18 ND Under 18 ND Under 18 Under 18 Under 18	18-20 ND ND 18-20 ND	Ouarter 1 21-64 ND Ouarter 1 21-64 ND Ouarter 1 21-64 ND Ouarter 1 21-64	65+ ND ND 65+ ND ND 65+	s	Total O ND Total O ND Total O ND Total O ND Total O O ND	0
RECOVERY SERVICES CATEGORY Comprehensive Community Support Services HCPC: 12013-HM, 12013-HM, 12015-HO Total Number of Unduplicated Members Receiving Service Total Number of Services (Hour) Hour Par Client Receiving Service Total Dalar Amount for Service(s) Behavior Management Skills Development (BMS) HCPC: H2014 Total Number of Unduplicated Members Receiving Service Total Number of Services (Hour) Hour Par Client Receiving Service Total Number of Services (Hour) Total Number of Services (Hour) Hour Par Client Receiving Service) Total Number of Services (Hour) Hour Par Client Receiving Service Total Number of Services (Hour) Hour Par Client Receiving Service Total Number of Services (Hour) Hour Par Client Receiving Service Total Number of Services (Hour) Hour Par Client Receiving Service Total Dollar Amount for Service(s) Psychosocial Rehab SVCS-PSR HCPC: 12017, H2017-HQ Total Number of Unduplicated Members Receiving Service Total Number of Receiving Service	Under 18 Under 18 ND Under 18 Under 18	18-20 ND 18-20 ND	Ouarter 1 21-64 ND Ouarter 1 21-64 ND Ouarter 1 21-64 NO Ouarter 1 Ouarter 1	85+ ND ND 65+ ND ND ND	s	Total O ND	0
RECOVERY SERVICES CATEGORY Comprehensive Community Support Services HCPC: 12015-14M, 12015-14M, 12015-14M Total Number of Unduplicated Members Receiving Service Total Number of Services (Hour) Hour Per Clerik Receiving Service Total Dollar Amount for Service(g) Behavior Management Skills Development (BMS) HCPC: 12014 Total Number of Services (Hour) Hour Per Clerik Receiving Service Total Number of Services (Hour) Hour Per Clerik Receiving Service Total Dollar Amount for Service(g) Adaptive Skills Building HCPC: 12014-U1 Total Number of Services (Hour) Hour Per Clerik Receiving Service Total Dollar Amount for Service(g) Total Number of Services (Hour) Hour Per Clerik Receiving Service Total Number of Services (Hour) Hour Per Clerik Receiving Service Total Number of Services (Hour) Hour Per Clerik Receiving Service Total Dollar Amount for Service(g) Total Dollar Amount for Service(g) Total Dollar Amount for Service(g) Total Dollar Amount for Service (Hour) Hour Per Clerik Receiving Service Total Dollar Amount for Service(g) Total Dollar Amount for Service(g) Total Dollar Amount for Service(g) Total Number of Unduplicated Members Receiving Service Total Number of Unduplicated Members Receiving Service Total Number of Services (Hour)	Under 18 ND Under 18 ND Under 18 Under 18 Under 18	18-20 ND ND 18-20 ND	Ouarter 1 21-64 ND Ouarter 1 21-64 ND Ouarter 1 21-64 ND Ouarter 1 21-64	65+ ND ND 65+ ND ND 65+	s	Total O ND	0
RECOVERY SERVICES CATEGORY Comprehensive Community Support Services HCPC: 12013-14M, 12013-14M, 12013-14M, 12013-14M Total Number of Unduplicated Members Receiving Service Total Number of Services (Hour) Hour Per Client Receiving Service Total Dollar Amount for Service(s) Sehavior Management Skills Development (BMS) HCPC: 14014 Total Number of Unduplicated Members Receiving Service Total Number of Services (Hour) Hour Per Client Receiving Service Total Dollar Amount for Service(s) Adaptive Skills Building HCPC: 12014-U1 HUP Client Receiving Service Total Number of Services (Hour) Hup Per Client Receiving Service Total Number of Services (Hour) Hup Per Client Receiving Service Total Number of Services (Hour) Hup Per Client Receiving Service Total Dollar Amount for Service(s) Revenue of Unduplicated Members Receiving Service Total Dollar Amount for Service(s) Revenue of Unduplicated Members Receiving Service Total Dollar Amount for Service(s) Revenue of Unduplicated Members Receiving Service Total Dollar Amount for Service(s)	Under 18 ND Under 18 ND Under 18 Under 18 Under 18	18-20 ND ND 18-20 ND	Quarter 1 21-64 ND Ouarter 1 21-64 ND Ouarter 1 21-64 ND Ouarter 1 21-64 ND	65+ ND ND 65+ ND ND 65+	s	Total O ND	0
RECOVERY SERVICES CATEGORY Comprehensive Community Support Services HCPC: 12015-HM, 12015-HM, 12015-HO Total Number of Unduplicated Members Receiving Service Total Number of Services (Hour) Hour Par Client Receiving Service Total Dollar Amount for Service(s) Behavior Management Skills Development (BMS) HCPC: 12014 Total Number of Unduplicated Members Receiving Service Total Number of Unduplicated Members Receiving Service Total Number of Services (Hour) Hour Par Client Receiving Service Total Number of Services (Hour) Hour Par Client Receiving Service Total Dollar Amount for Service(s) Adaptive Skills Building HCPC: 12014-U1 Total Number of Unduplicated Members Receiving Service Total Number of Services (Hour) Hour Par Client Receiving Service Total Number of Services (Hour) Hour Par Client Receiving Service Total Number of Services (Hour) Hour Par Client Receiving Service Total Number of Services (Hour) Total Number of Services (Hour) Hour Par Client Receiving Service Total Number of Services (Hour) Hour Par Client Receiving Service Total Number of Services (Hour) Hour Par Client Receiving Service Total Number of Services (Hour) Hour Par Client Receiving Service Total Dollar Amount for Service(s)	Under 18 Under 18 Under 18 ND Under 18 ND Under 18	18-20 ND 18-20 ND 18-20 ND	Quarter 1	85+ ND ND 65+ ND ND 65+ ND ND	s	Total O ND	0
RECOVERY SERVICES CATEGORY Comprehensive Community Support Services HCPC: H2015-HM, H2	Under 18 ND Under 18 ND Under 18 Under 18 Under 18	18-20 ND ND 18-20 ND	Quarter 1 21-64 ND Ouarter 1 21-64 ND Ouarter 1 21-64 ND Ouarter 1 21-64 ND	65+ ND ND 65+ ND ND 65+	s	Total O ND	0
RECOVERY SERVICES CATEGORY Comprehensive Community Support Services HCPC: H2015-HM, H2015-HM, H2015-HO Total Number of Unduplicated Members Receiving Service Total Number of Services (Hour) Hour Par Client Receiving Service Total Dollar Amount for Service(s) Behavior Management Skills Development (BMS) HCPC: H2014 Total Number of Unduplicated Members Receiving Service Total Number of Services (Hour) Hour Par Client Receiving Service Total Number of Services (Hour) Hour Par Client Receiving Service) Total Dollar Amount for Service(s) Adaptive Skills Building HCPC: H2014-Unduplicated Members Receiving Service Total Dollar Amount for Services (Hour) Hour Par Client Receiving Service Total Dollar Amount for Services (Hour) Hour Par Client Receiving Service Total Dollar Amount for Services (Hour) Hour Par Client Receiving Service Total Dollar Amount for Services (Hour) Hour Par Client Receiving Service Total Number of Unduplicated Members Receiving Service Total Number of Unduplicated Members Receiving Service Total Number of Unduplicated Members Receiving Service Total Dollar Receiving Service Total Dollar Amount for Service(s) Family Support Services HCPC: SS110	Under 18 Under 18 Under 18 ND Under 18 ND Under 18	18-20 ND 18-20 ND 18-20 ND	Quarter 1	85+ ND ND 65+ ND ND 65+ ND ND	s	Total O ND Total O ND Total O ND Total O ND Total Total Total Total Total	0
RECOVERY SERVICES CATEGORY Comprehensive Community Support Services HCPC: H2015-HM, H2	Under 18 Under 18 Under 18 ND Under 18 ND Under 18 Under 18	18-20 ND 18-20 ND 18-20 ND	Quarter 1 21-64 ND Ouarter 1 21-64 ND Ouarter 1 21-64 ND Ouarter 1 21-64 ND Ouarter 1 21-64	85+ ND ND 85+ ND ND ND 85+ ND ND 65+	s	Total O ND	0
RECOVERY SERVICES CATEGORY Comprehensive Community Support Services HCPC: H2015-HM, H2015-HM, H2015-HO Total Number of Unduplicated Members Receiving Service Total Number of Services (Hour) Hour Par Client Receiving Service Total Dollar Amount for Service(s) Behavior Management Skills Development (BMS) HCPC: H2014 Total Number of Unduplicated Members Receiving Service Total Number of Services (Hour) Hour Par Client Receiving Service Total Number of Services (Hour) Hour Par Client Receiving Service) Total Dollar Amount for Service(s) Adaptive Skills Building HCPC: H2014-Unduplicated Members Receiving Service Total Dollar Amount for Services (Hour) Hour Par Client Receiving Service Total Dollar Amount for Services (Hour) Hour Par Client Receiving Service Total Dollar Amount for Services (Hour) Hour Par Client Receiving Service Total Dollar Amount for Services (Hour) Hour Par Client Receiving Service Total Number of Unduplicated Members Receiving Service Total Number of Unduplicated Members Receiving Service Total Number of Unduplicated Members Receiving Service Total Dollar Receiving Service Total Dollar Amount for Service(s) Family Support Services HCPC: SS110	Under 18 Under 18 Under 18 ND Under 18 ND Under 18	18-20 ND 18-20 ND 18-20 ND	Quarter 1	85+ ND ND 65+ ND ND 65+ ND ND	s	Total O ND	0



Reporting Period MCO Name						
Report Run Date						
Please note all available CPT, HCPCS, CDT, Revenue and Services Codes are provided in the instructions for thi	e ron					
Intensive Outpatient Program Services	5 Tep		Quarter 2			
HCPC: T1007-U6	Under 18	18-20	21-64	65+	Tota	1
Total Number of Unduplicated Members Receiving Service						
Total Number of Services (Product)					0	
Product Per Client Receiving Service	ND	ND	ND	ND	ND	0
Total Dollar Amount for Service(s)					\$	U
Multi-Systemic Therapy			Quarter 2			
HCPC: H2033-HO, H2033-HN	Under 18	18-20	21-64	65+	Tota	1
Total Number of Unduplicated Members Receiving Service						
Total Number of Services (Hour) Hour Per Client Receiving Service	ND	ND	ND	ND	0 ND	
Total Dollar Amount for Service(s)	ND	ND	IND	IND	S	0
Total Bolial Allibant for Got Moday					*	
Partial Hospitalization			Quarter 2			
Revenue Code: 0912	Under 18	18-20	21-64	65+	Tota	l
Total Number of Unduplicated Members Receiving Service Total Number of Services (Per Diem)					0	
Per Diem Per Client Receiving Service	ND	ND	ND	ND	ND ND	
Total Dollar Amount for Service(s)	1.5	• • • • • • • • • • • • • • • • • • •			\$	0
Hospital Outpatient Psychiatric Services – Outpatient Hospital Professional Component BH Services Revenue Code: 0914, 0915, 0916	Under 18	18-20	Quarter 2 21-64	65+	Tota	
Total Number of Unduplicated Members Receiving Service	Officer 18	10-20	21-04	03+	TOtal	
Total Number of Services (Session)					0	
Session Per Client Receiving Service	ND	ND	ND	ND	ND	
Total Dollar Amount for Service(s)					\$	0
			Quarter 2			
SERVICE CATEGORY LEVEL - TOTAL - INTENSIVE OUTPATIENT SERVICES CATEGORY	Under 18	18-20	21-64	65+	Tota	1
Total Number of Unduplicated Members Receiving Service						
Total Dollar Amount per Service Category	\$ 0	\$ 0	\$ 0	\$ 0	\$	0
RECOVERY SERVICES CATEGORY Comprehensive Community Support Services LOCAL MOSE LAW M	Under 40	19.20	Quarter 2	es.	Total	
	Under 18	18-20 ND	Quarter 2 21-64 ND	65+ ND	Tota 0 ND	
Comprehensive Community Support Services HCPC: H2015-HM, H2015-HN, H2015-HO, H2015-HO Total Number of Unduplicated Members Receiving Service Total Number of Services (H201) Hour Per Client Receiving Service Total Dollar Amount for Services() Total Dollar Amount for Services() Total Dollar Amount for Services()			21-64 ND		0	0
Comprehensive Community Support Services HCPC: R035-HM, R2015-HN, P10515-HO Total Number of Unduplicated Members Receiving Service Total Number of Services (Hour) Hour Per Client Receiving Service Total Dollar Amount for Service(s) Behavior Management Skills Development (BMS) HCPC: R2014	ND	ND	ND Quarter 2	ND	0 ND \$	0
Comprehensive Community Support Services HCPC: H2015-HM, H2015-HN, H2015-HO, H2015-HO Total Number of Unduplicated Members Receiving Service Total Number of Services (H2017) Hour Per Client Receiving Service Total Dollar Amount for Services Total Number of Unduplicated Members Receiving Service Total Number of Services (H2017) Total Number of Services (H2017)	ND Under 18	ND 18-20	21-64 ND ND Quarter 2 21-64	ND 65+	0 ND S	0
Comprehensive Community Support Services HCPC: R2015-HM, R2015-HN, R2015-HO Total Number of Unduplicated Members Receiving Service Total Number of Services (Hour) Hour Per Client Receiving Service Total Dollar Amount for Service(s) Behavior Management Skills Development (BMS) HCPC: H2014 Total Number of Unduplicated Members Receiving Service Total Number of Services (Hour) Hour Per Client Receiving Service	ND	ND	ND Quarter 2	ND	0 ND \$	0
Comprehensive Community Support Services HCPC: H2015-HM, H2015-HN, H2015-HO, H2015-HO Total Number of Unduplicated Members Receiving Service Total Number of Services (H2017) Hour Per Client Receiving Service Total Dollar Amount for Services Total Number of Unduplicated Members Receiving Service Total Number of Services (H2017) Total Number of Services (H2017)	ND Under 18	ND 18-20	21-64 ND ND Quarter 2 21-64	ND 65+	0 ND S	0
Comprehensive Community Support Services HCPC: H2015-HM, H2015-HN, H2015-HO Total Number of Unduplicated Members Receiving Service Total Number of Services (H2017) Hour Per Client Receiving Service Total Dollar Amount for Service(s) Behavior Management Skills Development (BMS) HCPC: H2014 Total Number of Unduplicated Members Receiving Service Total Number of Services (H2017) Hour Per Client Receiving Service Total Dollar Amount for Service(s)	ND Under 18	ND 18-20	21-64 ND Quarter 2 21-64 ND	ND 65+	0 ND S	0
Comprehensive Community Support Services HCPC: H2015-HM, H2015-HN, H2015-HO Total Number of Unduplicated Members Receiving Service Total Number of Services (Hour) Hour Par Client Receiving Service Total Dollar Amount for Service(s) Behavior Management Skills Development (BMS) HCPC: H2014 Total Number of Unfuplicated Members Receiving Service Total Number of Unfuplicated Members Receiving Service Total Dollar Amount for Service(s) Adaptive Skills Building Adaptive Skills Building	ND Under 18	ND 18-20 ND	21-64 ND Quarter 2 21-64 ND Quarter 2 Quarter 2 Quarter 2	ND	Total	0
Comprehensive Community Support Services HCPC: H2015-HM, H2015-HN, H2015-HO Total Number of Unduplicated Members Receiving Service Total Number of Services (H2017) Hour Per Client Receiving Service Total Dollar Amount for Service(s) Behavior Management Skills Development (BMS) HCPC: H2014 Total Number of Unduplicated Members Receiving Service Total Number of Services (H2017) Hour Per Client Receiving Service Total Number of Services (H2017) Hour Per Client Receiving Service Total Dollar Amount for Service(s) Total Dollar Amount for Service(s)	ND Under 18	ND 18-20	21-64 ND Quarter 2 21-64 ND	ND 65+	0 ND S	0
Comprehensive Community Support Services HCPC: H2015-HM, H2015-HN, H2015-HO Total Number of Unduplicated Members Receiving Service Total Number of Services (Hour) Hour Per Client Receiving Service Total Dollar Amount for Service(s) Behavior Management Skills Development (BMS) HCPC: H2014 Total Number of Unduplicated Members Receiving Service Total Number of Unduplicated Members Receiving Service Total Number of Services (Hour) Hour Per Client Receiving Service Total Number of Services (Hour) Hour Per Client Receiving Service Total Number of Services (Hour) Hour Per Client Receiving Service Total Dollar Amount for Service(s) Adaptive Skills Building HCPC: H2014-U	ND Under 18	ND 18-20 ND	21-64 ND Quarter 2 21-64 ND Quarter 2 Quarter 2 Quarter 2	ND	Tota Tota	0
Comprehensive Community Support Services HCPC: H2015-HM, H2015-HN, H2015-HO Total Number of Unduplicated Members Receiving Service Total Number of Services (Hour) Hour Per Client Receiving Service Total Dollar Amount for Service(s) Behavior Management Skillis Development (BMS) HCPC: H2014 Total Number of Unduplicated Members Receiving Service Total Number of Services (Hour) Hour Per Client Receiving Service Total Number of Services (Hour) Hour Per Client Receiving Service Total Number of Services (Hour) Hour Per Client Receiving Service Total Number of Services (Hour) Total Number of Services (Hour) HOUR Per Client Receiving Service Total Number of Services (Hour) HOUR Per Client Receiving Service Total Number of Services (Hour) Hour Per Client Receiving Service Total Number of Unduplicated Members Receiving Service Total Number of Unduplicated Members Receiving Service Total Number of Services (Hour)	ND Under 18	ND 18-20 ND	21-64 ND Quarter 2 21-64 ND Quarter 2 Quarter 2 Quarter 2	ND	Total	0
Comprehensive Community Support Services HCPC: H2015-HM, H2015-HN, H2015-HO Total Number of Unduplicated Members Receiving Service Total Number of Services (H2017) Hour Per Client Receiving Service Total Dollar Amount for Service(s) Behavior Management Skills Development (BMS) HCPC: H2014 Total Number of Unduplicated Members Receiving Service Total Number of Services (H2017) Hour Per Client Receiving Service Total Number of Services (H2017) Hour Per Client Receiving Service Total Dollar Amount for Service(s) Adaptive Skills Building HCPC: H2014-U1 Total Number of Unduplicated Members Receiving Service Total Number of Services (H2017)	ND Under 18 ND Under 18	ND 18-20 ND 18-20	21-64 ND Quarter 2 21-64 ND Ouarter 2 21-64	ND 65+	Total	0
Comprehensive Community Support Services HCPC: H2015-HM, H2015-HN, H2015-HO Total Number of Unduplicated Members Receiving Service Total Number of Services (Hour) Hour Per Client Receiving Service Total Dollar Amount for Service(s) Behavior Management Skillis Development (BMS) HCPC: H2014 Total Number of Unduplicated Members Receiving Service Total Number of Services (Hour) Hour Per Client Receiving Service Total Number of Services (Hour) Hour Per Client Receiving Service Total Number of Services (Hour) Hour Per Client Receiving Service Total Number of Services (Hour) Total Number of Services (Hour) HOUR Per Client Receiving Service Total Number of Services (Hour) HOUR Per Client Receiving Service Total Number of Services (Hour) Hour Per Client Receiving Service Total Number of Unduplicated Members Receiving Service Total Number of Unduplicated Members Receiving Service Total Number of Services (Hour)	ND Under 18 ND Under 18	ND 18-20 ND 18-20	21-64 ND Quarter 2 21-64 ND Ouarter 2 21-64	ND 65+	Total	0
Comprehensive Community Support Services HCPC: H2015-HM, H2015-HN, H2015-HO Total Number of Unduplicated Members Receiving Service Total Number of Services (H2017) Hour Per Client Receiving Service Total Dollar Amount for Service(s) Behavior Management Skills Development (BMS) HCPC: H2014 Total Number of Unduplicated Members Receiving Service Total Number of Services (H2017) Hour Per Client Receiving Service Total Dollar Amount for Service(s) Adaptive Skills Building HCPC: H2014-Unduplicated Members Receiving Service Total Number of Services (H2017) Hour Per Client Receiving Service Total Dollar Receiving Service Total Dollar Receiving Service Total Dollar Amount for Service(s)	ND Under 18 ND Under 18	ND 18-20 ND 18-20	21-64 ND Ouarter 2 21-64 ND ND Ouarter 2 21-64 ND ND ND	ND 65+	Total	0
Comprehensive Community Support Services HCPC: H2015-HM, H2015-HN, H2015-HO Total Number of Unduplicated Members Receiving Service Total Number of Services (Hour) Hour Per Client Receiving Service Total Dollar Amount for Service(s) Behavior Management Skillis Development (BMS) HCPC: H2014 Total Number of Unduplicated Members Receiving Service Total Number of Services (Hour) Hour Per Client Receiving Service Total Number of Services (Hour) Hour Per Client Receiving Service Total Number of Services (Hour) Hour Per Client Receiving Service Total Number of Services (Hour) HCPC: H2014-Unduplicated Members Receiving Service Total Number of Services (Hour) HCPC: H2014-Unduplicated Members Receiving Service Total Number of Unduplicated Members Receiving Service Total Number of Services (Hour) Hour Per Client Receiving Service Total Dollar Amount for Service(s)	Under 18 Under 18 Under 18	ND 18-20 ND 18-20 ND ND	21-64 ND Ouarter 2 21-64 ND Ouarter 2 21-64 ND Ouarter 2 21-64 ND Ouarter 2 Ouarter 2 Ouarter 2 Ouarter 2	ND ND 65+	Tota Tota Tota Tota Tota ND S	0
Comprehensive Community Support Services HCPC: H2015-HM, H2015-HN, 12015-HO Total Number of Unduplicated Members Receiving Service Total Number of Services (Hour) Hour Per Client Receiving Service Total Deltar Amount for Service(s) Behavior Management Skills Development (BMS) HCPC: H2014 Total Number of Unduplicated Members Receiving Service Total Number of Services (Hour) Hour Per Client Receiving Service Total Number of Services (Hour) Hour Per Client Receiving Service Total Deltar Mount for Service(s) Adaptive Skills Building NCPC: H2014 NCPC: H2014-NUMBER OF Services (Hour) Hour Per Client Receiving Service Total Number of Unduplicated Members Receiving Service Total Number of Services (Hour) Hour Per Client Receiving Service Total Number of Services (Hour) Hour Per Client Receiving Service Total Dollar Amount for Service(s) Psychosocial Rehab SVCS-PSR HCPC: H2017, H2017-HQ Total Number of Unduplicated Members Receiving Service	ND Under 18 ND Under 18	ND 18-20 ND 18-20	21-64 ND Ouarter 2 21-64 ND ND Ouarter 2 21-64 ND ND ND	ND 65+	Total	0
Comprehensive Community Support Services HCPC: H2015-HM, H2015-HN, 19015-HO Total Number of Unduplicated Members Receiving Service Total Number of Services (H2017) Hour Per Client Receiving Service Total Dollar Amount for Service(s) Behavior Management Skills Development (BMS) HCPC: H2014 Total Number of Unduplicated Members Receiving Service Total Number of Services (H2017) Hour Per Client Receiving Service Total Dollar Amount for Service(s) Adaptive Skills Building HCPC: H2014-Services (H2017) Total Number of Services (H2017) Hour Per Client Receiving Service Total Dollar Amount for Services (H2017) Hour Per Client Receiving Service Total Number of Services (H2017) Hour Per Client Receiving Service Total Dollar Amount for Services(s)	ND Under 18 ND Under 18 ND Under 18 ND	ND 18-20 ND 18-20 ND 18-20	21-64 ND Ouarter 2 21-64 ND Quarter 2 21-64 ND Quarter 2 21-64	ND 65+ ND 65+	Tota S Tota O ND S Tota O ND S Tota O ND O ND O ND O ND O O O O O O O O O O O O O	0
Comprehensive Community Support Services HCPC: H2015-HM, H2015-HN, 12015-HO Total Number of Unduplicated Members Receiving Service Total Number of Services (Hour) Hour Per Client Receiving Service Total Description of Services (Hour) Hour Per Client Receiving Service Total Description of Services (Hour) HCPC: H2014 Total Number of Unduplicated Members Receiving Service Total Number of Services (Hour) Hour Per Client Receiving Service Total Number of Unduplicated Members Receiving Service Total Number of Services (Hour) Hour Per Client Receiving Service Total Number of Services (Hour) HCPC: H2014-Unduplicated Members Receiving Service Total Number of Services (Hour) HCPC: H2014-Unduplicated Members Receiving Service Total Number of Services (Hour) Hour Per Client Receiving Service Total Dollar Amount for Services(s) Psychosocial Rehab SVCS-PSR HCPC: H2017, H2017-HQ Total Number of Unduplicated Members Receiving Service Total Number of Receiving Service Hour Per Client Receiving Service	Under 18 Under 18 Under 18	ND 18-20 ND 18-20 ND ND	21-64 ND Ouarter 2 21-64 ND Ouarter 2 21-64 ND Ouarter 2 21-64 ND Ouarter 2 Ouarter 2 Ouarter 2 Ouarter 2	ND ND 65+	Total	0
Comprehensive Community Support Services HCPC: H2015-HM, H2015-HN, 19015-HO Total Number of Unduplicated Members Receiving Service Total Number of Services (H2017) Hour Per Client Receiving Service Total Dollar Amount for Service(s) Behavior Management Skills Development (BMS) HCPC: H2014 Total Number of Unduplicated Members Receiving Service Total Number of Services (H2017) Hour Per Client Receiving Service Total Dollar Amount for Service(s) Adaptive Skills Building HCPC: H2014-Services (H2017) Total Number of Services (H2017) Hour Per Client Receiving Service Total Dollar Amount for Services (H2017) Hour Per Client Receiving Service Total Number of Services (H2017) Hour Per Client Receiving Service Total Dollar Amount for Services(s)	ND Under 18 ND Under 18 ND Under 18 ND	ND 18-20 ND 18-20 ND 18-20	21-64 ND Ouarter 2 21-64 ND Quarter 2 21-64 ND Quarter 2 21-64	ND 65+ ND 65+	Tota S Tota O ND S Tota O ND S Tota O ND O ND O ND O ND O O O O O O O O O O O O O	0
Comprehensive Community Support Services HCPC: H2015-HM, H2015-HN, 12015-HO Total Number of Unduplicated Members Receiving Service Total Number of Services (Hour) Hour Per Client Receiving Service Total Description of Services (Hour) Hour Per Client Receiving Service Total Description of Services (Hour) HCPC: H2014 Total Number of Unduplicated Members Receiving Service Total Number of Services (Hour) Hour Per Client Receiving Service Total Number of Unduplicated Members Receiving Service Total Number of Services (Hour) Hour Per Client Receiving Service Total Number of Services (Hour) HCPC: H2014-Unduplicated Members Receiving Service Total Number of Services (Hour) HCPC: H2014-Unduplicated Members Receiving Service Total Number of Services (Hour) Hour Per Client Receiving Service Total Dollar Amount for Services(s) Psychosocial Rehab SVCS-PSR HCPC: H2017, H2017-HQ Total Number of Unduplicated Members Receiving Service Total Number of Receiving Service Hour Per Client Receiving Service	ND Under 18 ND Under 18 ND Under 18 ND	ND 18-20 ND 18-20 ND 18-20	21-64 ND Ouarter 2 21-64 ND Quarter 2 21-64 ND Quarter 2 21-64	ND 65+ ND 65+	Tota S Tota O ND S Tota O ND S Tota O ND O ND O ND O ND O O O O O O O O O O O O O	0
Comprehensive Community Support Services HCPC: 12015-HM, 2015-HN, 12015-HO Total Number of Unduplicated Members Receiving Service Total Number of Services (Hour) Hour Par Client Receiving Service Total Dollar Amount for Service(s) Behavior Management Skills Development (BMS) HCPC: 12014 Total Number of Unduplicated Members Receiving Service Total Dollar Amount for Services (Hour) Hour Par Client Receiving Service Total Dollar Amount for Service(s) Adaptive Skills Building HCPC: 12014 Adaptive Skills Building HCPC: 12014-Unduplicated Members Receiving Service Total Number of Unduplicated Members Receiving Service Total Number of Unduplicated Members Receiving Service Total Number of Services (Hour) Hour Par Client Receiving Service Total Dollar Amount for Service(s) Psychosocial Rehab SVC-PSR HCPC: 14017, 14001-140. Psychosocial Rehab SVC-PSR HCPC: 14017, 14001-140. Total Number of Services (Hour) Hour Par Client Receiving Service Total Dollar Amount for Service(s)	ND Under 18 ND Under 18 ND Under 18 ND	ND 18-20 ND 18-20 ND 18-20	21-64 ND Ouarter 2 21-64 ND Quarter 2 21-64 ND Quarter 2 21-64	ND 65+ ND 65+	Tota S Tota O ND S Tota O ND S Tota O ND O ND O ND O ND O O O O O O O O O O O O O	0
Comprehensive Community Support Services HCPC: H2015-HM, H2015-HN, H2015-HO Total Number of Unduplicated Members Receiving Service Total Number of Services (Hour) Hour Par Client Receiving Service Total Dollar Amount for Service(s) Behavior Management Skills Development (BMS) HCPC: H2014 Total Number of Unduplicated Members Receiving Service Total Dollar Amount for Service(s) Adaptive Skills Building HCPC: H2014 Adaptive Skills Building HCPC: H2014 Adaptive Skills Building HCPC: H2014 Adaptive Skills Building HCPC: H2014-Unduplicated Members Receiving Service Total Number of Unduplicated Members Receiving Service Total Number of Bereing Skills Adaptive Skills Building HCPC: H2014-U1 HDUP EVECIBER Receiving Service Total Number of Bereing Skirls Feychosocial Rehab SVCS-PSR HCPC: H2017, H2017-H0 Total Number of Unduplicated Members Receiving Service Total Dollar Amount for Service(s) Feychosocial Rehab SVCS-PSR HCPC: H2017, H2017-H0 Total Number of Unduplicated Members Receiving Service Total Dollar Amount for Service(s)	ND Under 18 ND Under 18 ND Under 18 ND	ND 18-20 ND 18-20 ND 18-20	21-64 ND Ouarter 2 21-64 ND Ouarter 2 21-64 ND Ouarter 2 21-64 ND ND Ouarter 2 21-64 ND	ND 65+ ND 65+	Tota S Tota O ND S Tota O ND S Tota O ND O ND O ND O ND O O O O O O O O O O O O O	0
Comprehensive Community Support Services HCPC: H2015-HM, H2015-HN, H2015-HO Total Number of Unduplicated Members Receiving Service Total Number of Services (Hour) Hour Per Client Receiving Service Total Dollar Amount for Service(s) Behavior Management Skills Development (BMS) HCPC: H2014 Total Number of Unduplicated Members Receiving Service Total Number of Services (Hour) Hour Per Client Receiving Service Total Number of Services (Hour) Total Number of Services (Hour) Hour Per Client Receiving Service Total Number of Services (Hour) Total Number of Services (Hour) Hour Per Client Receiving Service Total Number of Services (Hour) Hour Per Client Receiving Service Total Number of Services (Hour) Hour Per Client Receiving Service Total Number of Unduplicated Members Receiving Service Total Number of Unduplicated Members Receiving Service Total Dollar Amount for Services (Hour) Hour Per Client Receiving Service Total Number of Unduplicated Members Receiving Service Total Number of Unduplicated Members Receiving Service Total Number of Services (Hour) Hour Per Client Receiving Service Total Dollar Amount for Service(s) Family Support Services HCPC: SS110 Total Number of Induplicated Members Receiving Service	Under 18 Under 18 Under 18 Under 18 ND Under 18	ND 18-20 ND 18-20 ND ND ND ND	21-64 ND Quarter 2 21-64 ND ND Quarter 2 21-64 ND Quarter 2 21-64 ND Quarter 2 21-64	ND ND 65+ ND ND ND ND	Tota Tota Tota Tota Tota Tota	0
Comprehensive Community Support Services HCPC: H2015-HM, H2015-HN, H2015-HO Total Number of Unduplicated Members Receiving Service Total Number of Services (Hour) Hour Par Client Receiving Service Total Dollar Amount for Service(s) Behavior Management Skills Development (BMS) HCPC: H2014 Total Number of Unduplicated Members Receiving Service Total Number of Unduplicated Members Receiving Service Total Number of Services (Hour) Hard Dollar Amount for Service(s) Adaptive Skills Building HCPC: H2014-U Total Number of Unduplicated Members Receiving Service Total Number of Services (Hour) Hour Per Client Receiving Service Total Number of Unduplicated Members Receiving Service Total Number of Unduplicated Members Receiving Service Total Dollar Amount for Service(s) Psychosocial Rehab SVCS-PSR HCPC: H2017; H2017-H0 Total Number of Unduplicated Members Receiving Service Total Number of Devices Hour) Hour Per Client Receiving Service Total Number of Exervices (Hour) Hour Per Client Receiving Service Total Number of Devices Hour) Hour Per Client Receiving Service Total Number of Service Receiving Service Total Number of Devices Hour) Hour Per Client Receiving Service Total Number of Devices Hour) Hour Per Client Receiving Service Total Dollar Amount for Service(s) Family Support Services HOUR: Support Services Lotal Number of Unduplicated Members Receiving Service Total Number of Unduplicated Members Receiving Service	Under 18 Under 18 Under 18 Under 18 Under 18 Under 18	ND 18-20 ND 18-20 ND 18-20 ND 18-20 ND ND 18-20 ND ND ND 18-20 ND ND 18-20 ND ND 18-20 ND	21-64 ND Quarter 2 21-64 ND Quarter 2 21-64 ND Quarter 2 21-64 ND Quarter 2 21-64 Ouarter 2 21-64	65+ ND ND 65+ ND 65+ ND	Total S Total	0
Comprehensive Community Support Services HCPC: H2015-HM, H2015-HN, H2015-HO Total Number of Unduplicated Members Receiving Service Total Number of Services (Hour) Hour Per Client Receiving Service Total Dollar Amount for Service(s) Behavior Management Skills Development (BMS) HCPC: H2014 Total Number of Unduplicated Members Receiving Service Total Number of Services (Hour) Hour Per Client Receiving Service Total Number of Services (Hour) Total Number of Services (Hour) Hour Per Client Receiving Service Total Number of Services (Hour) Total Number of Services (Hour) Hour Per Client Receiving Service Total Number of Services (Hour) Hour Per Client Receiving Service Total Number of Services (Hour) Hour Per Client Receiving Service Total Number of Unduplicated Members Receiving Service Total Number of Unduplicated Members Receiving Service Total Dollar Amount for Services (Hour) Hour Per Client Receiving Service Total Number of Unduplicated Members Receiving Service Total Number of Unduplicated Members Receiving Service Total Number of Services (Hour) Hour Per Client Receiving Service Total Dollar Amount for Service(s) Family Support Services HCPC: SS110 Total Number of Induplicated Members Receiving Service	Under 18 Under 18 Under 18 Under 18 ND Under 18	ND 18-20 ND 18-20 ND ND ND ND	21-64 ND Quarter 2 21-64 ND ND Quarter 2 21-64 ND Quarter 2 21-64 ND Quarter 2 21-64	ND ND 65+ ND ND ND ND	Tota Tota Tota Tota Tota Tota	0



	_					
Reporting Period MCO Name						
Report Run Date						
	_					
Please note all available CPT, HCPCS, CDT, Revenue and Services Codes are provided in the instructions for this r	ер					
Intensive Outpatient Program Services HCPC: T1007-U6	Under 18	18-20	Quarter 3 21-64	65+	-	Total
Total Number of Unduplicated Members Receiving Service	Olider 18	10-20	21-04	03+		TURI
Total Number of Services (Product)						0
Product Per Client Receiving Service	ND	ND	ND	ND		ND
Total Dollar Amount for Service(s)					\$	0
Multi-Systemic Therapy			Quarter 3			
HCPC: H2033-HO, H2033-HN	Under 18	18-20	21-64	65+		Total
Total Number of Unduplicated Members Receiving Service						
Total Number of Services (Hour)						0
Hour Per Client Receiving Service Total Dollar Amount for Service(s)	ND	ND	ND	ND		ND 0
Total Dollar Amount for Service(s)	-	-		-	ş	- 0
Partial Hospitalization			Quarter 3			
Revenue Code: 0912	Under 18	18-20	21-64	65+		Total
Total Number of Unduplicated Members Receiving Service Total Number of Services (Per Diem)						0
Per Diem Per Client Receiving Service	ND	ND	ND	ND		ND ND
Total Dollar Amount for Service(s)	IND	IND	110	IVD	s	0
		·				
Hospital Outpatient Psychiatric Services – Outpatient Hospital Professional Component BH Services			Quarter 3			
Revenue Code: 0914, 0915, 0916 Total Number of Unduplicated Members Receiving Service	Under 18	18-20	21-64	65+		Total
Total Number of Services (Session)	†					0
Session Per Client Receiving Service	ND	ND	ND	ND		ND
Total Dollar Amount for Service(s)					\$	0
			Quarter 3			
SERVICE CATEGORY LEVEL - TOTAL - INTENSIVE OUTPATIENT SERVICES CATEGORY	Under 18	18-20	21-64	65+		Total
SERVICE CATEGORY LEVEL - TOTAL - INTENSIVE OUTPATIENT SERVICES CATEGORY Total Number of Unduplicated Members Receiving Service	Under 18		21-64			
	Under 18 \$ 0	18-20 \$ 0			0 \$	Total 0
Total Number of Unduplicated Members Receiving Service Total Dollar Amount per Service Category RECOVERY SERVICES CATEGORY			\$ 0			
Total Number of Unduplicated Members Receiving Service Total Dollar Amount per Service Category RECOVERY SERVICES CATEGORY Comprehensive Community Support Services HPCP: 42015-HM, 12015-HM, 12015-HO			21-64		0 \$	
Total Number of Unduplicated Members Receiving Service Total Dollar Amount per Service Category RECOVERY SERVICES CATEGORY Comprehensive Community Support Services HCPC: 182015-HM, H2015-HO, 17014 Number of Unduplicated Members Receiving Service	\$ 0	\$ 0	21-64 \$ 0	\$	0 \$	O
Total Number of Unduplicated Members Receiving Service Total Dollar Amount per Service Category RECOVERY SERVICES CATEGORY Comprehensive Community Support Services HQCP: ADDIS-HM, ADDIS-HM, PUSDS-HM, PUSDS-HO Total Number of Unduplicated Members Receiving Service Total Number of Services (HQC) Total Number of Services (HQC) Total Number of Services (HQC)	\$ 0	\$ 0	21-64 \$ 0 Quarter 3 21-64	65+	0 \$	Total
Total Number of Unduplicated Members Receiving Service Total Dollar Amount per Service Category RECOVERY SERVICES CATEGORY Comprehensive Community Support Services HCPC: H2015-HM, H2015-HD, H2015-HD Total Number of Unduplicated Members Receiving Service Total Number of Services (Hour) Hour Per Clenn Receiving Service	\$ 0	\$ 0	21-64 \$ 0	\$	0 \$	Total 0 ND
Total Number of Unduplicated Members Receiving Service Total Dollar Amount per Service Category RECOVERY SERVICES CATEGORY Comprehensive Community Support Services HQCP: ADDIS-HM, ADDIS-HM, PUSDS-HM, PUSDS-HO Total Number of Unduplicated Members Receiving Service Total Number of Services (HQC) Total Number of Services (HQC) Total Number of Services (HQC)	\$ 0	\$ 0	21-64 \$ 0 Quarter 3 21-64	65+	0 \$	Total
Total Number of Unduplicated Members Receiving Service Total Dollar Amount per Service Category RECOVERY SERVICES CATEGORY Comprohensive Community Support Services HPCP: ASIGN-HH, AUGST-HN, URDST-HO Total Number of Unduplicated Members Receiving Service Total Number of Services (Hour) Hour Per Client Receiving Service Total Dollar Amount for Service(s)	\$ 0	\$ 0	21-64 \$ 0 Quarter 3 21-64 ND	65+	0 \$	Total 0 ND
Total Number of Unduplicated Members Receiving Service Total Dollar Amount per Service Category RECOVERY SERVICES CATEGORY Comprehensive Community Support Services HCPC: H2015-HM, H2015-HN, H2015-HO Total Number of Unduplicated Members Receiving Service Total Number of Services (Hour) Hour Per Clenn Receiving Service Total Dollar Amount for Service(s) Behavior Management Skills Development (BMS)	S 0 Under 18	\$ 0	S 0 Ouarter 3 21-64 ND Ouarter 3	\$ 65+	0 \$	Total O ND O
Total Number of Unduplicated Members Receiving Service Total Dollar Amount per Service Category RECOVERY SERVICES CATEGORY Comprohensive Community Support Services HOPC: A2015-HM, H2015-HM, 14015-HM, 14015	\$ 0	\$ 0	21-64 \$ 0 Quarter 3 21-64 ND	65+	0 \$	Total 0 ND
Total Number of Unduplicated Members Receiving Service Total Dollar Amount per Service Category RECOVERY SERVICES CATEGORY Comprehensive Community Support Services HCPC: H2015-HM, H2015-HN, H2015-HO Total Number of Unduplicated Members Receiving Service Total Number of Services (Hour) Hour Per Clent Receiving Service Total Dollar Amount for Service(s) Behavior Management Skills Development (BMS) HCPC: H2014	S 0 Under 18	\$ 0	S 0 Ouarter 3 21-64 ND Ouarter 3	\$ 65+	0 \$	Total O ND O Total
Total Number of Unduplicated Members Receiving Service Total Dollar Amount per Service Category RECOVERY SERVICES CATEGORY Comprohensive Community Support Services HOPC: ADDIT MIN HOST-SHN, MADIS-HO, MADIS-HO Total Number of Unduplicated Members Receiving Service Total Number of Services (Hour) Hour Per Client Receiving Service Total Dollar Amount for Services Dehavior Management Skills Development (BMS) HOPC: HOST-BORD Services (Hour) Total Number of Unduplicated Members Receiving Service Total Dollar Amount for Services Total Dollar Amount for Services Total Dollar Amount for Services Total Dollar Services (Hour) Total Number of Unduplicated Members Receiving Service Total Number of Services (Hour) Total Number of Services (Hour)	Under 18 ND Under 18	18-20 ND	21-64 \$ 0 Cuarter 3 21-64 ND Ouarter 3 21-64	\$ 65+	0 \$	Total O ND O Total
Total Number of Unduplicated Members Receiving Service Total Dollar Amount per Service Category RECOVERY SERVICES CATEGORY Comprehensive Community Support Services HCPC: H2015-HM, H2015-HN, H2015-HO Total Number of Unduplicated Members Receiving Service Total Number of Services (Hour) Hour Per Clent Receiving Service Total Dollar Amount for Service(s) Behavior Management Skills Development (BMS) HCPC: H2014	S 0 Under 18	\$ 0	S 0 Ouarter 3 21-64 ND Ouarter 3	\$ 65+ ND	0 \$	Total O ND O Total
Total Number of Unduplicated Members Receiving Service Total Dollar Amount per Service Category RECOVERY SERVICES CATEGORY Comprehensive Community Support Services HCPC: 12015-18H, H2015-18H, H2015-19D Total Number of Unduplicated Members Receiving Service Total Number of Services (Hour) Hour Per Clent Receiving Service Total Dollar Amount for Service(s) Behavior Management Skills Development (BMS) HCPC: 12014 Total Number of Unduplicated Members Receiving Service Total Number of Services (Hour)	Under 18 ND Under 18	18-20 ND	21-64 \$ 0 Cuarter 3 21-64 ND Ouarter 3 21-64	\$ 65+ ND	0 \$	Total O ND O Total O ND ND O
Total Number of Unduplicated Members Receiving Service Total Dollar Amount per Service Category RECOVERY SERVICES CATEGORY Comprehensive Community Support Services HCPC- 12015-HM, 12015-HM, 12015-HO Total Number of Unduplicated Members Receiving Service Total Number of Unduplicated Members Receiving Service Total Number of Dervices Hourin Hear Per Clear Receiving Services Total Dollar Amount for Service(s) Behavior Management Skills Development (BMS) HCPC- 12014 Total Number of Unduplicated Members Receiving Service Total Dollar Services (Services Hourin Hour Per Clear Receiving Service Total Dollar Receiving Service Total Dollar Amount for Service(s)	Under 18 ND Under 18	18-20 ND	Quarter 3 21-64 ND Quarter 3 21-64 ND ND ND ND ND	\$ 65+ ND	0 \$	Total O ND O Total O ND ND O
Total Number of Unduplicated Members Receiving Service Total Dollar Amount per Service Category RECOVERY SERVICES CATEGORY Comprehensive Community Support Services HCPC: H2015-HM, H2015-HN, 12015-HO Total Number of Unduplicated Members Receiving Service Total Number of Services (H0017) Hour Per Client Receiving Service Total Dollar Amount for Service(s) Behavior Management Skills Development (BMS) HCPC: H2014 Total Valued of Services (H0017) Hour Per Client Receiving Service Total Dollar Amount for Service(s) Behavior Management Skills Development (BMS) HCPC: H2014 Total Valued of Services (H0017) Hour Per Client Receiving Service Total Wander of Services (H0017) Hour Per Client Receiving Service Total Dollar Amount for Service(s) Adaptive Skills Building	Under 18 Under 18 ND Under 18	18-20 ND 18-20 ND	21-64 \$ 0 Ouarter 3 21-64 ND Ouarter 3 21-64 ND Ouarter 3 Ouarter 3 Ouarter 3	\$ 65+ ND ND ND	0 S	Total O ND Total O ND O O O O O O O O O O O O O
Total Number of Unduplicated Members Receiving Service Total Dollar Amount per Service Category RECOVERY SERVICES CATEGORY Comprehensive Community Support Services HCPC- 12015-HM, 12015-HM, 12015-HO Total Number of Unduplicated Members Receiving Service Total Number of Unduplicated Members Receiving Service Total Number of Dervices Hourin Hear Per Clear Receiving Services Total Dollar Amount for Service(s) Behavior Management Skills Development (BMS) HCPC- 12014 Total Number of Unduplicated Members Receiving Service Total Dollar Services (Services Hourin Hour Per Clear Receiving Service Total Dollar Receiving Service Total Dollar Amount for Service(s)	Under 18 ND Under 18	18-20 ND	Quarter 3 21-64 ND Quarter 3 21-64 ND ND ND ND ND	\$ 65+ ND	0 S	Total O ND O Total O ND ND O
Total Number of Unduplicated Members Receiving Service Total Dollar Amount per Service Category RECOVERY SERVICES CATEGORY Comprehensive Community Support Services McPC- 12015-14th, 12015-14th, 12015-140 Total Number of Unduplicated Members Receiving Service Total Variety of Unduplicated Members Receiving Service Total Dollar Amount for Service(s) Behavior Management Skills Development (BMS) HCPC- 12014 Total Number of Unduplicated Members Receiving Service Total Dollar Amount for Service(s) Total Dollar Amount for Service(s) Adaptive Skills Building HCPC: H2014 HCPC: H2014 HOPC H2014 Total Number of Services (s) Adaptive Skills Building HCPC: H2014-U1 Total Number of Service(s)	Under 18 Under 18 Under 18 Under 18	18-20 ND 18-20 ND	Quarter 3 21-64 ND Quarter 3 21-64 ND Quarter 3 21-64 ND Quarter 3 21-64	65+ ND 65+ ND	0 S	Total Total Total Total Total Total Total Total
Total Number of Unduplicated Members Receiving Service Total Dollar Amount per Service Category RECOVERY SERVICES CATEGORY Comprehensive Community Support Services HCPC: H2015-HM, H2015-HN, H2015-HO Total Number of Unduplicated Members Receiving Service Total Number of Services (Hour) Hour Per Client Receiving Service Total Dollar Amount for Service(s) Behavior Management Skills Development (BMS) HCPC: H2014 Total Dumber of Unduplicated Members Receiving Service Total Dumber of Unduplicated Members Receiving Service Total Number of Unduplicated Members Receiving Service Total Vamber of Services (Hour) Hour Per Client Receiving Service Total Dullar Amount for Service(s) Adaptive Skills Building HCPC: H2014-Unduplicated Members Receiving Service Total Number of Unduplicated Members Receiving Service Total Number of Unduplicated Members Receiving Service Total Number of Unduplicated Members Receiving Service Total Number of Services (Hour) Hour Per Client Receiving Service	Under 18 Under 18 ND Under 18	18-20 ND 18-20 ND	21-64 \$ 0 Ouarter 3 21-64 ND Ouarter 3 21-64 ND Ouarter 3 Ouarter 3 Ouarter 3	\$ 65+ ND ND ND	0 S	Total O Total
Total Number of Unduplicated Members Receiving Service Total Dollar Amount per Service Category RECOVERY SERVICES CATEGORY Comprehensive Community Support Services McPC- 12015-14th, 12015-14th, 12015-140 Total Number of Unduplicated Members Receiving Service Total Variety of Unduplicated Members Receiving Service Total Dollar Amount for Service(s) Behavior Management Skills Development (BMS) HCPC- 12014 Total Number of Unduplicated Members Receiving Service Total Dollar Amount for Service(s) Total Dollar Amount for Service(s) Adaptive Skills Building HCPC: H2014 HCPC: H2014 HOPC H2014 Total Number of Services (s) Adaptive Skills Building HCPC: H2014-U1 Total Number of Service(s)	Under 18 Under 18 Under 18 Under 18	18-20 ND 18-20 ND	Quarter 3 21-64 ND Quarter 3 21-64 ND Quarter 3 21-64 ND Quarter 3 21-64	65+ ND 65+ ND	0 S	Total Total Total Total Total Total Total Total
Total Number of Unduplicated Members Receiving Service Total Dollar Amount per Service Category RECOVERY SERVICES CATEGORY Comprehensive Community Support Services HCPC: H2015-HM, H2015-HN, H2015-HO Total Number of Unduplicated Members Receiving Service Total Number of Services (Hour) Hour Per Client Receiving Service Total Dollar Amount for Service(s) Behavior Management Skills Development (BMS) HCPC: H2014 Total Dumber of Unduplicated Members Receiving Service Total Dumber of Unduplicated Members Receiving Service Total Number of Unduplicated Members Receiving Service Total Vamber of Services (Hour) Hour Per Client Receiving Service Total Dullar Amount for Service(s) Adaptive Skills Building HCPC: H2014-Unduplicated Members Receiving Service Total Number of Unduplicated Members Receiving Service Total Number of Unduplicated Members Receiving Service Total Number of Unduplicated Members Receiving Service Total Number of Services (Hour) Hour Per Client Receiving Service	Under 18 Under 18 Under 18 Under 18	18-20 ND 18-20 ND	Quarter 3 21-64 ND Quarter 3 21-64 ND Quarter 3 21-64 ND Quarter 3 21-64	65+ ND 65+ ND	0 S	Total O Total
Total Number of Unduplicated Members Receiving Service Total Dollar Amount per Service Category RECOVERY SERVICES CATEGORY Comprehensive Community Support Services HCPC: 42015-HM, 12015-HM, 12015	Under 18 Under 18 Under 18 Under 18 ND	18-20 ND ND ND ND ND	21-64 S	65+ ND 65+ ND 65+ ND	S S S	Total O ND O ND Total O ND
Total Number of Unduplicated Members Receiving Service Total Dollar Amount per Service Category RECOVERY SERVICES CATEGORY Comprehensive Community Support Services HCPC: 12015-198, 12015-198, 12015-190 Total Number of Unduplicated Members Receiving Service Total Number of Londpulicated Members Receiving Service Total Dollar Amount for Service(s) Behavior Management Skills Development (BMS) MCPC: 12016 Total Number of Unduplicated Members Receiving Service Total Dollar Amount for Service(s) Total Number of Unduplicated Members Receiving Service Total Dollar Amount for Service(s) Adaptive Skills Building MCPC: 12016 MCPC: 12016-19 Total Number of Unduplicated Members Receiving Service Total Dollar Amount for Service(s) Total Dollar Amount for Service(s) Total Number of Services (Hour) Hour Per Client Receiving Service Total Dollar Amount for Service(s) Total Dollar Amount for Service(s)	Under 18 Under 18 Under 18 Under 18	18-20 ND 18-20 ND	Quarter 3 21-64 ND Quarter 3 21-64 ND Quarter 3 21-64 ND ND	65+ ND 65+ ND	S S S	Total O Total
Total Number of Unduplicated Members Receiving Service Total Dollar Amount per Service Category RECOVERY SERVICES CATEGORY Comprehensive Community Support Services HQCP: 42015-HM, 12015-HM, 12015	Under 18 Under 18 Under 18 Under 18 ND	18-20 ND ND ND ND ND	21-64 S	65+ ND 65+ ND 65+ ND	S S S	Total O ND O ND Total O ND O ND Total Total Total Total
Total Number of Unduplicated Members Receiving Service Total Dollar Amount per Service Category RECOVERY SERVICES CATEGORY Comprehensive Community Support Services HCPC: 12015-198, 12015-198, 12015-190 Total Number of Unduplicated Members Receiving Service Total Number of Unduplicated Members Receiving Service Total Dollar Amount for Service(s) Behavior Management Skills Development (BMS) MCPC: 12011 Total Number of Services (Hour) HAPCP: 12011 Total Number of Services (Hour) HAPCP: 12011 Total Number of Unduplicated Members Receiving Service Total Dollar Amount for Service(s) Adaptive Skills Building MCPC: 12014 Total Number of Services (Hour) Hour Per Client Receiving Service Total Dollar Amount for Service(s) Total Number of Services (Hour) Hour Per Client Receiving Service Total Dollar Amount for Service(s) Total Dollar Amount for Service(s) Total Dollar Amount for Service(s) Total Dollar Amount for Services Total Dollar Amount for Services Total Dollar Amount for Service(s)	Under 18 Under 18 Under 18 Under 18 Under 18 Under 18	18-20 ND 18-20 ND 18-20 ND 18-20 ND	Quarter 3 21-64 ND Ouarter 3 21-64 ND Ouarter 3 21-64 ND Ouarter 3 21-64 AND Ouarter 3 21-64	8 65+ ND ND 65+ ND ND	S S S	0 0 0 1 1 1 1 1 1 1
Total Number of Unduplicated Members Receiving Service Total Dollar Amount per Service Category RECOVERY SERVICES CATEGORY Comprehensive Community Support Services MCPC: 42015-MR. 12015-M. 14015-M. MCPC: 42015-MR. 12015-M. 14015-M. Total Number of Unduplicated Members Receiving Service Total Number of Services (Hour) Hour Per Client Receiving Service Total Dollar Amount for Service(s) Behavior Management Skills Development (BMS) HCPC: 42014-M. Total Number of Unduplicated Members Receiving Service Total Number of Services (Hour) Hour Per Client Receiving Service Total John Service (Service) Total Aumber of Services (Hour) Hour Per Client Receiving Service Total Unduplicated Members Receiving Service Total Dollar Amount for Service(s) Total Unduplicated Members Receiving Service Total Number of Unduplicated Members Receiving Service Total Number of Services (Hour) Hour Per Client Receiving Service	Under 18 Under 18 Under 18 Under 18 ND	18-20 ND ND ND ND ND	21-64 S	65+ ND 65+ ND 65+ ND	S S S	Total
Total Number of Unduplicated Members Receiving Service Total Dollar Amount per Service Category RECOVERY SERVICES CATEGORY Comprehensive Community Support Services HCPC: 12015-198, 12015-198, 12015-190 Total Number of Unduplicated Members Receiving Service Total Number of Unduplicated Members Receiving Service Total Dollar Amount for Service(s) Behavior Management Skills Development (BMS) MCPC: 12011 Total Number of Services (Hour) HAPCP: 12011 Total Number of Services (Hour) HAPCP: 12011 Total Number of Unduplicated Members Receiving Service Total Dollar Amount for Service(s) Adaptive Skills Building MCPC: 12014 Total Number of Services (Hour) Hour Per Client Receiving Service Total Dollar Amount for Service(s) Total Number of Services (Hour) Hour Per Client Receiving Service Total Dollar Amount for Service(s) Total Dollar Amount for Service(s) Total Dollar Amount for Service(s) Total Dollar Amount for Services Total Dollar Amount for Services Total Dollar Amount for Service(s)	Under 18 Under 18 Under 18 Under 18 Under 18 Under 18	18-20 ND 18-20 ND 18-20 ND 18-20 ND	Quarter 3 21-64 ND Ouarter 3 21-64 ND Ouarter 3 21-64 ND Ouarter 3 21-64 AND Ouarter 3 21-64	8 65+ ND ND 65+ ND ND	S S S	0 0 0 1 1 1 1 1 1 1
Total Number of Unduplicated Members Receiving Service Total Dollar Amount per Service Category RECOVERY SERVICES CATEGORY Comprehensive Community Support Service HCPC: NOTE-MIN. 2005-HN. 19205-HD Total Number of Unduplicated Members Receiving Service Total Number of Services (HOUT) Hour Per Client Receiving Service Total Dollar Amount for Service(s) Behavior Management Skills Development (BMS) HCPC: H2014 Total United and Unduplicated Members Receiving Service Total Dollar Amount for Service(s) Adaptive Skills Building HCPC: H2014-Unduplicated Members Receiving Service Total Dollar Amount for Service(s) Adaptive Skills Building HCPC: H2014-Unduplicated Members Receiving Service Total Number of Unduplicated Members Receiving Service Total Number of Services (Hour) Hour Per Clent Receiving Service Total Number of Unduplicated Members Receiving Service Total Number of Unduplicated Members Receiving Service Total Dollar Receiving Service Total Dollar Amount for Service(s) Psychosocial Rehab SVC-PSR HCPC: H2017, H2017-H30 Hour Per Clent Receiving Service Total Dollar Amount for Service(s)	Under 18 Under 18 Under 18 Under 18 Under 18 Under 18	18-20 ND 18-20 ND 18-20 ND 18-20 ND	Quarter 3	8 65+ ND ND 65+ ND ND	S S S	Total
Total Number of Unduplicated Members Receiving Service Total Dollar Amount per Service Category RECOVERY SERVICES CATEGORY Comprohensive Community Support Services MCPC: MOST MAN MADDIS-MA DIS-MAD	Under 18 Under 18 Under 18 Under 18 Under 18 Under 18	18-20 ND 18-20 ND ND ND ND ND	21-64	65+ ND 65+ ND 65+ ND ND	S S S S S S S S S S S S S S S S S S S	Total
Total Number of Unduplicated Members Receiving Service Total Dollar Amount per Service Category RECOVERY SERVICES CATEGORY Comprehensive Community Support Services HCPC: H2015-HM, H2015-HN, 12015-HO Total Number of Unduplicated Members Receiving Service Total Number of Services (H2017) Hour Per Client Receiving Service Total Dollar Amount for Service(s) Behavior Management Skills Development (BMS) HCPC: H2014 Total Unduplicated Members Receiving Service Total Dollar Amount for Service(s) Behavior Management Skills Development (BMS) HCPC: H2014 Total Number of Unduplicated Members Receiving Service Total Number of Service (Service(s)) Adaptive Skills Building HCPC: H2014-U1 Total Number of Unduplicated Members Receiving Service Total Number of Unduplicated Members Receiving Service Total Number of Services (Hour) Hour Per Client Receiving Service Total Number of Unduplicated Members Receiving Service Total Dollar Amount for Service(s) Psychosocial Rehab SVCS-PSR HCPC: H2017, H2017-HG India Unduplicated Members Receiving Service Total Dollar Amount for Service(s) Family Support Services HCPC: Stifu Family Support Services	Under 18 Under 18 Under 18 Under 18 Under 18 Under 18	18-20 ND 18-20 ND 18-20 ND 18-20 ND	Quarter 3	8 65+ ND ND 65+ ND ND	S S S S S S S S S S S S S S S S S S S	Total
Total Number of Unduplicated Members Receiving Service Total Dollar Amount per Service Category RECOVERY SERVICES CATEGORY Comprohensive Community Support Services MPCP: 28015-14M, 12015-14M, 12015-14M DFCP: 28015-14M, 12015-14M, 12015-14M Total Number of Unduplicated Members Receiving Service Total Number of Services (Hour) Hour Per Client Receiving Service Total Dollar Amount for Service(s) Behavior Management Skills Development (BMS) HCPC: 12014-14M Total Number of Unduplicated Members Receiving Service Total Number of Services (Hour) Hour Per Client Receiving Service Total Dollar Amount for Service(s) Adaptive Skills Building HCPC: 12014-U1 Total Number of Unduplicated Members Receiving Service Total Dollar Amount for Service(s) Adaptive Skills Building HCPC: 12014-U1 Total Number of Unduplicated Members Receiving Service Total Number of Unduplicated Members Receiving Service Total Number of Services (Hour) Hour Per Client Receiving Service Total Dollar Amount for Service(s) Psychosocial Rehab SVCS-PSR HCPC: 12014-17 (2017-14) Hour Per Client Receiving Service Total Number of Services (Hour) Hour Per Client Receiving Service Total Dollar Amount for Service(s) Family Support Services HCPC: SS110	Under 18 Under 18 Under 18 Under 18 Under 18 Under 18	18-20 ND 18-20 ND ND ND ND ND	21-64	65+ ND 65+ ND 65+ ND ND	S S S S S S S S S S S S S S S S S S S	O O O O O O O O O O
Total Number of Unduplicated Members Receiving Service Total Dollar Amount per Service Category RECOVERY SERVICES CATEGORY Comprehensive Community Support Services HCPC: H2015-HM, H2015-HN, 12015-HO Total Number of Unduplicated Members Receiving Service Total Number of Services (H2017) Hour Per Client Receiving Service Total Dollar Amount for Service(s) Behavior Management Skills Development (BMS) HCPC: H2014 Total Unduplicated Members Receiving Service Total Dollar Amount for Service(s) Behavior Management Skills Development (BMS) HCPC: H2014 Total Number of Unduplicated Members Receiving Service Total Number of Service (Service(s)) Adaptive Skills Building HCPC: H2014-U1 Total Number of Unduplicated Members Receiving Service Total Number of Unduplicated Members Receiving Service Total Number of Services (Hour) Hour Per Client Receiving Service Total Number of Unduplicated Members Receiving Service Total Dollar Amount for Service(s) Psychosocial Rehab SVCS-PSR HCPC: H2017, H2017-HG India Unduplicated Members Receiving Service Total Dollar Amount for Service(s) Family Support Services HCPC: Stifu Family Support Services	Under 18 Under 18 Under 18 Under 18 Under 18 Under 18	18-20 ND 18-20 ND ND ND ND ND	21-64	65+ ND 65+ ND 65+ ND ND	S S S S S S S S S S S S S S S S S S S	Total
Total Number of Unduplicated Members Receiving Service Total Dollar Amount per Service Category RECOVERY SERVICES CATEGORY Comprehensive Community Support Services HCPC: NOTE: M. NOTE: N. N. 1975: H. N. 1975:	Under 18 18-20 ND ND 18-20 ND	21-64 S	65+ ND ND 65+ ND ND 65+ ND ND	S S S S S S S S S S S S S S S S S S S	O O O O O O O O O O	



Reporting Period MCO Name						
Report Run Date						
	- '					
Please note all available CPT, HCPCS, CDT, Revenue and Services Codes are provided in the instructions for this re Intensive Outpatient Program Services	P		Quarter 4			_
HCPC: T1007-U6	Under 18	18-20	21-64	65+	Total	
Total Number of Unduplicated Members Receiving Service	Olidor 10	10 20	2104	001	Total	
Total Number of Services (Product)					0	
Product Per Client Receiving Service	ND	ND	ND	ND	ND	
Total Dollar Amount for Service(s)					\$	0
Multi-Systemic Therapy			Quarter 4			
HCPC: H2033-HO, H2033-HN	Under 18	18-20	21-64	65+	Total	
Total Number of Unduplicated Members Receiving Service Total Number of Services (Hour)					0	_
Hour Per Client Receiving Service	ND	ND	ND	ND	ND ND	_
Total Dollar Amount for Service(s)					\$	0
,						
			Quarter 4			
Partial Hospitalization Revenue Code: 0912	Under 18	18-20	21-64	65+	Total	
Total Number of Unduplicated Members Receiving Service	Oliuei 10	10-20	21-04	0.0+	I Old!	_
Total Number of Services (Per Diem)					0	
Per Diem Per Client Receiving Service	ND	ND	ND	ND	ND	
Total Dollar Amount for Service(s)		1		1	\$	0
Hospital Outpatient Psychiatric Services - Outpatient Hospital Professional Component BH Services			Quarter 4			
Revenue Code: 0914, 0915, 0916	Under 18	18-20	21-64	65+	Total	
Total Number of Unduplicated Members Receiving Service						
Total Number of Services (Session) Session Per Client Receiving Service	ND	ND	ND	ND	0 ND	
Total Dollar Amount for Service(s)	ND	NU	ND	ND	S ND	0
Total Bottal Amount for Guttroopy					•	
SERVICE CATEGORY LEVEL - TOTAL - INTENSIVE OUTPATIENT SERVICES CATEGORY			Quarter 4	1		
	Under 18	18-20	21-64	65+	Total	
Total Number of Hadunilasted Members Describes Control						
Total Number of Unduplicated Members Receiving Service Total Dollar Amount per Service Category	\$ 0	\$ 0	\$ 0	\$ 0	\$	0
Total Number of Unduplicated Members Receiving Service Total Dollar Amount per Service Category	\$ 0	\$ 0	\$ 0	\$ 0	\$	0
	\$ 0	\$ 0	\$ 0	\$ 0	\$	0
Total Dollar Amount per Service Category	\$ 0	\$ 0	\$ 0	\$ 0	\$	0
	\$ 0	\$ 0	\$ 0	\$ 0	\$	0
Total Dollar Amount per Service Category RECOVERY SERVICES CATEGORY Comprehensive Community Support Services HCPC: H2015-HM, H2015-HN, H2015-HO, H2015-HO	\$ 0	\$ 0		\$ 0	\$ Total	0
Total Dollar Amount per Service Category RECOVERY SERVICES CATEGORY Comprehensive Community Support Services HCPC: H2015-HM, H2015-H0 Total Number of Unduplicated Members Receiving Service			Quarter 4		Total	0
Total Dollar Amount per Service Category RECOVERY SERVICES CATEGORY Comprehensive Community Support Services HCPC: H2015-HM, H2015-HN, H2015-HO Total Number of Unduplicated Members Receiving Service Total Number of Services (H2017)	Under 18	18-20	Quarter 4 21-64	65+	Total 0	0
Total Dollar Amount per Service Category RECOVERY SERVICES CATEGORY Comprehensive Community Support Services HCPC: H2015-HM, H2015-H0 Total Number of Unduplicated Members Receiving Service Total Number of Services (Hour)			Quarter 4		Total	
Total Dollar Amount per Service Category RECOVERY SERVICES CATEGORY Comprehensive Community Support Services HCPC: H2015-HM, H2015-HN, H2015-HO Total Number of Unduplicated Members Receiving Service Total Number of Services (H2017)	Under 18	18-20	Quarter 4 21-64	65+	Total 0	0
Total Dollar Amount per Service Category RECOVERY SERVICES CATEGORY Comprehensive Community Support Services HCNC: LRD15-HM, H2015-HM, H2015-H0 (Dollar Manufacture) Total Number of Services (Hour) Double Manufacture (Hour) Total Number of Services (Hour) Total Number of Services (Hour) Total Dollar Amount for Services (1) Total Dollar Amount for Service(s)	Under 18	18-20	Quarter 4 21-64 ND	65+	Total 0	
Total Dollar Amount per Service Category RECOVERY SERVICES CATEGORY Comprehensive Community Support Services HCPC: H2015-HM, H2015-H0 Total Number of Unduplicated Members Receiving Service Total Number of Services (Hour) Hour Per Client Receiving Service Total Dollar Amount for Service(s) Behavior Management Skills Development (BMS)	Under 18	18-20 ND	Quarter 4 21-64 ND Quarter 4	65+ ND	Total 0 ND \$	
Total Dollar Amount per Service Category RECOVERY SERVICES CATEGORY Comprehensive Community Support Services HCPC: H2015-HM, H2015-HN, H2015-HO Total Number of Unduplicated Members Receiving Service Total Number of Services (Hour) Hour Per Client Receiving Service Total Dollar Amount for Service(s) Behavior Management Skills Development (BMS) HCPC: H2014	Under 18	18-20	Quarter 4 21-64 ND	65+	Total 0	
Total Dollar Amount per Service Category RECOVERY SERVICES CATEGORY Comprehensive Community Support Services HCPC: H2015-HM, H2015-H0 Total Number of Unduplicated Members Receiving Service Total Number of Unduplicated Members Receiving Service Total Number of Services (Hour) Hour Per Client Receiving Service Total Dollar Amount for Service(s) Behavior Management Skills Development (BMS) HCPC: H2014 Total Number of Unduplicated Members Receiving Service	Under 18 ND Under 18	18-20 ND	Quarter 4	65+ ND	Total 0 ND \$	
Total Dollar Amount per Service Category RECOVERY SERVICES CATEGORY Comprehensive Community Support Services HCPC: H2015-HM, H2015-HN, H2015-HO Total Number of Unduplicated Members Receiving Service Total Number of Services (Hour) Hour Per Client Receiving Service Total Dollar Amount for Service(s) Behavior Management Skills Development (BMS) HCPC: H2014	Under 18	18-20 ND	Quarter 4 21-64 ND Quarter 4	65+ ND	Total OND S Total	0
Total Dollar Amount per Service Category RECOVERY SERVICES CATEGORY Comprehensive Community Support Services HCPC: H2015-HM, H2015-H0 TOTAL Number of Unduplicated Members Receiving Service Total Number of Services (Hour) Hour Per Climit Receiving Service Total Dollar Amount for Services(Hour) Hour Per Climit Receiving Service Total Dollar Amount for Service(s) Behavior Management Skills Development (BMS) HCPC: H2014 Total Number of Unduplicated Members Receiving Service Total Number of Unduplicated Members Receiving Service Total Number of Services (Hour)	Under 18 ND Under 18	18-20 ND	Quarter 4	65+ ND	Total O ND S Total	
Total Dollar Amount per Service Category RECOVERY SERVICES CATEGORY Comprehensive Community Support Services HCPC: H2015-HM, H2015-HD Total Number of Unduplicated Members Receiving Service Total Number of Unduplicated Members Receiving Service Total Dollar Amount for Services (Hour) Hour Per Client Receiving Service Total Dollar Amount for Service(s) Behavior Management Skills Development (BMS) HCPC: H2014 Total Number of Unduplicated Members Receiving Service Total Number of Services (Hour) Hour Per Client Receiving Service	Under 18 ND Under 18	18-20 ND	Quarter 4	65+ ND	Total O ND S Total	0
Total Dollar Amount per Service Category RECOVERY SERVICES CATEGORY Comprehensive Community Support Services HCPC: H2015-HM, H2015-H0 Total Number of Unduplicated Members Receiving Service Total Number of Druduplicated Members Receiving Service Total Number of Services (Hour) Hour Per Client Receiving Service Total Dollar Amount for Service(S) Sebavior Management Skills Development (BMS) MCPC: H2014 Total Number of Unduplicated Members Receiving Service Total Number of Services (H2014) Hour Per Client Receiving Service Total Dollar Amount for Service(s)	Under 18 ND Under 18	18-20 ND	Quarter 4	65+ ND	Total O ND S Total	0
Total Dollar Amount per Service Category RECOVERY SERVICES CATEGORY Comprehensive Community Support Services HCPC: H2015-HM, H2015-HD Total Number of Unduplicated Members Receiving Service Total Number of Unduplicated Members Receiving Service Total Dollar Amount for Services (Hour) Hour Per Client Receiving Service Total Dollar Amount for Service(s) Behavior Management Skills Development (BMS) HCPC: H2014 Total Number of Unduplicated Members Receiving Service Total Number of Services (Hour) Hour Per Client Receiving Service	Under 18 ND Under 18	18-20 ND	Ouarter 4 21-64 ND Ouarter 4 21-64 ND ND	65+ ND	Total O ND S Total	0
Total Dollar Amount per Service Category RECOVERY SERVICES CATEGORY Comprehensive Community Support Services HCPC: H2015-HM, H2015-HD Total Number of Unduplicated Members Receiving Service Total Number of Unduplicated Members Receiving Service Total Dollar Amount for Services (Hour) Hour Per Client Receiving Service Total Dollar Amount for Service(s) Behavior Management Skills Development (BMS) HCPC: H2014 Total Number of Unduplicated Members Receiving Service Total Number of Services (Hour) Hour Per Client Receiving Service Total Dollar Amount for Service(s) Adaptive Skills Building HCPC: H2014-T Total Number of Unduplicated Members Receiving Service	Under 18 ND Under 18	18-20 ND 18-20	Ouarter 4 21-64 ND Ouarter 4 21-64 ND Ouarter 4 21-64 Ouarter 4 Ouarter 5 Ouarter 6 Ouarter 7 Ou	65+ ND	Total O ND S Total O ND Total Total Total Total	0
Total Dollar Amount per Service Category RECOVERY SERVICES CATEGORY Comprehensive Community Support Services HCPC: H2015-HM, H2015-HD Total Number of Unduplicated Members Receiving Service Total Number of Unduplicated Members Receiving Service Total Number of Services (Hour) Hour Per Client Receiving Service Total Dollar Amount for Service(s) Behavior Management Skills Development (BMS) LCPC: H2014 Total Number of Unduplicated Members Receiving Service Total Number of Services (Hour) Hour Per Client Receiving Service Total Dollar Amount for Service(s) Adaptive Skills Building HCPC: H2014-U1 Total Number of Services (Hour)	Under 18 Under 18 Under 18 Under 18	18-20 ND 18-20 ND	Ouarter 4 21-64 ND Ouarter 4 21-64 ND Ouarter 4 21-64	65+ ND	Total OND S Total OND Total OND Total OND Total	0
Total Dollar Amount per Service Category RECOVERY SERVICES CATEGORY Comprehensive Community Support Services HCPC: H2015-HM, H2015-HD Total Number of Unduplicated Members Receiving Service Total Number of Unduplicated Members Receiving Service Total Dollar Amount for Services (Hour) Hour Per Client Receiving Service Total Dollar Amount for Service(s) Behavior Management Skills Development (BMS) HCPC: H2014 Total Number of Unduplicated Members Receiving Service Total Number of Services (Hour) Hour Per Client Receiving Service Total Dollar Amount for Service(s) Adaptive Skills Building HCPC: H2014-UT Total Number of Services (Hour) Hour Per Client Receiving Service Total Dollar Amount for Services(s)	Under 18 ND Under 18	18-20 ND 18-20	Ouarter 4 21-64 ND Ouarter 4 21-64 ND Ouarter 4 21-64 Ouarter 4 Ouarter 5 Ouarter 6 Ouarter 7 Ou	65+ ND	Total O ND S Total O ND Total Total Total Total	0
Total Dollar Amount per Service Category RECOVERY SERVICES CATEGORY Comprehensive Community Support Services HCPC: H2015-HM, H2015-HD Total Number of Unduplicated Members Receiving Service Total Number of Unduplicated Members Receiving Service Total Number of Services (Hour) Hour Per Client Receiving Service Total Dollar Amount for Service(s) Behavior Management Skills Development (BMS) LCPC: H2014 Total Number of Unduplicated Members Receiving Service Total Number of Services (Hour) Hour Per Client Receiving Service Total Dollar Amount for Service(s) Adaptive Skills Building HCPC: H2014-U1 Total Number of Services (Hour)	Under 18 Under 18 Under 18 Under 18	18-20 ND 18-20 ND	Ouarter 4 21-64 ND Ouarter 4 21-64 ND Ouarter 4 21-64	65+ ND	Total OND S Total OND Total OND Total OND Total	0
Total Dollar Amount per Service Category RECOVERY SERVICES CATEGORY Comprehensive Community Support Services HCPC: H2015-HM, H2015-HD Unduplicated Hembers Receiving Service Total Number of Unduplicated Hembers Receiving Service Total Dollar Amount for Services (Hour) Hour Per Client Receiving Service Total Dollar Amount for Service(s) Behavior Management Skills Development (BMS) HCPC: H2014 Total Number of Unduplicated Members Receiving Service Total Number of Services (Hour) Hour Per Client Receiving Service Total Dollar Amount for Service(s) Adaptive Skills Building HCPC: H2014-U1 Total Number of Services (Hour) Hour Skills Building HCPC: H2014-U1 Total Number of Services (Hour) Hour Skills Building HCPC: H2014-U1 Total Number of Services (Hour) Hour Per Client Receiving Service Total Dollar Amount for Service(s)	Under 18 Under 18 Under 18 Under 18	18-20 ND 18-20 ND	Ouarter 4 21-64 ND Ouarter 4 21-64 ND Ouarter 4 21-64 ND Ouarter 4 21-64	65+ ND	Total OND S Total OND Total OND Total OND Total	0
Total Dollar Amount per Service Category RECOVERY SERVICES CATEGORY Comprehensive Community Support Services HCPC: H2015-HM, H2015-HM, H2015-HD TOTAL Number of Unduplicated Members Receiving Service Total Number of Devices (Hour) Hour Per Client Receiving Service Total Dollar Amount for Services(S) Behavior Management Skills Development (BMS) HCPC: H2014 Total Number of Unduplicated Members Receiving Service Total Dollar Amount for Service(S) Adaptive Skills Building HCPC: H2014-UT Total Number of Unduplicated Members Receiving Service Total Dollar Amount for Service(S) Adaptive Skills Building HCPC: H2014-UT Total Number of Unduplicated Members Receiving Service Total Dollar Amount for Service(S) Total Collar Receiving Service Total Dollar Amount for Service(S)	Under 18 ND Under 18 Under 18 ND ND	18-20 ND 18-20 ND	Ouarter 4 21-64 ND Ouarter 4 21-64 ND ND Ouarter 4 21-64 ND Ouarter 4 Ouarter 4 Ouarter 4	65+ ND 65+ ND	Total O ND S Total O ND S Total O ND S Total O ND S	0
Total Dollar Amount per Service Category RECOVERY SERVICES CATEGORY Comprehensive Community Support Services HCPC: H2015-HM, H2015-H0 DI Total Number of Unduplicated Members Receiving Service Total Number of Unduplicated Members Receiving Service Total Dollar Amount for Services (Hour) Hour Per Client Receiving Service Total Dollar Amount for Service(s) Behavior Management Skills Development (BMS) HCPC: H2014 Total Number of Unduplicated Members Receiving Service Total Number of Services (Hour) Hour Per Client Receiving Service Total Dollar Amount for Service(s) Adaptive Skills Building MCPC: H2014-U1 Total Number of Services (Hour) Hour Per Client Receiving Service Total Number of Services (Hour) Hour Per Client Receiving Service Total Number of Services (Hour) Hour Per Client Receiving Service Total Dollar Amount for Service(s)	Under 18 Under 18 Under 18 Under 18	18-20 ND 18-20 ND	Ouarter 4 21-64 ND Ouarter 4 21-64 ND Ouarter 4 21-64 ND Ouarter 4 21-64	65+ ND	Total OND S Total OND Total OND Total OND Total	0
Total Dollar Amount per Service Category RECOVERY SERVICES CATEGORY Comprehensive Community Support Services HCPC: H2015-HM, H2015-HM, H2015-HD TOTAL Number of Unduplicated Members Receiving Service Total Number of Unduplicated Members Receiving Service Total Number of Hoselwing Service Total Dollar Amount for Services (Hour) Hour Per Climit Receiving Service Total Dollar Amount for Services (Hour) Hour Per Climit Receiving Service Total Number of Unduplicated Members Receiving Service Total Dollar Amount for Services(Hour) Hour Per Climit Receiving Service Total Dollar Amount for Services(Hour) Hour Per Climit Receiving Service Total Number of Unduplicated Members Receiving Service Total Number of Services (Hour) Hour Per Climit Receiving Service Total Number of Services (Hour) Hour Per Climit Receiving Service Total Number of Services (Hour) Hour Per Climit Receiving Service Total Number of Unduplicated Members Receiving Service Total Number of Unduplicated Members Receiving Service Total Dollar Amount for Services()	Under 18 ND Under 18 Under 18 ND ND	18-20 ND 18-20 ND	Ouarter 4 21-64 ND Ouarter 4 21-64 ND ND Ouarter 4 21-64 ND Ouarter 4 Ouarter 4 Ouarter 4	65+ ND 65+ ND	Total O ND S Total O ND S Total O ND S Total O ND S	0
Total Dollar Amount per Service Category RECOVERY SERVICES CATEGORY Comprehensive Community Support Services HCPC: H2015-HM, H2015-H0 DI Total Number of Unduplicated Members Receiving Service Total Number of Unduplicated Members Receiving Service Total Dollar Amount for Services (Hour) Hour Per Client Receiving Service Total Dollar Amount for Service(s) Behavior Management Skills Development (BMS) HCPC: H2014 Total Number of Unduplicated Members Receiving Service Total Number of Services (Hour) Hour Per Client Receiving Service Total Dollar Amount for Service(s) Adaptive Skills Building MCPC: H2014-U1 Total Number of Services (Hour) Hour Per Client Receiving Service Total Number of Services (Hour) Hour Per Client Receiving Service Total Number of Services (Hour) Hour Per Client Receiving Service Total Dollar Amount for Service(s)	Under 18 ND Under 18 Under 18 ND ND	18-20 ND 18-20 ND	Ouarter 4 21-64 ND Ouarter 4 21-64 ND ND Ouarter 4 21-64 ND Ouarter 4 Ouarter 4 Ouarter 4	65+ ND 65+ ND	Total O ND S Total O ND S Total O ND S Total Total Total Total	0
Total Dollar Amount per Service Category RECOVERY SERVICES CATEGORY Comprehensive Community Support Services HCPC: H2015-HM, H2015-H0 DI Total Number of Unduplicated Members Receiving Service Total Number of Unduplicated Members Receiving Service Total Dollar Amount for Services (Hour) Hour Per Client Receiving Service Total Dollar Amount for Service(s) Behavior Management Skills Development (BMS) HCPC: H2014 Total Number of Unduplicated Members Receiving Service Total Number of Services (Hour) Hour Per Client Receiving Service Total Dollar Amount for Service(s) Adaptive Skills Building MCPC: H2014-U1 Total Number of Services (Hour) Hour Per Client Receiving Service Total Number of Services (Hour) Hour Per Client Receiving Service Total Dollar Amount for Service(s) Psychosocial Rehab SVCS-PSR HCPC: H2017, H2017-HQ Total Number of Services (Hour) HCPC: H2017, H2017-HQ Total Number of Services (Hour) Total Number of Services (Hour) Hour Per Client Receiving Service Total Dollar Amount for Service(s)	Under 18 Under 18 Under 18 Under 18 Under 18	18-20 ND 18-20 ND 18-20 ND	Ouarter 4 21-64 ND Ouarter 4 21-64 ND Ouarter 4 21-64 ND Ouarter 4 21-64 ND Ouarter 4 21-64	65+ ND 65+ ND 655+	Total O ND S Total O ND S Total O ND S Total O ND S Total	0
Total Dollar Amount per Service Category RECOVERY SERVICES CATEGORY Comprehensive Community Support Services HCPC: H2015-HM, H2015-HM, H2015-HD TOTAL Number of Unduplicated Members Receiving Service Total Number of Unduplicated Members Receiving Service Total Dollar Amount for Services (Hour) Hour Per Climit Receiving Service Total Dollar Amount for Service(s) Behavior Management Skills Development (BMS) HCPC: H2014 Total Number of Unduplicated Members Receiving Service Total Number of Services (Hour) Hour Per Climit Receiving Service Total Dollar Amount for Service(s) Adaptive Skills Building HCPC: H2014-U1 Total Number of Unduplicated Members Receiving Service Total Number of Services (Hour) Hour Per Climit Receiving Service Total Number of Services (Hour) Hour Per Climit Receiving Service Total Number of Unduplicated Members Receiving Service	Under 18 Under 18 Under 18 Under 18 Under 18	18-20 ND 18-20 ND 18-20 ND	Ouarter 4 21-64 ND Ouarter 4 21-64 ND Ouarter 4 21-64 ND Ouarter 4 21-64 ND Ouarter 4 21-64	65+ ND 65+ ND 655+	Total O ND S Total O ND S Total O ND S Total O ND S Total	0
Total Dollar Amount per Service Category RECOVERY SERVICES CATEGORY Comprehensive Community Support Services HCPC: H2015-HM, H2015-HD (10 Hugh):eated Members Receiving Service Total Number of Unduplicated Members Receiving Service Total Number of Unduplicated Members Receiving Service Total Dollar Amount for Service(s) Behavior Management Skills Development (BMS) HCPC: H2014 Total Number of Unduplicated Members Receiving Service Total Number of Services (Hour) Hour Per Client Receiving Service Total Dollar Amount for Service(s) Adaptive Skills Building HCPC: H2014-TI Total Number of Induplicated Members Receiving Service Total Dollar Amount for Service(s) Part Number of Induplicated Members Receiving Service Total Dollar Amount for Service(s) Psychosocial Real-by Service Total Dollar Amount for Service(s) Psychosocial Real-by SCS-PSR HCPC: H2017, H2017-HQ Total Number of Unduplicated Members Receiving Service Total Dollar Amount for Service(s) Total Number of Unduplicated Members Receiving Service Total Number of Services (Hour) Hour Per Client Receiving Service Total Number of Services (Hour) Hour Per Client Receiving Service Total Number of Services (Hour) Hour Per Client Receiving Service	Under 18 Under 18 Under 18 Under 18 Under 18	18-20 ND 18-20 ND 18-20 ND	Ouarter 4 21-64 ND Ouarter 4 21-64 ND Ouarter 4 21-64 ND Ouarter 4 21-64 ND ND ND Ouarter 4 ND ND	65+ ND 65+ ND 655+	Total O ND S Total O ND S Total O ND S Total O ND S Total	0
Total Dollar Amount per Service Category RECOVERY SERVICES CATEGORY Comprehensive Community Support Services HCPC: H2015-HM, H2015-HM, H2015-HD TOTAL Number of Unduplicated Members Receiving Service Total Number of Unduplicated Members Receiving Service Total Number of Receiving Service Total Dollar Amount for Service(s) Behavior Management Skills Development (BMS) HCPC: H2014 Total Number of Unduplicated Members Receiving Service Total Number of Services (H2017) Hour Per Client Receiving Service Total Dollar Amount for Service(s) Adaptive Skills Building HCPC: H2014-U1 Total Number of Unduplicated Members Receiving Service Total Number of Services (H2017) Hour Per Client Receiving Service Total Number of Services (H2017) Hour Per Client Receiving Service Total Number of Unduplicated Members Receiving Service Total Number of Receiving Service Total Number of Receiving Service Total Number of Receiving Service Total Dollar Amount for Service(s) Family Support Services	Under 18 ND Under 18 Under 18 Under 18 ND Under 18	18-20 ND ND 18-20 ND 18-20	Ouarter 4 21-64 ND Ouarter 4 21-64 ND Ouarter 4 21-64 NO Ouarter 4 21-64 NO Ouarter 4	65+ ND ND 65+ ND ND ND ND	Total O ND S Total O ND S Total O ND S Total O ND S Total	0
Total Dollar Amount per Service Category RECOVERY SERVICES CATEGORY Comprehensive Community Support Services HCPC: H2015-HM, H2015-HM, H2015-HD Total Number of Unduplicated Members Receiving Service Total Number of Unduplicated Members Receiving Service Total Dollar Amount for Service(s) Services (Hour) Hour Per Client Receiving Service Total Dollar Amount for Service(s) Services (Services (Hour) Hour Per Client Receiving Service Total Number of Services (Hour) Hour Per Client Receiving Service Total Dollar Amount for Service(s) Adaptive Skills Building HCPC: H2014-U1 Total Number of Unduplicated Members Receiving Service Total Number of Services (Hour) Hour Per Client Receiving Service Total Number of Services (Hour) Hour Per Client Receiving Service Total Number of Services (Hour) Hour Per Client Receiving Service Total Number of Services (Hour) Hour Per Client Receiving Service Total Dollar Amount for Service(s) Feyerbosocial Rehab SVCS-PSR HCPC: H2017, H2017-HQ Total Number of Services (Hour) Hour Per Client Receiving Service Total Number of Services (Hour) Hour Per Client Receiving Service Total Number of Services (Hour) Hour Per Client Receiving Service Total Number of Services (Hour) Hour Per Client Receiving Service Total Number of Services (Hour) Hour Per Client Receiving Service Total Number of Unduplicated Members Receiving Service Total Number of Unduplicated Members Receiving Service Total Number of Unduplicated Members Receiving Service	Under 18 Under 18 Under 18 Under 18 Under 18	18-20 ND 18-20 ND 18-20 ND	Ouarter 4 21-64 ND Ouarter 4 21-64 ND Ouarter 4 21-64 ND Ouarter 4 21-64 ND ND ND Ouarter 4 ND ND	65+ ND 65+ ND 655+	Total O ND S Total O ND S Total O ND S Total O ND S Total	0
Total Dollar Amount per Service Category RECOVERY SERVICES CATEGORY Comprehensive Community Support Services HCPC: H2015-HM, H2015-HD (10 Hugh):eated Members Receiving Service Total Number of Unduplicated Members Receiving Service Total Dollar Amount for Services (Hour) Hour Per Client Receiving Service Total Dollar Amount for Service(s) Behavior Management Skills Development (BMS) HCPC: H2014 Total Number of Unduplicated Members Receiving Service Total Dollar Amount for Services (Hour) Hour Per Client Receiving Service Total Dollar Amount for Services (Hour) Hour Per Client Receiving Service Total Dollar Amount for Services (Hour) Hour Per Client Receiving Service Total Dollar Amount for Services (Hour) Hour Per Client Receiving Service Total Dollar Amount for Services (Hour) Hour Per Client Receiving Service Total Dollar Amount for Service(s) Psychosocial Rehab SVCS-PSR HCPC: H2017, H2017-HQ Total Number of Unduplicated Members Receiving Service Total Durbar Foreiving Service Total Number of Services (Hour) Hour Per Client Receiving Service Total Number of Services (Hour) Hour Per Client Receiving Service Total Durbar Foreiving Service Total Dollar Amount for Service(s) Family Support Services HCPC: H2017 (H2017-HQ Total Number of Unduplicated Members Receiving Service Total Number of Services (Hour) Hour Per Client Receiving Service Total Number of Services (Hour)	Under 18 18-20 ND 18-20 ND 18-20 ND	Ouarter 4 21-64 ND Ouarter 4 21-64 ND ND Ouarter 4 21-64 ND ND Ouarter 4 21-64 ND Ouarter 4 21-64 ND Ouarter 4 21-64	65+ ND 65+ ND 65+ ND 65+ ND	Total Total O ND S Total O ND S Total O ND S Total O ND S Total Total O ND S	0	
Total Dollar Amount per Service Category RECOVERY SERVICES CATEGORY Comprehensive Community Support Services HCPC: H2015-HM, H2015-HM, H2015-HD Total Number of Unduplicated Members Receiving Service Total Number of Unduplicated Members Receiving Service Total Dollar Amount for Service(s) Services (Hour) Hour Per Client Receiving Service Total Dollar Amount for Service(s) Services (Services (Hour) Hour Per Client Receiving Service Total Number of Services (Hour) Hour Per Client Receiving Service Total Dollar Amount for Service(s) Adaptive Skills Building HCPC: H2014-U1 Total Number of Unduplicated Members Receiving Service Total Number of Services (Hour) Hour Per Client Receiving Service Total Number of Services (Hour) Hour Per Client Receiving Service Total Number of Services (Hour) Hour Per Client Receiving Service Total Number of Services (Hour) Hour Per Client Receiving Service Total Dollar Amount for Service(s) Feyerbosocial Rehab SVCS-PSR HCPC: H2017, H2017-HQ Total Number of Services (Hour) Hour Per Client Receiving Service Total Number of Services (Hour) Hour Per Client Receiving Service Total Number of Services (Hour) Hour Per Client Receiving Service Total Number of Services (Hour) Hour Per Client Receiving Service Total Number of Services (Hour) Hour Per Client Receiving Service Total Number of Unduplicated Members Receiving Service Total Number of Unduplicated Members Receiving Service Total Number of Unduplicated Members Receiving Service	Under 18 ND Under 18 Under 18 Under 18 ND Under 18	18-20 ND ND 18-20 ND 18-20	Ouarter 4 21-64 ND Ouarter 4 21-64 ND Ouarter 4 21-64 NO Ouarter 4 21-64 NO Ouarter 4	65+ ND ND 65+ ND ND ND ND	Total OND S Total	0



Reporting Period														
MCO Name														
Report Run Date														
Please note all available CPT, HCPCS, CDT, Revenue and Services Codes are provided in the instructions for thi Intensive Outpatient Program Services	.s rep						YTD							
HCPC: T1007-U6		Under 18		18	1-20	1	21-64		1	65+			Total	
Total Number of Unduplicated Members Receiving Service		Olidoi 10					2104			001			roui	
Total Number of Services (Product)		0			0		0			0			0	
Product Per Client Receiving Service		ND			ND		ND			ND			ND	
Total Dollar Amount for Service(s)	\$		0	\$	0	\$		0	\$		0	\$		0
Multi-Systemic Therapy							YTD							
HCPC: H2033-HO, H2033-HN		Under 18		18	1-20		21-64			65+			Total	
Total Number of Unduplicated Members Receiving Service														
Total Number of Services (Hour)		0			0		0			0			0	
Hour Per Client Receiving Service Total Dollar Amount for Service(s)		ND	0	e	ND 0		ND	0		ND	0		ND	0
Total Dollar Amount for Service(s)	J.		U	ş.	- 0	ş		- 0	, a		- 0	ą.		0
Partial Hospitalization							YTD							
Revenue Code: 0912		Under 18		18	l-20		21-64			65+			Total	
Total Number of Unduplicated Members Receiving Service		0			0	\perp	0			0			0	
Total Number of Services (Per Diem) Per Diem Per Client Receiving Service		0 ND			0 ND	+	0 ND		-	0 ND			0 ND	
Total Dollar Amount for Service(s)	s	IND	0	S	0	s	ND	0	s	IND	0	s	NU	0
			·	-		. •						, *		
Hospital Outpatient Psychiatric Services - Outpatient Hospital Professional Component BH Services							YTD							
Revenue Code: 0914, 0915, 0916		Under 18		18	l-20		21-64			65+			Total	
Total Number of Unduplicated Members Receiving Service		0			0	_	0		_	0			0	
Total Number of Services (Session) Session Per Client Receiving Service		ND			ND	+	ND			ND			ND	
Total Dollar Amount for Service(s)	s		0	S	0	s	110	0	s	- 110	0	S	110	0
SERVICE CATEGORY LEVEL - TOTAL - INTENSIVE OUTPATIENT SERVICES CATEGORY		Under 18			1-20		YTD 21-64			05.			Total	
										65+			Total	
		Olidei 10					2101							
Total Number of Unduplicated Members Receiving Service	\$	Olider 10	0	\$	0	\$	2101	0	\$		0	\$		0
	\$	Olider 18	0	\$		\$	2104	0	\$		0	\$		0
Total Number of Unduplicated Members Receiving Service	\$	Olider 10	0	\$		\$	2101	0	\$		0	\$		0
Total Number of Unduplicated Members Receiving Service Total Dollar Amount per Service Category	\$	Olidai 10	0	\$		\$	2.04	0	\$		0	\$		0
Total Number of Unduplicated Members Receiving Service Total Dollar Amount per Service Category RECOVERY SERVICES CATEGORY	\$	Olidei 10	0	\$		\$		0	\$		0	\$		0
Total Number of Unduplicated Members Receiving Service Total Dollar Amount per Service Category RECOVERY SERVICES CATEGORY Comprehensive Community Support Services	\$		0	\$	0	\$	YTD	0	\$	65+	0	\$	Total	0
Total Number of Unduplicated Members Receiving Service Total Dollar Amount per Service Category RECOVERY SERVICES CATEGORY Comprehensive Community Support Services HCPC: H2015-HM, H2015-HD Total Number of Unduplicated Members Receiving Service	\$	Under 18	0	11	0	\$	YTD 21-64	0	\$	65+	0	\$	Total	0
Total Number of Unduplicated Members Receiving Service Total Dollar Amount per Service Category RECOVERY SERVICES CATEGORY Comprehensive Community Support Services HCPC: H0015-HM, H0015-HN 14005-HO Total Number of Unduplicated Members Receiving Service Total Number of Services (H001)	\$	Under 18	0	11	0 4-20 0	\$	YTD 21-64	0	\$	0	0	\$	0	0
Total Number of Unduplicated Members Receiving Service Total Dollar Amount per Service Category RECOVERY SERVICES CATEGORY Comprehensive Community Support Services MCPC: M2015-MM, M2015-MN, M2015-MO Total Number of Unduplicated Members Receiving Service Total Number of Services (Hour) Hour Per Client Receiving Service	\$	Under 18		11	0 4-20 0 ND	\$	YTD 21-64		\$			\$		
Total Number of Unduplicated Members Receiving Service Total Dollar Amount per Service Category RECOVERY SERVICES CATEGORY Comprehensive Community Support Services HCPC: H0015-HM, H0015-HN 14005-HO Total Number of Unduplicated Members Receiving Service Total Number of Services (H001)	\$	Under 18	0	11	0 4-20 0	S	YTD 21-64	0	\$	0	0	\$	0	0
Total Number of Unduplicated Members Receiving Service Total Dollar Amount per Service Category RECOVERY SERVICES CATEGORY Comprehensive Community Support Services MCPC: M2015-MM, M2015-MN, M2015-MO Total Number of Unduplicated Members Receiving Service Total Number of Services (Hour) Hour Per Client Receiving Service	\$	Under 18		11	0 4-20 0 ND	\$	YTD 21-64 0 ND		\$	0		\$	0	
Total Number of Unduplicated Members Receiving Service Total Dollar Amount per Service Category RECOVERY SERVICES CATEGORY Comprehensive Community Support Services MCPC: M2015-MM, M2015-MN, M2015-MO Total Number of Unduplicated Members Receiving Service Total Number of Receiving Service Total Number of Receiving Service Total Dollar Amount for Services (Hour) Hour Per Client Receiving Service Total Dollar Amount for Service(s) Behavior Management Skills Development (BMS)	\$	Under 18 0 ND		118	0 1-20 0 ND	\$	YTD 21-64 0 ND		\$	0 ND		S	0 ND	
Total Number of Unduplicated Members Receiving Service Total Dollar Amount per Service Category RECOVERY SERVICES CATEGORY Comprehensive Community Support Services MCDC: NOTS - MIL MOST-SH, NOTS-SH, N	\$	Under 18		18	0 4-20 0 ND	\$	YTD 21-64 0 ND		\$	0		\$	0	
Total Number of Unduplicated Members Receiving Service Total Dollar Amount per Service Category RECOVERY SERVICES CATEGORY Comprehensive Community Support Services MCPC: 12015-1MI, 12015-1M, 12015-1M Total Number of Unduplicated Members Receiving Service Total Number of Unduplicated Members Receiving Service Total Dollar Amount for Services (Hour) Hour Per Client Receiving Service Total Dollar Amount for Service(s) Behavior Management Skills Development (BMS) MCPC: 12014	\$	Under 18 0 ND Under 18		11	0 1-20 0 ND 0	\$	YTD 21-64 0 ND YTD 21-64		\$	0 ND		\$	0 ND	
Total Number of Unduplicated Members Receiving Service Total Dollar Amount per Service Category RECOVERY SERVICES CATEGORY Commentensive Community Support Services (ACC): Hotal's Services (ACC): Hotal's Services (ACC): Hotal's Services (Hotal's Services) (Total Number of Unduplicated Members Receiving Service Total Number of Services (Hotal's Total Number of Services (Hotal's Services) (Total Dollar Amount for Services) Behavior Management Skills Development (BMS) (MCC: Hotal's Services (Hotal's Category) (Total Number of Unduplicated Members Receiving Service Total Number of Services (Hotal's Total Number of Services (Total Number of Services (Total Number of Services (Hotal's Total Number of Services (Hotal	\$	Under 18 0 ND Under 18		11	0 1-20 0 ND 0	\$	YTD 21-64 0 ND YTD 21-64 0		\$	0 ND 65+		\$	0 ND Total	
Total Number of Unduplicated Members Receiving Service Total Dollar Amount per Service Category RECOVERY SERVICES CATEGORY Comprehensive Community Support Services MCPC: 12015-1MI, 12015-1M, 12015-1M Total Number of Unduplicated Members Receiving Service Total Number of Unduplicated Members Receiving Service Total Dollar Amount for Services (Hour) Hour Per Client Receiving Service Total Dollar Amount for Service(s) Behavior Management Skills Development (BMS) MCPC: 12014 MCPC: 12014 MCPC: MCPC Services (Hour) Hour Per Client Receiving Service Total Number of Services (Hour) Hour Per Client Receiving Service	\$	Under 18 0 ND Under 18	0	11	0 1-20 0 ND 0	\$	YTD 21-64 0 ND YTD 21-64		\$	0 ND		\$	0 ND	0
Total Number of Unduplicated Members Receiving Service Total Dollar Amount per Service Category RECOVERY SERVICES CATEGORY Commentensive Community Support Services (ACC): Hotal's Services (ACC): Hotal's Services (ACC): Hotal's Services (Hotal's Services) (Total Number of Unduplicated Members Receiving Service Total Number of Services (Hotal's Total Number of Services (Hotal's Services) (Total Dollar Amount for Services) Behavior Management Skills Development (BMS) (MCC: Hotal's Services (Hotal's Category) (Total Number of Unduplicated Members Receiving Service Total Number of Services (Hotal's Total Number of Services (Total Number of Services (Total Number of Services (Hotal's Total Number of Services (Hotal		Under 18 0 ND Under 18	0	111	0 0 1-20 0 1-20 0 0 1-20 0 0 ND	\$ \$	YTD 21-64 0 ND YTD 21-64 0	0	\$	0 ND 65+	0	\$	0 ND Total	
Total Number of Unduplicated Members Receiving Service Total Dollar Amount per Service Category RECOVERY SERVICES CATEGORY Comprehensive Community Support Services MCPC: 12015-14M, 12015-14M, 12015-14O Total Number of Unduplicated Members Receiving Service Total Number of Devices (Houri-House House) Total Dollar Amount for Services (Houri-House House) Total Dollar Amount for Services (Service) Behavior Management Skills Development (BMS) HQPC: 12014 Total Number of Unduplicated Members Receiving Service Total Number of Services (Service) Total Number of Services (Houri-House) Hour Per Client Receiving Service Total Dollar Amount for Service(s)		Under 18 0 ND Under 18	0	111	0 0 1-20 0 1-20 0 0 1-20 0 0 ND	\$ \$	YTD 21-64 0 ND YTD 21-64 0 ND	0	\$	0 ND 65+	0	\$	0 ND Total	0
Total Number of Unduplicated Members Receiving Service Total Dollar Amount per Service Category RECOVERY SERVICES CATEGORY Comprehensive Community Support Services MCPC: 12015-1M, 12015-1M, 12015-1M Total Number of Unduplicated Members Receiving Service Total Number of Unduplicated Members Receiving Service Total Dollar Amount for Services (Hour) Hour Per Client Receiving Service Total Dollar Amount for Service(s) Behavior Management Skills Development (BMS) MCPC: 12014 Total Number of Unduplicated Members Receiving Service Total Number of Services (Hour) Hour Per Client Receiving Service Total Dollar Amount for Service(s) Adaptive Skills Building		Under 18 0 ND Under 18 0 Under 18	0	11	0 0 0 0 0 0 0 0 0 0 0 0 0 0 0 0 0 0 0	\$	YTD 21-64 0 ND YTD 21-64 0 ND YTD YTD YTD	0	\$	0 ND 65+ 0 ND	0	\$	Total O ND	0
Total Number of Unduplicated Members Receiving Service Total Dollar Amount per Service Category RECOVERY SERVICES CATEGORY Comprehensive Community Support Services MCPC: 12015-14M, 12015-14M, 12015-14O Total Number of Unduplicated Members Receiving Service Total Number of Devices (Hourin Hour Per Client Receiving Service) Total Dollar Amount for Services (Hourin Hour Per Client Receiving Service) Behavior Management Skills Development (BMS) HCPC: 12014 Total Number of Unduplicated Members Receiving Service Total Dollar Amount for Service(s) Total Dollar Amount for Service(s) Adaptive Skills Building Adaptive Skills Building Adaptive Skills Building HCPC: 12014-111		Under 18 0 ND Under 18	0	11	0 0 1-20 0 1-20 0 0 1-20 0 0 ND	\$ \$	YTD 21-64 0 ND YTD 21-64 0 ND	0	\$	0 ND 65+	0	s	0 ND Total	0
Total Number of Unduplicated Members Receiving Service Total Dollar Amount per Service Category RECOVERY SERVICES CATEGORY Comprehensive Community Support Services HCPC: H0015-HM, H0015-HN 19015-HO Total Number of Unduplicated Members Receiving Service Total Number of Services (H001) Hour Per Client Receiving Service Total Dollar Amount for Service(s) Behavior Management Skills Development (BMS) HCPC: H0014 Total Number of Unduplicated Members Receiving Service Total Dollar Amount for Services(H001) Total Number of Services (H001) Hour Per Client Receiving Service Total Number of Services (H001) Total Number of Services (H001) Total Dollar Amount for Service(s) Adaptive Skills Building HCPC: H2014-U		Under 18 0 ND Under 18 0 Under 18	0	118	0 0 0 0 0 0 0 0 0 0 0 0 0 0 0 0 0 0 0	\$	YTD 21-64 0 ND YTD 21-64 0 ND YTD 21-64	0	\$	0 ND 65+ 0 ND	0	\$	O ND Total O ND Total	0
Total Number of Unduplicated Members Receiving Service Total Dollar Amount per Service Category RECOVERY SERVICES CATEGORY Comprehensive Community Support Services MCPC: 12015-14M, 12015-14M, 12015-14O Total Number of Unduplicated Members Receiving Service Total Number of Unduplicated Members Receiving Service Total Number of Unduplicated Members Receiving Service Total Dollar Amount for Service(s) Behavior Management Skills Development (BMS) HCPC: 12014 Total Number of Unduplicated Members Receiving Service Total Dollar Amount for Service(s) Adaptive Skills Building HCPC: 12014 Adaptive Skills Building HCPC: 12014-U1 Total Number of Unduplicated Members Receiving Service Total Number of Services (15014)		Under 18 0 ND Under 18 0 Under 18	0	111	0 0 1-20 0 0 1-20 0 0 1-20 0 0 1-20 0 0 0 1-20 0 0 0 1-20 0 0 1-20 0 0 1-20 0 0 0 1-20 0 0 1 1-20 0 0 1 1-20 0 0 1 1-20 0 0 1 1-20 0 0 1 1-20 0 0 1 1-20 0 0 1 1-20 0 0 1 1-20 0 0 1 1-20 0 0 1 1-20 0 0 1 1-20 0 0 1 1-20 0 0 1 1-20 0 0 1 1-20 0 0 1 1-20 0 1 1-20 0 0 1 1-20 0 0 1 1-20 0 0 1 1-20 0 0 1 1-20 0 0 1 1-20 0	\$	YTD 21-64 0 ND YTD 21-64 0 ND YTD 21-64 0 ND	0	\$	0 ND ND 65+	0	\$	O ND ND Total O Total O O	0
Total Number of Unduplicated Members Receiving Service Total Dollar Amount per Service Category RECOVERY SERVICES CATEGORY Comprehensive Community Support Services HCPC: H0015-HM, H0015-HN 19015-HO Total Number of Unduplicated Members Receiving Service Total Number of Services (H001) Hour Per Client Receiving Service Total Dollar Amount for Service(s) Behavior Management Skills Development (BMS) HCPC: H0014 Total Number of Unduplicated Members Receiving Service Total Dollar Amount for Services(H001) Total Number of Services (H001) Hour Per Client Receiving Service Total Number of Services (H001) Total Number of Services (H001) Total Dollar Amount for Service(s) Adaptive Skills Building HCPC: H2014-U		Under 18 0 ND Under 18 0 Under 18	0	111	0 0 0 0 0 0 0 0 0 0 0 0 0 0 0 0 0 0 0	\$	YTD 21-64 0 ND YTD 21-64 0 ND YTD 21-64	0	\$	0 ND 65+ 0 ND	0	\$	O ND Total O ND Total	0
Total Number of Unduplicated Members Receiving Service Total Dollar Amount per Service Category RECOVERY SERVICES CATEGORY Comprehensive Community Support Services HCPC: H0015-HM, H0015-HN 14005-HO Total Number of Unduplicated Members Receiving Service Total Number of Services (H001) Hour Per Client Receiving Service Total Dollar Amount for Service(s) Behavior Management Skills Development (BMS) HCPC: H0014 Total Number of Unduplicated Members Receiving Service Total Number of Services (H001) Total Number of Services (H001) Hour Per Client Receiving Service Total Number of Services (H001) Hour Per Client Receiving Service Total Number of Unduplicated Members Receiving Service Total Number of Receiving Service Total Number of Receiving Service		Under 18 0 ND Under 18 0 Under 18	0	111	0 0 1-20 0 0 1-20 0 0 1-20 0 0 1-20 0 0 0 1-20 0 0 0 1-20 0 0 1-20 0 0 1-20 0 0 0 1-20 0 0 1 1-20 0 0 1 1-20 0 0 1 1-20 0 0 1 1-20 0 0 1 1-20 0 0 1 1-20 0 0 1 1-20 0 0 1 1-20 0 0 1 1-20 0 0 1 1-20 0 0 1 1-20 0 0 1 1-20 0 0 1 1-20 0 0 1 1-20 0 0 1 1-20 0 1 1-20 0 0 1 1-20 0 0 1 1-20 0 0 1 1-20 0 0 1 1-20 0 0 1 1-20 0	\$ \$	YTD 21-64 0 ND YTD 21-64 0 ND YTD 21-64 0 ND	0	\$ \$	0 ND ND 65+	0	\$	O ND ND Total O Total O O	0
Total Number of Unduplicated Members Receiving Service Total Dollar Amount per Service Category RECOVERY SERVICES CATEGORY Comprehensive Community Support Services HCPC: H2015-HM, H2015-HM, H2015-HO Total Number of Duduplicated Members Receiving Service Total Number of Duduplicated Members Receiving Service Total Dollar Amount for Services (Hour) Hour Per Clent Receiving Service Total Dollar Amount for Service(s) Behavior Management Skills Development (BMS) HCPC: H2014 Total Number of Luduplicated Members Receiving Service Total Number of Luduplicated Members Receiving Service Total Number of Services (Hour) Hour Per Clent Receiving Service Total Dollar Amount for Service(s) Adaptive Skills Building HCPC: H2014-U1 Total Number of Service (some Service) Total Number of Service (some Service) Total Number of Service (some Service) Total Number of Service (some Service) Total Number of Service (some Service) Total Number of Service (some Service) Total Number of Service (some Service) Total Number of Service (some Service) Total Dollar Amount for Service(s)		Under 18 0 ND Under 18 0 Under 18	0	\$ 11 11 S	0 0 1-20 0 0 1-20 0 0 1-20 0 0 1-20 0 0 0 1-20 0 0 0 1-20 0 0 1-20 0 0 1-20 0 0 0 1-20 0 0 1 1-20 0 0 1 1-20 0 0 1 1-20 0 0 1 1-20 0 0 1 1-20 0 0 1 1-20 0 0 1 1-20 0 0 1 1-20 0 0 1 1-20 0 0 1 1-20 0 0 1 1-20 0 0 1 1-20 0 0 1 1-20 0 0 1 1-20 0 0 1 1-20 0 1 1-20 0 0 1 1-20 0 0 1 1-20 0 0 1 1-20 0 0 1 1-20 0 0 1 1-20 0	\$ \$	YTD 21-64 0 ND YTD 21-64 0, ND YTD 21-64 0, ND YTD 21-64 0, ND YTD 21-64	0	\$ \$	0 ND ND 65+	0	\$	O ND ND Total O Total O O	0
Total Number of Unduplicated Members Receiving Service Total Dollar Amount per Service Category RECOVERY SERVICES CATEGORY Comprehensive Community Support Services HCPC: HOTS SERVICES CATEGORY Comprehensive Community Support Services HCPC: HOTS SERVICES CATEGORY Total Number of Unduplicated Members Receiving Service Total Number of Services (Hour) Hour Per Client Receiving Service Total Dollar Amount for Service(s) Behavior Management Skills Development (BMS) MCPC: H2014 Total Number of Unduplicated Members Receiving Service Total Number of Services (Hour) Hour Per Client Receiving Service Total Dollar Amount for Service(s) Adaptive Skills Building MCPC: H2014-U1 Total Number of Unduplicated Members Receiving Service Total Number of Services (Hour) Hour Per Client Receiving Service Total Number of Services (Hour) Hour Per Client Receiving Service Total Number of Services (Hour) Hour Per Client Receiving Service Total Dollar Amount for Service(s) Psychosocial Rehab SVCS-PSR		Under 18 Under 18 Under 18 Under 18	0	\$ 11 11 11 11 11 11 11 11 11 11 11 11 11	0	S	YTD 21-64 0 ND ND YTD YTD YTD YTD YTD ND ND ND YTD YTD ND ND	0	\$	0 ND 65+ 0 ND	0	\$ \$	O ND ND Total O ND ND ND	0
Total Number of Unduplicated Members Receiving Service Total Dollar Amount per Service Category RECOVERY SERVICES CATEGORY Comprehensive Community Support Services HCPC: H2015-HM, H2015-HM, H2015-HO TOTAL Number of Unduplicated Members Receiving Service Total Number of Unduplicated Members Receiving Service Total Number of Unduplicated Members Receiving Service Total Dollar Amount for Service(s) Behavior Management Skills Development (BMS) HCPC: H2014 Total Number of Unduplicated Members Receiving Service Total Dollar Amount for Service(s) Adaptive Skills Building HCPC: H2014-U1 Total Number of Unduplicated Members Receiving Service Total Dollar Amount for Service(s) Adaptive Skills Building HCPC: H2014-U1 Total Number of Unduplicated Members Receiving Service Total Number of Services (H2014) Total Number of Services (H2014) HOUT Per Client Receiving Service Total Number of Services (H2014) HOUT Per Client Receiving Service Total Dollar Amount for Service(s)		Under 18 0 ND Under 18 0 Under 18	0	\$ 118 S S S S S S S S S S S S S S S S S S	0 0 1-20 0 0 1-20 0 0 1-20 0 0 1-20 0 0 0 1-20 0 0 0 1-20 0 0 1-20 0 0 1-20 0 0 0 1-20 0 0 1 1-20 0 0 1 1-20 0 0 1 1-20 0 0 1 1-20 0 0 1 1-20 0 0 1 1-20 0 0 1 1-20 0 0 1 1-20 0 0 1 1-20 0 0 1 1-20 0 0 1 1-20 0 0 1 1-20 0 0 1 1-20 0 0 1 1-20 0 0 1 1-20 0 1 1-20 0 0 1 1-20 0 0 1 1-20 0 0 1 1-20 0 0 1 1-20 0 0 1 1-20 0	\$	YTD 21-64 0 ND YTD 21-64 0, ND YTD 21-64 0, ND YTD 21-64 0, ND YTD 21-64	0	\$	0 ND ND 65+	0	\$ \$	O ND ND Total O Total O O	0
Total Number of Unduplicated Members Receiving Service Total Dollar Amount per Service Category RECOVERY SERVICES CATEGORY Comprehensive Community Support Services HCPC: HOTS SERVICES CATEGORY Comprehensive Community Support Services HCPC: HOTS SERVICES CATEGORY Total Number of Unduplicated Members Receiving Service Total Number of Services (Hour) Hour Per Client Receiving Service Total Dollar Amount for Service(s) Behavior Management Skills Development (BMS) MCPC: H2014 Total Number of Unduplicated Members Receiving Service Total Number of Services (Hour) Hour Per Client Receiving Service Total Dollar Amount for Service(s) Adaptive Skills Building MCPC: H2014-U1 Total Number of Unduplicated Members Receiving Service Total Number of Services (Hour) Hour Per Client Receiving Service Total Number of Services (Hour) Hour Per Client Receiving Service Total Number of Services (Hour) Hour Per Client Receiving Service Total Dollar Amount for Service(s) Psychosocial Rehab SVCS-PSR		Under 18 Under 18 Under 18 Under 18	0	\$ 11 11 11 11 11 11 11 11 11 11 11 11 11	0	\$	YTD 21-64 0 ND ND YTD YTD YTD YTD YTD ND ND ND YTD YTD ND ND	0	\$	0 ND 65+ 0 ND	0	S	O ND ND Total O ND ND ND	0
Total Number of Unduplicated Members Receiving Service Total Dollar Amount per Service Category RECOVERY SERVICES CATEGORY Comprehensive Community Support Services MCPC: NOTS AMM, 2001-51N, 1870-51-10 Total Number of Unduplicated Members Receiving Service Total Number of Services (Hour) Hour Per Client Receiving Service Total Dollar Amount for Service(s) Behavior Management Skills Development (BMS) MCPC: H2014 Total Number of Unduplicated Members Receiving Service Total Unduplicated Members Receiving Service Total Number of Services (Hour) Hour Per Client Receiving Service Total Dollar Amount for Services(s) Adaptive Skills Building MCPC: H2014-U1 Total Number of Unduplicated Members Receiving Service Total Number of Services (Hour) Hour Per Client Receiving Service Total Number of Services (Hour) Hybor Per Client Receiving Service Total Number of Unduplicated Members Receiving Service Total Number of Receiving Service Total Number of Receiving Service		Under 18 Under 18 Under 18 Under 18 Under 18 Under 18	0	\$ 11 11 1 1 1 1 1 1 1 1 1 1 1 1 1 1 1 1	0 0 0 0 0 0 0 0 0 0 0 0 0 0 0 0 0 0 0	S	YTD 21-64 O ND YTD 21-64 O ND YTD 21-64 O ND YTD 21-64 O ND YTD 21-64	0	\$	0 ND 65+ 0 ND 65+ 0 ND	0	\$	Total Total Total Total Total Total	0
Total Number of Unduplicated Members Receiving Service Total Dollar Amount per Service Category RECOVERY SERVICES CATEGORY Comprehensive Community Support Services MCPC: 12015-14M, 12015-14M, 12015-14O Total Number of Unduplicated Members Receiving Service Total Number of Unduplicated Members Receiving Service Total Number of Devices (Hour) Hyun Per Climat Receiving Service Total Dollar Amount for Service(s) Behavior Management Skills Development (BMS) MCPC: 12014 Total Number of Unduplicated Members Receiving Service Total Dollar Amount for Service(s) Adaptive Skills Building MCPC: 12014-11 Total Number of Unduplicated Members Receiving Service Total Dollar Amount for Service(s) Adaptive Skills Building MCPC: 12014-11 Total Number of Unduplicated Members Receiving Service Total Number of Services (Hour) Hour Per Client Receiving Service Total Number of Services (Hour) Hour Per Client Receiving Service Total Number of Services (Hour) Hour Per Client Receiving Service Total Dollar Amount for Service(s)		Under 18 Under 18 Under 18 Under 18 Under 18	0	\$ 11 11 1 1 1 1 1 1 1 1 1 1 1 1 1 1 1 1	0 0 0 0 0 0 0 0 0 0 0 0 0 0 0 0 0 0 0	\$ \$	YTD 21-64 0 ND YTD 21-64 0 0 ND YTD 21-64 0 0	0	\$ \$	0 ND 85+ 0 ND ND	0	\$ \$	O ND ND Total O ND	0
Total Number of Unduplicated Members Receiving Service Total Dollar Amount per Service Category RECOVERY SERVICES CATEGORY Comprehensive Community Support Services MCPC: NOTS AMM, 2001-51N, 1870-51-10 Total Number of Unduplicated Members Receiving Service Total Number of Services (Hour) Hour Per Client Receiving Service Total Dollar Amount for Service(s) Behavior Management Skills Development (BMS) MCPC: H2014 Total Number of Unduplicated Members Receiving Service Total Unduplicated Members Receiving Service Total Number of Services (Hour) Hour Per Client Receiving Service Total Dollar Amount for Services(s) Adaptive Skills Building MCPC: H2014-U1 Total Number of Unduplicated Members Receiving Service Total Number of Services (Hour) Hour Per Client Receiving Service Total Number of Services (Hour) Hybor Per Client Receiving Service Total Number of Unduplicated Members Receiving Service Total Number of Receiving Service Total Number of Receiving Service		Under 18 Under 18 Under 18 Under 18 Under 18	0	\$ 11 11 1 1 1 1 1 1 1 1 1 1 1 1 1 1 1 1	0 0 0 0 0 0 0 0 0 0 0 0 0 0 0 0 0 0 0	\$	YTD 21-64 0 ND YTD 21-64 0 0 ND YTD 21-64 0 0	0	\$	0 ND 85+ 0 ND ND	0	\$ \$	O ND ND Total O ND	0
Total Number of Unduplicated Members Receiving Service Total Dollar Amount per Service Category RECOVERY SERVICES CATEGORY Comprehensive Community Support Services HCPC: H2015-HM, H2015-HN (1915-HO) Total Number of Unduplicated Members Receiving Service Total Number of Services (H2017) Hour Per Client Receiving Service Total Dollar Amount for Service(s) Behavior Management Skills Development (BMS) HCPC: H2014 Total Number of Unduplicated Members Receiving Service Total Dollar Amount for Service(s) Behavior Management Skills Development (BMS) HCPC: H2014 Total Number of Services (H2017) Total Number of Services (H2017) Total Number of Services (H2017) Total Dollar Amount for Service(s) Adaptive Skills Building HCPC: H2014-H HUR Per Client Receiving Service Total Number of Services (H2017) Hour Per Client Receiving Service Total Number of Services (H2017) Hour Per Client Receiving Service Total Dollar Amount for Service(s)		Under 18 Under 18 Under 18 Under 18 Under 18	0	\$ 11 11 1 1 1 1 1 1 1 1 1 1 1 1 1 1 1 1	0 0 0 0 0 0 0 0 0 0 0 0 0 0 0 0 0 0 0	\$ \$	YTD 21-64 0 ND YTD 21-64 0 ND YTD 21-64 0 ND YTD 21-64 0 ND YTD ND YTD ND YTD ND	0	\$ \$ \$	0 ND 85+ 0 ND ND	0	\$ \$	O ND ND Total O ND	0
Total Number of Unduplicated Members Receiving Service Total Dollar Amount per Service Category RECOVERY SERVICES CATEGORY Commerbensive Community Support Services MCDC: NOTS ANN. MOST-SH. NEDS-SH. NE		Under 18 0 ND Under 18 0 ND Under 18 0 ND Under 18 0 ND	0	11 11 11 11 11 11 11 11 11 11 11 11 11	0 0 1-20 0 1-20 0 0 1-20	\$ \$	YTD 21-64 ND YTD 21-64 ND	0	\$ \$	0 ND 65+ 0 ND 65+ 0 ND	0	\$ \$	Total O ND	0
Total Number of Unduplicated Members Receiving Service Total Dollar Amount per Service Category RECOVERY SERVICES CATEGORY Comprehensive Community Support Services HCPC: H2015-HM, H2015-HN (1975-HD) Total Number of Unduplicated Members Receiving Service Total Number of Services (H2017) Hour Per Client Receiving Service Total Dollar Amount for Service(s) Behavior Management Skills Development (BMS) HCPC: H2014 Total Number of Unduplicated Members Receiving Service Total Number of Services (H2017) Total Dollar Amount for Service(s) Adaptive Skills Building HCPC: H2014-H HUNDER of Management Skills Building HCPC: H2014-H HUNDER of Management Skills Building HCPC: H2014-H HUNDER of Management Skills Service Total Number of Meduplicated Members Receiving Service Total Number of Meduplicated Members Receiving Service Total Number of Meduplicated Members Receiving Service Total Dollar Amount for Service(s) Psychosocial Rehab SVCS-PSR HCPC: H2017, H2017-H20 Total Number of Unduplicated Members Receiving Service Total Dollar Amount for Service(s) Family Support Services HCPC: Still Support Services HCPC: Still Support Services HCPC: Still Support Services HCPC: Still Support Services		Under 18 Under 18 Under 18 Under 18 Under 18	0	11 11 11 11 11 11 11 11 11 11 11 11 11	0 0 0 0 0 0 0 0 0 0 0 0 0 0 0 0 0 0 0	S	YTD 21-64 0 ND YTD 21-64 0 ND YTD 21-64 0 ND YTD 21-64 0 ND YTD ND YTD ND YTD ND YTD ND	0	\$ \$ \$	0 ND 85+ 0 ND ND	0	\$ \$	O ND ND Total O ND	0
Total Number of Unduplicated Members Receiving Service Total Dollar Amount per Service Category RECOVERY SERVICES CATEGORY Comprehensive Community Support Services HCPC: H2015-HM, H2015-HN (1975-H) Total Number of Unduplicated Members Receiving Service Total Number of Services (H2017) Hour Per Client Receiving Service Total Dollar Amount for Service(s) Behavior Management Skills Development (BMS) HCPC: H2014 Total Number of Unduplicated Members Receiving Service Total Number of Services (H2017) Hour Per Client Receiving Service Total Number of Services (H2017) Hour Per Client Receiving Service Total Number of Unduplicated Members Receiving Service Total Number of Receiving Service Total Number of Huduplicated Members Receiving Service Total Dollar Amount for Service(s) Psychosocial Rehab SVCS-PSR HCPC: H2017, H2017-H20 HCPC Dollar Amount for Service(s) Family Support Services Total Dollar Amount for Service(s) Family Support Services HCPC: Starlos (H2017) Total Number of Services (H2018)		Under 18 Under 18 Under 18 Under 18 Under 18 Under 18	0	11 11 11 11 11 11 11 11 11 11 11 11 11	0 0 1-20	\$	YTD 21-64 0 ND YTD 21-64 0 ND YTD 21-64 0 ND YTD 21-64 0 ND ND YTD 21-64 0 ND	0	\$ \$	0 ND 85+ 0 ND 85+ 0 ND ND	0	\$ \$	Total O ND Total O ND Total O ND Total O Total O Total O ND Total	0
Total Number of Unduplicated Members Receiving Service Total Dollar Amount per Service Category RECOVERY SERVICES CATEGORY Comprehensive Community Support Services Services Comprehensive Community Support Services Services Total Number of Unduplicated Members Receiving Service Total Number of Services (Nour Industrial Services) Total Number of Services (Nour Industrial Services) Total Dollar Amount for Service(s) Behavior Management Skills Development (BMS) HCPC: Hoal's Services Total Dollar Amount for Services(s) Behavior Management Skills Development (BMS) HCPC: Hoal's Services (Nour Industrial Services) Total Number of Unduplicated Members Receiving Service Total Number of Services (Nour Industrial Services) Adaptive Skills Building MCPC: Hoal's Services (Nour Industrial Services) Adaptive Skills Building MCPC: Hoal's Services (Nour Industrial Services) For Services (Nour Industrial Services) Psychosocial Rehab SVCS-PSR MCPC: Hoal's Kool's Services (Nour Industrial Services) Family Support Services HCPC: SSH10 Total Number of Devices Services Total Number of Services (Hour) Hour Per Client Receiving Service Total Number of Receiving Service Family Support Services HCPC: SSH10 Total Number of Medical Services HCPC: SSH10 Total Number of Unduplicated Members Receiving Service Total Number of Services (Hour) Hour Per Client Receiving Service		Under 18 0 ND Under 18 0 ND Under 18 0 ND Under 18 Under 18	0	11 11 11 11 11 11 11 11 11 11 11 11 11	0 0 1-20 0 0 1-20 0 0 1-20 0 0 1-20 0 0 1-20 0 0 1-20 0 0 1-20 0 0 1-20 0 0 1-20 0 0 1-20 0 0 1-20 0 0 1-20 0 0 1-20 0 0 1-20 0 1-20 0 0 1-20	\$ \$	YTD 21-64 0 ND YTD 21-64	0	\$	0 ND 85+ 0 ND 65+ 0 ND	0	\$	Total O ND Total O ND Total O ND Total Total Total Total Total	0
Total Number of Unduplicated Members Receiving Service Total Dollar Amount per Service Category RECOVERY SERVICES CATEGORY Comprehensive Community Support Services HCPC: H2015-HM, H2015-HN (1975-H) Total Number of Unduplicated Members Receiving Service Total Number of Services (H2017) Hour Per Client Receiving Service Total Dollar Amount for Service(s) Behavior Management Skills Development (BMS) HCPC: H2014 Total Number of Unduplicated Members Receiving Service Total Number of Services (H2017) Hour Per Client Receiving Service Total Number of Services (H2017) Hour Per Client Receiving Service Total Number of Unduplicated Members Receiving Service Total Number of Receiving Service Total Number of Huduplicated Members Receiving Service Total Dollar Amount for Service(s) Psychosocial Rehab SVCS-PSR HCPC: H2017, H2017-H20 HCPC Dollar Amount for Service(s) Family Support Services Total Dollar Amount for Service(s) Family Support Services HCPC: Starlos (H2017) Total Number of Services (H2018)		Under 18 Under 18 Under 18 Under 18 Under 18 Under 18	0	11 11 11 11 11 11 11 11 11 11 11 11 11	0 0 1-20	\$ \$	YTD 21-64 0 ND YTD 21-64 0 ND YTD 21-64 0 ND YTD 21-64 0 ND ND YTD 21-64 0 ND	0	\$ \$ \$	0 ND 85+ 0 ND 85+ 0 ND ND	0	\$ \$ \$	Total O ND Total O ND Total O ND Total O Total O Total O ND Total	0



Micro Reside Micr	Reporting Period		through		Į.		
April 1999 Comment C	MCO Name				ł		
Received Services Country 15-20	Report Run Date				ı		
Received Services Country 15-20	Please note all available CDT MCDCS CDT Pavanue and Services Codes are provided in the instruc	ctions for this report					
Section Sect	Personal Cardiage	ctions for this report.		Quarter 1			
Section Committee Commit	HCPC: H2030	Under 18	18-20		654	Total	_
Total humber of biological Maries Revented 10 10 10 10 10 10 10 1		Ondo 10	10 20	2104	001	Total	
Time Deliver Amounts of Revisers)	Total Number of Services (Hour)					0	
Service Serv	Hour Per Client Receiving Service	ND	ND	ND	ND		
March 186 18	Total Dollar Amount for Service(s)					\$	0
March 186 18							
March 186 18							
Tigot humber of Liverage Uniform Processing Processing Content 100	BH Respite Care Services						
Total Number of Sentions (Noval)		Under 18	18-20	21-64	65+	Total	
	Total Number of Unduplicated Members Receiving Service						
SERVICE CATEGORY LEVEL - 1071A - 1507A - 1507A 50	Total Number of Services (Hour)	ND	ND	ND	ND		_
SERVICE CATEGORY LEVEL - TOTAL - RECOVERY SERVICES CATEGORY Under 18		ND	IND	ND	IND	\$	0
Date 18 18 20 2 164 85 7 7 7 7 7 7 7 7 7	Total Boliai Allioant for Sci vice(s)	· · · · · · · · · · · · · · · · · · ·					
Date 18 18 20 2 164 85 7 7 7 7 7 7 7 7 7							
Table Number of Understand Members Received Category S	SERVICE CATEGORY LEVEL - TOTAL - RECOVERY SERVICES CATEGORY			Quarter 1			
Total Delitar Amount per Services Casegory		Under 18	18-20	21-64	65+	Total	
Comparison Com							
Psychiatric Emergency Services	Total Dollar Amount per Service Category	\$ 0	\$ 0	\$ 0	\$ 0	\$	0
Psychiatric Emergency Services							
Psychiatric Emergency Services							
Psychiatric Emergency Services	OLITEATIENT SERVICES CATEGORY - Specialized BH Services						
Debt 18-20 21-64 65+ Total				Ouarter 1			
Total Number of Service(s)		Lindor 10	10.20		QE I	Total	
Total Sample of Services (Vini)	Total Number of Linduplicated Members Pecching Senice	Ulider 18	10-20	21-04	65+	TUlat	
Visit Per Celer Receiving Services NO	Total Number of Services (Visit)					0	
Total Delta Amount for Service(se)	Visit Per Client Receiving Service	ND	ND	ND	ND	ND	
Content Community Trainment Content Co							0
Index 1809-14, 18003-142, 18003-143, 180		*		•			
Index 1809-14, 18003-142, 18003-143, 180							
Total Number of Exercises (Pour) No.	Assertive Community Treatment						
Total Number of Exercises (Nour) NO		Under 18	18-20	21-64	65+	Total	
Hour Per Client Receiving Service(s)	Total Number of Unduplicated Members Receiving Service						
Total Dair Amount for Service(s)					L		
Bit Day Treatment		ND	ND	ND	ND	ND	
HCPC: H2012	Total Dollar Amount for Service(s)					\$	0
HCPC: H2012							
HCPC: H2012	RM Day Treatment			Quarter 1			
Total Number of Unduplicated Members Receiving Service		Under 18	18-20		654	Total	
Total Number of Services (Per Diem)		Shadi 10	10 20	2104	001	I Oldi	
Part Deim Per Client Receiving Service ND	Total Number of Services (Per Diem)					0	
MASsessment & Initial Treatment Plan Non Physician Quarter 1	Per Diem Per Client Receiving Service	ND	ND	ND	ND	ND	
HCPC: H0031-UB (CSA - not PSR)	Total Dollar Amount for Service(s)					\$	0
HCPC: H0031-UB (CSA - not PSR)							
HCPC: H0031-UB (CSA - not PSR)							
Total Number of Parkings Products Moderated Members Receiving Service Moderated Members Receiving Serv							
Total Number of Services (Product)	HCPC: H0031-U8 (CSA - not PSR)	Under 18	18-20	21-64	65+	Total	
Product Per Client Receiving Service ND	Total Number of Unduplicated Members Receiving Service				h		
Total Dollar Amount for Service(s) S 0	Total Number of Services (Product)	ND	ND	ND	ND	U ND	_
### Treatment Plan Update ### HCPC: 11007-UB (CSA - not PSR) Under 18		ND	IND	ND	IND	e ND	0
HCPC: T1007-UB (CSA - not PSR)	Total Dollar Amount for Service(s)					3	U
HCPC: T1007-UB (CSA - not PSR)							
HCPC: T1007-UB (CSA - not PSR)	BH Treatment Plan Undate			Quarter 1			
Total Number of Undustricated Members Receiving Service		Under 18	18-20		65+	Total	
Total Number of Services (Product) ND		2					
Total Dollar Amount for Service(s) S 0	Total Number of Services (Product)					0	
Prief Office Visit for Purpose of Monitoring or Changing Drug	Product Per Client Receiving Service	ND	ND	ND	ND	ND	
HCPC: M064	Total Dollar Amount for Service(s)				L	\$	0
HCPC: M064							
HCPC: M064							
Total Number of Unduplicated Members Receiving Service	Brief Office Visit for Purpose of Monitoring or Changing Drug						
Total Number of Services (Hour) ND		Under 18	18-20	21-64	65+	Total	
Hour Per Client Receiving Service ND	Total Number of Unduplicated Members Receiving Service					_	
Total Dollar Amount for Service(s) S 0		ND	NID	ND	ND		
Crisis Intervention Cuarter 1		ND	NU	NU	NU		0
HCPC: 12011-UB-R201	Total Boliai Allicatic for Oblifica(a)	1		1		¥	U
HCPC: 12011-UB-R201							
HCPC: 12011-UB-R201	Crisis Intervention			Quarter 1			
Total Number of Unduplicated Members Receiving Service		Under 18	18-20		65+	Total	
Total Number of Services (Hour)		Olido 10				roul	
Hour Per Client Receiving Service ND ND ND ND ND ND	Total Number of Services (Hour)					0	
Total Dollar Amount for Service(s) \$ 0	Hour Per Client Receiving Service	ND	ND	ND	ND	ND	
	Total Dollar Amount for Service(s)					\$	0
		· ·		•			·



Reporting Period MCO Name					
MCO Name					
Report Run Date					
Please note all available CPT, HCPCS, CDT, Revenue and Services Codes are provided in the instru	ctions for this ron				
Recovery Services	ctions for this rep		Quarter 2		
HCPC: H2030	Under 18	18-20	21-64	65+	Total
Total Number of Unduplicated Members Receiving Service				***	
Total Number of Services (Hour)					0
Hour Per Client Receiving Service	ND	ND	ND	ND	ND
Total Dollar Amount for Service(s)					\$
BH Respite Care Services			Quarter 2		
HCPC: T1005	Under 18	18-20	21-64	65+	Total
Total Number of Unduplicated Members Receiving Service Total Number of Services (Hour)					0
Hour Per Client Receiving Service	ND	ND	ND	ND	ND ND
Fotal Dollar Amount for Service(s)	ND	IND	IND	ND	\$
Total Dollar Allibulit for Service(s)					
SERVICE CATEGORY LEVEL - TOTAL - RECOVERY SERVICES CATEGORY			Quarter 2		
	Under 18	18-20	21-64	65+	Total
Total Number of Unduplicated Members Receiving Service					
Total Dollar Amount per Service Category	\$ 0	\$ 0	\$ 0	\$ 0	\$
DUTPATIENT SERVICES CATEGORY – Specialized BH Services					
Psychiatric Emergency Services			Quarter 2		
Revenue Code: 0459, 0450	Under 18	18-20	21-64	65+	Total
Total Number of Unduplicated Members Receiving Service	Ondo: 10	10 20	2104	001	Total
Total Number of Services (Visit)					0
Visit Per Client Receiving Service	ND	ND	ND	ND	ND
Total Dollar Amount for Service(s)					\$
		•	•		· ·
Assertive Community Treatment			Quarter 2		
HCPC: H0039-U1, H0039-U2, H0039-U3	Under 18	18-20	21-64	65+	Total
Total Number of Unduplicated Members Receiving Service					
Total Number of Services (Hour)	116	110		110	0
Hour Per Client Receiving Service	ND	ND	ND	ND	S ND
Total Dollar Amount for Service(s)		l .	Ų.		ş
BH Day Treatment			Quarter 2		
HCPC: H2012	Under 18	18-20	21-64	65+	Total
Total Number of Unduplicated Members Receiving Service				***	
Total Number of Services (Per Diem)					0
Per Diem Per Client Receiving Service					
	ND	ND	ND	ND	ND
Total Dollar Amount for Service(s)	ND	ND	ND	ND	
Total Dollar Amount for Service(s)	ND	ND	ND	ND	ND
Total Dollar Amount for Service(s)	ND	ND		ND	ND
Total Dollar Amount for Service(s) MH Assessment & Initial Treatment Plan Non Physician			Quarter 2		ND \$
Total Dollar Amount for Service(s) MH Assessment & Initial Treatment Plan Non Physician HCPC: H0031-UB (CSA - not PSR)	ND Under 18	ND 18-20		ND 65+	ND
Total Dollar Amount for Service(s) MH Assessment & Initial Treatment Plan Non Physician HCPC: H0031-UB (CSA - not PSR) Total Number of Unduplicated Members Receiving Service			Quarter 2		ND \$
Total Dollar Amount for Service(s) MH Assessment & Initial Treatment Plan Non Physician HCPC: H0031-UB (CSA - not PSR) Total Number of Unduplicated Members Receiving Service Total Number of Services (Product)	Under 18	18-20	Quarter 2 21-64	65+	ND \$ Total
Total Dollar Amount for Service(s) MH Assessment & Initial Treatment Plan Non Physician HCPC: H0031-UB (CSA - not PSR) Total Number of Unduplicated Members Receiving Service Total Number of Services (Product) Product Per Client Receiving Service Total Number of Services (Product)			Quarter 2		ND \$
Total Dollar Amount for Service(s) MH Assessment & Initial Treatment Plan Non Physician HCPC: H0031-UB (CSA - not PSR) Total Number of Unduplicated Members Receiving Service Total Number of Services (Product)	Under 18	18-20	Quarter 2 21-64	65+	Total O ND
Total Dollar Amount for Service(s) MH Assessment & Initial Treatment Plan Non Physician HCPC: H0031-UB (CSA - not PSR) Total Number of Unduplicated Members Receiving Service Total Number of Services (Product) Product Per Client Receiving Service Total Number of Services (Product)	Under 18	18-20	Quarter 2 21-64 ND	65+	Total O ND
Total Dollar Amount for Service(s) MH Assessment & Initial Treatment Plan Non Physician HCPC: H0031-UB (CSA - not PSR) Total Number of Unduplicated Members Receiving Service Total Number of Services (Product) Product Per Client Receiving Service Total Number of Services (Product)	Under 18	18-20 ND	Quarter 2 21-64 ND Quarter 2	65+ ND	Total O ND S
Total Dollar Amount for Service(s) MH Assessment & Initial Treatment Plan Non Physician HCPC: H0031-U8 (CSA - not PSR) Total Number of Unduplicated Members Receiving Service Total Number of Services (Product) Product Per Client Receiving Service Total Dollar Amount for Service(s) Botal Dollar Amount for Service(s) Botal Treatment Plan Update HCPC: T1007-U8 (CSA - not PSR)	Under 18	18-20	Quarter 2 21-64 ND	65+	Total O ND
Total Dollar Amount for Service(s) MH Assessment & Initial Treatment Plan Non Physician HCPC: H0031-Us (CSA - not PSR) Total Number of Unduplicated Members Receiving Service Total Number of Services (Product) Total Number of Services (Product) Total Dollar Amount for Service(s)	Under 18 ND	18-20 ND	Quarter 2 21-64 ND Quarter 2	65+ ND	Total O ND S
Total Dollar Amount for Service(s) MH Assessment & Initial Treatment Plan Non Physician HCPC: H0031-UB (ICSA - not PSR) Total Number of Unduplicated Members Receiving Service Total Number of Services (Product) Product Per Client Receiving Service Total Dollar Amount for Service(s) BH Treatment Plan Update HCPC: T1007-UB (CSA - not PSR) Total Number of Unduplicated Members Receiving Service Total Number of Services (Product)	Under 18 ND Under 18	18-20 ND	Quarter 2 21-64 ND Quarter 2 21-64	65+ ND 65+	Total O ND S Total O Total O O ND O O O O O O O O O O O O O O O O O O O
Total Dollar Amount for Service(s) MH Assessment & Initial Treatment Plan Non Physician HCPC: H0031-Us (CSA - not PSR) Total Number of Unduplicated Members Receiving Service Total Number of Services (Product) Product Per Client Receiving Service Total Dollar Amount for Service(s) BH Treatment Plan Update HCPC: T1007-Us (CSA - not PSR) Total Number of Services (Product) Total Number of Services (Product) Product Per Client Receiving Service Total Number of Services (Product)	Under 18 ND	18-20 ND	Quarter 2 21-64 ND Quarter 2	65+ ND	Total Total Total Total Total Total Total
Total Dollar Amount for Service(s) MH Assessment & Initial Treatment Plan Non Physician HCPC: H0031-Us (CSA - not PSR) Total Number of Unduplicated Members Receiving Service Total Number of Services (Product) Product Per Client Receiving Service Total Dollar Amount for Service(s) BH Treatment Plan Update HCPC: T1007-Us (CSA - not PSR) Total Number of Services (Product) Total Number of Services (Product) Product Per Client Receiving Service Total Number of Services (Product)	Under 18 ND Under 18	18-20 ND	Quarter 2 21-64 ND Quarter 2 21-64	65+ ND 65+	Total O ND S Total O Total O O ND O O O O O O O O O O O O O O O O O O O
Intel Dollar Amount for Service(s) WH Assessment & Initial Treatment Plan Non Physician 16PC: H0001-UB (CSA - not PSR) Total Number of Unduplicated Members Receiving Service Total Number of Services (Product) Todal Treatment Receiving Service Total Dollar Amount for Service(s) SH Treatment Plan Update 4CPC: T007-UB (CSA - not PSR) Total Number of Services (Product) Total Number of Services (Product) Total Number of Services (Product)	Under 18 ND Under 18	18-20 ND	Quarter 2 21-64 ND Quarter 2 21-64	65+ ND 65+	Total Total Total Total Total Total Total
Total Dollar Amount for Service(e) MH Assessment & Initial Treatment Plan Non Physician HCPC: 180031-UB (CSA - not PSR) Total Number of Unduplicated Members Receiving Service Total Number of Services (Product) Product Per Client Receiving Service Total Dollar Amount for Service(s) BH Treatment Plan Undate HCPC-T1071-UB (CSA - not PSR) Total Dollar Amount for Service(s) HT Total Policy (CSA - not PSR) Total Number of Services (Product) Product Per Client Receiving Service Total Dollar Amount for Service(s)	Under 18 ND Under 18	18-20 ND	Ouarter 2 21-64 ND Ouarter 2 21-64 ND	65+ ND 65+	Total Total Total Total Total Total Total
In Assessment & Initial Treatment Plan Non Physician ICPC: H0031-UB (CSA - not PSR) ICPO H0031-U	Under 18 ND Under 18	18-20 ND 18-20	Ouarter 2 21-64 ND Quarter 2 21-64 ND Quarter 2 Quarter 2	65+ ND 65+ ND	Total O ND S Total O ND S Total O ND S Total
Total Dollar Amount for Service(s) WH Assessment & Initial Treatment Plan Non Physician 4CPC: H0031-UB (CSA - not PSR) Gotal Number of Unduplicated Members Receiving Service folal Number of Unduplicated Members Receiving Service folal Number of Services (Product) Froduct Per Client Receiving Service (Initial Dollar Amount for Service(s) BH Treatment Plan Update HCPC: T1007-US (CSA - not PSR) HCPC: T1007-US (CSA - not PSR) HCPC: T1007-US (CSA - not PSR) HCPC: T1007-US (CSA - not Members Receiving Service Forduct Per Client Receiving Service Total Dollar Amount for Service(s) Berlief Office Visit for Purpose of Monitoring or Changing Drug HCPC: M0064	Under 18 ND Under 18	18-20 ND	Ouarter 2 21-64 ND Ouarter 2 21-64 ND	65+ ND 65+	Total Total Total Total Total Total Total
Total Dollar Amount for Service(s) WH Assessment & Initial Treatment Plan Non Physician HCPC: H0031-UB (CSA - not PSR) Total Number of Unduplicated Members Receiving Service Total Number of Unduplicated Members Receiving Service Total Dollar Amount for Services (Product) Product Per Client Receiving Service Total Dollar Amount for Service(s) BH Treatment Plan Update HCPC: 11007-UB (CSA - not PSR) Total Number of Unduplicated Members Receiving Service Total Number of Unduplicated Members Receiving Service Total Dollar Amount for Services(s) Brief Office Visit for Purpose of Monitoring or Changing Drug HCPC: M0064 Total Number of Unduplicated Members Receiving Service	Under 18 ND Under 18	18-20 ND 18-20	Ouarter 2 21-64 ND Quarter 2 21-64 ND Quarter 2 Quarter 2	65+ ND 65+ ND	Total O ND S Total O ND S Total O ND S Total
Total Dollar Amount for Service(e) MH Assessment & Initial Treatment Plan Non Physician HCPC: 10031-UB (CSA - not PSR) Total Number of Unduplicated Members Receiving Service Total Number of Services (Froduct) Product Per Client Receiving Service Total Dollar Amount for Service(s) BH Treatment Plan Update HCPC: 11007-UB (CSA - not PSR) Total Number of Unduplicated Members Receiving Service Total Dollar Amount for Service(s) BH Treatment Plan Update HCPC: 11007-UB (CSA - not PSR) Total Number of Unduplicated Members Receiving Service Total Dollar Amount for Service(s) Berf Office Visit for Purpose of Monitoring or Changing Drug HCPC: M0064 Total Number of Unduplicated Members Receiving Service Total Number of Unduplicated Members Receiving Service Total Number of Unduplicated Members Receiving Service	Under 18 ND Under 18 Under 18	18-20 ND 18-20 NO	Quarter 2 21-64 ND Quarter 2 21-64 ND Quarter 2 21-64	65+ ND 65+ ND	Total O ND S Total O ND S Total O Total O Total O ND S
Total Dollar Amount for Service(s) MH Assessment & Initial Treatment Plan Non Physician HCPC: H0031-Us (CSA - not PSR) Total Number of Unduplicated Members Receiving Service Total Number of Unduplicated Members Receiving Service Total Dollar Amount for Services (Product) Product Per Citent Receiving Service Total Dollar Amount for Service(s) BH Treatment Plan Update HCPC: 11007-Us (CSA - not PSR) Total Number of Unduplicated Members Receiving Service Total Number of Services (Product) Product Per Citent Receiving Service Total Dollar Amount for Service(s) Brief Office Visit for Purpose of Monitoring or Changing Drug HCPC: M0064 Total Number of Unduplicated Members Receiving Service Total Number of Services (Hour) Hour Per Citent Receiving Service	Under 18 ND Under 18	18-20 ND 18-20	Ouarter 2 21-64 ND Quarter 2 21-64 ND Quarter 2 Quarter 2	65+ ND 65+ ND	Total O ND S Total O ND S Total Total Total Total
Total Dollar Amount for Service(s) WH Assessment & Initial Treatment Plan Non Physician HCPC: H0031-UB (CSA - not PSR) Total Number of Unduplicated Members Receiving Service Total Number of Unduplicated Members Receiving Service Total Dollar Amount for Services (Product) Product Per Client Receiving Service Total Dollar Amount for Service(s) BH Treatment Plan Update HCPC: T1007-UB (CSA - not PSR) Total Number of Unduplicated Members Receiving Service Total Number of Unduplicated Members Receiving Service Total Dollar Amount for Services (Product) Product Per Client Receiving Service Total Dollar Amount for Service(s) Brief Office Visit for Purpose of Monitoring or Changing Drug HCPC: M0064 TOTAL Number of Unduplicated Members Receiving Service Total Number of Unduplicated Members Receiving Service Total Number of Services (Hour) Hour Per Client Receiving Service	Under 18 ND Under 18 Under 18	18-20 ND 18-20 NO	Quarter 2 21-64 ND Quarter 2 21-64 ND Quarter 2 21-64	65+ ND 65+ ND	Total O ND S Total O ND S Total O ND O ND ND ND ND Total
Total Dollar Amount for Service(s) MH Assessment & Initial Treatment Plan Non Physician HCPC: 10031-UB (CSA - not PSR) Total Number of Unduplicated Members Receiving Service Total Number of Unduplicated Members Receiving Service Total Dollar Amount for Service(s) BH Treatment Plan Update HCPC: 11007-UB (CSA - not PSR) Total Dollar Amount for Service(s) BH Treatment Plan Update HCPC: 11007-UB (CSA - not PSR) Total Number of Unduplicated Members Receiving Service Total Number of Unduplicated Members Receiving Service Total Dollar Amount for Service(s) Brief Office Visit for Purpose of Monitoring or Changing Drug HCPC: MODE Total Number of Unduplicated Members Receiving Service Total Dollar Amount for Service(s) Brief Office Visit for Purpose of Monitoring or Changing Drug HCPC: MODE Total Number of Unduplicated Members Receiving Service Total Dollar Amount for Service (Hour) Hour Per Client Receiving Service Total Dollar Amount for Service(s)	Under 18 ND Under 18 Under 18	18-20 ND 18-20 NO	Quarter 2 21-64 ND Quarter 2 21-64 ND Quarter 2 21-64 ND Quarter 2 21-64	65+ ND 65+ ND	Total O ND S Total O ND S Total O ND O ND ND ND ND Total
Intel Dollar Amount for Service(s) WH Assessment & Initial Treatment Plan Non Physician HCPC: H0031-UB (CSA - not PSR) Total Number of Unduplicated Members Receiving Service Total Number of Unduplicated Members Receiving Service Total Dollar Amount for Service(s) BH Treatment Plan Update HCPC: T1007-UB (CSA - not PSR) Total Number of Unduplicated Members Receiving Service Total Number of Unduplicated Members Receiving Service Total Number of Unduplicated Members Receiving Service Total Dollar Amount for Service(s) Brief Office Visit for Purpose of Monitoring or Changing Drug HCPC: M0064 Total Number of Unduplicated Members Receiving Service Total Number of Services (Hour) Hour Per Client Receiving Service Total Dollar Amount for Service(s)	Under 18 ND Under 18 ND Under 18 ND	18-20 ND 18-20 ND	Ouarter 2 21-64 ND Ouarter 2 21-64 ND Ouarter 2 21-64 ND Ouarter 2 21-64 Ouarter 2 Ouarter 2 Ouarter 2	65+ ND 65+ ND 65+	Total O ND S Total O ND S Total O ND S Total O ND S
Total Dollar Amount for Service(s) MH Assessment & Initial Treatment Plan Non Physician HCPC: H0031-UB (CSA - not PSR) Total Number of Unduplicated Members Receiving Service Total Number of Unduplicated Members Receiving Service Total Dollar Amount for Service(s) BH Treatment Plan Update HCPC: 11097-UB (CSA - not PSR) Total Dollar Amount for Service(s) BH Treatment Plan Update HCPC: 11097-UB (CSA - not PSR) Total Number of Unduplicated Members Receiving Service Total Number of Unduplicated Members Receiving Service Total Dollar Amount for Services(s) Brief Office Visit for Purpose of Monitoring or Changing Drug HCPC: MODIA Total Number of Unduplicated Members Receiving Service Total Dollar Amount for Services (Surgia Number of Unduplicated Members Receiving Service Total Dollar Amount for Service (Surgia Number of Services (Hour) Hour Per Client Receiving Service Total Dollar Amount for Service (Surgia Number of Services (Hour) Total Dollar Amount for Service (Surgia Hour) Fortial Dollar Amount for Service (Surgia Hour)	Under 18 ND Under 18 Under 18	18-20 ND 18-20 NO	Quarter 2 21-64 ND Quarter 2 21-64 ND Quarter 2 21-64 ND Quarter 2 21-64	65+ ND 65+ ND	Total O ND S Total O ND S Total O ND O ND ND ND ND Total
Total Dollar Amount for Service(s) MH Assessment & Initial Treatment Plan Non Physician HCPC: 10031-UB (CSA - not PSR) Total Number of Unduplicated Members Receiving Service Total Dollar Amount for Services (Product) Product Per Client Receiving Service Total Dollar Amount for Services(s) BH Treatment Plan Undate HCPC: 11007-UB (CSA - not PSR) Total Number of Unduplicated Members Receiving Service Total Dollar Amount for Services(s) BH Test Receiving Service Total Dollar Amount for Service(s) BH Total Number of Unduplicated Members Receiving Service Total Dollar Amount for Service(s) Brief Office Visit for Purpose of Monitoring or Changing Drug HCPC: M0098 Brief Office Visit for Purpose of Monitoring or Changing Drug HCPC: M0098 Service Total Dollar Amount for Service(s)	Under 18 ND Under 18 ND Under 18 ND	18-20 ND 18-20 ND	Ouarter 2 21-64 ND Ouarter 2 21-64 ND Ouarter 2 21-64 ND Ouarter 2 21-64 Ouarter 2 Ouarter 2 Ouarter 2	65+ ND 65+ ND 65+	Total Total O ND S Total O ND S Total O ND S Total Total Total
Total Dollar Amount for Service(s) MH Assessment & Initial Treatment Plan Non Physician HCPC: H0031-UB (CSA - not PSR) Total Number of Unduplicated Members Receiving Service Total Number of Unduplicated Members Receiving Service Total Dollar Amount for Service(s) BH Treatment Plan Update HCPC: T1007-UB (CSA - not PSR) Total Dollar Amount for Service(s) BH Treatment Plan Update HCPC: T1007-UB (CSA - not PSR) Total Number of Unduplicated Members Receiving Service Total Number of Unduplicated Members Receiving Service Total Dollar Amount for Service(s) Brief Office Visit for Purpose of Monitoring or Changing Drug HCPC: M0046 Total Number of Unduplicated Members Receiving Service Total Dollar Amount for Service(s) Brief Office Visit for Purpose of Monitoring or Changing Drug HCPC: M0046 Total Number of Services (Hour) Hour Per Clerin Receiving Service Total Dollar Amount for Service(s) Crisis Intervent of Services (Hour) Fical Dollar Amount for Service(s) Crisis Intervent of Services (Hour) Total Dollar Amount for Service(s) Total Number of Unduplicated Members Receiving Service Total Dollar Amount for Service(s)	Under 18 ND Under 18 ND Under 18 Under 18	18-20 ND 18-20 ND 18-20	Quarter 2 21-64 ND Quarter 2 21-64 ND Quarter 2 21-64 ND Quarter 2 21-64 Quarter 2 21-64	65+ ND 65+ ND 65+	Total
Total Dollar Amount for Service(s) MH Assessment & Initial Treatment Plan Non Physician HCPC: 10031-UB (CSA - not PSR) Total Number of Unduplicated Members Receiving Service Total Dollar Amount for Services (Product) Product Per Client Receiving Service Total Dollar Amount for Services(s) BH Treatment Plan Undate HCPC: 11007-UB (CSA - not PSR) Total Number of Unduplicated Members Receiving Service Total Dollar Amount for Services(s) BH Test Receiving Service Total Dollar Amount for Service(s) BH Total Number of Unduplicated Members Receiving Service Total Dollar Amount for Service(s) Brief Office Visit for Purpose of Monitoring or Changing Drug HCPC: M0098 Brief Office Visit for Purpose of Monitoring or Changing Drug HCPC: M0098 Service Total Dollar Amount for Service(s)	Under 18 ND Under 18 ND Under 18 ND	18-20 ND 18-20 ND	Ouarter 2 21-64 ND Ouarter 2 21-64 ND Ouarter 2 21-64 ND Ouarter 2 21-64 Ouarter 2 Ouarter 2 Ouarter 2	65+ ND 65+ ND 65+	Total Total O ND S Total O ND S Total O ND S Total Total Total



Reporting Period						
MCO Name						
Report Run Date						
Please note all available CPT, HCPCS, CDT, Revenue and Services Codes are provided in the instructions for this r	rep					
Recovery Services			Quarter 3			
HCPC: H2030	Under 18	18-20	21-64	65+	Total	
Total Number of Unduplicated Members Receiving Service						
Total Number of Services (Hour) Hour Per Client Receiving Service	ND	ND	ND	ND	0 ND	
Total Dollar Amount for Service(s)	ND	IND	NU	IND	\$	0
Total Bolial Milotalit for Got Mocky					•	
BH Respite Care Services			Quarter 3			
HCPC: T1005 Total Number of Unduplicated Members Receiving Service	Under 18	18-20	21-64	65+	Total	_
Total Number of Unduplicated Members Receiving Service Total Number of Services (Hour)					0	
Hour Per Client Receiving Service	ND	ND	ND	ND	ND	
Total Dollar Amount for Service(s)					\$	0
			Quarter 3			
SERVICE CATEGORY LEVEL - TOTAL - RECOVERY SERVICES CATEGORY	Under 18	18-20	21-64	65+	Total	
Total Number of Unduplicated Members Receiving Service						
Total Dollar Amount per Service Category	\$ 0	\$ 0	\$ 0	\$ 0	\$	0
						_
OUTPATIENT SERVICES CATEGORY – Specialized BH Services						
Psychiatric Emergency Services			Quarter 3			
Revenue Code: 0459, 0450	Under 18	18-20	21-64	65+	Total	
Total Number of Unduplicated Members Receiving Service						
Total Number of Services (Visit) Visit Per Client Receiving Service	ND	ND	ND	ND	0 ND	
Total Dollar Amount for Service(s)	ND	IND	ND	ND	S	0
Total Britan Amedia 161 Scrittery						
Assertive Community Treatment			Quarter 3			
HCPC: H0039-U1, H0039-U2, H0039-U3	Under 18	18-20	21-64	65+	Total	
Total Number of Unduplicated Members Receiving Service Total Number of Services (Hour)					0	$\overline{}$
Hour Per Client Receiving Service	ND	ND	ND	ND	ND ND	
Total Dollar Amount for Service(s)					\$	0
BH Day Treatment			Quarter 3			-
HCPC: H2012	Under 18	18-20	21-64	65+	Total	_
Total Number of Unduplicated Members Receiving Service						
Total Number of Services (Per Diem)					0	
Per Diem Per Client Receiving Service	ND	ND	ND	ND	ND S	0
Total Dollar Amount for Service(s)	1				\$	0
MH Assessment & Initial Treatment Plan Non Physician			Quarter 3			
HCPC: H0031-U8 (CSA - not PSR)	Under 18	18-20	21-64	65+	Total	
Total Number of Unduplicated Members Receiving Service						
Total Number of Services (Product) Product Per Client Receiving Service	ND	ND	ND	ND	0 ND	
Total Dollar Amount for Service(s)	ND	ND	ND	IND	S	0
	+					
BH Treatment Plan Update	Her re	40.77	Quarter 3			
HCPC: T1007-U8 (CSA - not PSR) Total Number of Unduplicated Members Receiving Service	Under 18	18-20	21-64	65+	Total	
Total Number of Services (Product)					0	
Product Per Client Receiving Service	ND	ND	ND	ND	ND	
Total Dollar Amount for Service(s)					\$	0
Brief Office Visit for Purpose of Monitoring or Changing Drug			Quarter 3			
HCPC: M0064	Under 18	18-20	21-64	65+	Total	
Total Number of Unduplicated Members Receiving Service						
Total Number of Services (Hour)					0	
Hour Per Client Receiving Service	ND	ND	ND	ND	ND	_
					\$	0
Total Dollar Amount for Service(s)						
Total Dollar Amount for Service(s)						
Total Dollar Amount for Service(s) Crisis Intervention			Quarter 3			
Crisis Intervention HCPC: H2011-U6.RU2011-U6.RU2, H2011-U6.RU3	Under 18	18-20	Quarter 3 21-64	65+	Total	
Crisis Intervention HCPC: H2011-U6.H2011-U6.8U2, H2011-U6.8U3 TGal Number Of Unduplicated Members Receiving Service	Under 18	18-20		65+		
Crisis Intervention HCPC: H2011-U6, H2011-U6, M2011-U6,			21-64		0	
Crisis Intervention HCPC: H2011-U6.R12; H2011-U6.R12; H2011-U6.R13 Total Number of Unduplicated Members Receiving Service Total Number of Services (Hour) Hour Per Client Receiving Service	Under 18	18-20 ND		65+ ND		0
Crisis Intervention HCPC: H2011-U6.RU2, H2011-U6.RU3 Total Number of Unduplicated Members Receiving Service Total Number of Services (Hour)			21-64		0	0



Reporting Period MCO Name					
MCO Name					
Report Run Date					
Please note all available CPT, HCPCS, CDT, Revenue and Services Codes are provided in the instru	ctions for this rep				
Recovery Services			Quarter 4		
HCPC: H2030	Under 18	18-20	21-64	65+	Total
Total Number of Unduplicated Members Receiving Service					
Total Number of Services (Hour) Hour Per Client Receiving Service	ND	ND	ND	ND	0 ND
Total Dollar Amount for Service(s)	ND	ND	IND	IND	S
Total Bolidi Alliodik for Gol 1100(b)					•
BH Respite Care Services			Quarter 4		
HCPC: T1005	Under 18	18-20	21-64	65+	Total
Total Number of Unduplicated Members Receiving Service Total Number of Services (Hour)			+		0
Hour Per Client Receiving Service	ND	ND	ND	ND	ND
Total Dollar Amount for Service(s)					\$
	· · · · · · · · · · · · · · · · · · ·		,		•
			Quarter 4		
SERVICE CATEGORY LEVEL - TOTAL - RECOVERY SERVICES CATEGORY	Under 18	18-20	21-64	65+	Total
Total Number of Unduplicated Members Receiving Service	Olider 10	10-20	21-04	03+	Total
Total Dollar Amount per Service Category	\$ 0	\$ 0	\$ 0	\$ 0	\$
			•		,
OUTPATIENT SERVICES CATEGORY - Specialized BH Services					
Psychiatric Emergency Services			Quarter 4		
Revenue Code: 0459, 0450	Under 18	18-20	21-64	65+	Total
Total Number of Unduplicated Members Receiving Service	Olidor 10	10 20	2107	001	Total
Total Number of Services (Visit)					0
Visit Per Client Receiving Service	ND	ND	ND	ND	ND
Total Dollar Amount for Service(s)			-		\$
Assertive Community Treatment			Quarter 4		
HCPC: H0039-U1, H0039-U2, H0039-U3	Under 18	18-20	21-64	65+	Total
Total Number of Unduplicated Members Receiving Service					
Total Number of Services (Hour)					0
Hour Per Client Receiving Service	ND	ND	ND	ND	ND
Total Dollar Amount for Service(s)					\$
BH Day Treatment			Quarter 4		
HCPC: H2012	Under 18	18-20	21-64	65+	Total
Total Number of Unduplicated Members Receiving Service					
Total Number of Services (Per Diem)	ND			ND	0
Per Diem Per Client Receiving Service Total Dollar Amount for Service(s)	ND	ND	ND		
Total Bollar Allibulit for Service(s)					ND e
					\$
MH Assessment & Initial Treatment Plan Non Physician					\$
HCPC: H0031-U8 (CSA - not PSR)			Quarter 4		\$
	Under 18	18-20	Quarter 4 21-64	65+	\$ Total
Total Number of Unduplicated Members Receiving Service	Under 18	18-20			Total
Total Number of Unduplicated Members Receiving Service Total Number of Services (Product)			21-64	65+	Total 0
Total Number of Unduplicated Members Receiving Service Total Number of Services (Product) Product Per Client Receiving Service	Under 18	18-20 ND			Total
Total Number of Unduplicated Members Receiving Service Total Number of Services (Product)			21-64	65+	Total 0
Total Number of Unduplicated Members Receiving Service Total Number of Services (Product) Product Per Client Receiving Service Total Dollar Amount for Service(s)			21-64 ND	65+	Total 0
Total Number of Unduplicated Members Receiving Service Total Number of Services (Product) Product Per Client Receiving Service Total Dollar Amount for Service(s) BH Treatment Plan Update	ND	ND	ND Quarter 4	65+ ND	Total O ND S
Total Number of Unduplicated Members Receiving Service Total Number of Services (Product) Product Per Client Receiving Service Total Dollar Amount for Service(s) Bit Treatment Plan Update HCPC: T1007-UB (CSA - not PSR)			21-64 ND	65+	Total 0
Total Number of Unduplicated Members Receiving Service Total Number of Services (Product) Product Per Client Receiving Service Total Dollar Amount for Service(s) BH Treatment Plan Update HCPC: 'T007-UB (CSA - not PSR) Total Number of Unduplicated Members Receiving Service	ND	ND	ND Quarter 4	65+ ND	Total O ND S
Total Number of Unduplicated Members Receiving Service Total Number of Services (Product) Product Per Client Receiving Service Total Dollar Amount for Service(s) BH Treatment Plan Update HCPC: T1007-UB (CSA - not PSR) Total Number of Unduplicated Members Receiving Service Total Number of Services (Product)	ND Under 18	ND 18-20	ND Quarter 4	65+ ND 65+	Total O ND S Total O Total
Total Number of Unduplicated Members Receiving Service Total Number of Services (Product) Product Per Client Receiving Service Total Dollar Amount for Service(s) BH Treatment Plan Update HCPC: 'T007-UB (CSA - not PSR) Total Number of Unduplicated Members Receiving Service	ND	ND	21-64 ND Quarter 4 21-64	65+ ND	Total O ND S Total
Total Number of Unduplicated Members Receiving Service Total Number of Services (Product) Product Per Client Receiving Service Total Dollar Amount for Service(s) BH Treatment Plan Update HCPC: T1007-Us (CSA - not PSR) Total Number of Unduplicated Members Receiving Service Total Number of Services (Product) Product Per Client Receiving Service	ND Under 18	ND 18-20	21-64 ND Quarter 4 21-64	65+ ND 65+	Total O ND S Total O ND ND ND Total
Total Number of Unduplicated Members Receiving Service Total Number of Services (Product) Product Per Client Receiving Service Total Dollar Amount for Service(s) BH Treatment Plan Update HCPC: T1007-UB (CSA - not PSR) Total Number of Unduplicated Members Receiving Service Total Number of Services (Product) Product Per Client Receiving Service Total Dollar Amount for Service(s)	ND Under 18	ND 18-20	21-64 ND Quarter 4 21-64 ND	65+ ND 65+	Total O ND S Total O ND ND ND Total
Total Number of Unduplicated Members Receiving Service Total Number of Services (Product) Product Per Client Receiving Service Total Dollar Amount for Service(s) BH Treatment Plan Update HCPC: T1007-UB (CSA - not PSR) Total Number of Unduplicated Members Receiving Service Total Number of Unduplicated Members Receiving Service Total Pollar Receiving Service Total Dollar Amount for Service(s) Brief Office Visit for Purpose of Monitoring or Changing Drug	ND Under 18 ND	ND 18-20 ND	21-64 ND Quarter 4 21-64 ND Quarter 4 Quarter 4	65+ NO 65+ NO	Total O ND S Total O ND S
Total Number of Unduplicated Members Receiving Service Total Number of Services (Product) Product Per Client Receiving Service Total Dollar Amount for Service(s) BH Treatment Plan Update HCPC: T1007-UB (CSA - not PSR) Total Number of Unduplicated Members Receiving Service Total Number of Services (Product) Product Per Client Receiving Service Total Dollar Amount for Service(s) BHE Office Visit for Purpose of Monitoring or Changing Drug HCPC: MODE 4	ND Under 18	ND 18-20	21-64 ND Quarter 4 21-64 ND	65+ ND 65+	Total O ND S Total O ND ND ND Total
Total Number of Unduplicated Members Receiving Service Total Number of Services (Product) Product Per Client Receiving Service Total Dollar Amount for Service(s) Bit Treatment Plan Update HCPC: T1007-UB (CSA - not PSR) Total Number of Unduplicated Members Receiving Service Total Number of Unduplicated Members Receiving Service Total Amount for Service(s) Brief Office Visit for Purpose of Monitoring or Changing Drug HCPC: W0064 Total Number of Unduplicated Members Receiving Service	ND Under 18 ND	ND 18-20 ND	21-64 ND Quarter 4 21-64 ND Quarter 4 Quarter 4	65+ NO 65+ NO	Total O ND S Total O ND S
Total Number of Unduplicated Members Receiving Service Total Number of Services (Product) Product Per Client Receiving Service Total Dollar Amount for Service(s) BH Treatment Plan Update HCPC: T1007-UB (CSA - not PSR) Total Number of Unduplicated Members Receiving Service Total Number of Services (Product) Product Per Client Receiving Service Total Dollar Amount for Service(s) BHE Office Visit for Purpose of Monitoring or Changing Drug HCPC: MODE 4	ND Under 18 ND	ND 18-20 ND	21-64 ND Quarter 4 21-64 ND Quarter 4 Quarter 4	65+ NO 65+ NO	Total O ND S Total O ND S Total
Total Number of Unduplicated Members Receiving Service Total Number of Services (Product) Product Per Client Receiving Service Total Dollar Amount for Service(s) BH Treatment Plan Update HCPC: T1007-UB (CSA - not PSR) Total Number of Unduplicated Members Receiving Service Total Number of Services (Product) Product Per Client Receiving Service Total Dollar Amount for Service(s) Total Dollar Amount for Service(s) BHG Office Visit for Purpose of Monitoring or Changing Drug HCPC: M0064 Total Number of Services (Product) Total Mumber of Services (Product) Total Dollar Service (Total Dollar Service) Total Dollar Service (Total Service) Total Dollar Service (Total Service) Total Number of Services (Hour) Total Number of Services (Hour)	ND Under 18 ND Under 18	ND 18-20 ND 18-20	21-64 ND Quarter 4 21-64 ND Quarter 4 21-64	65+ ND 65+ ND	Total O ND S Total O ND S Total O ND S
Total Number of Unduplicated Members Receiving Service Total Number of Services (Product) Product Per Client Receiving Service Total Dollar Amount for Service(s) BH Treatment Plan Update HCPC: T1007-UB (CSA - not PSR) Total Number of Unduplicated Members Receiving Service Total Number of Services (Product) Product Per Client Receiving Service Total Onlar Amount for Service(s) Brief Office Visit for Purpose of Monitoring or Changing Drug HCPC: M0064 Total Number of Unduplicated Members Receiving Service Total Number of Services (Product)	ND Under 18 ND Under 18	ND 18-20 ND 18-20	21-64 ND Quarter 4 21-64 ND Quarter 4 21-64	65+ ND 65+ ND	Total O ND S Total O ND Total O ND ND ND Total
Total Number of Unduplicated Members Receiving Service Total Number of Services (Product) Product Per Client Receiving Service Total Dollar Amount for Service(s) BH Treatment Plan Update HCPC: T1007-UB (CSA - not PSR) Total Number of Unduplicated Members Receiving Service Total Number of Services (Product) Product Per Client Receiving Service Total Dollar Amount for Service(s) Btief Office Visit for Purpose of Monitoring or Changing Drug HCPC: M0064 Total Number of Services (Product) Total Number of Services (Product) Total Dollar Amount for Service Total Number of Services (Total Number of Services (Product) Total Number of Services (Product) Hour Per Client Receiving Service Total Dollar Amount for Service(s)	ND Under 18 ND Under 18	ND 18-20 ND 18-20	21-64 ND Quarter 4 21-64 ND Quarter 4 21-64	65+ ND 65+ ND	Total O ND S Total O ND Total O ND ND ND Total
Total Number of Unduplicated Members Receiving Service Total Number of Services (Product) Product Per Client Receiving Service Total Dollar Amount for Service(s) BH Treatment Plan Update HCPC: T1007-U8 (CSA - not PSR) Total Number of Unduplicated Members Receiving Service Total Number of Services (Product) Product Per Client Receiving Service Total Dollar Amount for Service(s) Brief Office Visit for Purpose of Monitoring or Changing Drug HCPC: 40064 Total Number of Services (Product) Total Number of Services (Product) Total Dollar Amount for Service(s) Brief Office Visit for Purpose of Monitoring or Changing Drug HCPC: 40064 Total Number of Unduplicated Members Receiving Service Total Number of Services (Hour) Hour Per Client Receiving Service Total Dollar Amount for Service(s)	ND Under 18 ND Under 18 ND ND	ND 18-20 ND 18-20 ND	21-64 ND Quarter 4 21-64 ND Quarter 4 21-64 ND Quarter 4 21-64 ND	65+ NO 65+ NO 65+	Total O ND S Total O ND S Total O ND S Total
Total Number of Unduplicated Members Receiving Service Total Number of Services (Product) Product Per Client Receiving Service Total Dollar Amount for Service(s) BH Treatment Plan Update HCPC: T1907-UB (CSA - not PSR) Total Number of Unduplicated Members Receiving Service Total Number of Services (Product) Product Per Client Receiving Service Total Onlar Amount for Service(s) Brief Office Visit for Purpose of Monitoring or Changing Drug HCPC: M0064 Total Number of Services (Product) Total Dollar Amount for Service Total Number of Services (Total Onlar Service) Total Dollar Service (Horrica) Total Onlar Service (Total Number of Services (Total Number of Services (Horrica) Total Number of Services (Horrica) Hour Per Client Receiving Service Total Dollar Amount for Service(s) Total Dollar Amount for Service(s)	ND Under 18 ND Under 18	ND 18-20 ND 18-20	21-64 ND Quarter 4 21-64 ND Quarter 4 21-64	65+ ND 65+ ND	Total O ND S Total O ND Total O ND ND ND Total
Total Number of Unduplicated Members Receiving Service Total Number of Services (Product) Product Per Client Receiving Service Total Dollar Amount for Service(s) BH Treatment Plan Update HCPC: T1007-UB (CSA - not PSR) Total Number of Unduplicated Members Receiving Service Total Number of Services (Product) Product Per Client Receiving Service Total Onlar Amount for Service(s) Brief Office Visit for Purpose of Monitoring or Changing Drug HCPC: M0064 Total Number of Services (Product) Total Dollar Amount for Service Total Dollar Service Total Dollar Service Total Onlar Service Total Onlar Amount for Service(s) Brief Office Visit for Purpose of Monitoring or Changing Drug HCPC: M0064 Total Number of Services (Hour) Hour Per Client Receiving Service Total Dollar Amount for Service(s) Crisis Intervention Crisis Intervention Total Number of Unduplicated Members Receiving Service Total Dullar of Services (Hour) Total Sumber of Unduplicated Members Receiving Service Total Dullar Service Service Total Dullar Service Total Dullar Service Service Total Dullar Service Service Total Dullar Service Service Total Dullar Service Servi	ND Under 18 ND Under 18 Under 18	ND 18-20 ND 18-20 ND 18-20	21-64 ND Ouarter 4 21-64 ND Quarter 4 21-64 ND Ouarter 4 21-64	65+ ND 65+ ND ND 65+ ND 65+	Total O ND S Total O ND S Total O ND S Total O ND S Total
Total Number of Unduplicated Members Receiving Service Total Number of Services (Product) Product Per Client Receiving Service Total Dollar Amount for Service(s) BH Treatment Plan Update HCPC: T1007-U8 (CSA - not PSR) Total Number of Unduplicated Members Receiving Service Total Number of Services (Product) Product Per Client Receiving Service Total Number of Services (Product) Product Per Client Receiving Service Total Dollar Amount for Service(s) Brief Office Visit for Purpose of Monitoring or Changing Drug HCPC: 10064 Total Number of Unduplicated Members Receiving Service Total Number of Unduplicated Members Receiving Service Total Number of Services (Houri Hour Per Client Receiving Service Total Dollar Amount for Service(s) Crisis Intervention HCPC: 14011-U8,H2011-U84U3, 142011-U84U3 Total Number of Unduplicated Members Receiving Service	ND Under 18 ND Under 18 ND ND	ND 18-20 ND 18-20 ND	21-64 ND Quarter 4 21-64 ND Quarter 4 21-64 ND Quarter 4 21-64 ND	65+ NO 65+ NO 65+	Total O ND S Total O ND S Total O ND S Total



Reporting Period					
MCO Name					
Report Run Date					
Please note all available CPT, HCPCS, CDT, Revenue and Services Codes are provided in the instructions for the	iis rep				
Recovery Services			YTD		
HCPC: H2030	Under 18	18-20	21-64	65+	Total
Total Number of Unduplicated Members Receiving Service					
Total Number of Services (Hour)	0	0	0	0	0
Hour Per Client Receiving Service	ND	ND	ND	ND	ND
Total Dollar Amount for Service(s)	\$ 0	\$ 0	\$ 0	\$ 0	\$ 0
			\ me		
BH Respite Care Services		4	YTD		
HCPC: T1005	Under 18	18-20	21-64	65+	Total
Total Number of Unduplicated Members Receiving Service					
Total Number of Services (Hour)	0	0	0	0	0
Hour Per Client Receiving Service	ND	ND	ND	ND	ND
Total Dollar Amount for Service(s)	\$ 0	\$ 0	\$ 0	\$ 0	\$ 0
			YTD		
SERVICE CATEGORY LEVEL - TOTAL - RECOVERY SERVICES CATEGORY	Under 18	18-20	21-64	65+	Total
Total Number of Unduplicated Members Receiving Service	Officer 16	16-20	21-04	65+	Total
Total Dollar Amount per Service Category	\$ 0	\$ 0	\$ 0	\$ 0	\$ 0
Total Donar Amount per Service Category] \$ 0	\$ 0	2 0	13 0
OUTPATIENT SERVICES CATEGORY – Specialized BH Services					
Psychiatric Emergency Services			YTD		
Revenue Code: 0459, 0450	Under 18	18-20	21-64	65+	Total
	Under 18	18-20	21-64	65+	Total
Total Number of Unduplicated Members Receiving Service					
Total Number of Services (Visit) Visit Per Client Receiving Service	0 ND	0 ND	0 ND	0 ND	0 ND
	\$ 0	\$ 0	\$ 0	\$ 0	\$ 0
Total Dollar Amount for Service(s)	3 0	3 0	\$ 0	2 0	13 0
Assertive Community Treatment			YTD		
HCPC: H0039-U1, H0039-U2, H0039-U3	Under 18	18-20	21-64	65+	Total
Total Number of Unduplicated Members Receiving Service	Officer 16	16-20	21-04	65+	Total
Total Number of Services (Hour)	0	0	0	0	0
Hour Per Client Receiving Service	ND	ND	ND	ND ND	ND ND
Total Dollar Amount for Service(s)	\$ 0	\$ 0	\$ 0	\$ 0	\$ 0
Total Boliai Allioulit for Service(3)	•		9	9	9
BH Day Treatment			YTD		
HCPC: H2012	Under 18	18-20	21-64	65+	Total
Total Number of Unduplicated Members Receiving Service	Onder 10	10 20	2104	001	TOWN
Total Number of Services (Per Diem)	0	0	0	0	0
Per Diem Per Client Receiving Service	ND	ND	ND	ND	ND
Total Dollar Amount for Service(s)	\$ 0	\$ 0	\$ 0	\$ 0	S 0
MH Assessment & Initial Treatment Plan Non Physician			YTD		
HCPC: H0031-U8 (CSA - not PSR)	Under 18	18-20			
Total Number of Unduplicated Members Receiving Service		18-20	21-64	65+	Total
		18-20	21-64	65+	Total
	0	18-20	21-64	65+	Total 0
Total Number of Services (Product) Product Per Client Receiving Service	0 ND		0 ND	0 ND	0 ND
Total Number of Services (Product) Product Per Client Receiving Service		0	0	0	0
Total Number of Services (Product) Product Per Client Receiving Service	ND	0 ND	0 ND	0 ND	0 ND
Total Number of Services (Product)	ND	0 ND	0 ND \$ 0	0 ND	0 ND
Total Number of Services (Product) Product Per Client Receiving Service Total Dollar Amount for Service(s) BH Treatment Plan Update	ND	0 ND \$ 0	0 ND \$ 0	0 ND \$ 0	0 ND \$ 0
Total Number of Services (Product) Product Per Client Receiving Service Total Dollar Amount for Service(s) BH Treatment Plan Update	ND \$ 0	0 ND \$ 0	0 ND \$ 0	0 ND	0 ND
Total Number of Services (Product) Product Per Climit Receiving Service Total Dollar Amount for Service(s) BH Treatment Plan Update HCPC: T1007-U8 (CSA - not PSR)	ND	0 ND	0 ND \$ 0	0 ND \$ 0	0 ND \$ 0
Total Number of Services (Product) Product Per Client Receiving Service Total Dollar Amount for Service(s) BH Treatment Plan Update HCPC: T1007-UB (CSA - not PSR) Total Number of Unduplicated Members Receiving Service	ND \$ 0	0 ND \$ 0	0 ND \$ 0	0 ND \$ 0	0 ND \$ 0
Total Number of Services (Product) Forduct Per Client Receiving Service Total Dollar Amount for Service(s) BH Treatment Plan Update HCPC: T1007-U9 (CSA - not PSR) Total Number of Unduplicated Members Receiving Service Total Number of Services (Product)	ND \$ 0	0 ND \$ 0	0 ND \$ 0	0 ND \$ 0	0 ND \$ 0
Total Number of Services (Product) Product Per Client Receiving Service Total Dollar Amount for Service(s) BH Treatment Plan Update HCPC: 1007-U8 (CSA) - not PSR) Total Number of Services (Product)	ND \$ 0	0 ND \$ 0	0 ND \$ 0 YTD 21-64	0 ND \$ 0	ND S 0
Total Number of Services (Product) Product Per Client Receiving Service Total Dollar Amount for Service(s) BH Treatment Plan Update HCPC: T1007-U8 (CSA - not PSR) Total Number of Unduplicated Members Receiving Service Total Number of Services (Product)	ND S 0 Under 18 0 ND	0 ND \$ 0	0 ND S 0 VTD 21-64 ND ND	0 ND \$ 0	O ND S O O
Total Number of Services (Product) Product Per Client Receiving Service Total Dollar Amount for Service(s) BH Treatment Plan Update HCPC: 11007-U8 (CSA - not PSR) Total Number of Unduplicated Members Receiving Service Total Number of Services (Product) Product Per Client Receiving Service Total Dollar Amount for Service(s)	ND S 0 Under 18 0 ND	0 ND \$ 0	0 ND \$ 0 YTD 21-64 0 ND \$ 0	0 ND \$ 0	O ND S O O
Total Number of Services (Product) Product Per Client Receiving Service Total Dollar Amount for Service(s) BH Treatment Plan Update HCPC: T1007-UB (CSA - not PSR) Total Number of Unduplicated Members Receiving Service Total Number of Services (Product) Total Number of Services (Product) Total Number of Services (Product) Total Dollar Amount for Service(s) Brief Office Visit for Purpose of Monitoring or Changing Drug	Under 18 0 0 0 0 0 0 0 0 0 0 0 0 0 0 0 0 0 0 0	0 ND \$ 0	0 ND S 0 VTD 21-64 ND ND	0 ND S 0	0 ND S 0
Total Number of Services (Product) Product Per Client Receiving Service Total Dollar Amount for Service(s) BH Treatment Plan Update HCPC: T1007-UB (CSA - not PSR) Total Number of Unduplicated Members Receiving Service Total Number of Services (Product) Total Number of Services (Product) Total Number of Services (Product) Total Dollar Amount for Service(s) Brief Office Visit for Purpose of Monitoring or Changing Drug	Under 18 0 0 0 0 0 0 0 0 0 0 0 0 0 0 0 0 0 0 0	0 ND \$ 0	0 ND \$ 0 YTD 21-64 0 ND \$ 0	0 ND S 0	O ND S O O
Total Number of Services (Product) Product Per Client Receiving Service Total Dollar Amount for Service(s) BH Treatment Plan Update HCPC: T1007-U9 (CSA - not PSR) Total Number of Unduplicated Members Receiving Service Total Number of Services (Product) Product Per Client Receiving Service Total Dollar Amount for Service(s)	ND S 0 Under 18 0 ND	0 ND \$ 0	0 ND S O O O O O O O O O O O O O O O O O O	0 ND \$ 0	0 ND S 0
Total Number of Services (Product) BH Treatment Plan Update HCPC: 1007-UB (CSA - not PSR) Total Number of Housington Service Total Number of Housington Service Total Number of Services (Product) Total Services (Product) Total Dollar Amount for Service(S) Brief Office Visit for Purpose of Monitoring or Changing Drug HCPC: MOG64	Under 18 0 0 0 0 0 0 0 0 0 0 0 0 0 0 0 0 0 0 0	0 ND \$ 0	0 ND S O O O O O O O O O O O O O O O O O O	0 ND S 0	0 ND S 0 Total 0 ND S 0 Total 0 ND S 0
Total Number of Services (Product) Product Per Client Receiving Service Total Dollar Amount for Service(s) BH Treatment Plan Update HCPC: T1007-UB (CSA - not PSR) Total Number of Unduplicated Members Receiving Service Total Number of Services (Product) Total Number of Services (Product) Total Number of Services (Product) Total Onlar Amount for Service(s) Brief Office Visit for Purpose of Monitoring or Changing Drug HCPC: M0064 Total Number of Unduplicated Members Receiving Service	ND	0 ND \$ 0	0 ND YTD 21-64	0 ND S 0	0 ND S 0 Total
Total Number of Services (Product) Product Per Client Receiving Service Total Dollar Amount for Service(s) BH Treatment Plan Update HCPC: 11007-UB (CSA - not PSR) Total Number of Unduplicated Members Receiving Service Total Number of Services (Product) Product Per Client Receiving Service Total Number of Services (Product) Product Per Client Receiving Service Total Dollar Amount for Service(s) Brief Office Visit for Purpose of Monitoring or Changing Drug HCPC: MOG64 Total Number of Unduplicated Members Receiving Service Total Double Services (Hour) Total Number of Services (Hour)	Under 18 Under 18 Under 18 Under 18	0 ND S 0	0 ND S 0 VTD 21-64 O ND S 0	0 ND S 0	0 ND S 0 Total 0 ND S 0 Total 0 ND S 0
Total Number of Services (Product) Product Per Client Receiving Service Total Dollar Amount for Service(s) BH Treatment Plan Update HCPC: T1007-UB (CSA - not PSR) Total Number of Unduplicated Members Receiving Service Total Number of Services (Product) Total Dollar Amount for Services Total Dollar Amount for Service(s) Brief Office Visit for Purpose of Monitoring or Changing Drug HCPC: M0664 Total Number of Unduplicated Members Receiving Service Total Number of Services (Hour) Hour Per Client Receiving Service	ND S 0 Under 18 0 ND S 0 Under 18 0 ND N	0 ND S 0 18-20 0 18-20 0 ND ND ND ND	0 ND YTD 21-64 O ND ND ND ND	0 ND S 0	0 ND S 0 Total Total Total Total ND ND ND ND ND
Total Number of Services (Product) BH Treatment Plan Update HCPC: 11007-U8 (CSA - not PSR) Total Number of Unduciaceted Members Receiving Service Total Number of Unduciaceted Members Receiving Service Total Number of Services (Product) Total Number of Services (Product) Product Per Clear Receiving Service Total Dollar Amount for Service(s) Brief Office Visit for Purpose of Monitoring or Changing Drug HCPC: MODIS Total Number of Lindurgicated Members Receiving Service Total Dollar Amount for Service(s) Total Number of Services (Hour) Hour Per Client Receiving Service Total Dollar Amount for Service(s)	ND S 0 Under 18 0 ND S 0 Under 18 0 ND N	0 ND S 0 18-20 0 18-20 0 ND ND ND ND	0 ND S O ND ND S O ND	0 ND S 0	0 ND S 0 Total Total Total Total ND ND ND ND ND
Total Number of Services (Product) BH Treatment Plan Update HCPC: T1007-UB (CSA - not PSR) Total Number of Unduplicated Members Receiving Service Total Number of Unduplicated Members Receiving Service Total Number of Services (Product) Product Per Client Receiving Service Total Dollar Amount for Services (Product) Brief Office Visit for Purpose of Monitoring or Changing Drug HCPC: M0064 Total Number of Unduplicated Members Receiving Service Total Number of Services (Houri) Hurper Client Receiving Service Total Number of Services (Houri) Hour Per Client Receiving Service Total Dollar Amount for Services(S) Crisis Intervention	ND S O	0 ND S 0 18-20 0 S 0 ND S ND S	0 ND S O O O O O O O O O O O O O O O O O O	0 ND S 0 0 S 0	0 ND S 0 Total 0 ND S 0 ND ND S 0 ND ND S 0 ND ND S 0 ND ND ND S 0 ND
Total Number of Services (Product) BH Treatment Plan Update HCPC: 11007-U9 (CSA - not PSR) Total Number of Unduciaceted Members Receiving Service Total Number of Unduciaceted Members Receiving Service Total Number of Services (Product) Brief Office Visit for Purpose of Monitoring or Changing Drug HCPC: MODIS Total Number of Lindurgicated Members Receiving Service Total Deliar Amount for Services (Services (Serv	ND S 0 Under 18 0 ND S 0 Under 18 0 ND N	0 ND S 0 18-20 0 18-20 0 ND ND ND ND	0 ND S O ND ND S O ND	0 ND S 0	0 ND S 0 Total Total Total O ND ND ND ND ND
Total Number of Services (Product) BH Treatment Plan Update HCPC: 11007-U9 (CSA - not PSR) Total Number of Unduplicated Members Receiving Service Total Number of Unduplicated Members Receiving Service Total Number of Services (Product) Product Per Client Receiving Service Total Dollar Amount for Services (Product) Brief Office Visit for Purpose of Monitoring or Changing Drug HCPC: M0064 Total Number of Unduplicated Members Receiving Service Total Number of Services (Houri) Hour Per Client Receiving Service Total Dollar Amount for Services (Houri) Hour Per Client Receiving Service Total Dollar Amount for Services (Service) Total Dollar Amount for Services (Service) Total Dollar Amount for Services (Service) Total Number of Unduplicated Members Receiving Service	ND S O	0 ND S 0 18-20 0 18-20 18-20 18-20 18-20	0 ND S O O O O O O O O O O O O O O O O O O	0 ND S 0 0 S 0 0 S 0 0 S 0 0 S 0 0 S 0 0 S 0 0 S 0 0 S 0 0 S 0 S 0 0 S 0 0 S 0 0 S 0 0 S 0 0 S 0 0 S 0 0 S 0 0 S 0 0 S 0 0 S 0	O ND S O
Total Number of Services (Product) BH Treatment Plan Update HCPC: 11007-U9 (CSA - not PSR) Total Number of Unduplicated Members Receiving Service Total Number of Unduplicated Members Receiving Service Total Number of Services (Product) Total Number of Services (Product) Total Number of Services (Product) Froduct Per Client Receiving Service Total Dollar Amount for Services(S) Brief Office Visit for Purpose of Monitoring or Changing Drug HCPC: M0064 Total Number of Unduplicated Members Receiving Service Total Number of Unduplicated Members Receiving Service Total Number of Unduplicated Members Receiving Service Total Services (Nouri Horp: Receiving Receiving Service) Total Dollar Amount for Services(S) Crisis Intervention HCPC: H2011-L812011-L68U2, H2011-U68U3 Total Number of Unduplicated Members Receiving Service Total Number of Services (Services H2011-U68U3) Total Number of Services (Services H2011-U68U3) Total Number of Services (Services H2011-U68U3) Total Number of Services (H2011-U68U2)	Under 18 Under 18 Under 18 Under 18 Under 18 Under 18	0 ND S 0 18-20 0 ND S 0 18-20 0 ND S 0	0 ND S O O O O O O O O O O O O O O O O O O	0 ND S 0 O S O O O O O O O O O O O O O O O O	O ND S O
Total Number of Services (Product) Profuct Per Clief Receiving Service Total Dollar Amount for Service(s) BH Treatment Plan Update HCPC: T1007-UB (CSA - not PSR) Total Number of Unduplicated Members Receiving Service Total Number of Unduplicated Members Receiving Service Total Number of Unduplicated Members Receiving Service Total Number of Services (Product) Product Per Clief Receiving Service Total Dollar Amount for Service(s) Brief Office Visit for Purpose of Monitoring or Changing Drug HCPC: M0064 Total Number of Unduplicated Members Receiving Service Total Number of Services (Hour) Hour Per Client Receiving Service Total Dollar Amount for Service(s) Crisis Intervention HCPC: +12011-UB.R2011-UB.R2011-UB.R303 Total Number of Unduplicated Members Receiving Service Total Number of Exervices (Hour)	ND S O	0 ND S 0 18-20 0 ND S 0 ND ND ND ND ND ND ND ND	0 ND S O O O O O O O O O O O O O O O O O O	0 ND S 0 0 S 0 O S 0 O O O O O O O O O O O O	O ND S O
Total Number of Services (Product) BH Treatment Plan Update HCPC: 11007-U9 (CSA - not PSR) Total Number of Unduplicated Members Receiving Service Total Number of Unduplicated Members Receiving Service Total Number of Services (Product) Total Number of Services (Product) Total Number of Services (Product) Froduct Per Client Receiving Service Total Dollar Amount for Services(S) Brief Office Visit for Purpose of Monitoring or Changing Drug HCPC: M0064 Total Number of Unduplicated Members Receiving Service Total Number of Unduplicated Members Receiving Service Total Number of Unduplicated Members Receiving Service Total Services (Nouri Horp: Receiving Receiving Service) Total Dollar Amount for Services(S) Crisis Intervention HCPC: H2011-L812011-L68U2, H2011-U68U3 Total Number of Unduplicated Members Receiving Service Total Number of Services (Services H2011-U68U3) Total Number of Services (Services H2011-U68U3) Total Number of Services (Services H2011-U68U3) Total Number of Services (H2011-U68U2)	Under 18 Under 18 Under 18 Under 18 Under 18 Under 18	0 ND S 0 18-20 0 ND S 0 18-20 0 ND S 0	0 ND S O O O O O O O O O O O O O O O O O O	0 ND S 0 O S O O O O O O O O O O O O O O O O	Total



Reporting Period		through				
MCO Name						
Report Run Date	4					
Please note all available CPT, HCPCS, CDT, Revenue and Services Codes are provided in the instructions for this re	eport.					
Suboxone Induction			Quarter 1			
HCPC: H0033	Under 18	18-20	21-64	65+		Total
Total Number of Unduplicated Members Receiving Service Total Number of Services (Product)						0
Product Per Client Receiving Service	ND	ND	ND	ND		ND ND
Total Dollar Amount for Service(s)	1,0	110	110	110	\$	0
					•	
			Quarter 1			
Other Behavioral Health Treatment/Services- Indian Health Service (IHS) & Tribal Facility Revenue Code: 0919	Under 18	18-20	21-64	65+		Total
Total Number of Unduplicated Members Receiving Service	Officer 16	10-20	21-04	65+		TOTAL
Total Number of Services (Per Diem)						0
Per Diem Per Client Receiving Service	ND	ND	ND	ND		ND
Total Dollar Amount for Service(s)					\$	0
			Quarter 1			
Other Behavioral Health Treatment/Service – Federally Qualified Health Centers (FQHC) or Rural Health Clinics	Al .		Quarter 1			
Revenue Code: 0919	Under 18	18-20	21-64	65+		Total
Total Number of Unduplicated Members Receiving Service	1					•
Total Number of Services (Per Diem) Per Diem Per Client Receiving Service	ND	ND	ND	ND		0 ND
Total Dollar Amount for Service(s)	NU	IND	NU	שאו	\$	ND 0
					-	
			Overter 4			
Crisis Intervention - PSR HCPC: H2011-U1, H2011-U2, H2011-U3 (with U8 or otherwise known PSR)	Under 18	18-20	Quarter 1 21-64	65+		Total
Total Number of Unduplicated Members Receiving Service	Under 18	18-20	21-04	65+		Total
Total Number of Services (Hour)						0
Hour Per Client Receiving Service	ND	ND	ND	ND		ND
Total Dollar Amount for Service(s)					\$	0
Group Psychotherapy - PSR			Quarter 1			
CPT: 90853-U8, 90785-U8	Under 18	18-20	21-64	65+		Total
Total Number of Unduplicated Members Receiving Service						
Total Number of Services (Hour) Hour Per Client Receiving Service	ND	ND	ND	ND		0 ND
Total Dollar Amount for Service(s)	ND	NU	ND	ND	s	ND 0
Total Solia Amount is our rough					•	0
Individual Psychotherapy - PSR			Quarter 1			
CPT: 90832, 90833, 90836, 90836, 90837, 90838 (all with U8) Total Number of Unduplicated Members Receiving Service	Under 18	18-20	21-64	65+		Total
Total Number of Services (Hour)						0
Hour Per Client Receiving Service	ND	ND	ND	ND		ND
Total Dollar Amount for Service(s)					\$	0
MH Assessment & Initial Treatment Plan Non Physician - PSR			Quarter 1			
HCPC: H0031-U8	Under 18	18-20	21-64	65+		Total
Total Number of Unduplicated Members Receiving Service						
Total Number of Services (Product)	ND	ND	ND	ND		0
Product Per Client Receiving Service Total Dollar Amount for Service(s)	ND	NU	ND	NU	e	ND 0
Total Bottal Attiount for Gervice(a)					¥	0
Specialized Consultation – PSR	Under 40	40.00	Quarter 1	05.		Total
CPT: 90791-U8, 90792-U8 Total Number of Unduplicated Members Receiving Service	Under 18	18-20	21-64	65+		Total
Total Number of Services (Product)	1					0
Product Per Client Receiving Service	ND	ND	ND	ND		ND
Total Dollar Amount for Service(s)					\$	0
Specialized Consultation – PSR			Quarter 1			
CPT: 90899-U8	Under 18	18-20	21-64	65+		Total
Total Number of Unduplicated Members Receiving Service						
Total Number of Services (Hour) Hour Per Client Receiving Service	ND	ND	ND	ND		0 ND
Total Dollar Amount for Service(s)	UND	NU	ND	ND	s	ND 0
Total Dollar Alliquit for Gervice(5)	+		+		¥	0
BH Treatment Plan Update - PSR			Quarter 1			
Code: T1007-U8 Total Number of Unduplicated Members Receiving Service	Under 18	18-20	21-64	65+		Total
Total Number of Orgupiicated Members Receiving Service						
Total Number of Services (Product)	+					0
Total Number of Services (Product) Product Per Client Receiving Service	ND	ND	ND	ND		0 ND
Total Number of Services (Product)	ND ND	ND	ND	ND	\$	



Reporting Period MCO Name							
MCO Name							
Report Run Date							
Please note all available CPT, HCPCS, CDT, Revenue and Services Codes are provided in the instructions for this re	np						
Suboxone Induction			Quarter 2				
HCPC: H0033	Under 18	18-20	21-64	65+		Total	
Total Number of Unduplicated Members Receiving Service						0	_
Total Number of Services (Product) Product Per Client Receiving Service	ND	ND	ND	ND		0 ND	_
Total Dollar Amount for Service(s)	ND	IND	IND	ND	s		0
Total Politic Parison (1) Controlly					•		
Other Behavioral Health Treatment/Services- Indian Health Service (IHS) & Tribal Facility			Quarter 2				_
Revenue Code: 0919 Total Number of Unduplicated Members Receiving Service	Under 18	18-20	21-64	65+		Total	_
Total Number of Services (Per Diem)						0	_
Per Diem Per Client Receiving Service	ND	ND	ND	ND		ND	
Total Dollar Amount for Service(s)					\$		0
							_
Other Behavioral Health Treatment/Service - Federally Qualified Health Centers (FQHC) or Rural Health Clinics			Quarter 2				
Revenue Code: 0919	Under 18	18-20	21-64	65+		Total	
Total Number of Unduplicated Members Receiving Service				•			_
Total Number of Services (Per Diem)						0	
Per Diem Per Client Receiving Service	ND	ND	ND	ND	S	ND	0
Total Dollar Amount for Service(s)			1		\$		U
Crisis Intervention - PSR			Quarter 2				
HCPC: H2011-U1, H2011-U2, H2011-U3 (with U8 or otherwise known PSR)	Under 18	18-20	21-64	65+		Total	
Total Number of Unduplicated Members Receiving Service							
Total Number of Services (Hour) Hour Per Client Receiving Service	ND	ND	ND	ND		0 ND	_
Total Dollar Amount for Service(s)	IND	IND	ND	ND	s		0
	1						
Group Psychotherapy - PSR			Quarter 2				_
CPT: 90853-U8, 90785-U8 Total Number of Unduplicated Members Receiving Service	Under 18	18-20	21-64	65+		Total	
Total Number of Services (Hour)	+					0	
Hour Per Client Receiving Service	ND	ND	ND	ND		ND	
Total Dollar Amount for Service(s)					\$		0
Individual Psychotherapy - PSR			Quarter 2				_
CPT: 90832, 90833, 90834, 90836, 90837, 90838 (all with U8)	Under 18	18-20	21-64	65+		Total	_
Total Number of Unduplicated Members Receiving Service				•••			
Total Number of Services (Hour)						0	
Hour Per Client Receiving Service	ND	ND	ND	ND	s	ND	0
Total Dollar Amount for Service(s)					\$		U
MH Assessment & Initial Treatment Plan Non Physician - PSR			Quarter 2				
HCPC: H0031-U8	Under 18	18-20	21-64	65+		Total	
Total Number of Unduplicated Members Receiving Service Total Number of Services (Product)						0	
Product Per Client Receiving Service	ND	ND	ND	ND		ND	_
Total Dollar Amount for Service(s)	IND	IND	ND	ND	s	ND	0
Specialized Consultation – PSR CPT: 90791-U8, 90792-U8	Under 18	18-20	Quarter 2 21-64	65+		Total	_
Total Number of Unduplicated Members Receiving Service	Under 18	18-20	21-04	65+		rotai	-
Total Number of Services (Product)						0	
Product Per Client Receiving Service	ND	ND	ND	ND		ND	
Total Dollar Amount for Service(s)					\$		0
Specialized Consultation – PSR			Quarter 2				-
CPT: 90899-U8	Under 18	18-20	21-64	65+		Total	
Total Number of Unduplicated Members Receiving Service							_
Total Number of Services (Hour)						0	
Hour Per Client Receiving Service	ND	ND	ND	ND	\$	ND	0
Total Dollar Amount for Service(s)	+		+		3		U
BH Treatment Plan Update - PSR			Quarter 2				
Code: T1007-U8	Under 18	18-20	21-64	65+		Total	
Total Number of Unduplicated Members Receiving Service	+		-			0	_
Total Number of Services (Product) Product Per Client Receiving Service	ND	ND	ND	ND		ND ND	
			1				0
Total Dollar Amount for Service(s)					\$		0



Reporting Period					
MCO Name					
Report Run Date					
Please note all available CPT, HCPCS, CDT, Revenue and Services Codes are provided in the instructions for this re	nn .				
Suboxone Induction	*		Quarter 3		
HCPC: H0033	Under 18	18-20	21-64	65+	Total
Total Number of Unduplicated Members Receiving Service					
Total Number of Services (Product)					0
Product Per Client Receiving Service	ND	ND	ND	ND	ND 0
Total Dollar Amount for Service(s)					\$ 0
Other Behavioral Health Treatment/Services- Indian Health Service (IHS) & Tribal Facility			Quarter 3		
Revenue Code: 0919	Under 18	18-20	21-64	65+	Total
Total Number of Unduplicated Members Receiving Service					
Total Number of Services (Per Diem) Per Diem Per Client Receiving Service	ND	ND	ND	ND	0 ND
Total Dollar Amount for Service(s)	ND	IND	ND	IND	\$ 0
Total Dollar Alliquit for Service(s)			·		•
Other Behavioral Health Treatment/Service – Federally Qualified Health Centers (FQHC) or Rural Health Clinics			Quarter 3		
		I			
Revenue Code: 0919 Total Number of Unduplicated Members Receiving Service	Under 18	18-20	21-64	65+	Total
Total Number of Unduplicated Members Receiving Service Total Number of Services (Per Diem)					0
Per Diem Per Client Receiving Service	ND	ND	ND	ND	ND ND
Total Dollar Amount for Service(s)		· ·-			\$ 0
		•			•
			Quarter 3		
Crisis Intervention - PSR HCPC: H2011-U1, H2011-U2, H2011-U3 (with U8 or otherwise known PSR)	Under 18	18-20	Quarter 3 21-64	65+	Total
Total Number of Unduplicated Members Receiving Service	Officer 18	10-20	21-04	65+	I Uldi
Total Number of Services (Hour)					0
Hour Per Client Receiving Service	ND	ND	ND	ND	ND
Total Dollar Amount for Service(s)					\$ 0
Group Psychotherapy - PSR			Quarter 3		
CPT: 90853-U8, 90785-U8	Under 18	18-20	21-64	65+	Total
Total Number of Unduplicated Members Receiving Service	Citaci 10	10 20	21.04	001	TOTAL
Total Number of Services (Hour)					0
Hour Per Client Receiving Service	ND	ND	ND	ND	ND
Total Dollar Amount for Service(s)	1		1		\$ 0
Individual Psychotherapy - PSR			Quarter 3		
CPT: 90832, 90833, 90834, 90836, 90837, 90838 (all with U8)	Under 18	18-20	21-64	65+	Total
Total Number of Unduplicated Members Receiving Service					
Total Number of Services (Hour)	ND	ND	ND	ND	0 ND
Hour Per Client Receiving Service Total Dollar Amount for Service(s)	ND	ND	ND	NU	\$ 0
Total Dollar Amount for Service(s)					9
MH Assessment & Initial Treatment Plan Non Physician - PSR			Quarter 3		
HCPC: H0031-U8	Under 18	18-20	21-64	65+	Total
Total Number of Unduplicated Members Receiving Service Total Number of Services (Product)					0
Product Per Client Receiving Service	ND	ND	ND	ND	ND ND
Total Dollar Amount for Service(s)	110	110	110	110	\$ 0
		•			
			Overtee 0		
Specialized Consultation – PSR CPT: 90791-U8, 90792-U8	Under 18	18-20	Quarter 3 21-64	65+	Total
Total Number of Unduplicated Members Receiving Service	Under 18	18-20	21-04	+69	I Otal
Total Number of Services (Product)	+				0
Product Per Client Receiving Service	ND	ND	ND	ND	ND
Total Dollar Amount for Service(s)					\$ 0
Specialized Consultation – PSR			Quarter 3		
CPT: 90899-U8	Under 18	18-20	21-64	65+	Total
Total Number of Unduplicated Members Receiving Service	Olider 10	10-20	21-04	03+	I Olai
Total Number of Services (Hour)					0
Hour Per Client Receiving Service	ND	ND	ND	ND	ND
Total Dollar Amount for Service(s)	1		1		\$ 0
BH Treatment Plan Update - PSR			Quarter 3		
BH Treatment Plan Update - PSR Code: T1007-U8	Under 18	18-20	Quarter 3 21-64	65+	Total
Code: T1007-U8 Total Number of Unduplicated Members Receiving Service	Under 18	18-20		65+	
Code: T1007-U8 Total Number of Unduplicated Members Receiving Service Total Number of Services (Product)			21-64		0
Code: T1007-U8 Total Number of Unduplicated Members Receiving Service	Under 18	18-20 ND		65+ ND	



Reporting Period MCO Name							
MCO Name							
Report Run Date							
Please note all available CPT, HCPCS, CDT, Revenue and Services Codes are provided in the instructions for this re	np						
Suboxone Induction			Quarter 4				
HCPC: H0033	Under 18	18-20	21-64	65+		Total	
Total Number of Unduplicated Members Receiving Service				1		0	
Total Number of Services (Product) Product Per Client Receiving Service	ND	ND	ND	ND		0 ND	
Total Dollar Amount for Service(s)	IND	IND	ND	IND	s	ND	0
Total Politic Parison (1) Controlly					v		
Other Behavioral Health Treatment/Services- Indian Health Service (IHS) & Tribal Facility			Quarter 4				
Revenue Code: 0919 Total Number of Unduplicated Members Receiving Service	Under 18	18-20	21-64	65+		Total	_
Total Number of Services (Per Diem)	+					0	
Per Diem Per Client Receiving Service	ND	ND	ND	ND		ND	
Total Dollar Amount for Service(s)					\$		0
							_
Other Behavioral Health Treatment/Service - Federally Qualified Health Centers (FQHC) or Rural Health Clinics			Quarter 4				
Revenue Code: 0919	Under 18	18-20	21-64	65+		Total	_
Total Number of Unduplicated Members Receiving Service							_
Total Number of Services (Per Diem)						0	
Per Diem Per Client Receiving Service	ND	ND	ND	ND		ND	_
Total Dollar Amount for Service(s)					\$		0
Crisis Intervention - PSR			Quarter 4				
HCPC: H2011-U1, H2011-U2, H2011-U3 (with U8 or otherwise known PSR)	Under 18	18-20	21-64	65+		Total	
Total Number of Unduplicated Members Receiving Service				ļ			
Total Number of Services (Hour) Hour Per Client Receiving Service	ND	ND	ND	ND		0	_
Total Dollar Amount for Service(s)	ND	NU	NU	ND	s	ND	0
Total Bottal Attiount for Gervice(a)					ų.		
Group Psychotherapy - PSR			Quarter 4				
CPT: 90853-U8, 90785-U8	Under 18	18-20	21-64	65+		Total	
Total Number of Unduplicated Members Receiving Service Total Number of Services (Hour)						0	
Hour Per Client Receiving Service	ND	ND	ND	ND		ND	_
Total Dollar Amount for Service(s)					\$		0
	•						
Individual Psychotherapy - PSR			Quarter 4				
CPT: 90832, 90833, 90834, 90836, 90837, 90838 (all with U8)	Under 18	18-20	21-64	65+		Total	_
Total Number of Unduplicated Members Receiving Service	Crider 15	10-20	21-04	03+		I Utal	_
Total Number of Services (Hour)						0	
Hour Per Client Receiving Service	ND	ND	ND	ND		ND	
Total Dollar Amount for Service(s)					\$		0
MH Assessment & Initial Treatment Plan Non Physician - PSR			Quarter 4				
HCPC: H0031-U8	Under 18	18-20	21-64	65+		Total	
Total Number of Unduplicated Members Receiving Service							
Total Number of Services (Product)						0	
Product Per Client Receiving Service Total Dollar Amount for Service(s)	ND	ND	ND	ND		ND	0
Total Donar Amount for Service(s)					÷.		- 0
Specialized Consultation – PSR			Quarter 4				
CPT: 90791-U8, 90792-U8	Under 18	18-20	21-64	65+		Total	
Total Number of Unduplicated Members Receiving Service Total Number of Services (Product)						0	_
Product Per Client Receiving Service	ND	ND	ND	ND		ND	
Total Dollar Amount for Service(s)	11.0	110	, inc		\$	110	0
					•		
			Overtee 4				
Specialized Consultation – PSR	Under 40	18-20	Quarter 4 21-64	05.		Total	_
CPT: 90899-U8 Total Number of Unduplicated Members Receiving Service	Under 18	18-20	21-04	65+		Total	_
Total Number of Services (Hour)						0	
Hour Per Client Receiving Service	ND	ND	ND	ND		ND	
Total Dollar Amount for Service(s)					\$		0
BH Treatment Plan Update - PSR			Quarter 4				
Code: T1007-U8	Under 18	18-20	21-64	65+		Total	
Total Number of Unduplicated Members Receiving Service							
Total Number of Services (Product)						0	
Product Per Client Receiving Service	ND	ND	ND	ND	s	ND	0
Total Dollar Amount for Service(s)			1		\$		0



Reporting Period															
MCO Name															
Report Run Date															
Please note all available CPT, HCPCS, CDT, Revenue and Services Codes are provided in the instructions for this r	ер														
Suboxone Induction								YTD							
HCPC: H0033		Under 18			18-20			21-64			65+			Total	
Total Number of Unduplicated Members Receiving Service	_	^			^						_				
Total Number of Services (Product) Product Per Client Receiving Service		0 ND			0 ND			0 ND			0 ND			0 ND	
Total Dollar Amount for Service(s)	s	ND	0	s	IND	0	s	IND	0	s	IND	0	s	ND	0
Other Behavioral Health Treatment/Services- Indian Health Service (IHS) & Tribal Facility	-							YTD							
Revenue Code: 0919 Total Number of Unduplicated Members Receiving Service		Under 18			18-20			21-64			65+			Total	
Total Number of Services (Per Diem)		0			n			0			n			0	
Per Diem Per Client Receiving Service		ND			ND			ND			ND			ND	
Total Dollar Amount for Service(s)	\$		0	\$		0	\$		0	\$		0	\$		0
Other Behavioral Health Treatment/Service – Federally Qualified Health Centers (FQHC) or Rural Health Clinics								YTD							
Revenue Code: 0919		Under 18			18-20			21-64			65+			Total	
Total Number of Unduplicated Members Receiving Service															
Total Number of Services (Per Diem)		0			0			0			0			0	
Per Diem Per Client Receiving Service		ND	0	e	ND	0		ND	0	•	ND	0		ND	0
Total Dollar Amount for Service(s)	\$		U	\$		0	\$		0	\$		0	\$		0
Crisis Intervention - PSR								YTD							
HCPC: H2011-U1, H2011-U2, H2011-U3 (with U8 or otherwise known PSR)		Under 18			18-20			21-64			65+			Total	
Total Number of Unduplicated Members Receiving Service															
Total Number of Services (Hour)		0			0			0			0			0	
Hour Per Client Receiving Service Total Dollar Amount for Service(s)	s	ND	0	9	ND	0	\$	ND	0	s	ND	0	\$	ND	0
Total Bottal Amount for Got Hoofs	,			Ÿ						Ψ			Ÿ		
Group Psychotherapy - PSR								YTD							
CPT: 90853-U8, 90785-U8		Under 18			18-20			21-64			65+			Total	
Total Number of Unduplicated Members Receiving Service Total Number of Services (Hour)		0			0			0			0			0	
Hour Per Client Receiving Service		ND			ND			ND			ND			ND	
Total Dollar Amount for Service(s)	\$		0	\$		0	\$		0	\$		0	\$		0
Individual Psychotherapy - PSR								YTD							
CPT: 90832, 90833, 90834, 90836, 90837, 90838 (all with U8)		Under 18			18-20			21-64			65+			Total	
Total Number of Unduplicated Members Receiving Service		Ondor 10			10 20			2104			001			roui	
Total Number of Services (Hour)		0			0			0			0			0	
Hour Per Client Receiving Service	s	ND	n		ND	0		ND	0		ND	0		ND	0
Total Dollar Amount for Service(s)	\$		U	\$		0	\$		0	\$		0	\$		0
MH Assessment & Initial Treatment Plan Non Physician - PSR								YTD							
HCPC: H0031-U8		Under 18			18-20			21-64			65+			Total	
Total Number of Unduplicated Members Receiving Service															
Total Number of Services (Product)		0 ND			0 ND			0 ND			0 ND			0 ND	
Product Per Client Receiving Service Total Dollar Amount for Service(s)														NU	0
Total Donal Amount to Cornolly			Λ	\$		0	S		Λ	\$	ND	0	s		
	\$		0	\$		0	\$		0	\$	ND	0	\$		
	\$		0	\$		0	\$		0	\$	NU	0	\$		
Specialized Consultation – PSR	\$		0	\$		0	\$	YTD	0	\$		0	\$		
CPT: 90791-U8, 90792-U8	\$	Under 18	0	\$	18-20	0	\$		0	\$	65+	0	\$	Total	
CPT: 90791-U8, 90792-U8 Total Number of Unduplicated Members Receiving Service	\$	Under 18	0	\$	18-20	0	\$	YTD 21-64	0	\$	65+	0	\$		
CPT: 90791-U8, 90792-U8 Total Number of Unduplicated Members Receiving Service Total Number of Services (Product)	\$		0	\$		0	S	YTD	0	\$		0	S	Total 0 ND	
CPT: 90791-U8, 90792-U8 Total Number of Unduplicated Members Receiving Service	\$	Under 18	0	\$	18-20	0	\$	YTD 21-64	0	\$	65+	0	\$	0	0
CPT: 90791-UB, 90792-UB TOtal Number of Unduplicated Members Receiving Service Total Number of Services (Product) Product Per Client Receiving Service	\$	Under 18	0	\$	18-20		\$	YTD 21-64		\$	65+		\$	0	0
CPT: 99791-UB, 90792-UB Total Number of Unduplicated Members Receiving Service Total Number of Services (Product) Product Per Client Receiving Service Total Dollar Amount for Service(s)	\$	Under 18	0	\$	18-20		\$	YTD 21-64 0 ND		\$	65+		\$	0	0
CPT: 99791-UB, 99792-UB TOtal Number of Unduplicated Members Receiving Service Total Number of Services (Product) Product Per Client Receiving Service Total Dollar Amount for Service(s) Specialized Consultation - PSR	\$	Under 18 0 ND	0	\$	18-20 0 ND		\$	YTD 21-64 0 ND YTD		\$	65+ 0 ND		\$	0 ND	0
CPT: 99791-UB, 90792-UB TOtal Number of Unduplicated Members Receiving Service Total Number of Services (Product) Product Per Client Receiving Service Total Dollar Amount for Service(s) Specialized Consultation – PSR CPT: 90899-UB	\$	Under 18	0	\$	18-20		\$	YTD 21-64 0 ND		\$	65+		\$	0	0
CPT: 99791-UB, 90792-UB TOtal Number of Unduplicated Members Receiving Service Total Number of Services (Product) Product Per Client Receiving Service Total Dollar Amount for Service(s) Specialized Consultation - PSR CPT: 90999-UB Total Number of Unduplicated Members Receiving Service Total Number of Unduplicated Members Receiving Service	\$	Under 18 0 ND Under 18	0	\$	18-20 0 ND 18-20		\$	YTD 21-64 0 ND YTD 21-64 0		\$	65+ 0 ND 65+		\$	0 ND Total	0
CPT: 90791-UB, 90792-UB TOIal Number of Unduplicated Members Receiving Service Total Number of Services (Product) Product Per Client Receiving Service Total Dollar Amount for Service(s) Specialized Consultation - PSR CPT: 90899-UB Total Number of Unduplicated Members Receiving Service Total Number of Services (Hour) Hour Per Client Receiving Service	\$	Under 18 0 ND Under 18	0	\$	18-20 0 ND	0	\$	YTD 21-64 0 ND YTD 21-64	0	\$	65+ 0 ND	0	\$	0 ND	
CPT: 90791-U8, 90792-U8 Total Number of Unduplicated Members Receiving Service Total Number of Services (Product) Product Per Client Receiving Service Total Dollar Amount for Service(s) Total Dollar Amount for Service(s) Specialized Consultation – PSR CPT: 90899-U8 Total Number of Unduplicated Members Receiving Service Total Number of Services (Hour)	\$	Under 18 0 ND Under 18	0	\$	18-20 0 ND 18-20		\$ \$	YTD 21-64 0 ND YTD 21-64 0		\$	65+ 0 ND 65+		\$	0 ND Total	0
CPT: 90791-UB, 90792-UB Total Number of Unduplicated Members Receiving Service Total Number of Services (Product) Product Per Client Receiving Service Total Dollar Amount for Service(s) Specialized Consultation - PSR CPT: 90899-UB Total Number of Unduplicated Members Receiving Service Total Number of Services (Hour) Hour Per Client Receiving Service	\$	Under 18 0 ND Under 18	0	\$	18-20 0 ND 18-20	0	\$ \$	YTD 21-64 0 ND YTD 21-64 0	0	\$	65+ 0 ND 65+	0	\$	0 ND Total	
CPT: 90791-UB, 90792-UB TOTAI Number of Unduplicated Members Receiving Service Total Number of Services (Product) Fordist Per Citient Receiving Service Total Dollar Amount for Service(s) Specialized Consultation – PSR CPT: 90899-UB Total Number of Unduplicated Members Receiving Service Total Number of Services (Hour) Hour Per Client Receiving Service Total Dollar Amount for Service(s)	\$	Under 18 0 ND Under 18	0	\$	18-20 0 ND 18-20	0	\$ \$	YTD 21-64 0 ND YTD 21-64 0 ND ND	0	\$	65+ 0 ND 65+	0	\$	0 ND Total	
CPT: 90791-UB, 90792-UB TOtal Number of Unduplicated Members Receiving Service Total Number of Services (Product) Product Per Client Receiving Service Total Dollar Amount for Service(s) Specialized Consultation – PSR CPT: 90899-UB Total Number of Unduplicated Members Receiving Service Total Number of Services (Hour) Hour Per Client Receiving Service Total Number of Services (Hour) Hour Per Client Receiving Service Total Romount for Service(s) BH Treatment Plan Update - PSR Code: 11007-UB BH Treatment Plan Update - PSR Code: 11007-UB	\$	Under 18 0 ND Under 18	0	\$	18-20 0 ND 18-20	0	\$	YTD 21-64 0 ND YTD 21-64 0	0	\$	65+ 0 ND 65+	0	\$	0 ND Total	
CPT: 90791-UB, 90792-UB TOtal Number of Unduplicated Members Receiving Service Total Number of Services (Product) Product Per Client Receiving Service Total Dollar Amount for Service(s) Specialized Consultation - PSR CPT: 90899-UB Total Number of Unduplicated Members Receiving Service Total Number of Services (Hour) Hour Per Clent Receiving Service Total Dollar Amount for Service(s) BH Treatment Plan Update - PSR Code: T1007-UB TOTAL Number of Unduplicated Members Receiving Service	\$	Under 18 0 ND Under 18 0 Under 18	0	\$	18-20 0 ND 18-20 0 ND	0	\$	YTD 21-64 0 ND 21-64 0 ND YTD 21-64 21-64	0	\$	65+ 0 ND 65+ 0 ND	0	\$	O ND Total O ND Total	
CPT: 90791-UB, 90792-UB TOtal Number of Services (Product) Total Number of Services (Product) Froduct Per Citent Receiving Service Total Dollar Amount for Service(s) Specialized Consultation – PSR CPT: 90899-UB Total Number of Undusticated Members Receiving Service Total Number of Undusticated Members Receiving Service Total Number of Services (Hour) Hour Per Clear Receiving Service Total Pumber of Services (Hour) Hour Per Clear Receiving Service Total Pumber of Undusticated Members Receiving Service Total Dollar Amount for Service(s) BH Treatment Plan Update - PSR Code: 11007-UB Total Number of Undusticated Members Receiving Service Total Number of Services (Product)	\$	Under 18 Under 18 Under 18 Under 18	0	\$	18-20 0 ND 18-20 0 ND	0	\$	YTD 21-64 0 ND YTD 21-64 0 ND YTD 21-64 0 ND	0	\$	65+ 0 ND 65+ 0 ND	0	\$	O ND ND Total O ND Total O ND Total	
CPT: 90791-UB, 90792-UB TOtal Number of Unduplicated Members Receiving Service Total Number of Services (Product) Product Per Client Receiving Service Total Dollar Amount for Service(s) Specialized Consultation - PSR CPT: 90899-UB Total Number of Unduplicated Members Receiving Service Total Number of Services (Hour) Hour Per Clent Receiving Service Total Dollar Amount for Service(s) BH Treatment Plan Update - PSR Code: T1007-UB TOTAL Number of Unduplicated Members Receiving Service	\$	Under 18 0 ND Under 18 0 Under 18	0	\$	18-20 0 ND 18-20 0 ND	0	\$	YTD 21-64 0 ND 21-64 0 ND YTD 21-64 21-64	0	\$	65+ 0 ND 65+ 0 ND	0	\$	O ND Total O ND Total	



Reporting Period		through			
MCO Name					
Report Run Date					
Please note all available CPT, HCPCS, CDT, Revenue and Services Codes are provided in the instructions for this re Pharmacological Management - PSR	port.		Quarter 1		
CPT: 90863-U8 HCPC: H2010-U8	Under 18	18-20	21-64	65+	Total
Total Number of Unduplicated Members Receiving Service	Onder 10	10 20	2104	001	Total
Total Number of Services (Hour)					0
Hour Per Client Receiving Service	ND	ND	ND	ND	ND
Total Dollar Amount for Service(s)					\$ 0
Individual Psychotherapy - non-PSR			Quarter 1		
CPT: 90832, 90833, 90834, 90836, 90837, 90838	Under 18	18-20	21-64	65+	Total
Total Number of Unduplicated Members Receiving Service					
Total Number of Services (Hour)					0
Hour Per Client Receiving Service	ND	ND	ND	ND	ND \$ 0
Total Dollar Amount for Service(s)	· · · · · · · · · · · · · · · · · · ·				\$ 0
Methadone Maintenance			Quarter 1		
HCPC: H0001, H0020	Under 18	18-20	21-64	65+	Total
Total Number of Unduplicated Members Receiving Service					
Total Number of Services (Product) Product Per Client Receiving Service	ND	ND	ND	ND	0 ND
Total Dollar Amount for Service(s)	IND	שאו	IND	IND	\$ 0
	1		1		
Assessment of Aphasia w/ Interpretation & Report			Quarter 1		
CPT: 96105 Total Number of Unduplicated Members Receiving Service	Under 18	18-20	21-64	65+	Total
Total Number of Unduplicated Members Receiving Service Total Number of Services (Hour)					0
Hour Per Client Receiving Service	ND	ND	ND	ND	ND ND
Total Dollar Amount for Service(s)					\$ 0
Developmental Testing w/Interpretation & Report by BH Provider			Quarter 1		
CPT: 96110, 96111	Under 18	18-20	21-64	65+	Total
Total Number of Unduplicated Members Receiving Service	United 16	10*20	21-04	65+	I Oldi
Total Number of Services (Hour)					0
Hour Per Client Receiving Service	ND	ND	ND	ND	ND
Total Dollar Amount for Service(s)					\$ 0
Family Psychotherapy			Quarter 1		
CPT: 90846, 90847	Under 18	18-20	21-64	65+	Total
Total Number of Unduplicated Members Receiving Service					
Total Number of Services (Hour)		116			0
Hour Per Client Receiving Service Total Dollar Amount for Service(s)	ND	ND	ND	ND	\$ 0
Total Dollar Amount for Service(s)					3 0
Functional Family Therapy			Quarter 1		
CPT: 90846-HK, 90847-HK	Under 18		21-64	65+	Total
Total Number of Unduplicated Members Receiving Service		18-20		001	i otai
		10-20		001	
Total Number of Services (Hour) Hour Per Client Receiving Service	ND		ND		0
Hour Per Client Receiving Service	ND	ND	ND	ND	
	ND		ND		0 ND
Hour Per Client Roceiving Service Total Dollar Amount for Service(s)	ND				0 ND
Hour Per Client Receiving Service Total Dollar Amount for Service(s) Group Psychotherapy		ND	Quarter 1	ND	0 ND \$ 0
Hour Per Client Receiving Service Total Dollar Amount for Service(s) Group Psychotherapy (PT: 90853, 90785	ND Under 18				0 ND
Hour Per Client Receiving Service Total Dollar Amount for Service(s) Group Psychotherapy CPT: 99853, 90785 Total Number of Unduplicated Members Receiving Service Total Number of Services (Hour)	Under 18	ND 18-20	Quarter 1 21-64	ND 65+	0 ND S O
Hour Per Client Receiving Service Total Dollar Amount for Service(s) Group Psychotherapy CPT: 9883, 90785 Total Number of Unduplicated Members Receiving Service Total Number of Services (Hour) Hour Per Client Receiving Service		ND	Quarter 1	ND	O ND S O
Hour Per Client Receiving Service Total Dollar Amount for Service(s) Group Psychotherapy CPT: 99853, 90785 Total Number of Unduplicated Members Receiving Service Total Number of Services (Hour)	Under 18	ND 18-20	Quarter 1 21-64	ND 65+	0 ND S O
Hour Per Client Receiving Service Total Dollar Amount for Service(s) Group Psychotherapy CPT: 9883, 90785 Total Number of Unduplicated Members Receiving Service Total Number of Services (Hour) Hour Per Client Receiving Service	Under 18	ND 18-20	Quarter 1 21-64	ND 65+	0 ND S O
Hour Per Client Receiving Service Total Dollar Amount for Service(s) Group Psychotherapy CPT: 90853, 90785 Total Number of Unduplicated Members Receiving Service Total Number of Services (Hour) Hour Per Client Receiving Service Total Dollar Amount for Service(s)	Under 18	ND 18-20	Quarter 1 21-64	ND 65+	0 ND S O
Hour Per Client Receiving Service Total Dollar Amount for Service(s) Group Psychotherapy CPT: 9883, 90785 Total Number of Unduplicated Members Receiving Service Total Number of Services (Hour) Hour Per Client Receiving Service	Under 18	ND 18-20	Quarter 1 21-64 ND	ND 65+	O ND S O O
Hour Per Client Receiving Service Total Dollar Amount for Service(s) Group Psychotherapy CPT: 99853, 90785 Total Number of Unduplicated Members Receiving Service. Total Number of Services (Hour) Hour Per Client Receiving Service Total Duffar Amount for Service(s) Smoking and Tobacco - Counseling Visits CPT: 99406, 99407, G0435, 60437,89075, 59453 Total Number of Unduplicated Members Receiving Service	Under 18	ND 18-20 ND	Quarter 1 21-64 ND Quarter 1	ND 65+	O ND S O Total Total Total Total Total
Hour Per Client Receiving Service Total Dollar Amount for Service(s) Group Psychotherapy CPT: 90853, 90785 Total Number of Unduplicated Members Receiving Service Total Number of Services (Hour) Hour Per Client Receiving Service Total Dollar Amount for Service(s) Smoking and Tobacco - Counseling Visits CPT: 99406, 99407, C9436, G0437, 89075, 59453 Total Number of Unduplicated Members Receiving Service Total Number of Unduplicated Members Receiving Service Total Number of Services (Hour)	Under 18 ND Under 18	ND 18-20 ND 18-20	Quarter 1 21-64 ND Quarter 1 21-64	ND 65+	Total O ND S O Total O ND S O Total
Hour Per Client Receiving Service Total Dollar Amount for Service(s) Group Psychotherapy CPT: 99853, 90785 Total Number of Unduplicated Members Receiving Service Total Number of Services (Hour) Hour Per Client Receiving Service Total Dollar Amount for Service(s) Smoking and Tobacco - Counseling Visits CPT: 99406, 99407, G0456, G0437,89075, S9453 Total Number of Unduplicated Members Receiving Service Total Number of Unduplicated Members Receiving Service Total Number of Unduplicated Members Receiving Service Total Number of Services (Hour)	Under 18	ND 18-20 ND	Quarter 1 21-64 ND Quarter 1	ND	0 ND S 0 Total 0 S 0 ND S 0 ND
Hour Per Client Receiving Service Total Dollar Amount for Service(s) Group Psychotherapy CPT: 90853, 90785 Total Number of Unduplicated Members Receiving Service Total Number of Services (Hour) Hour Per Client Receiving Service Total Dollar Amount for Service(s) Smoking and Tobacco - Counseling Visits CPT: 99406, 99407, C9436, G0437, 89075, 59453 Total Number of Unduplicated Members Receiving Service Total Number of Unduplicated Members Receiving Service Total Number of Services (Hour)	Under 18 ND Under 18	ND 18-20 ND 18-20	Quarter 1 21-64 ND Quarter 1 21-64	ND 65+	Total O ND S O Total O ND S O Total
Hour Per Client Receiving Service Total Dollar Amount for Service(s) Group Psychotherapy CPT: 99853, 90785 Total Number of Unduplicated Members Receiving Service Total Number of Services (Hour) Hour Per Client Receiving Service Total Dollar Amount for Service(s) Smoking and Tobacco - Counseling Visits CPT: 99406, 99407, C0436, 60437,89075, 59453 Total Number of Unduplicated Members Receiving Service Total Number of Unduplicated Members Receiving Service Total Number of Services (Hour) Hour Per Client Receiving Service Total Dollar Amount for Service(s)	Under 18 ND Under 18	ND 18-20 ND 18-20	Quarter 1 21-64 ND Quarter 1 21-64 ND ND ND	ND 65+	0 ND S 0 Total 0 S 0 ND S 0 ND
Hour Per Client Receiving Service Total Dollar Amount for Service(s) Group Psychotherapy CPT: 30853, 90785 Total Number of Unduplicated Members Receiving Service Total Number of Services (Hour) Hour Per Client Receiving Service Total Dollar Amount for Service(s) Smoking and Tobacco - Counselling Visits CPT: 9406, 98407, 00456, 00457,58075, 58453 Total Mumber of Services (Services Receiving Service Total Dollar Amount for Service(s) Multiple Family Group Psychotherapy	Under 18 ND Under 18 Under 18	ND 18-20 ND 18-20 ND ND	Quarter 1 21-64 ND Quarter 1 21-64 ND ND Quarter 1 Quarter 1 Quarter 1 Quarter 1 Quarter 1 Quarter 1	ND 65+ ND 65+ ND ND	Total
Hour Per Client Receiving Service Total Dollar Amount for Service(s) Group Psychotherapy CPT: 99853, 90785 Total Number of Unduplicated Members Receiving Service Total Number of Services (Hour) Hour Per Client Receiving Service Total Dollar Amount for Service(s) Smoking and Tobacco - Counseling Visits CPT: 99406, 99407, C0436, C0437, S9075, S9453 Total Number of Unduplicated Members Receiving Service Total Number of Unduplicated Members Receiving Service Total Number of Services (Hour) Hour Per Client Receiving Service Total Dollar Amount for Service(s) Multiple Family Group Psychotherapy CPT: 99494	Under 18 ND Under 18	ND 18-20 ND 18-20	Quarter 1 21-64 ND Quarter 1 21-64 ND ND ND	ND 65+	0 ND S 0 Total 0 S 0 ND S 0 ND
Hour Per Client Receiving Service Group Psychotherapy CPT: 30853, 90785 Total Number of Unduplicated Members Receiving Service Total Number of Services (Hour) Hour Per Client Receiving Service Total Number of Members Services Total Number of Unduplicated Members Receiving Service Total Number of Unduplicated Members Receiving Service Smoking and Tobacco - Counselling Visits CPT: 39405, 39407, G0435, G0437,S9075, S9453 Smoking and Tobacco - Counselling Visits CPT: 39405, 39407, G0435, G0437,S9075, S9453 Total Number of Unduplicated Members Receiving Service Total Dullar Amount for Service(s) Multiple Family Group Psychotherapy CPT: 39649 Multiple Family Group Psychotherapy CPT: 39649	Under 18 ND Under 18 Under 18	ND 18-20 ND 18-20 ND ND	Quarter 1 21-64 ND Quarter 1 21-64 ND ND Quarter 1 Quarter 1 Quarter 1 Quarter 1 Quarter 1 Quarter 1	ND 65+ ND 65+ ND ND	Total Total Total O S O Total Total Total Total Total Total Total Total Total
Hour Per Client Receiving Service Total Dollar Amount for Service(s) Group Psychotherapy CPT: 90853, 90785 Total Number of Unduplicated Members Receiving Service Total Number of Services (Hour) Hour Per Client Receiving Service Total Dollar Amount for Service(s) Smoking and Tobacco - Counseling Visits CPT: 99406, 99407, C0436, G0437,89075, 59453 Total Number of Unduplicated Members Receiving Service Total Number of Services (Hour) Hour Per Client Receiving Service Total Dollar Amount for Service(s) Multiple Family Group Psychotherapy CPT: 90408 Multiple Family Group Psychotherapy CPT: 90408 Total Number of Unduplicated Members Receiving Service Total Number of Services (Hour) Multiple Family Group Psychotherapy CPT: 90408 Total Number of Unduplicated Members Receiving Service Total Number of Services (Hour)	Under 18 ND Under 18 Under 18 Under 18	ND 18-20 ND 18-20 ND 18-20	Quarter 1 21-64 ND Quarter 1 21-64 ND Quarter 1 21-64	ND 65+ ND 65+ ND 65+	Total
Hour Per Client Receiving Service Group Psychotherapy CPT: 30853, 90785 Total Number of Unduplicated Members Receiving Service Total Number of Services (Hour) Hour Per Client Receiving Service Total Number of Members Services Total Number of Unduplicated Members Receiving Service Total Number of Unduplicated Members Receiving Service Smoking and Tobacco - Counselling Visits CPT: 39405, 39407, G0435, G0437,S9075, S9453 Smoking and Tobacco - Counselling Visits CPT: 39405, 39407, G0435, G0437,S9075, S9453 Total Number of Unduplicated Members Receiving Service Total Dullar Amount for Service(s) Multiple Family Group Psychotherapy CPT: 39649 Multiple Family Group Psychotherapy CPT: 39649	Under 18 ND Under 18 Under 18	ND 18-20 ND 18-20 ND ND	Quarter 1 21-64 ND Quarter 1 21-64 ND ND Quarter 1 Quarter 1 Quarter 1 Quarter 1 Quarter 1 Quarter 1	ND 65+ ND 65+ ND ND	Total Total O S O Total O S O Total Total Total Total Total Total Total Total Total



Reporting Period						
Reporting Period MCO Name						
Report Run Date						
Please note all available CPT, HCPCS, CDT, Revenue and Services Codes are provided in the instructions for this r Pharmacological Management - PSR	ер		Quarter 2			
CPT: 90863-U8 HCPC: H2010-U8	Under 18	18-20	21-64	65+	т т	otal .
Total Number of Unduplicated Members Receiving Service	Olider 10	10-20	21-04	03+		Otal
Total Number of Services (Hour)						0
Hour Per Client Receiving Service	ND	ND	ND	ND		ND
Total Dollar Amount for Service(s)					\$	0
	•		•			
Individual Psychotherapy - non-PSR			Quarter 2			
CPT: 90832, 90833, 90834, 90836, 90837, 90838	Under 18	18-20	21-64	65+	T	otal
Total Number of Unduplicated Members Receiving Service						
Total Number of Services (Hour)						0
Hour Per Client Receiving Service	ND	ND	ND	ND		ND 0
Total Dollar Amount for Service(s)					\$	0
Methadone Maintenance			Quarter 2			
HCPC: H0001, H0020	Under 18	18-20	21-64	65+	т т	otal
Total Number of Unduplicated Members Receiving Service	Olider 10	10-20	21-04	03+		Otal
Total Number of Services (Product)	1		1			0
Product Per Client Receiving Service	ND	ND	ND	ND		ND
Total Dollar Amount for Service(s)	.,,,	.,,,	.,,,		\$	0
	· '		· '			
Assessment of Aphasia w/ Interpretation & Report			Quarter 2			
CPT: 96105	Under 18	18-20	21-64	65+	T	otal
Total Number of Unduplicated Members Receiving Service						
Total Number of Services (Hour)						0
Hour Per Client Receiving Service	ND	ND	ND	ND		ND
Total Dollar Amount for Service(s)					\$	0
Developmental Testing w/Interpretation & Report by BH Provider			Quarter 2			
CPT: 96110, 96111	Under 18	18-20	21-64	65+		otal .
Total Number of Unduplicated Members Receiving Service	Olider 18	10-20	21-04	65+		Otal
Total Number of Services (Hour)						0
Hour Per Client Receiving Service	ND	ND	ND	ND		ND
Total Dollar Amount for Service(s)		·		• • • • • • • • • • • • • • • • • • • •	S	0
Total Polial Amount for Service(5)	-		-		v	
Trates pourse Virticalist (no. Odi Atroff)					v	
Family Psychotherapy			Quarter 2		•	
Family Psychotherapy CPT: 90846, 90847	Under 18	18-20	Quarter 2 21-64	65+	Т	otal otal
Family Psychotherapy CPT: 99846, 99847 TGal Number Of Unduplicated Members Receiving Service	Under 18	18-20		65+		
Family Psychotherapy CPT: 90846, 90847 Total Number of Unduplicated Members Receiving Service Total Number of Services (Hour)			21-64			0
Family Psychotherapy CPT: 9846, 9947 Total Number of Unduplicated Members Receiving Service Total Number of Services (Hour) Hour Per Client Receiving Service	Under 18	18-20 ND		65+ ND		0 ND
Family Psychotherapy CPT: 90846, 90847 Total Number of Unduplicated Members Receiving Service Total Number of Services (Hour)			21-64			0
Family Psychotherapy CPT: 9846, 9947 Total Number of Unduplicated Members Receiving Service Total Number of Services (Hour) Hour Per Client Receiving Service			21-64			0 ND
Family Psychotherapy CPT: 90846, 90847 Total Number of Unduplicated Members Receiving Service Total Number of Services (Hour) Hour Per Client Receiving Service Total Dollar Amount for Service(s)			21-64 ND			0 ND
Family Psychotherapy CPT: 90846, 90847 Total Number of Unduplicated Members Receiving Service Total Number of Services (Hour) Hour Per Client Receiving Service Total Dollar Amount for Service(s) Functional Family Therapy	ND ND	ND	ND Quarter 2	ND	\$	0 ND 0
Family Psychotherapy CPT: 90846, 90847 Total Number of Unduplicated Members Receiving Service Total Number of Services (Hour) Hour Per Client Receiving Service Total Dollar Amount for Service(s) Functional Family Therapy CPT: 90846-HK, 90847-HK			21-64 ND		\$	0 ND
Family Psychotherapy CPT: 90846, 90847 Total Number of Unduplicated Members Receiving Service Total Number of Services (Hour) Hour Per Clemit Receiving Service Total Dollar Amount for Service(s) Functional Family Therapy CPT: 90846-HK, 90847-HK Total Number of Unduplicated Members Receiving Service	ND ND	ND	ND Quarter 2	ND	\$ T	0 ND 0
Family Psychotherapy CPT: 90846, 90847 Total Number of Unduplicated Members Receiving Service Total Number of Services (Hour) Hour Per Client Receiving Service Total Dollar Amount for Service(s) Functional Family Therapy CPT: 90846-HK, 90847-HK	ND ND	ND	ND Quarter 2	ND	\$ T	0 ND 0
Family Psychotherapy CPT: 90846, 90847 Total Number of Unduplicated Members Receiving Service Total Number of Services (Hour) Hour Per Client Receiving Service Total Dollar Amount for Service(s) Functional Family Therapy CPT: 90846-HK, 90847-HK Total Number of Unduplicated Members Receiving Service Total Number of Services (Hour)	ND Under 18	ND 18-20	21-64 ND Quarter 2 21-64	ND 65+	\$ T	0 ND 0
Family Psychotherapy CPT: 90846, 90847 Total Number of Unduplicated Members Receiving Service Total Number of Services (Hour) Hour Per Client Receiving Service Total Deliar Annount for Service(s) Functional Family Therapy CPT: 90846-HK, 90847-HK Total Number of Unduplicated Members Receiving Service Total Number of Services (Hour) Hour Per Client Receiving Service	ND Under 18	ND 18-20	21-64 ND Quarter 2 21-64	ND 65+	\$ T	0 ND 0
Family Psychotherapy CPT: 90846, 90847 Total Number of Unduplicated Members Receiving Service Total Number of Services (Hour) Hour Per Client Receiving Service Total Dollar Amount for Service(s) Functional Family Therapy CPT: 90846-HK, 90847-HK Total Number of Unduplicated Members Receiving Service Total Number of Services (Hour) Hour Per Client Receiving Service Total Dollar Amount for Service(s)	ND Under 18	ND 18-20	21-64 ND Quarter 2 21-64 ND	ND 65+	\$ T	0 ND 0
Family Psychotherapy CPT: 98846, 99847 Total Number of Unduplicated Members Receiving Service Total Number of Services (Hour) Hour Per Client Receiving Service Total Dollar Amount for Service(s) Functional Family Therapy CPT: 9864-HK, 98847-HK Total Number of Unduplicated Members Receiving Service Total Dollar Amount for Service(s) Total Dollar Amount for Service(s) Group Psychotherapy Group Psychotherapy	ND Under 18	ND 18-20 ND	21-64 ND Quarter 2 21-64 ND Ouarter 2	ND	S T	O ND O O O O O O O O O O O O O O O O O O
Family Psychotherapy CPT: 90846, 90847 Total Number of Unduplicated Members Receiving Service Total Number of Services (Hour) Hour Per Client Receiving Service Total Dollar Amount for Service(s) Functional Family Therapy CPT: 90846-HK, 90847-HK Total Number of Unduplicated Members Receiving Service Total Number of Services (Hour) Hour Per Client Receiving Service Total Dollar Amount for Service(s) Group Psychotherapy CPT: 90853, 90785	ND Under 18	ND 18-20	21-64 ND Quarter 2 21-64 ND	ND 65+	S T	0 ND 0
Family Psychotherapy CPT: 98846, 99847 Total Number of Unduplicated Members Receiving Service Total Number of Services (Hour) Hour Per Client Receiving Service Total Deliar Annount for Service(s) Functional Family Therapy CPT: 99846-HK, 09827-HK Total Number of Services (Hour) Hour Per Client Receiving Service Total Number of Services (Hour) Hour Per Client Receiving Service Total Deliar Annount for Service(s) Group Psychotherapy CPT: 98853, 90785 Total Number of Unduplicated Members Receiving Service Total Number of Unduplicated Members Receiving Service	ND Under 18	ND 18-20 ND	21-64 ND Quarter 2 21-64 ND Ouarter 2	ND	S T	O ND O O O O O O O O O O O O O O O O O O
Family Psychotherapy CPT: 90846, 90847 Total Number of Unduplicated Members Receiving Service Total Number of Services (Hour) Hour Per Client Receiving Service Total Dollar Amount for Service(s) Functional Family Therapy CPT: 90846-HK, 90847-HK Total Number of Unduplicated Members Receiving Service Total Number of Services (Hour) Hour Per Client Receiving Service Total Dollar Amount for Service(s) Group Psychotherapy CPT: 90853, 90785 Total Number of Unduplicated Members Receiving Service Total Number of Services (Hour) Total Service Service (Services (Hour)	ND Under 18 ND Under 18	ND 18-20 ND 18-20	21-64 ND Ouarter 2 21-64 ND Ouarter 2 21-64 21-64	ND 65+	S T	O ND O O O O O O O O O O O O O O O O O O
Family Psychotherapy CPT: 96846, 90847 Total Number of Unduplicated Members Receiving Service Total Number of Services (Hour) Hour Per Client Receiving Service Total Dollar Anount for Service(e) Functional Family Therapy CPT: 90846-HK, 90847-HK Total Number of Unduplicated Members Receiving Service Total Number of Services (Hour) Hour Per Client Receiving Service Total Number of Unduplicated Members Receiving Service Total Number of Receiving Service Hour Per Client Receiving Service	ND Under 18	ND 18-20 ND	21-64 ND Quarter 2 21-64 ND Ouarter 2	ND	S T	O ND O O O O O O O O O O O O O O O O O O
Family Psychotherapy CPT: 90846, 90847 Total Number of Unduplicated Members Receiving Service Total Number of Services (Hour) Hour Per Client Receiving Service Total Dollar Amount for Service(s) Functional Family Therapy CPT: 90846-HK, 90847-HK Total Number of Unduplicated Members Receiving Service Total Number of Services (Hour) Hour Per Client Receiving Service Total Dollar Amount for Service(s) Group Psychotherapy CPT: 90853, 90785 Total Number of Unduplicated Members Receiving Service Total Number of Services (Hour) Total Service Service (Services (Hour)	ND Under 18 ND Under 18	ND 18-20 ND 18-20	21-64 ND Ouarter 2 21-64 ND Ouarter 2 21-64 21-64	ND 65+	S T	O ND O O O O O O O O O O O O O O O O O O
Family Psychotherapy CPT: 96846, 90847 Total Number of Unduplicated Members Receiving Service Total Number of Services (Hour) Hour Per Client Receiving Service Total Dollar Anount for Service(e) Functional Family Therapy CPT: 90846-HK, 90847-HK Total Number of Unduplicated Members Receiving Service Total Number of Services (Hour) Hour Per Client Receiving Service Total Number of Unduplicated Members Receiving Service Total Number of Receiving Service Hour Per Client Receiving Service	ND Under 18 ND Under 18	ND 18-20 ND 18-20	21-64 ND Ouarter 2 21-64 ND Ouarter 2 21-64 21-64	ND 65+	S T	O ND O O O O O O O O O O O O O O O O O O
Family Psychotherapy CPT: 96846, 90847 Total Number of Unduplicated Members Receiving Service Total Number of Services (Hour) Hour Per Client Receiving Service Total Dollar Anount for Service(e) Functional Family Therapy CPT: 90846-HK, 90847-HK Total Number of Unduplicated Members Receiving Service Total Number of Services (Hour) Hour Per Client Receiving Service Total Number of Unduplicated Members Receiving Service Total Number of Receiving Service Hour Per Client Receiving Service	ND Under 18 ND Under 18	ND 18-20 ND 18-20	21-64 ND Ouarter 2 21-64 ND Ouarter 2 21-64 21-64	ND 65+	S T	O ND O O O O O O O O O O O O O O O O O O
Family Psychotherapy CPT: 96846, 90847 Total Number of Unduplicated Members Receiving Service Total Number of Services (Hour) Hour Per Client Receiving Service Total Dollar Anount for Service(e) Functional Family Therapy CPT: 90846-HK, 90847-HK Total Number of Unduplicated Members Receiving Service Total Number of Services (Hour) Hour Per Client Receiving Service Total Number of Unduplicated Members Receiving Service Total Number of Unduplicated Members Receiving Service Total Dollar Anount for Services(e) Group Psychotherapy CPT: 90853, 90785 Total Number of Unduplicated Members Receiving Service Total Number of Receiving Service Total Dollar Anount for Service(e)	ND Under 18 ND Under 18	ND 18-20 ND 18-20	21-64 ND Ouarter 2 21-64 ND ND Quarter 2 21-64 ND ND ND	ND 65+	S T	O ND O O O O O O O O O O O O O O O O O O
Family Psychotherapy CPT: 90846, 90847 Total Number of Unduplicated Members Receiving Service Total Number of Sarvices (Hour) Hour Per Client Receiving Service Total Dollar Amount for Service(e) Functional Family Therapy CPT: 90846-HK, 90847-HK Total Number of Unduplicated Members Receiving Service Total Number of Services (Hour) Hour Per Client Receiving Service Total Number of Unduplicated Members Receiving Service Total Number of Unduplicated Members Receiving Service Total Dollar Amount for Services(s) Group Psychotherapy CPT: 90853, 90785 Total Number of Unduplicated Members Receiving Service Total Number of Unduplicated Members Receiving Service Total Number of Receiving Service Total Dollar Amount for Service(e) Smoking and Tobacco - Counseling Visits CPT: 99406, 99407, 00436, 60437,89075, 59453 Total Number of Unduplicated Members Receiving Service	ND Under 18 ND Under 18	ND 18-20 ND 18-20 ND	21-64 ND Ouarter 2 21-64 ND Ouarter 2 21-64 ND Ouarter 2 21-64 ND Ouarter 2 Ouarter 3 Ouarter 3	ND 65+ ND 65+ ND	S T	O NND O O O O O O O O O O O O O O O O O
Family Psychotherapy CPT: 90846, 90847 Total Number of Unduplicated Members Receiving Service Total Number of Services (Hour) Hour Per Client Receiving Service Total Dollar Amount for Service(s) Functional Family Therapy CPT: 90846-HK, 90847-HK Total Number of Unduplicated Members Receiving Service Total Number of Services (Hour) Hour Per Client Receiving Service Total Dollar Amount for Service(s) Group Psychotherapy CPT: 90854, 90876 Group Psychotherapy CPT: 90853, 90785 Total Number of Unduplicated Members Receiving Service Total Number of Services (Hour) Hour Per Client Receiving Service Total Number of Services (Hour) Hour Per Client Receiving Service Total Number of Services (Hour) Hour Per Client Receiving Service Total Dollar Amount for Service(s) Smoking and Tobacco - Counselling Visits CPT: 99406, 99407, 60436, 60437,80975, 59453 Total Number of Unduplicated Members Receiving Service Total Number of Services (Hour)	ND Under 18 ND Under 18 Under 18 Under 18	ND 18-20 ND 18-20 ND 18-20 ND	Quarter 2 21-64 ND Quarter 2 21-64 ND Quarter 2 21-64 ND Quarter 2 21-64 21-64	ND	S T	O NND O O NND O O O O
Family Psychotherapy CPT: 98846, 99847 Total Number of Unduplicated Members Receiving Service Total Number of Sarvices (Hour) Hour Per Client Receiving Service Total Dollar Amount for Service(e) Functional Family Therapy CPT: 98846-HK, 98847-HK Total Number of Unduplicated Members Receiving Service Total Number of Services (Hour) Hour Per Client Receiving Service Total Number of Services (Hour) Hour Per Client Receiving Service Total Dollar Amount for Service(e) Focup Psychotherapy CPT: 98853, 90785 Total Number of Services (Hour) Hour Per Client Receiving Service Total Dollar Amount for Service(e) Smoking and Tobacco - Counseling Visits CPT: 99466, 99407, 00436, 60437,89475, 59453 Total Number of Unduplicated Members Receiving Service	ND Under 18 ND Under 18	ND 18-20 ND 18-20 ND	21-64 ND Ouarter 2 21-64 ND Ouarter 2 21-64 ND Ouarter 2 21-64 ND Ouarter 2 Ouarter 3 Ouarter 3	ND 65+ ND 65+ ND	S T	O NND O O O O O O O O O O O O O O O O O
Family Psychotherapy CPT: 90846, 90847 Total Number of Unduplicated Members Receiving Service Total Number of Services (Hour) Hour Per Client Receiving Service Total Dollar Amount for Service(s) Functional Family Therapy CPT: 90846-HK, 90847-HK Total Number of Unduplicated Members Receiving Service Total Number of Services (Hour) Hour Per Client Receiving Service Total Dollar Amount for Service(s) Group Psychotherapy CPT: 90854, 90876 Group Psychotherapy CPT: 90853, 90785 Total Number of Unduplicated Members Receiving Service Total Number of Services (Hour) Hour Per Client Receiving Service Total Number of Services (Hour) Hour Per Client Receiving Service Total Number of Services (Hour) Hour Per Client Receiving Service Total Dollar Amount for Service(s) Smoking and Tobacco - Counselling Visits CPT: 99406, 99407, 60436, 60437,80975, 59453 Total Number of Unduplicated Members Receiving Service Total Number of Services (Hour)	ND Under 18 ND Under 18 Under 18 Under 18	ND 18-20 ND 18-20 ND 18-20 ND	Quarter 2 21-64 ND Quarter 2 21-64 ND Quarter 2 21-64 ND Quarter 2 21-64 21-64	ND	S T	O NND O O NND O O O O
Family Psychotherapy CPT: 98846, 99847 Total Number of Unduplicated Members Receiving Service Total Number of Sarvices (Hour) Hour Per Client Receiving Service Total Dollar Amount for Service(e) Functional Family Therapy CPT: 98846-HK, 98847-HK Total Number of Unduplicated Members Receiving Service Total Number of Services (Hour) Hour Per Client Receiving Service Total Number of Services (Hour) Hour Per Client Receiving Service Total Dollar Amount for Service(e) Focup Psychotherapy CPT: 98853, 90785 Total Number of Services (Hour) Hour Per Client Receiving Service Total Dollar Amount for Service(e) Smoking and Tobacco - Counseling Visits CPT: 99466, 99407, 00436, 60437,89475, 59453 Total Number of Unduplicated Members Receiving Service	ND Under 18 ND Under 18 Under 18 Under 18	ND 18-20 ND 18-20 ND 18-20 ND	Quarter 2 21-64 ND Quarter 2 21-64 ND Quarter 2 21-64 ND Quarter 2 21-64 21-64	ND	S T	O NND O O O O O O O O O O O O O O O O O
Family Psychotherapy CPT: 90846, 90847 Total Number of Unduplicated Members Receiving Service Total Number of Services (Hour) Hour Per Client Receiving Service Total Dollar Amount for Service(s) Functional Family Therapy CPT: 9086-HK, 90847-HK Total Number of Unduplicated Members Receiving Service Total Number of Unduplicated Members Receiving Service Total Number of Unduplicated Members Receiving Service Total Dollar Amount for Service(s) Group Psychotherapy CPT: 90853, 90785 Total Number of Unduplicated Members Receiving Service Total Number of Services (Hour) Hour Per Client Receiving Service Total Dollar Amount for Service(s) Senoking and Tobacco. Councelling Visits CPT: 99406, 99407. G0436. G0437. 89475. Senoking and Tobacco. Councelling Visits CPT: 99406, 99407. G0436. G0437. 89078. 89453 CPT: 99406. 99407. G0436. G0437. 89078. 89453 Total Number of Services (Hour) Hour Per Client Receiving Service Total Dollar Amount for Service(s)	ND Under 18 ND Under 18 Under 18 Under 18	ND 18-20 ND 18-20 ND 18-20 ND	21-64 ND Quarter 2 21-64 ND Quarter 2 21-64 ND Quarter 2 21-64 ND ND Quarter 2 21-64	ND	S T	O NND O O O O O O O O O O O O O O O O O
Family Psychotherapy CPT: 98846, 99847 Total Number of Unduplicated Members Receiving Service Total Number of Services (Hour) Hour Per Client Receiving Service Total Dollar Amount for Service(e) Total Dollar Amount for Service(e) Functional Family Therapy CPT: 99846-HK, 99847-HK Total Number of Unduplicated Members Receiving Service Total Number of Services (Hour) Hour Per Client Receiving Service Total Number of Services (Hour) Hour Per Client Receiving Service Group Psychotherapy CPT: 99858, 99785 Total Number of Unduplicated Members Receiving Service Total Number of Services (Hour) Hour Per Client Receiving Service Total Number of Services (Hour) Hour Per Client Receiving Service Total Number of Unduplicated Members Receiving Service Total Number of Receiving Service Total Number of Receiving Service Total Number of Receiving Service Total Dollar Amount for Service(e)	ND Under 18 Under 18 Under 18 ND Under 18	ND 18-20 ND 18-20 ND ND ND ND	21-64 ND Ouarter 2 21-64 ND Ouarter 2 21-64 ND Ouarter 2 21-64 ND Ouarter 2 21-64 Ouarter 2 Ouarter 2 Ouarter 2 Ouarter 2 Ouarter 2 Ouarter 2	ND 65+ ND 65+ ND 65+ ND	T T	O NO O O O O O O O O O O O O O O O O O
Family Psychotherapy CPT: 90846, 90847 Total Number of Unduplicated Members Receiving Service Total Number of Services (Hour) Hour Per Client Receiving Service Total Dollar Amount for Service(s) Functional Family Therapy CPT: 90846-Mtx, 90847-Mtx Total Number of Unduplicated Members Receiving Service Total Number of Unduplicated Members Receiving Service Total Number of Services (Hour) Hour Per Client Receiving Service Total Dollar Amount for Service(s) Group Psychotherapy CPT: 90853, 9075 GPT: 90853, 9075 Total Number of Unduplicated Members Receiving Service Total Number of Unduplicated Members Receiving Service Total Number of Services (Hour) Hour Per Client Receiving Service Total Number of Services (Hour) Hour Per Client Receiving Service Total Dollar Amount for Service(s) Smoking and Tobacco - Counselling Visits CPT: 99466, 99407, 60437, 90975, 39453 Total Number of Unduplicated Members Receiving Service Total Number of Unduplicated Members Receiving Service Total Number of Unduplicated Members Receiving Service Total Number of Receiving Service Total Dollar Amount for Service(s) Multiple Family Group Psychotherapy CPT: 90849	ND Under 18 ND Under 18 Under 18 Under 18	ND 18-20 ND 18-20 ND 18-20 ND	21-64 ND Quarter 2 21-64 ND Quarter 2 21-64 ND Quarter 2 21-64 ND ND Quarter 2 21-64	ND	T T	O NND O O O O O O O O O O O O O O O O O
Family Psychotherapy CPT: 98846, 99847 Total Number of Unduplicated Members Receiving Service Total Number of Services (Hour) Hour Per Client Receiving Service Total Dollar Amount for Service(e) Total Dollar Amount for Service(e) Functional Family Therapy CPT: 99846-HK, 99847-HK Total Number of Unduplicated Members Receiving Service Total Number of Services (Hour) Hour Per Client Receiving Service Total Number of Services (Hour) Hour Per Client Receiving Service Total Number of Services (Hour) Hour Per Client Receiving Service Total Dollar Amount for Service(e) Group Psychotherapy CPT: 99853, 90785 Total Number of Services (Hour) Hour Per Client Receiving Service Total Number of Services (Hour) Hour Per Client Receiving Service Total Dollar Amount for Service(s) Smoking and Tobacco - Counselling Visits CPT: 99406, 99407, 09436, 09437, 89475, 89453 Total Number of Unduplicated Members Receiving Service Total Number of Unduplicated Members Receiving Service Total Number of Unduplicated Members Receiving Service Total Number of Receiving Service Total Number of Receiving Service Total Dollar Amount for Service(e) Multiple Family Group Psychotherapy CPT: 98849	ND Under 18 Under 18 Under 18 ND Under 18	ND 18-20 ND 18-20 ND ND ND ND	21-64 ND Ouarter 2 21-64 ND Ouarter 2 21-64 ND Ouarter 2 21-64 ND Ouarter 2 21-64 Ouarter 2 Ouarter 2 Ouarter 2 Ouarter 2 Ouarter 2 Ouarter 2	ND 65+ ND 65+ ND 65+ ND	S T	O NO O O O O O O O O O O O O O O O O O
Family Psychotherapy CPT: 90846, 90847 Total Number of Unduplicated Members Receiving Service Total Number of Services (Hour) Hour Per Client Receiving Service Total Dollar Amount for Service(s) Functional Family Therapy CPT: 90846-HK, 90827-HK Total Number of Services (Hour) Hour Per Client Receiving Service Total Number of Services (Hour) Hour Per Client Receiving Service Total Dollar Amount for Service(s) Group Psychotherapy CPT: 90853, 90785 Total Number of Unduplicated Members Receiving Service Total Dollar Amount for Service(s) Smoking and Tobacco - Counselling Visits CPT: 99466, 99407, 60437, 99075, 39453 Total Number of Unduplicated Members Receiving Service Total Number of Unduplicated Members Receiving Service Total Number of Receiving Service Total Dollar Amount for Service(s) Multiple Family Group Psychotherapy CPT: 90849 Total Number of Services (Hour)	ND Under 18 ND Under 18 ND Under 18 Under 18	ND 18-20 ND 18-20 ND 18-20 ND 18-20 ND ND	Quarter 2 21-64 ND Quarter 2 21-64 ND Quarter 2 21-64 ND Quarter 2 21-64 ND Quarter 2 21-64 Quarter 2 21-64	ND	S T	O ND O O O O O O O O O O O O O O O O O O
Family Psychotherapy CPT: 98846, 99847 Total Number of Unduplicated Members Receiving Service Total Number of Services (Hour) Hour Per Client Receiving Service Total Dollar Amount for Service(e) Total Dollar Amount for Service(e) Functional Family Therapy CPT: 99846-HK, 99847-HK Total Number of Unduplicated Members Receiving Service Total Number of Services (Hour) Hour Per Client Receiving Service Total Number of Services (Hour) Hour Per Client Receiving Service Total Number of Services (Hour) Hour Per Client Receiving Service Total Dollar Amount for Service(e) Group Psychotherapy CPT: 99853, 90785 Total Number of Services (Hour) Hour Per Client Receiving Service Total Number of Services (Hour) Hour Per Client Receiving Service Total Dollar Amount for Service(s) Smoking and Tobacco - Counselling Visits CPT: 99406, 99407, 09436, 09437, 89475, 89453 Total Number of Unduplicated Members Receiving Service Total Number of Unduplicated Members Receiving Service Total Number of Unduplicated Members Receiving Service Total Number of Receiving Service Total Number of Receiving Service Total Dollar Amount for Service(e) Multiple Family Group Psychotherapy CPT: 98849	ND Under 18 Under 18 Under 18 ND Under 18	ND 18-20 ND 18-20 ND ND ND ND	21-64 ND Ouarter 2 21-64 ND Ouarter 2 21-64 ND Ouarter 2 21-64 ND Ouarter 2 21-64 Ouarter 2 Ouarter 2 Ouarter 2 Ouarter 2 Ouarter 2 Ouarter 2	ND 65+ ND 65+ ND 65+ ND	S T	O NND O O O O O O O O O O O O O O O O O



Reporting Period MCO Name						
Report Run Date						
Please note all available CPT, HCPCS, CDT, Revenue and Services Codes are provided in the instructions for this						
Pharmacological Management - PSR	s тер		Quarter 3			
CPT: 90863-U8 HCPC: H2010-U8	Under 18	18-20	21-64	65+	To	otal
Total Number of Unduplicated Members Receiving Service				•		
Total Number of Services (Hour)						0
Hour Per Client Receiving Service	ND	ND	ND	ND	N	ND
Total Dollar Amount for Service(s)					\$	0
Individual Psychotherapy - non-PSR			Quarter 3			
CPT: 90832, 90833, 90834, 90836, 90837, 90838	Under 18	18-20	21-64	65+	To	otal
Total Number of Unduplicated Members Receiving Service			-			_
Total Number of Services (Hour) Hour Per Client Receiving Service	ND	ND	ND	ND		0 ND
	ND	IND	ND	IND	S	0
Total Dollar Amount for Service(s)					3	- 0
Methadone Maintenance			Quarter 3			
HCPC: H0001, H0020	Under 18	18-20	21-64	65+	To	otal
Total Number of Unduplicated Members Receiving Service	Olidor 10	10 20	2109	001		Jacon
Total Number of Services (Product)						0
Product Per Client Receiving Service	ND	ND	ND	ND		ND
Total Dollar Amount for Service(s)					\$	0
·						
Assessment of Aphasia w/ Interpretation & Report			Quarter 3			
CPT: 96105	Under 18	18-20	21-64	65+	To	otal
Total Number of Unduplicated Members Receiving Service						
Total Number of Services (Hour)		110		110		0
Hour Per Client Receiving Service	ND	ND	ND	ND		ND 0
Total Dollar Amount for Service(s)					\$	0
Developmental Testing w/Interpretation & Report by BH Provider			Quarter 3			
CPT: 96110, 96111	Under 18	18-20	21-64	65+	T/	otal
Total Number of Unduplicated Members Receiving Service	Under 18	10-20	21-04	65+	- 10	Jidi
Total Number of Services (Hour)						0
Hour Per Client Receiving Service	ND	ND	ND	ND	N	ND
Total Dollar Amount for Service(s)	112				S	0
Family Psychotherapy			Quarter 3			
CPT: 90846, 90847	Under 18	18-20	Quarter 3 21-64	65+	To	otal
CPT: 90846, 90847 Total Number of Unduplicated Members Receiving Service	Under 18	18-20		65+		
CPT: 90846, 90847 Total Number of Unduplicated Members Receiving Service Total Number of Services (Hour)			21-64			0
CPT: 90846, 90847 Total Number of Unduplicated Members Receiving Service Total Number of Services (Hour) Hour Per Client Receiving Service	Under 18	18-20 ND		65+ ND	N	0 ND
CPT: 90846, 90847 Total Number of Unduplicated Members Receiving Service Total Number of Services (Hour)			21-64			0
CPT: 90846, 90847 Total Number of Unduplicated Members Receiving Service Total Number of Services (Hour) Hour Per Client Receiving Service			21-64		N	0 ND
CPT: 90846, 90847 Total Number of Unduplicated Members Receiving Service Total Number of Services (Hour) Hour Per Client Receiving Service Total Dollar Amount for Service(s)			21-64 ND		N	0 ND
CPT: 90846, 90847 Total Number of Unduplicated Members Receiving Service Total Number of Services (Hour) Hour Per Clant Receiving Service Total Dollar Amount for Service(s) Functional Family Therapy	ND ND	ND	ND Quarter 3	ND	\$	0 ND 0
CPT: 98846, 99847 Total Number of Unduplicated Members Receiving Service Total Number of Services (Hour) Hour Per Client Receiving Service Total Dollar Amount for Service(s) Functional Family Therapy CPT: 98846-HK, 98847-HK			21-64 ND		\$	0 ND
CPT: 98846, 99847 Total Number of Unduplicated Members Receiving Service Total Number of Unduplicated Members Receiving Service Total Number of Services (Hour) Hour Per Client Receiving Service Total Dollar Amount for Service(s) Functional Family Therapy CPT: 99846-HK, 99847-HK Total Number of Unduplicated Members Receiving Service	ND ND	ND	ND Quarter 3	ND	\$ To	0 ND 0
CPT: 98846, 99847 Total Number of Unduplicated Members Receiving Service Total Number of Unduplicated Members Receiving Service Total Number of Services (Hour) Hour Per Client Receiving Service Total Dollar Amount for Service(s) Total Dollar Amount for Service(s) Functional Family Therapy CPT: 99864HK, 99847-HK Total Number of Unduplicated Members Receiving Service Total Number of Services (Hour)	ND ND	ND 18-20	21-64 ND Quarter 3 21-64	ND 65+	S To	0 ND 0
CPT: 98846, 99847 Total Number of Unduplicated Members Receiving Service Total Number of Unduplicated Members Receiving Service Total Number of Services (Hour) Hour Per Client Receiving Service Total Dollar Amount for Service(s) Functional Family Therapy CPT: 99846-HK, 99847-HK Total Number of Unduplicated Members Receiving Service	ND Under 18	ND	ND Quarter 3	ND	S To	0 ND 0
CPT: 90846, 90847 Total Number of Unduplicated Members Receiving Service Total Number of Unduplicated Members Receiving Service Total Number of Unduplicated Members Hour Per Client Receiving Service Total Dollar Amount for Service(s) Functional Family Therapy CPT: 90846-HK, 90847-HK Total Number of Unduplicated Members Receiving Service Total Number of Services (Hour) Hour Per Client Receiving Service	ND Under 18	ND 18-20	21-64 ND Quarter 3 21-64	ND 65+	S To	0 ND 0 Ootal 0
CPT: 90846, 90847 Total Number of Unduplicated Members Receiving Service Total Number of Unduplicated Members Receiving Service Total Number of Unduplicated Members Hour Per Cliant Receiving Service Total Dollar Annount for Service(s) Functional Family Therapy CPT: 90846-HK, 90847-HK Total Number of Unduplicated Members Receiving Service Total Number of Services (Hour) Hour Per Cliant Receiving Service Total Dollar Annount for Service(s)	ND Under 18	ND 18-20	21-64 ND Quarter 3 21-64 ND	ND 65+	S To	O ND O O O O O O O O O O O O O O O O O O
CPT: 98846, 99847 Total Number of Unduplicated Members Receiving Service Total Number of Unduplicated Members Receiving Service Total Number of Unduplicated Members Total Dollar Amount for Service(s) Functional Family Therapy CPT: 9884-HK, 99847-HK Total Number of Unduplicated Members Receiving Service Total Number of Unduplicated Members Receiving Service Total Number of Receiving Service Total Dollar Amount for Service(s) Group Psychotherapy	ND Under 18	ND 18-20 ND	21-64 ND Quarter 3 21-64 ND Ouarter 3	ND	To N	o ND O O O O O O O O O O O O O O O O O O
CPT: 98846, 99847 Total Number of Bervices (Hour) Hour Per Client Receiving Asrvice Total Number of Bervices (Hour) Hour Per Client Receiving Service Total Dollar Amount for Service(s) Functional Family Therapy CPT: 9886-HK: 99847-HK CPT: 9886-HK: 99847-HK Total Number of Unduplicated Members Receiving Service Total Dollar Amount for Service(s) Total Dollar Amount for Service(s) Group Psychotherapy CPT: 98853, 99785	ND Under 18	ND 18-20	21-64 ND Quarter 3 21-64 ND	ND 65+	To N	O ND O O O O O O O O O O O O O O O O O O
CPT: 90846, 90847 Total Number of Unduplicated Members Receiving Service Total Number of Unduplicated Members Receiving Service Total Number of Receiving Service Total Dollar Amount for Service(s) Functional Family Therapy CPT: 90846-HK, 90847-HK Total Number of Unduplicated Members Receiving Service Total Number of Services (Hour) Hour Per Client Receiving Service Total Dollar Amount for Service(s) Group Psychotherapy CPT: 90853, 90785	ND Under 18	ND 18-20 ND	21-64 ND Quarter 3 21-64 ND Ouarter 3	ND	To S	O O O O O O O O O O O O O O O O O O O
CPT: 98846, 99847 Total Number of Duduplicated Members Receiving Service Total Number of Duduplicated Members Receiving Service Total Number of Duduplicated Members Receiving Service Total Dotlar Amount for Service(s) Functional Family Therapy CPT: 99846-HK, 99847-HK Total Number of Duduplicated Members Receiving Service Total Number of Duduplicated Members Receiving Service Total Number of Services (Hour) Hybu Per Climat Receiving Service Total Dotlar Amount for Service(s) Group Psychotherapy CPT: 9983, 99785 Total Number of Unduplicated Members Receiving Service Total Number of Services (Four)	ND Under 18 ND Under 18	ND 18-20 ND 18-20	21-64 ND Ouarter 3 21-64 ND Ouarter 3 21-64 21-64 21-64	ND 65+	To S	O ND O O O O O O O O O O O O O O O O O O
CPT: 0846, 90847 Total Number of Unduplicated Members Receiving Service Total Number of Unduplicated Members Receiving Service Total Number of Unduplicated Members Total Dollar Amount for Service(s) Functional Family Therapy CPT: 0846-HK, 90847-HK Total Number of Unduplicated Members Receiving Service Total Number of Unduplicated Members Receiving Service Total Dollar Amount for Services (Hour) Hour Per Client Receiving Service Total Dollar Amount for Service(s) Group Psychotherapy CPT: 08853, 90785 Total Number of Unduplicated Members Receiving Service Total Number of Unduplicated Members Receiving Service Total Number of Unduplicated Members Receiving Service Total Number of Receiving Service Total Number of Receiving Service	ND Under 18	ND 18-20 ND	21-64 ND Quarter 3 21-64 ND Ouarter 3	ND	To S	O ND
CPT: 98846, 99847 Total Number of Duduplicated Members Receiving Service Total Number of Duduplicated Members Receiving Service Total Number of Duduplicated Members Receiving Service Total Dotlar Amount for Service(s) Functional Family Therapy CPT: 99846-HK, 99847-HK Total Number of Duduplicated Members Receiving Service Total Number of Duduplicated Members Receiving Service Total Number of Services (Hour) Hybu Per Climat Receiving Service Total Dotlar Amount for Service(s) Group Psychotherapy CPT: 9983, 99785 Total Number of Unduplicated Members Receiving Service Total Number of Services (Four)	ND Under 18 ND Under 18	ND 18-20 ND 18-20	21-64 ND Ouarter 3 21-64 ND Ouarter 3 21-64 21-64 21-64	ND 65+	To S	O ND O O O O O O O O O O O O O O O O O O
CPT: 0846, 90847 Total Number of Unduplicated Members Receiving Service Total Number of Unduplicated Members Receiving Service Total Number of Unduplicated Members Total Dollar Amount for Service(s) Functional Family Therapy CPT: 0846-HK, 90847-HK Total Number of Unduplicated Members Receiving Service Total Number of Unduplicated Members Receiving Service Total Dollar Amount for Services (Hour) Hour Per Client Receiving Service Total Dollar Amount for Service(s) Group Psychotherapy CPT: 08853, 90785 Total Number of Unduplicated Members Receiving Service Total Number of Unduplicated Members Receiving Service Total Number of Unduplicated Members Receiving Service Total Number of Receiving Service Total Number of Receiving Service	ND Under 18 ND Under 18	ND 18-20 ND 18-20	21-64 ND Ouarter 3 21-64 ND Ouarter 3 21-64 21-64 21-64	ND 65+	To S	O ND
CPT: 98846, 99847 Total Number of Bervices (Hour) Hour Per Client Receiving Service Total Number of Duduplicated Members Receiving Service Total Number of Duduplicated Members Receiving Service Total Dotlar Amount for Service(s) Functional Family Therapy CPT: 98846-HK, 99847-HK Total Number of Unduplicated Members Receiving Service Total Number of Unduplicated Members Receiving Service Total Number of Services (Hour) Hour Per Client Receiving Service Total Dotlar Amount for Service(s) Group Psychotherapy CPT: 9885, 9985 Total Number of Unduplicated Members Receiving Service Total Number of Services (Hour) Hour Per Client Receiving Service Total Number of Services (Hour) Hour Per Client Receiving Service Total Dotlar Amount for Service(s)	ND Under 18 ND Under 18	ND 18-20 ND 18-20	21-64 ND Ouarter 3 21-64 ND ND Quarter 3 21-64 ND ND	ND 65+	To S	O ND
CPT: 90846, 90847 Total Number of Unduplicated Members Receiving Service Total Number of Unduplicated Members Receiving Service Total Number of Unduplicated Members Receiving Service Total Dollar Amount for Service(s) Functional Family Therapy CPT: 90846-HK, 90847-HK Total Number of Unduplicated Members Receiving Service Total Number of Unduplicated Members Receiving Service Total Number of Services (Hour) Hour Per Client Receiving Service Total Dollar Amount for Service(s) Group Psychotherapy CPT: 90853, 90785 Total Number of Unduplicated Members Receiving Service Total Number of Unduplicated Members Receiving Service Total Number of Unduplicated Members Receiving Service Total Number of Receiving Service Total Dollar Amount for Service(s) Smoking and Tobacco - Counselling Visits	ND Under 18 ND Under 18 ND	ND 18-20 ND 18-20 ND	21-64 ND Ouarter 3 21-64 ND Ouarter 3 21-64 ND Ouarter 3 O	ND 65+ ND 65+ ND	S N S	O O O O O O O O O O O O O O O O O O O
CPT: 90846, 90847 Total Number of Duduplicated Members Receiving Service Total Number of Duduplicated Members Receiving Service Total Number of Duduplicated Members Receiving Service Total Dotlar Amount for Service(s) Functional Family Therapy CPT: 90846-HK, 90847-HK Total Number of Unduplicated Members Receiving Service Total Number of Unduplicated Members Receiving Service Total Number of Services (Hour) Hour Per Client Receiving Service Total Dotlar Amount for Service(s) Group Psychotherapy CPT: 90853, 90785 Total Number of Services (Hour) Hour Per Client Receiving Service Total Dumber of Services (Hour) Hour Per Client Receiving Service Total Dumber of Services (Hour) Hour Per Client Receiving Service Total Dotlar Amount for Service(s) Smoking and Tobacco - Counselling Visits CPT: 99466, 99407, 60436, 69437, 59075, 59453	ND Under 18 ND Under 18	ND 18-20 ND 18-20	21-64 ND Ouarter 3 21-64 ND ND Quarter 3 21-64 ND ND	ND 65+	S N S	O ND
CPT: 90846, 90847 Total Number of Unduplicated Members Receiving Service Total Number of Unduplicated Members Receiving Service Total Number of Unduplicated Members Receiving Hour Per Client Receiving Service Total Dollar Amount for Service(s) Functional Family Therapy CPT: 90846-HK, 90847-HK Total Number of Unduplicated Members Receiving Service Total Number of Unduplicated Members Receiving Service Total Dollar Amount for Services (Hour) Hour Per Client Receiving Service Total Dollar Amount for Service(s) Group Psychotherapy CPT: 90853, 90785 Total Number of Unduplicated Members Receiving Service Total Number of Unduplicated Members Receiving Service Total Number of Unduplicated Members Receiving Service Total Dollar Amount for Service(s) Smoking and Tobacco - Counselling Visits CPT: 99406, 99407, 60436, 60437,59975, 59453 Total Number of Unduplicated Members Receiving Service	ND Under 18 ND Under 18 ND	ND 18-20 ND 18-20 ND	21-64 ND Ouarter 3 21-64 ND Ouarter 3 21-64 ND Ouarter 3 O	ND 65+ ND 65+ ND	S S S S S S S S S S S S S S S S S S S	O ND
CPT: 90846, 90847 Total Number of Duduplicated Members Receiving Service Total Number of Duduplicated Members Receiving Service Total Number of Duduplicated Members Receiving Service Total Dotlar Amount for Service(s) Functional Family Therapy CPT: 90846-HK, 90847-HK Total Number of Unduplicated Members Receiving Service Total Number of Unduplicated Members Receiving Service Total Number of Services (Hour) Hour Per Client Receiving Service Total Dotlar Amount for Service(s) Group Psychotherapy CPT: 90853, 90785 Total Number of Services (Hour) Hour Per Client Receiving Service Total Dumber of Services (Hour) Hour Per Client Receiving Service Total Dumber of Services (Hour) Hour Per Client Receiving Service Total Dotlar Amount for Service(s) Smoking and Tobacco - Counselling Visits CPT: 99466, 99407, 60436, 69437, 59075, 59453	ND Under 18 ND Under 18 ND	ND 18-20 ND 18-20 ND	21-64 ND Ouarter 3 21-64 ND Ouarter 3 21-64 ND Ouarter 3 O	ND 65+ ND 65+ ND	S To	O O O O O O O O O O O O O O O O O O O
CPT: 90846, 90847 Total Number of Unduplicated Members Receiving Service Total Number of Unduplicated Members Receiving Service Total Number of Unduplicated Members Receiving Service Total Dollar Amount for Service(s) Functional Family Therapy CPT: 90846-HK, 90847-HK Total Number of Unduplicated Members Receiving Service Total Number of Unduplicated Members Receiving Service Total Number of Services (Hour) Hour Per Client Receiving Service Total Dollar Amount for Service(s) Group Psychotherapy CPT: 90853 908785 Client Monther of Services (Hour) Hour Per Client Receiving Service Total Dollar Amount for Service(s) Smoking and Tobacco - Counselling Visits CPT: 99468, 99407, 60436, 60437,89075, 59453 Total Number of Unduplicated Members Receiving Service Total Dollar Amount for Service(s)	ND Under 18 ND Under 18 ND Under 18 Under 18	ND 18-20 ND 18-20 ND 18-20 ND	Quarter 3	ND	S To	O ND O NAID NAID O NAID NAID O NAID NAID O NAID NAID NAID NAID NAID NAID NAID NAID
CPT: 98846, 98847 Total Number of Dirudpicisated Members Receiving Service Total Number of Dirudpicisated Members Receiving Service Total Number of Dirudpicisated Members Receiving Service Total Dollar Amount for Service(s) Functional Family Therapy CPT: 98846-HK, 90847-HK Total Number of Unduplicated Members Receiving Service Total Number of Unduplicated Members Receiving Service Total Dollar Amount for Services (Hour) Hour Per Client Receiving Service Total Dollar Amount for Service(s) Group Psychotherapy CPT: 98853, 90755 Total Number of Unduplicated Members Receiving Service Total Number of Unduplicated Members Receiving Service Total Number of Unduplicated Members Receiving Service Total Number of Hondulicated Members Receiving Service Total Dollar Amount for Service(s) Smoking and Tobacco - Counselling Visits CPT: 99406, 99407, 60436, 60437,89075, 58453 Total Number of Unduplicated Members Receiving Service	ND Under 18 ND Under 18 ND Under 18 Under 18	ND 18-20 ND 18-20 ND 18-20 ND	Quarter 3	ND	To S S S S S S S S S S S S S S S S S S S	O O O O O O O O O O O O O O O O O O O
CPT: 98846, 98847 Total Number of Duduplicated Members Receiving Service Total Number of Duduplicated Members Receiving Service Total Number of Duduplicated Members Receiving Service Total Dollar Amount for Service(s) Functional Family Therapy CPT: 98846-HK, 99847-HK Total Number of Unduplicated Members Receiving Service Total Number of Huduplicated Members Receiving Service Total Dollar Amount for Services (Hour) Hour Per Clims Receiving Service Total Dollar Amount for Service(s) Group Psychotherapy CPT: 9883, 90783 Total Number of Unduplicated Members Receiving Service Total Dollar Amount for Service(s) Total Number of Services (Hour) Hour Per Clims Receiving Service Total Number of Services (Service) Total Number of Services (Hour) Hour Per Clims Receiving Service Total Dollar Amount for Service(s)	ND Under 18 ND Under 18 ND Under 18 Under 18	ND 18-20 ND 18-20 ND 18-20 ND	Quarter 3 21-64 ND Quarter 3 21-64 ND Quarter 3 21-64 ND Quarter 3 21-64 ND ND	ND	To S S S S S S S S S S S S S S S S S S S	O O O O O O O O O O O O O O O O O O O
CPT: 98846, 99847 Total Number of Bervices (Hour) Hour Per Client Receiving Service Total Number of Drudpictated Members Receiving Service Total Dollar Amount for Service(s) Functional Family Therapy CPT: 98846-MK, 99847-MK CPT: 98846-MK, 99847-MK Total Number of Unduplicated Members Receiving Service Total Number of Unduplicated Members Receiving Service Total Dollar Amount for Service(s) Floor Per Client Receiving Service Total Dollar Amount for Service(s) Group Psychotherapy CPT: 9885, 99785 Total Number of Unduplicated Members Receiving Service Total Number of Services (Hour) Hour Per Client Receiving Service Total Number of Services (Hour) Hour Per Client Receiving Service Total Dollar Amount for Service(s) Smoking and Tobacco - Counselling Visits CPT: 98466, 98407, 00436, 00437,58075, 59453 Total Number of Drudpiclated Members Receiving Service Total Number of Drudpiclated Members Receiving Service Total Dollar Amount for Service(s) Smoking and Tobacco - Counselling Visits CPT: 98466, 98407, 00436, 00437,58075, 59453 Total Number of Bervices (Hour) Total Dollar Amount for Service(s)	ND Under 18 Under 18 ND Under 18 ND Under 18	ND 18-20 ND 18-20 ND ND ND	21-64 ND Ouarter 3 21-64 ND Quarter 3 21-64 ND Quarter 3 21-64 ND Quarter 3 Quarter 3	ND 65+ ND 65+ ND 65+ ND	To No. 10	O O O O O O O O O O O O O O O O O O O
CPT: 98846, 98847 Total Number of Duduplicated Members Receiving Service Total Number of Duduplicated Members Receiving Service Total Number of Duduplicated Members Receiving Service Total Dollar Amount for Service(s) Functional Family Therapy CPT: 98846-HK, 98847-HK Total Number of Unduplicated Members Receiving Service Total Number of Hundpicated Members Receiving Service Total Number of Receiving Service Total Dollar Amount for Service(s) Group Psychotherapy CPT: 9883, 90785 Total Number of Unduplicated Members Receiving Service Total Number of Services (Hour) Hyou Per Climat Receiving Service Total Dollar Amount for Service(s) Smoking and Tobacco - Counselling Visits CPT: 99469, 9907, 09436, 69437-89075, 89453 Total Number of Services (Hour) Hour Per Climat Receiving Service Total Dollar Amount for Service(s) Multiple Family Group Psychotherapy CPT: 98469 9849	ND Under 18 ND Under 18 ND Under 18 Under 18	ND 18-20 ND 18-20 ND 18-20 ND	Quarter 3 21-64 ND Quarter 3 21-64 ND Quarter 3 21-64 ND Quarter 3 21-64 ND ND	ND	To No. 10	O O O O O O O O O O O O O O O O O O O
CPT: 98846, 99847 Total Number of Unduplicated Members Receiving Service Total Number of Unduplicated Members Receiving Service Total Number of Unduplicated Members Receiving Service Total Dollar Amount for Service(s) Functional Family Therapy CPT: 98846-HK, 90847-HK CPT: 98846-HK, 90847-HK Total Number of Unduplicated Members Receiving Service Total Number of Unduplicated Members Receiving Service Total Number of Devices (Hour) Hou Per Client Receiving Service) Group Psychotherapy CPT: 9885, 99785 Total Number of Unduplicated Members Receiving Service Total Number of Services (Hour) Hour Per Client Receiving Service Total Number of Services (Hour) Hour Per Client Receiving Service Total Dollar Amount for Service(s) Smoking and Tobacco - Counselling Visits CPT: 99466, 99407, 60436, 60437,59075, 59453 Total Number of Services (Hour) Hour Per Client Receiving Service Total Number of Services (Hour) Hour Per Client Receiving Service Total Number of Services (Hour) Hour Per Client Receiving Service Total Number of Services (Hour) Hour Per Client Receiving Service Total Number of Services (Hour) Hour Per Client Receiving Service Total Number of Services (Hour) Hour Per Client Receiving Service Total Number of Services (Hour) Hour Per Client Receiving Service Total Number of Unduplicated Members Receiving Service Total Number of Unduplicated Members Receiving Service	ND Under 18 Under 18 ND Under 18 ND Under 18	ND 18-20 ND 18-20 ND ND ND	21-64 ND Ouarter 3 21-64 ND Quarter 3 21-64 ND Quarter 3 21-64 ND Quarter 3 Quarter 3	ND 65+ ND 65+ ND 65+ ND	To No. 10	O NO
CPT: 98846, 99847 Total Number of Unduplicated Members Receiving Service Total Number of Unduplicated Members Receiving Service Total Number of Unduplicated Members Receiving Service Total Dollar Amount for Service(s) Functional Family Therapy CPT: 98846-HK, 98847-HK Total Number of Unduplicated Members Receiving Service Total Number of Unduplicated Members Receiving Service Total Number of Unduplicated Members Receiving Service Total Dollar Amount for Service(s) Group Psychotherapy CPT: 98853, 99785 CPT: 98853, 99785 CPT: 98853, 99785 Total Number of Unduplicated Members Receiving Service Total Number of Unduplicated Members Receiving Service Total Number of Services (Hour) Hour Per Client Receiving Service Total Dollar Amount for Service(s) Smoking and Tobacco - Counselling Visits CPT: 99846, 99947, 69436, 69437, 59975, 588453 Total Number of Unduplicated Members Receiving Service Total Dollar Amount for Service(s) Smoking and Tobacco - Counselling Visits CPT: 99846, 99947, 69436, 69437, 59975, 588453 Total Number of Unduplicated Members Receiving Service Total Dollar Amount for Service(s) Multiple Family Group Psychotherapy CPT: 98846, 9847069 Service (Food) Total Number of Unduplicated Members Receiving Service Total Number of Services (Hour) Hour Per Client Receiving Service Total Number of Services (Hour) Multiple Family Group Psychotherapy CPT: 98846, 984706 Services (Hour) Total Number of Services (Hour) Multiple Family Group Psychotherapy CPT: 98846, 984706 Services (Hour) Total Number of Unduplicated Members Receiving Service Total Number of Services (Hour)	ND Under 18 ND Under 18 ND Under 18 ND Under 18	ND 18-20 ND 18-20 ND 18-20 ND 18-20 ND ND 18-20 ND ND ND 18-20 ND	Quarter 3 21-64 ND Quarter 3 21-64 ND Quarter 3 21-64 ND Quarter 3 21-64 ND Quarter 3 21-64 Quarter 3 21-64	ND	TG TG TG TG TG TG TG TG	0 ND ND ND ND ND ND ND N
CPT: 98846, 99847 Total Number of Unduplicated Members Receiving Service Total Number of Unduplicated Members Receiving Service Total Number of Unduplicated Members Receiving Service Total Dollar Amount for Service(s) Functional Family Therapy CPT: 98846-HK, 90847-HK CPT: 98846-HK, 90847-HK Total Number of Unduplicated Members Receiving Service Total Number of Unduplicated Members Receiving Service Total Number of Devices (Hour) Hou Per Client Receiving Service) Group Psychotherapy CPT: 9885, 99785 Total Number of Unduplicated Members Receiving Service Total Number of Services (Hour) Hour Per Client Receiving Service Total Number of Services (Hour) Hour Per Client Receiving Service Total Dollar Amount for Service(s) Smoking and Tobacco - Counselling Visits CPT: 99466, 99407, 60436, 60437,59075, 59453 Total Number of Services (Hour) Hour Per Client Receiving Service Total Number of Services (Hour) Hour Per Client Receiving Service Total Number of Services (Hour) Hour Per Client Receiving Service Total Number of Services (Hour) Hour Per Client Receiving Service Total Number of Services (Hour) Hour Per Client Receiving Service Total Number of Services (Hour) Hour Per Client Receiving Service Total Number of Services (Hour) Hour Per Client Receiving Service Total Number of Unduplicated Members Receiving Service Total Number of Unduplicated Members Receiving Service	ND Under 18 Under 18 ND Under 18 ND Under 18	ND 18-20 ND 18-20 ND ND ND	21-64 ND Ouarter 3 21-64 ND Quarter 3 21-64 ND Quarter 3 21-64 ND Quarter 3 Quarter 3	ND 65+ ND 65+ ND 65+ ND	TG TG TG TG TG TG TG TG	O ND O ND O ND



Reporting Period						
Reporting Period MCO Name						
Report Run Date						
Please note all available CPT, HCPCS, CDT, Revenue and Services Codes are provided in the instructions for this re						
Pharmacological Management - PSR	ib		Quarter 4			
CPT: 90863-U8 HCPC: H2010-U8	Under 18	18-20	21-64	65+	To	xal
Total Number of Unduplicated Members Receiving Service				***		
Total Number of Services (Hour)						0
Hour Per Client Receiving Service	ND	ND	ND	ND	N	ID.
Total Dollar Amount for Service(s)					\$	0
Individual Psychotherapy - non-PSR			Quarter 4			
CPT: 90832, 90833, 90834, 90836, 90837, 90838	Under 18	18-20	21-64	65+	To	val
Total Number of Unduplicated Members Receiving Service	Under 18	10-20	21-04	65+	10	Adl
Total Number of Services (Hour)					(0
Hour Per Client Receiving Service	ND	ND	ND	ND	N	ID.
Total Dollar Amount for Service(s)					\$	0
las and a second			Overden 4			
Methadone Maintenance			Quarter 4			
HCPC: H0001, H0020 Total Number of Unduplicated Members Receiving Service	Under 18	18-20	21-64	65+	То	xai
Total Number of Unduplicated Members Receiving Service Total Number of Services (Product)	+		+		-	0
Product Per Client Receiving Service	ND	ND	ND	ND	N	
Total Dollar Amount for Service(s)	.40	.ND	.40	IND	S	0
Assessment of Aphasia w/ Interpretation & Report			Quarter 4			
CPT: 96105	Under 18	18-20	21-64	65+	To	otal
Total Number of Unduplicated Members Receiving Service						
Total Number of Services (Hour) Hour Per Client Receiving Service	ND	ND	ND	ND		0 ID
Total Dollar Amount for Service(s)	ND	ND	ND	NU	ę N	0
Total bonar Amount for Service(s)					ş	0
Developmental Testing w/Interpretation & Report by BH Provider			Quarter 4			
CPT: 96110, 96111	Under 18	18-20	21-64	65+	To	tal
Total Number of Unduplicated Members Receiving Service						
Total Number of Services (Hour)					(0
Hour Per Client Receiving Service	ND	ND	ND	ND	N	
Total Dollar Amount for Service(s)						0
Total Bondi Amount for Got Flot(s)	-		+		ų.	
Trade Contact Prince (10 Con 1900)	1		-		9	
			Quarter 4		,	
Family Psychotherapy	Under 18	18-20	Quarter 4 21-64	65+	To	ntal
	Under 18	18-20	Quarter 4 21-64	65+	То	otal
Family Psychotherapy (PT: 90846, 90847			21-64		(0
Family Psychotherapy CPT: 9846, 99847 TOtal Number of Unduplicated Members Receiving Service Total Number of Services (Hour) Hour Per Client Receiving Service	Under 18	18-20 ND		65+ ND	(0 ID
Family Psychotherapy CPT: 90846, 90847 Total Number of Unduplicated Members Receiving Service Total Number of Services (Hour)			21-64		(0
Family Psychotherapy CPT: 9846, 99847 TOtal Number of Unduplicated Members Receiving Service Total Number of Services (Hour) Hour Per Client Receiving Service			21-64		(0 ID
Family Psychotherapy CPT: 90846, 90847 Total Number of Unduplicated Members Receiving Service Total Number of Services (Hour) Hour Per Client Receiving Service Total Dollar Amount for Service(s)			21-64 ND		(0 ID
Family Psychotherapy CPT: 90846, 90847 Total Number of Unduplicated Members Receiving Service Total Number of Services (Hour) Hour Per Client Receiving Service Total Dollar Amount for Service(s) Functional Family Therapy	ND ND	ND	ND Quarter 4	ND	N \$	0 ID 0
Family Psychotherapy CPT: 90846, 90847 Total Number of Unduplicated Members Receiving Service Total Number of Sarvices (Hour) Hour Per Client Receiving Service Total Dollar Amount for Service(s) Functional Family Therapy CPT: 90846-HK, 90847-HK			21-64 ND		(0 ID 0
Family Psychotherapy CPT: 90846, 90847 Total Number of Unduplicated Members Receiving Service Total Number of Services (Hour) Hour Per Client Receiving Service Total Dollar Amount for Service(s) Functional Family Therapy CPT: 90846-HK, 90847-HK Total Number of Unduplicated Members Receiving Service	ND ND	ND	ND Quarter 4	ND	\$ To	0 ID 0
Family Psychotherapy CPT: 90846, 90847 Total Number of Unduplicated Members Receiving Service Total Number of Services (Hour) Hour Per Client Receiving Service Total Deliar Annount for Service(s) Functional Family Therapy CPT: 90846-HK, 90847-HK Total Number of Unduplicated Members Receiving Service Total Number of Services (Hour) Hour Per Client Receiving Service	ND ND	ND	ND Quarter 4	ND	\$ To	0 ID 0 Ootal Oo Ootal Oo
Family Psychotherapy CPT: 90846, 90847 Total Number of Unduplicated Members Receiving Service Total Number of Sarvices (Hour) Hour Per Client Receiving Service Total Dollar Amount for Service(s) Functional Family Therapy CPT: 90846-HK, 90847-HK Total Number of Unduplicated Members Receiving Service Total Number of Sarvices (Hour)	ND Under 18	ND 18-20	21-64 ND Quarter 4 21-64	ND 65+	S To	0 ID 0
Family Psychotherapy CPT: 90846, 90847 Total Number of Unduplicated Members Receiving Service Total Number of Services (Hour) Hour Per Client Receiving Service Total Deliar Annount for Service(s) Functional Family Therapy CPT: 90846-HK, 90847-HK Total Number of Unduplicated Members Receiving Service Total Number of Services (Hour) Hour Per Client Receiving Service	ND Under 18	ND 18-20	21-64 ND Quarter 4 21-64	ND 65+	S To	0 ID 0 Ootal Oo Ootal Oo
Family Psychotherapy CPT: 90846, 90847 Total Number of Unduplicated Members Receiving Service Total Number of Sarvices (Hour) Hour Per Client Receiving Service Total Dollar Amount for Service(s) Functional Family Therapy CPT: 90846-HK, 90847-HK Total Number of Unduplicated Members Receiving Service Total Number of Sarvices (Hour) Hour Per Client Receiving Service Total Dollar Amount for Service(s)	ND Under 18	ND 18-20	21-64 ND Quarter 4 21-64 ND	ND 65+	S To	0 ID 0 Ootal Oo Ootal Oo
Family Psychotherapy CPT: 98846, 99847 Total Number of Unduplicated Members Receiving Service Total Number of Services (Hour) Hour Per Client Receiving Service Total Dollar Amount for Service(s) Functional Family Therapy CPT: 9864-HK, 98847-HK Total Number of Unduplicated Members Receiving Service Total Dollar Amount for Service(s) Total Dollar Amount for Service(s) Group Psychotherapy Group Psychotherapy	ND Under 18	ND 18-20 ND	21-64 ND Quarter 4 21-64 ND Ouarter 4	ND 65+	To (O ID O O O O O O O O O O O O O O O O O O
Family Psychotherapy CPT: 90846, 90847 Total Number of Unduplicated Members Receiving Service Total Number of Sarvices (Hour) Hour Per Client Receiving Service Total Dollar Amount for Service(s) Functional Family Therapy CPT: 90846-HK, 90847-HK Total Number of Unduplicated Members Receiving Service Total Number of Sarvices (Hour) Hour Per Client Receiving Service Total Dollar Amount for Service(s) Group Psychotherapy CPT: 90853, 90785	ND Under 18	ND 18-20	21-64 ND Quarter 4 21-64 ND	ND 65+	S To	O ID O O O O O O O O O O O O O O O O O O
Family Psychotherapy CPT: 98846, 99847 Total Number of Unduplicated Members Receiving Service Total Number of Services (Hour) Hour Per Client Receiving Service Total Dollar Annount for Service(s) Functional Family Therapy CPT: 99846-HK, 09827-HK Total Number of Services (Hour) Hour Per Client Receiving Service Total Number of Services (Hour) Hour Per Client Receiving Service Total Dollar Annount for Service(s) Group Psychotherapy CPT: 98853, 90785 Total Number of Unduplicated Members Receiving Service Total Dollar Annount for Service(s)	ND Under 18	ND 18-20 ND	21-64 ND Quarter 4 21-64 ND Ouarter 4	ND 65+	To (O O O O O O O O O O O O O O O O O O O
Family Psychotherapy CPT: 9846, 9847 Total Number of Unduplicated Members Receiving Service Total Number of Services (Hour) Hour Per Client Receiving Service Total Delar Anount for Service(e) Functional Family Therapy CPT: 9846-HK, 9847-HK Total Number of Unduplicated Members Receiving Service Total Number of Services (Hour) Hour Per Client Receiving Service Total Number of Unduplicated Members Receiving Service Total Number of Receiving Service	ND Under 18	ND 18-20 ND	21-64 ND Quarter 4 21-64 ND Ouarter 4	ND 65+	To N S	O HD O O O O O O O O O O O O O O O O O O
Family Psychotherapy CPT: 90846, 90847 Total Number of Unduplicated Members Receiving Service Total Number of Sarvices (Hour) Hour Per Client Receiving Service Total Dollar Amount for Service(s) Functional Family Therapy CPT: 90846-HK, 90847-HK Total Number of Unduplicated Members Receiving Service Total Number of Sarvices (Hour) Hour Per Client Receiving Service Total Dollar Amount for Service(s) Group Psychotherapy CPT: 90853, 90785 Total Number of Unduplicated Members Receiving Service Total Number of Sarvices Total Sarvices (Hour) Group Psychotherapy CPT: 90853, 90785 Total Number of Sarvices (Hour)	ND Under 18	ND 18-20 ND 18-20	21-64 ND Ouarter 4 21-64 ND Ouarter 4 21-64 21-64	ND 65+	To N S	O 4D O O O O O O O O O O O O O O O O O O
Family Psychotherapy CPT: 9846, 99847 Total Number of Unduplicated Members Receiving Service Total Number of Services (Hour) Hour Per Client Receiving Service Total Delar Anount for Service(e) Functional Family Therapy CPT: 90846-HK, 90847-HK Total Number of Unduplicated Members Receiving Service Total Number of Services (Hour) Hour Per Client Receiving Service Total Number of Unduplicated Members Receiving Service Total Number of Receiving Service	ND Under 18	ND 18-20 ND 18-20	21-64 ND Ouarter 4 21-64 ND Ouarter 4 21-64 21-64	ND 65+	To N S	0
Earnily Psychotherapy CPT: 90846, 90847 Total Number of Unduplicated Members Receiving Service Total Number of Sarvices (Hour) Hour Per Client Receiving Service Total Dollar Amount for Service(s) Functional Family Therapy CPT: 90846-HK, 90847-HK Total Number of Unduplicated Members Receiving Service Total Number of Sarvices (Hour) Hour Per Client Receiving Service Total Dollar Amount for Service(s) Group Psychotherapy CPT: 90853, 90785 Total Number of Unduplicated Members Receiving Service Total Number of Sarvices (Hour) Hour Per Client Receiving Service Total Number of Sarvices (Hour) Hour Per Client Receiving Service Total Number of Sarvices (Hour) Hour Per Client Receiving Service Total Dollar Amount for Service(s)	ND Under 18	ND 18-20 ND 18-20	21-64 ND Ouarter 4 21-64 ND Ouarter 4 21-64 ND ND ND ND	ND 65+	To N S	O HD O O O O O O O O O O O O O O O O O O
Family Psychotherapy CPT: 9846, 9847 Total Number of Unduplicated Members Receiving Service Total Number of Services (Hour) Hour Per Client Receiving Service Total Delar Anount for Service(e) Functional Family Therapy CPT: 9846-HK, 9847-HK Total Number of Unduplicated Members Receiving Service Total Number of Services (Hour) Hour Per Client Receiving Service Total Number of Unduplicated Members Receiving Service Total Number of Unduplicated Members Receiving Service Total Number of Unduplicated Members Receiving Service Total Delar Anount for Services(e) Group Psychotherapy CPT: 9863, 99785 Total Number of Unduplicated Members Receiving Service Total Number of Receiving Service Total Number of Receiving Service Total Number of Receiving Service Total Delar Receiving Service Total Delar Anount for Service(e) Smoking and Tobacco - Counseling Visits	ND Under 18 Under 18 Under 18 Under 18	ND 18-20 ND 18-20 ND	21-64 ND Quarter 4 21-64 ND Quarter 4 21-64 ND Quarter 4 21-64 ND Quarter 4	ND 65+ ND 65+	To () S	0 O O O O O O O O O O O O O O O O O O O
Family Psychotherapy CPT: 90846, 90847 Total Number of Unduplicated Members Receiving Service Total Number of Sarvices (Hour) Hour Per Client Receiving Service Total Dollar Amount for Service(s) Functional Family Therapy CPT: 90846-HK, 90847-HK Total Number of Unduplicated Members Receiving Service Total Number of Sarvices (Hour) Hour Per Client Receiving Service Total Dollar Amount for Service(s) Group Psychotherapy CPT: 90853, 90785 Total Number of Unduplicated Members Receiving Service Total Number of Sarvices (Hour) Hour Per Client Receiving Service Total Number of Sarvices (Hour) Hour Per Client Receiving Service Total Number of Sarvices (Hour) Hour Per Client Receiving Service Total Number of Sarvices (Hour) Hour Per Client Receiving Service Total Dollar Amount for Service(s)	ND Under 18	ND 18-20 ND 18-20	21-64 ND Ouarter 4 21-64 ND Ouarter 4 21-64 ND ND ND ND	ND 65+	To N S	0 O O O O O O O O O O O O O O O O O O O
Family Psychotherapy CPT: 9846, 9847 Total Number of Unduplicated Members Receiving Service Total Number of Sarvices (Hour) Hour Per Client Receiving Service Total Dollar Amount for Service(e) Functional Family Therapy CPT: 9846-HK, 9847-HK Total Number of Unduplicated Members Receiving Service Total Number of Services (Hour) Hour Per Client Receiving Service Total Number of Unduplicated Members Receiving Service Total Number of Unduplicated Members Receiving Service Total Dollar Amount for Services(s) Group Psychotherapy CPT: 9883, 99785 Total Number of Unduplicated Members Receiving Service Total Number of Unduplicated Members Receiving Service Total Number of Receiving Service Total Number of Receiving Service Total Dollar Amount for Service(e) Smoking and Tobacco - Counseling Visits CPT: 99466, 99407, 00436, 60437,89075, 59453 Total Number of Unduplicated Members Receiving Service	ND Under 18 Under 18 Under 18 Under 18	ND 18-20 ND 18-20 ND	21-64 ND Quarter 4 21-64 ND Quarter 4 21-64 ND Quarter 4 21-64 ND Quarter 4	ND 65+ ND 65+	To () S	O O O O O O O O O O O O O O O O O O O
Family Psychotherapy CPT: 90846, 90847 Total Number of Unduplicated Members Receiving Service Total Number of Sarvices (Hour) Hour Per Client Receiving Service Total Dollar Amount for Service(s) Functional Family Therapy CPT: 90846-HK, 90847-HK Total Number of Unduplicated Members Receiving Service Total Number of Sarvices (Hour) Hour Per Client Receiving Service Total Dollar Amount for Service(s) Group Psychotherapy CPT: 90854, 90876 Group Psychotherapy CPT: 90853, 90785 Total Number of Unduplicated Members Receiving Service Total Number of Sarvices (Hour) Hour Per Client Receiving Service Total Number of Sarvices (Hour) Hour Per Client Receiving Service Total Number of Sarvices (Hour) Hour Per Client Receiving Service Total Dollar Amount for Service(s) Smoking and Tobacco - Counselling Visits CPT: 99406, 99407, 60436, 60437,89075, 59453 Total Number of Unduplicated Members Receiving Service Total Number of Services (Hour)	ND Under 18 ND Under 18 Under 18 Under 18	ND 18-20 ND 18-20 ND 18-20 ND	Quarter 4 21-64 ND Quarter 4 21-64 ND Quarter 4 21-64 ND Quarter 4 21-64	ND 65+ ND 65+	To (N S)	O O O O O O O O O O O O O O O O O O O
Family Psychotherapy CPT: 9846, 9847 Total Number of Unduplicitated Members Receiving Service Total Number of Sarvices (Hour) Hour Per Client Receiving Service Total Dollar Amount for Service(s) Functional Family Therapy CPT: 9846-HK, 9847-HK Total Number of Unduplicated Members Receiving Service Total Number of Services (Hour) Hour Per Client Receiving Service Total Number of Services (Hour) Hour Per Client Receiving Service Total Dollar Amount for Service(s) Group Psychotherapy CPT: 9863, 90785 Total Number of Services (Hour) Hour Per Client Receiving Service Total Dollar Amount for Service(s) Smoking and Tobacco - Counseling Visits CPT: 99466, 99407, 00436, 60437,89475, 59453 Total Number of Unduplicated Members Receiving Service	ND Under 18 Under 18 Under 18 Under 18	ND 18-20 ND 18-20 ND	21-64 ND Quarter 4 21-64 ND Quarter 4 21-64 ND Quarter 4 21-64 ND Ouarter 4	ND 65+ ND 65+	To (N S)	O D D D D D D D D D D D D D D D D D D D
Family Psychotherapy CPT: 90846, 90847 Total Number of Unduplicated Members Receiving Service Total Number of Sarvices (Hour) Hour Per Client Receiving Service Total Dollar Amount for Service(s) Functional Family Therapy CPT: 90846-HK, 90847-HK Total Number of Unduplicated Members Receiving Service Total Number of Sarvices (Hour) Hour Per Client Receiving Service Total Dollar Amount for Service(s) Group Psychotherapy CPT: 90854, 90876 Group Psychotherapy CPT: 90853, 90785 Total Number of Unduplicated Members Receiving Service Total Number of Sarvices (Hour) Hour Per Client Receiving Service Total Number of Sarvices (Hour) Hour Per Client Receiving Service Total Number of Sarvices (Hour) Hour Per Client Receiving Service Total Dollar Amount for Service(s) Smoking and Tobacco - Counselling Visits CPT: 99406, 99407, 60436, 60437,89075, 59453 Total Number of Unduplicated Members Receiving Service Total Number of Services (Hour)	ND Under 18 ND Under 18 Under 18 Under 18	ND 18-20 ND 18-20 ND 18-20 ND	Quarter 4 21-64 ND Quarter 4 21-64 ND Quarter 4 21-64 ND Quarter 4 21-64	ND 65+ ND 65+	To () N	O O O O O O O O O O O O O O O O O O O
Family Psychotherapy CPT: 90846, 90847 Total Number of Unduplicated Members Receiving Service Total Number of Services (Hour) Hour Per Client Receiving Service Total Dollar Amount for Service(s) Functional Family Therapy CPT: 90846-HK, 90847-HK Total Number of Unduplicated Members Receiving Service Total Number of Unduplicated Members Receiving Service Total Number of Unduplicated Members Receiving Service Total Dollar Amount for Service(s) Group Psychotherapy CPT: 90853, 90785 Total Number of Unduplicated Members Receiving Service Total Number of Services (Hour) Hour Per Client Receiving Service Total Dollar Amount for Service(s) Senoking and Totacco. Councelling Visits CPT: 99406, 99407. G0436. G0437. S9075. S9453 CPT: 99406, 99407. G0436. G0437. S9075. S9453 CPT: S9406. 99407. G0436. G0437. S9076. S9767. Hour Per Client Receiving Service Total Dollar Amount for Service(s)	ND Under 18 ND Under 18 Under 18 Under 18	ND 18-20 ND 18-20 ND 18-20	21-64 ND Quarter 4 21-64 ND Quarter 4 21-64 ND Quarter 4 21-64 ND ND Quarter 4	ND 65+ ND 65+	To () N	O O O O O O O O O O O O O O O O O O O
Family Psychotherapy CPT: 98846, 99847 Total Number of Unduplicated Members Receiving Service Total Number of Services (Hour) Hour Per Client Receiving Service Total Dollar Amount for Service(s) Total Dollar Amount for Service(s) Functional Family Therapy CPT: 99846-HK, 99847-HK Total Number of Unduplicated Members Receiving Service Total Number of Services (Hour) Hour Per Client Receiving Service Total Number of Services (Hour) Hour Per Client Receiving Service Total Dollar Amount for Service(s) Group Psychotherapy CPT: 9885, 90785 Total Number of Unduplicated Members Receiving Service Total Number of Services (Hour) Hour Per Client Receiving Service Total Number of Services (Hour) Hour Per Client Receiving Service Total Number of Unduplicated Members Receiving Service Total Number of Receiving Service Total Number of Receiving Service Total Number of Receiving Service Total Dollar Amount for Service(s)	ND Under 18 Under 18 ND Under 18 ND ND Under 18	ND 18-20 ND 18-20 ND ND ND ND	21-64 ND	ND	To N S To C C S N S	O III
Family Psychotherapy CPT: 90846, 90847 Total Number of Unduplicated Members Receiving Service Total Number of Services (Hour) Hour Per Client Receiving Service Total Dollar Amount for Service(s) Functional Family Therapy CPT: 90846-HK, 90847-HK Total Number of Unduplicated Members Receiving Service Total Number of Unduplicated Members Receiving Service Total Number of Services (Hour) Hour Per Client Receiving Service Total Dollar Amount for Service(s) Group Psychotherapy CPT: 90853, 9075 GPT 1081 Member of Unduplicated Members Receiving Service Total Number of Unduplicated Members Receiving Service Total Number of Unduplicated Members Receiving Service Total Number of Services (Hour) Hour Per Client Receiving Service Total Number of Unduplicated Members Receiving Service Total Dollar Amount for Service(s) Smoking and Tobacco - Counselling Visits CPT: 99466, 99407, 60437, 59975, 59453 Total Number of Unduplicated Members Receiving Service Total Number of Unduplicated Members Receiving Service Total Number of Unduplicated Members Receiving Service Total Number of Receiving Service Total Dollar Amount for Service(s) Multiple Family Group Psychotherapy CPT: 9848	ND Under 18 ND Under 18 Under 18 Under 18	ND 18-20 ND 18-20 ND 18-20	21-64 ND Quarter 4 21-64 ND Quarter 4 21-64 ND Quarter 4 21-64 ND ND Quarter 4	ND 65+ ND 65+	To () N	O III
Family Psychotherapy CPT: 98846, 99847 Total Number of Unduplicated Members Receiving Service Total Number of Services (Hour) Hour Per Client Receiving Service Total Dollar Amount for Service(s) Total Dollar Amount for Service(s) Functional Family Therapy CPT: 98846-HK, 98847-HK Total Number of Services (Hour) Hour Per Client Receiving Service Total Number of Services (Hour) Hour Per Client Receiving Service Total Number of Services (Hour) Hour Per Client Receiving Service Total Dollar Amount for Service(s) Group Psychotherapy CPT: 9885, 90785 Total Number of Services (Hour) Hour Per Client Receiving Service Total Number of Services (Hour) Hour Per Client Receiving Service Total Number of Unduplicated Members Receiving Service Total Dollar Amount for Service(s) Smoking and Tobacco - Counselling Visits CPT: 9896, 99407, 09498, 09447, 89478, 59458 Total Number of Unduplicated Members Receiving Service Total Number of Unduplicated Members Receiving Service Total Number of Unduplicated Members Receiving Service Total Number of Receiving Service Total Number of Receiving Service Total Dollar Amount for Service(s) Multiple Family Group Psychotherapy CPT: 98849	ND Under 18 Under 18 ND Under 18 ND ND Under 18	ND 18-20 ND 18-20 ND ND ND ND	21-64 ND	ND	To N S S S S S S S S S S S S S S S S S S	O HO
Family Psychotherapy CPT: 90846, 90847 Total Number of Unduplicated Members Receiving Service Total Number of Services (Hour) Hour Per Client Receiving Service Total Dollar Amount for Service(s) Functional Family Therapy CPT: 90846-HK, 90847-HK Total Number of Services (Hour) Hour Per Client Receiving Service Total Number of Services (Hour) Hour Per Client Receiving Service Total Dollar Amount for Service(s) Group Psychotherapy CPT: 90853, 90785 Total Number of Unduplicated Members Receiving Service Total Number of Unduplicated Members Receiving Service Total Number of Unduplicated Members Receiving Service Total Number of Members Receiving Service Total Number of Receiving Service Total Number of Unduplicated Members Receiving Service Total Dollar Amount for Service(s) Smoking and Tobacco - Counselling Visits CPT: 99466, 99407, 60437, 59975, 59453 Total Number of Unduplicated Members Receiving Service Total Number of Unduplicated Members Receiving Service Total Number of Receiving Service Total Dollar Amount for Service(s) Multiple Family Group Psychotherapy CPT: 90849 Total Number of Services (Hour)	ND Under 18 ND Under 18 ND Under 18 ND Under 18	ND 18-20 ND 18-20 ND 18-20 ND 18-20 ND ND	Quarter 4 21-64 ND Quarter 4 21-64 ND Quarter 4 21-64 ND Quarter 4 21-64 ND Quarter 4 21-64	ND	To To To Control of the Control of t	0
Family Psychotherapy CPT: 98846, 99847 Total Number of Unduplicated Members Receiving Service Total Number of Services (Hour) Hour Per Client Receiving Service Total Dollar Amount for Service(s) Total Dollar Amount for Service(s) Functional Family Therapy CPT: 98846-HK, 98847-HK Total Number of Services (Hour) Hour Per Client Receiving Service Total Number of Services (Hour) Hour Per Client Receiving Service Total Number of Services (Hour) Hour Per Client Receiving Service Total Dollar Amount for Service(s) Group Psychotherapy CPT: 9885, 90785 Total Number of Services (Hour) Hour Per Client Receiving Service Total Number of Services (Hour) Hour Per Client Receiving Service Total Number of Unduplicated Members Receiving Service Total Dollar Amount for Service(s) Smoking and Tobacco - Counselling Visits CPT: 9896, 99407, 09498, 09447, 89478, 59458 Total Number of Unduplicated Members Receiving Service Total Number of Unduplicated Members Receiving Service Total Number of Unduplicated Members Receiving Service Total Number of Receiving Service Total Number of Receiving Service Total Dollar Amount for Service(s) Multiple Family Group Psychotherapy CPT: 98849	ND Under 18 Under 18 ND Under 18 ND ND Under 18	ND 18-20 ND 18-20 ND ND ND ND	21-64 ND	ND	To To To Control of the Control of t	O III O III O III O III O III O III O IIII O IIII O IIII O IIII O IIII O III O III O III O IIII O III



Reporting Period														
MCO Name														
Report Run Date														
Please note all available CPT, HCPCS, CDT, Revenue and Services Codes are provided in the instructions for this re	өр													
Pharmacological Management - PSR							Y						Total	
CPT: 90863-U8 HCPC: H2010-U8		Under 18			18-20		21	-64		65+			Total	
Total Number of Unduplicated Members Receiving Service		0			0)		0			0	
Total Number of Services (Hour) Hour Per Client Receiving Service		ND ND			ND ND		N		_	ND ND			ND	
Total Dollar Amount for Service(s)	s	IND	0	٥.	IND	0	\$	0	\$	IND	0	s	IND	0
Total Dollar Allount for Service(a)	ų.		- 0	Ÿ		- 0	Ÿ		Ψ		- 0	ų.		- 0
Individual Psychotherapy - non-PSR							Y	TD						
CPT: 90832, 90833, 90834, 90836, 90837, 90838		Under 18			18-20		21	-64		65+			Total	
Total Number of Unduplicated Members Receiving Service														
Total Number of Services (Hour)		0			0)		0			0	
Hour Per Client Receiving Service		ND			ND		N			ND			ND	
Total Dollar Amount for Service(s)	\$		0	\$		0	\$	C	\$		0	\$		0
Made day Maladaya							V	TD						
Methadone Maintenance HCPC: H0001, H0020		Under 18			18-20		21			65+			Total	
Total Number of Unduplicated Members Receiving Service		United 18			10-20		21	-04		03+			i Utdi	
Total Number of Ondupicated Members Receiving Service Total Number of Services (Product)		0			0)		0			0	
Product Per Client Receiving Service		ND			ND		N			ND			ND	
Total Dollar Amount for Service(s)	\$		0	\$		0	\$		\$		0	\$		0
Assessment of Aphasia w/ Interpretation & Report							Y							
CPT: 96105		Under 18			18-20		21	-64		65+			Total	
Total Number of Unduplicated Members Receiving Service														
Total Number of Services (Hour)		0			0					0			0	
Hour Per Client Receiving Service		ND			ND		N			ND			ND	
Total Dollar Amount for Service(s)	\$		0	\$		0	\$	C	\$		0	\$		0
Developmental Testing w/Interpretation & Report by BH Provider							Y	TD.						
	_	Under 18			18-20		21			65+			Total	
CPT: 96110, 96111		Under 18			18-20		21	64		65+			Total	
Total Number of Unduplicated Members Receiving Service Total Number of Services (Hour)		0			0			1		0			0	
Hour Per Client Receiving Service		ND ND			ND ND		N	D.		ND.			ND ND	
Total Dollar Amount for Service(s)	S	IND	0	s	IND	0	s	0	s	IND	0	S	ND	0
Total Delia: Alliedia in Colline(g)							·							_
Family Psychotherapy							Y							
CPT: 90846, 90847		Under 18			18-20		21	64		65+			Total	
Total Number of Unduplicated Members Receiving Service														
Total Number of Services (Hour)		0			0					0			0	
Hour Per Client Receiving Service Total Dollar Amount for Service(s)		ND	n		ND	0	N	D C		ND	0		ND	0
I total Dollar Amount for Service(s)	\$		U	\$		U	\$		- 3		U	3		U
Functional Family Therapy							Y	TD						
CPT: 90846-HK, 90847-HK		Under 18			18-20		21	-64		65+			Total	
Total Number of Unduplicated Members Receiving Service														
Total Number of Services (Hour)		0			0)		0			0	
Hour Per Client Receiving Service		ND			ND		N			ND			ND	
Total Dollar Amount for Service(s)	\$		0	\$		0	S	C	\$		0	\$		0
				¥			*							
							<u> </u>							
Owner Provident Association								TD.						
Group Psychotherapy		He des 45			40.00		Y			05			Total	_
CPT: 90853, 90785		Under 18			18-20		Y 21			65+			Total	
CPT: 90853, 90785 Total Number of Unduplicated Members Receiving Service							21	64						
CPT: 90853, 90785 Total Number of Unduplicated Members Receiving Service Total Number of Services (Hour)		0			0		21	·64)		0			0	
CPT: 90853, 90785 Total Number of Unduplicated Members Receiving Service Total Number of Services (Hour) Hour Per Client Receiving Service			0	9		0	21	64 D			0	9		0
CPT: 90853, 90785 Total Number of Unduplicated Members Receiving Service Total Number of Services (Hour)	\$	0	0	\$	0	0	21	·64)	\$	0	0	\$	0	0
CPT: 90853, 90785 Total Number of Unduplicated Members Receiving Service Total Number of Services (Hour) Hour Per Client Receiving Service	\$	0	0	\$	0	0	21	64 D	\$	0	0	\$	0	0
CPT: 98853, 90785 Total Number of Unduplicated Members Receiving Service Total Number of Services (Hour) Hour Per Client Receiving Service Total Dollar Amount for Service(s) Smoking and Tobacco - Counseling Visits	\$	0 ND	0	\$	0 ND	0	21 N \$	0 D C	\$	0 ND	0	\$	0 ND	0
CPT: 90853, 90785 Total Number of Unduplicated Members Receiving Service Total Number of Services (Hour) Hour Per Client Receiving Service Total Dollar Amount for Service(s)	\$	0	0	\$	0	0	21 N	0 D C	\$	0	0	\$	0	0
CPT: 90853, 90785 Total Number of Unduplicated Members Receiving Service Total Number of Services (Hour) Hour Per Client Receiving Service Total Dollar Amount for Service(s) Smoking and Tobacco - Counselling Visits CPT: 99406, 99407, 60436, 60437,80975, 59453 Total Number of Unduplicated Members Receiving Service	\$	0 ND	0	\$	0 ND	0	21 N \$	D C	\$	0 ND	0	\$	0 ND	0
CPT: 90853, 90785 Total Number of Unduplicated Members Receiving Service Total Number of Services (Hour) Hour Per Client Receiving Service Total Dollar Amount for Service(s) Smoking and Tobacco - Counseling Visits CPT: 99406, 99407, 60436, 60437,59075, 59453 Total Number of Unduplicated Members Receiving Service Total Number of Unduplicated Members Receiving Service Total Number of Services (Hour)	\$	0 ND Under 18	0	\$	0 ND 18-20	0	21 N \$	0 D C C C C C C C C C C C C C C C C C C	\$	0 ND 65+	0	\$	0 ND Total	0
CPT: 98853, 90785 Total Number of Indudicated Members Receiving Service Total Number of Services (Hour) Hour Per Client Receiving Service Total Dollar Amount for Service(s) Smoking and Tobacco - Counselling Visits CPT: 99406, 99407, 60436, 60437,89075, 59453 Total Number of Undudicated Members Receiving Service Total Number of Services (Hour) Hour Per Client Receiving Service	\$	0 ND	0	s	0 ND		21 N \$	0 D C C C C C C C C C C C C C C C C C C		0 ND	0	\$	0 ND	0
CPT: 90853, 90785 Total Number of Unduplicated Members Receiving Service Total Number of Services (Hour) Hour Per Client Receiving Service Total Dollar Amount for Service(s) Smoking and Tobacco - Counseling Visits CPT: 99406, 99407, 60436, 60437,59075, 59453 Total Number of Unduplicated Members Receiving Service Total Number of Unduplicated Members Receiving Service Total Number of Services (Hour)	\$	0 ND Under 18	0	\$	0 ND 18-20	0	21 N \$	0 D C C C C C C C C C C C C C C C C C C		0 ND 65+	0	\$	0 ND Total	0
CPT: 90853, 90785 Total Number of Services (Hour) Total Number of Services (Hour) Hour Per Clein Receiving Service Total Dollar Amount for Service(s) Smoking and Tobacco - Counseling Visits CPT: 99406, 99407, 60436, 60437,89075, 59453 Total Number of Unduplicated Members Receiving Service Total Number of Services (Hour) Hour Per Clein Receiving Service	\$	0 ND Under 18	0	\$	0 ND 18-20		21 N \$	0 D C C C C C C C C C C C C C C C C C C		0 ND 65+	0	\$	0 ND Total	0
CPT: 98853, 90785 Total Number of Unduplicated Members Receiving Service Total Number of Services (Hour) Hour Per Client Receiving Service Total Dollar Amount for Service(s) Smoking and Tobacco - Counselling Visits CPT: 99406, 99407, G0496, G0437,S9075, S9453 Total Number of Unduplicated Members Receiving Service Total Number of Services (Hour) Hour Per Client Receiving Service Total Dollar Amount for Service(s)	\$	0 ND Under 18	0	\$	0 ND 18-20		21. N \$ Y 21.	0 C C C C C C C C C C C C C C C C C C C		0 ND 65+	0	\$	0 ND Total	0
CPT: 98853, 90785 Total Number of Services (Hour) Total Number of Services (Hour) Hour Per Client Receiving Service Total Dollar Amount for Service(s) Smoking and Tobacco - Counseling Visits CPT: 99406, 99407, 60436, 60437,59075, 59453 Total Number of Unduplicated Members Receiving Service Total Number of Services (Hour) Hour Per Client Receiving Service Total Dollar Amount for Service(s) Multiple Family Group Psychotherapy	\$	0 ND Under 18	0	\$	0 ND 18-20 0 ND		21. \$	0.664 0.00 0.00 0.00 0.00 0.00 0.00 0.00		0 ND 65+ 0 ND	0	\$	O ND Total O ND	0
CPT: 90853, 90785 Total Number of Unduplicated Members Receiving Service Total Number of Services (Hour) Hour Per Client Receiving Service Total Dollar Amount for Service(s) Smoking and Tobacco - Counselling Visits CPT: 99406, 99407, 69436, 69437,99075, 59453 Total Number of Unduplicated Members Receiving Service Total Visits Receiving Service Total Visits Receiving Service Total Dollar Amount for Service(s) Multiple Family Group Psychotherapy CPT: 90499	\$	0 ND Under 18	0	\$	0 ND 18-20		21. N \$ Y 21.	0.664 0.00 0.00 0.00 0.00 0.00 0.00 0.00		0 ND 65+	0	\$	0 ND Total	0
CPT: 90853, 90785 Total Number of Indudicated Members Receiving Service Total Number of Services (Hour) Hour Per Client Receiving Service Total Dollar Amount for Service(s) Smoking and Tobacco - Counselling Visits CPT: 99406, 99407, 60436, 60437,89075, 59453 Total Number of Unduplicated Members Receiving Service Total Number of Services (Hour) Hour Per Client Receiving Service Total Dollar Amount for Service(s) Multiple Family Group Psychotherapy CPT: 90849 Total Number of Unduplicated Members Receiving Service	\$	0 ND Under 18 0 ND	0	\$	0 ND 18-20 0 ND		21 N S Y 21 N S	D C C C C C C C C C C C C C C C C C C C		0 ND 65+ 0 ND	0	\$	O ND Total Total Total	0
CPT: 98853, 90785 Total Number of Unduplicated Members Receiving Service Total Number of Services (Hour) Hour Per Cleint Receiving Service Total Dollar Amount for Service(s) Smoking and Tobacco - Counselling Visits CPT: 98406, 99407, 60436, 60437,80475, 59453 Total Number of Unduplicated Members Receiving Service Total Visits Receiving Service Total Visits Receiving Service Total Sumber of Services (Hour) Multiple Family Group Psychotherapy CPT: 98489 Total Number of Unduplicated Members Receiving Service Total Number of Service (Hour)	\$	0 ND Under 18 0 ND Under 18	0	\$	0 ND 18-20 0 ND		21 N S Y' 21 N S	0 0 0 0 0 0 0 0 0 0 0 0 0 0 0 0 0 0 0		0 ND 65+ 0 ND	0	\$	Total Total Total Total	0
CPT: 90833, 90785 Total Number of Undudiciated Members Receiving Service Total Number of Services (Hour) Hour Per Clein Receiving Service Total Dollar Amount for Service(s) Smoking and Tobacco - Counselling Visits CPT: 99406, 99407, 60436, 60437,89075, 59453 Total Number of Undudicated Members Receiving Service Total Number of Services (Hour) Hour Per Clein Receiving Service Total Dollar Amount for Service(s) Multiple Family Group Psychotherapy CPT: 90849 Total Number of Undudicated Members Receiving Service	\$	0 ND Under 18 0 ND	0	\$	0 ND 18-20 0 ND		21 N S Y 21 N S	0 0 0 0 0 0 0 0 0 0 0 0 0 0 0 0 0 0 0	\$	0 ND 65+ 0 ND	0	\$	O ND Total Total Total	0



March Marc	Reporting Period		through			
Page Section Content Content	MCO Name					
Necrosports for Prych Ober 17 15-20 15-51 15-20 15-51 15-20 15-51 15-20 15-51 15-20 15-51 15-20 15-2	Report Run Date				l	
Necrosports for Prych Ober 17 15-20 15-51 15-20 15-51 15-20 15-51 15-20 15-51 15-20 15-51 15-20 15-2	Please note all available CPT, HCPCS, CDT, Revenue and Services Codes are provided in the instructions for t					
Test Author of Lincolnic Received Received 100 1	Narcosynthesis for Psych. Diag.TX					
Total Number of Genome (Sections)		Under 18	18-20	21-64	65+	Total
Section Proc. Control Researces Services NO	Total Number of Unduplicated Members Receiving Service					_
Teal Date Amend for Service(s)		ND	ND	ND	ND	
Numeroscientations Steam of Interpretation & Report Usual or 18	Total Dollar Amount for Service(s)	ND	ND	ND	IND	
CFT: 9415 19-20 21-64 66- Total 19-20 21-64 66- Total 19-20 19-2				*	,	1
CFT: 9415 19-20 21-64 66- Total 19-20 21-64 66- Total 19-20 19-2						
Tigot Participated Characterist Participated Participate	Neurobehavioral Status w/ Interpretation & Report					
Test Internal and Internal	Under 18	18-20	21-64	65+	I otal	
No						0
Instrument Processing of Testing of Peterpretation & Report CPT: 9818,9819 CPT: 9818,	Hour Per Client Receiving Service	ND	ND	ND	ND	
CFF. Self. 9, 9619 15-20 21-64 65- Tose 15-20 21-64 65-	Total Dollar Amount for Service(s)					\$ 0
CFF. Self. 9, 9619 15-20 21-64 65- Tose 15-20 21-64 65-						
CFF. Self. 9, 9619 15-20 21-64 65- Tose 15-20 21-64 65-	Neuronsychological Testing w/ Interpretation & Report			Quarter 1		
Total Number of Service(s)	CPT: 96118, 96119	Under 18	18-20		65+	Total
	Total Number of Unduplicated Members Receiving Service					
Neuroexchological Testins of Interpretation & Report Debter 18 18-20 27-64 65+ Total Total Total Number of Ministry (Services Product) NO NO NO NO NO NO NO N		ND	ND	ND	ND	
CPT: 9612-96159, 96151	Total Dollar Alliquit for Service(s)					\$ 0
CPT: 9612-96159, 96151						
Total Number of Excels (Product) Total Number of Excels (Product) NO	Neuropsychological Testing w/ Interpretation & Report					
Total Number of Service (Product) NO	CPT: 96120, 96150, 96151	Under 18	18-20	21-64	65+	Total
Product Per Clear Receiving Service(s)				1		0
Total Delar Amount for Service(s) S 0	Product Per Client Receiving Service	ND	ND	ND	ND	
Under 18	Total Dollar Amount for Service(s)					
Under 18						
Under 18				0		
Total Number of Unduralizated Members Receiving Services		Hodor 19	10.20		ee.	Total
Total Number of Services (Hour)		Ulidel 18	10-20	21-04	65+	Total
						0
Office/Outpatient Visits for Evinces Output		ND	ND	ND	ND	
CPT:98021,99202,99203,99204,99205,99214,99212,99213,99214,99215	Total Dollar Amount for Service(s)					\$ 0
CPT:98021,99202,99203,99204,99205,99214,99212,99213,99214,99215						
Total Number of Environis (Hour) Total Number of Services (Hour) ND	Office/Outpatient Visits for Evaluation & Management					
Total Number of Services (Hour) ND	CPT: 99201, 99202, 99203, 99204, 99205, 99211, 99212, 99213, 99214, 99215	Under 18	18-20	21-64	65+	Total
How Per Client Receiving Service ND						_
Total Dollar Amount for Service(s) S	Total Number of Services (Hour) Hour Day Client Peophing Senice	ND	ND	ND	ND	
Pharmacological Management Quarter 1		ND ND	ND	ND	IND	
CPT: 98863 HCPC: 142010					•	
CPT: 98863 HCPC: 142010						
Total Number of Undurplicated Members Receiving Service		Hodor 10	10.20		ee.	Total
Total Number of Services (Hour) ND	Total Number of Undunlicated Members Receiving Service	Ulidel 18	10-20	21-04	65+	Total
Total Dollar Amount for Service(s) S						0
Preparation of Report Quarter 1	Hour Per Client Receiving Service	ND	ND	ND	ND	
CPT: 98888	Total Dollar Amount for Service(s)					\$ 0
CPT: 98888						
CPT: 98888	Preparation of Report			Quarter 1		
Total Number of Services (Product) ND	CPT: 90889	Under 18	18-20		65+	Total
Product Per Client Receiving Service ND	Total Number of Unduplicated Members Receiving Service					
Total Dollar Amount for Service(s) S	Total Number of Services (Product)	ND	ND	ND	ND	
Prolonged Physician Service with Direct Patient Contact Quarter 1	Total Pollar Amount for Service(s)	ND	IND	ND	ND	
CPT: 99354, 9935, 99356, 993						ų o
CPT: 99354, 9935, 99356, 993						
Total Number of Unduplicated Members Receiving Service						
Total Number of Services (Hour) ND						
Hour Per Client Receiving Service ND	CPT: 99354, 99355, 99356, 99357	Under 18	18-20		65+	Total
Total Dollar Amount for Service(s) S 0	CPT: 99354, 99355, 99356, 99357 Total Number of Unduplicated Members Receiving Service	Under 18	18-20		65+	
CPT: 96101, 96102, 96103 Under 18 18:20 21:64 65+ Total Total Number of Unduplicated Members Receiving Service Image: 100 modes of the control of	CPT: 99354, 99355, 99356, 99357 Total Number of Unduplicated Members Receiving Service Total Number of Services (Hour)			21-64		0 ND
CPT: 96101, 96102, 96103 Under 18 18:20 21:64 65+ Total Total Number of Unduplicated Members Receiving Service Image: 100 cm Total Number of Services (Hour) Image: 100 cm ND ND<	CPT: 99354, 99355, 99355, 99355. Total Number of Unduplicated Members Receiving Service Total Number of Services (Hour) Hour Per Client Receiving Service			21-64		0 ND
CPT: 96101, 96102, 96103 Under 18 18:20 21:64 65+ Total Total Number of Unduplicated Members Receiving Service Image: 100 cm Total Number of Services (Hour) Image: 100 cm ND ND<	CPT: 99354, 99355, 99355, 99355. Total Number of Unduplicated Members Receiving Service Total Number of Services (Hour) Hour Per Client Receiving Service			21-64		0 ND
Total Number of Unduplicated Members Receiving Service	CPT: 99354, 99356, 99356, 99357 Total Number of Unduplicated Members Receiving Service Total Number of Services (Hour) Hour Per Client Receiving Service Total Dollar Amount for Service(s)			21-64 ND		0 ND
Total Number of Services (Hour) 0 Hour Per Client Receiving Service ND ND ND ND	CPT: 98935, 9935, 9935, 9935, 9935 Total Number of Undurlicated Members Receiving Service Total Number of Services (Hour) Hour Per Client Receiving Service Total Dollar Amount for Service(s) Psychological Testing w/ Interpretation & Report (Hourly) CPT: 96101, 96102, 96103	ND	ND	21-64 ND Quarter 1	ND	0 ND \$ 0
	CPT: 99354, 99356, 99356, 99357 Total Number of Unduplicated Members Receiving Service Total Number of Unduplicated Members Receiving Service Total Number of Services (Hour) Hour Per Client Receiving Service Total Dollar Amount for Service(s) Psychological Testing w/ Interpretation & Report (Hourly) CPT: 96101, 96102, 96103 Total Number of Unduplicated Members Receiving Service	ND	ND	21-64 ND Quarter 1	ND	0 ND \$ 0
Total Dotal Alliquit (or Gervice)	CPT: 98954, 99356, 99356, 99357 Total Number of Unduplicated Members Receiving Service Total Number of Services (Hour) Hour Per Client Receiving Service Total Dollar Amount for Service(s) Psychological Testing w/ Interpretation & Report (Hourly) CPT: 96101, 96102, 96103 Total Number of Unduplicated Members Receiving Service Total Number of Services (Hour)	ND Under 18	ND 18-20	21-64 ND Quarter 1 21-64	ND 65+	0 ND S O
	CPT: 99354, 99356, 99356, 99357 Total Number of Unduplicated Members Receiving Service Total Number of Services (Hour) Hour Per Client Receiving Service Total Dollar Amount for Service(s) Psychological Testing w/ Interpretation & Report (Hourly) CPT: 98101, 99102, 99103 Total Number of Unduplicated Members Receiving Service Total Number of Services (Hour) Hour Per Client Receiving Service	ND Under 18	ND 18-20	21-64 ND Quarter 1 21-64	ND 65+	0 ND S 0



Reporting Period					
MCO Name					
Report Run Date					
	=				
Please note all available CPT, HCPCS, CDT, Revenue and Services Codes are provided in the instructions for this rep	0				
Narcosynthesis for Psych. Diag.TX			Quarter 2		
CPT: 90865	Under 18	18-20	21-64	65+	Total
Total Number of Unduplicated Members Receiving Service					0
Total Number of Services (Session) Session Per Client Receiving Service	ND	ND	ND	ND	ND ND
Total Dollar Amount for Service(s)	ND	IND	ND	ND ND	\$ 0
Total Bottal Alliquit for Gervice(s)					\$
Neurobehavioral Status w/ Interpretation & Report			Quarter 2		
CPT: 96116	Under 18	18-20	21-64	65+	Total
Total Number of Unduplicated Members Receiving Service					
Total Number of Services (Hour)					0
Hour Per Client Receiving Service	ND	ND	ND	ND	ND
Total Dollar Amount for Service(s)					\$ 0
No consequence of the state of the constation of Property			Quarter 2		
Neuropsychological Testing w/ Interpretation & Report CPT: 96118. 96119	Under 18	18-20	21-64	65+	Total
Total Number of Unduplicated Members Receiving Service	Ulluel 10	10-20	21*04	00+	TUIdi
Total Number of Services (Hour)					0
Hour Per Client Receiving Service	ND	ND	ND	ND	ND
Total Dollar Amount for Service(s)					\$ 0
	•	•			•
Neuropsychological Testing w/ Interpretation & Report			Quarter 2		
CPT: 96120, 96150, 96151	Under 18	18-20	21-64	65+	Total
Total Number of Unduplicated Members Receiving Service					
Total Number of Services (Product)					0
Product Per Client Receiving Service	ND	ND	ND	ND	ND
Total Dollar Amount for Service(s)					\$ 0
Office/Outpatient Consultations			Quarter 2		
CPT: 99241, 99242, 99243, 99244, 99245	Under 18	18-20	21-64	65+	Total
Total Number of Unduplicated Members Receiving Service	Officer 18	16-20	21-04	65+	Total
Total Number of Services (Hour)					0
Hour Per Client Receiving Service	ND	ND	ND	ND	ND
Total Dollar Amount for Service(s)					\$ 0
			•		· ·
Office/Outpatient Visits for Evaluation & Management			Quarter 2		
CPT: 99201, 99202, 99203, 99204, 99205, 99211, 99212, 99213, 99214, 99215	Under 18	18-20	21-64	65+	Total
Total Number of Unduplicated Members Receiving Service					
Total Number of Services (Hour)	ND	ND	ND	ND	0
Hour Per Client Receiving Service	ND	ND	ND	ND	ND O
Total Dollar Amount for Service(s)	l	l	II.		\$ 0
Pharmacological Management			Quarter 2		
CPT: 90863 HCPC: H2010	Under 18	18-20	21-64	65+	Total
Total Number of Unduplicated Members Receiving Service					
Total Number of Services (Hour)				_	0
Hour Per Client Receiving Service	ND	ND	ND	ND	ND
Total Dollar Amount for Service(s)	l	l			\$ 0
Described (Described)			Quarter 2		
Preparation of Report	Hadaa 40	40.00		05.	Total
CPT: 90889	Under 18	18-20	21-64	65+	Total
Total Number of Unduplicated Members Receiving Service Total Number of Services (Product)		 			0
			1	ND	ND ND
Product Per Client Receiving Service	ND	ND	ND.		
Product Per Client Receiving Service	ND	ND	ND		S 0
Product Per Client Receiving Service Total Dollar Amount for Service(s)	ND	ND	ND		\$ 0
Product Per Client Receiving Service Total Dellar Amount for Service(s)	ND	ND			\$ 0
Product Per Client Receiving Service Total Dollar Amount for Service(s) Prolonged Physician Service with Direct Patient Contact			Quarter 2		\$ 0
Product Per Client Receiving Service Total Dollar Amount for Service(s) Prolonged Physician Service with Direct Patient Contact (DT: 99354, 99355, 99356, 99357	ND Under 18	ND 18-20		65+	\$ 0
Product Per Client Receiving Service Total Dollar Amount for Service(s) Prolonged Physician Service with Direct Patient Contact (CPT: 99354, 99355, 99355, 99357 Total Number O' Unduplicated Members Receiving Service			Quarter 2		
Product Per Client Receiving Service Total Dollar Amount for Service(s) Prolonged Physician Service with Direct Patient Contact CPT: 99354, 99355, 99356, 99357 Total Number of Unduplicated Members Receiving Service Total Number of Services (Hour)	Under 18	18-20	Quarter 2 21-64	65+	0
Product Per Client Receiving Service Total Dollar Amount for Service(s) Prolonged Physician Service with Direct Patient Contact CPT: 99354, 99355, 99355, 99355, 99357 Total Number of Unduplicated Members Receiving Service Total Number of Services (Hour) Hour Per Client Receiving Service			Quarter 2		0 ND
Product Per Client Receiving Service Total Dollar Amount for Service(s) Prolonged Physician Service with Direct Patient Contact CPT: 99354, 99355, 99356, 99357 Total Number of Unduplicated Members Receiving Service Total Number of Services (Hour)	Under 18	18-20	Quarter 2 21-64	65+	0
Product Per Cliant Receiving Service Total Dollar Amount for Service(s) Prolonged Physician Service with Direct Patient Contact CPT: 99354, 99355, 99356, 99357 Total Number of Unduplicated Members Receiving Service Total Number of Services (Hour) Hour Per Client Receiving Service	Under 18	18-20	Quarter 2 21-64	65+	0 ND
Product Per Client Receiving Service Total Dollar Amount for Service(s) Prolonged Physician Service with Direct Patient Contact CQT1: 99354, 99355, 99356, 99357 Total Number of Unduplicated Members Receiving Service Total Number of Services (Hour) Hour Per Client Receiving Service Total Dollar Amount for Service(s)	Under 18	18-20	Quarter 2 21-64 ND	65+	0 ND
Product Per Cliant Receiving Service Total Dollar Amount for Service(e) Prolonged Physician Service with Direct Patient Contact CPT: 99354, 99355, 99356, 99357 Total Number of Unduplicated Members Receiving Service Total Number of Services (Hour) Hour Per Cliant Receiving Service Total Dollar Amount for Service(e) Peychological Testing W Interpretation & Report (Hourly)	Under 18	18-20 ND	Quarter 2 21-64 ND Quarter 2	65+ ND	0 ND \$ 0
Product Per Client Receiving Service Total Dollar Amount for Service(s) Prolonged Physician Service with Direct Patient Contact CPT: 99354, 99355, 99356, 99357 Total Number of Unduplicated Members Receiving Service Total Number of Services (Hour) Hour Per Client Receiving Service Total Dollar Amount for Service(s) Psychological Testing w/ Interpretation & Report (Hourly) CPT: 95101, 96102, 95103	Under 18	18-20	Quarter 2 21-64 ND	65+	0 ND
Product Per Client Receiving Service Total Dollar Amount for Service(s) Prolonged Physician Service with Direct Patient Contact CPT: 99354, 99355, 99356, 99357 Total Number of Unduplicated Hembers Receiving Service Total Number of Services (Hour) Hour Per Client Receiving Service Total Dollar Amount for Service(s) Peychological Testing w/ Interpretation & Report (Hourly) CPT: 98101, 99102, 96103 Total Number of Unduplicated Members Receiving Service	Under 18	18-20 ND	Quarter 2 21-64 ND Quarter 2	65+ ND	0 ND \$ 0
Product Per Client Receiving Service Total Dollar Amount for Service(s) Prolonged Physician Service with Direct Patient Contact CPT: 93354, 93355, 93356, 93357 Total Number of Unduplicated Members Receiving Service Total Number of Services (Hour) Hour Per Client Receiving Service Total Dollar Amount for Service(s) Psychological Testing w/ Interpretation & Report (Hourly) CPT: 96101, 96102, 96103	Under 18	18-20 ND	Quarter 2 21-64 ND Quarter 2	65+ ND	0 ND S O
Product Per Client Receiving Service Total Dollar Amount for Service(s) Prolonged Physician Service with Direct Patient Contact CQT1: 93354, 93355, 93356, 93357 Total Number of Unduplicated Members Receiving Service Total Number of Services (Hour) Hour Per Client Receiving Service Total Dollar Amount for Service(s) Psychological Testing w/ Interpretation & Report (Hourly) CQT1: 96101, 96102, 96103 Total Number of Unduplicated Members Receiving Service Total Number of Services (Hour)	Under 18 ND Under 18	18-20 ND	Quarter 2 21-64 ND Quarter 2 21-64	65+ ND 65+	0 ND S O



Reporting Period						
Reporting Period MCO Name						
Report Run Date						
Please note all available CPT, HCPCS, CDT, Revenue and Services Codes are provided in the instructions for this						
Narcosynthesis for Psych. Diag.TX	Тер		Quarter 3			
CPT: 90865	Under 18	18-20	21-64	65+	1	Гotal
Total Number of Unduplicated Members Receiving Service						
Total Number of Services (Session)						0
Session Per Client Receiving Service	ND	ND	ND	ND		ND
Total Dollar Amount for Service(s)					\$	0
Neurobehavioral Status w/ Interpretation & Report			Quarter 3			
CPT: 96116	Under 18	18-20	21-64	65+	1	Γotal
Total Number of Unduplicated Members Receiving Service						
Total Number of Services (Hour) Hour Per Client Receiving Service	ND	ND	ND	ND		0 ND
Total Dollar Amount for Service(s)	ND	IND	ND	IND	s	0
Total Dollar Allicult for Service(s)			-			
Neuropsychological Testing w/ Interpretation & Report			Quarter 3			
CPT: 96118, 96119	Under 18	18-20	21-64	65+	1	Fotal
Total Number of Unduplicated Members Receiving Service Total Number of Services (Hour)						0
Hour Per Client Receiving Service	ND	ND	ND	ND		ND
Total Dollar Amount for Service(s)	ND	ND	ND ND	ND	s	0
						-
Neuropsychological Testing w/ Interpretation & Report			Quarter 3			
CPT: 96120, 96150, 96151 Total Number of Unduplicated Members Receiving Service	Under 18	18-20	21-64	65+	1	Fotal
Total Number of Services (Product)						0
Product Per Client Receiving Service	ND	ND	ND	ND		ND
Total Dollar Amount for Service(s)					\$	0
			Overstee 2			
Office/Outpatient Consultations CPT: 99241, 99242, 99243, 99244, 99245	Under 18	18-20	Quarter 3 21-64	65+		Fotal
Total Number of Unduplicated Members Receiving Service	Under 18	18-20	21-64	65+		otai
Total Number of Services (Hour)						0
Hour Per Client Receiving Service	ND	ND	ND	ND		ND
Total Dollar Amount for Service(s)					S	0
Office/Outration Visite for Evaluation & Management			Quarter 3		*	
Office/Outpatient Visits for Evaluation & Management CPT: 99201, 99202, 99203, 99204, 99205, 99211, 99212, 99213, 99214, 99215	Under 18	18-20	Quarter 3 21-64	65+		Fotal
CPT: 99201, 99202, 99203, 99204, 99205, 99211, 99212, 99213, 99214, 99215 Total Number of Unduplicated Members Receiving Service	Under 18	18-20		65+	1	rotal
CPT: 99201, 99202, 99203, 99204, 99205, 99211, 99212, 99213, 99214, 99215 Total Number of Unduplicated Members Receiving Service Total Number of Services (Hour)			21-64			0
CPT: 99201, 99202, 99203, 99204, 99205, 99211, 99212, 99213, 99214, 99215 Total Number of Unduplicated Members Receiving Service Total Number of Services (Hour) Hour Per Client Receiving Service	Under 18	18-20 ND		65+ ND		0 ND
CPT: 99201, 99202, 99203, 99204, 99205, 99211, 99212, 99213, 99214, 99215 Total Number of Unduplicated Members Receiving Service Total Number of Services (Hour)			21-64			0
CPT: 99201, 99202, 99203, 99204, 99205, 99211, 99212, 99213, 99214, 99215 Total Number of Unduplicated Members Receiving Service Total Number of Services (Hour) Hour Per Client Receiving Service			21-64			0 ND
CPT: 99201, 99202, 99203, 99204, 99205, 99211, 99212, 99213, 99214, 99215 Total Number of Unduplicated Members Receiving Service Total Number of Services (Hour) Hour Per Client Receiving Service	ND ND	ND	21-64			0 ND
CPT: 99201, 99202, 99203, 99204, 99205, 99211, 99212, 99213, 99214, 99215 Total Number of Unduplicated Members Receiving Service Total Number of Services (Hour) Hour Per Client Receiving Service Total Dollar Amount for Service(s) Pharmacological Management CPT: 90863 HCPC: H2010			21-64 ND		\$	0 ND
CPT: 99201, 99202, 99203, 99204, 99205, 99211, 99212, 99213, 99214, 99215 Total Number of Unduplicated Members Receiving Service Total Number of Services (Hour) Hour Per Client Receiving Service Total Dollar Amount for Service(s) Pharmacological Management CPT: 99863 HCPC: H2010 Total Number of Unduplicated Members Receiving Service	ND ND	ND	ND Quarter 3	ND	\$	0 ND 0
CPT: 99201, 99202, 99203, 99204, 99205, 99211, 99212, 99213, 99214, 99215 Total Number of Unduplicated Members Receiving Service Total Number of Services (Hour) Hour Per Client Receiving Service Total Dollar Amount for Service(s) Pharmacological Management CPT: 90693 HCPC: H2010 Total Number of Unduplicated Members Receiving Service Total Number of Services (Hour)	ND Under 18	ND 18-20	21-64 ND Quarter 3 21-64	ND 65+	\$	0 ND 0
CPT: 99201, 99202, 99203, 99204, 99205, 99211, 99212, 99213, 99214, 99215 Total Number of Unduplicated Members Receiving Service Total Number of Services (Hour) Hour Per Client Receiving Service Total Dollar Amount for Service(s) Pharmacological Management CPT: 99863 HCPC: 14201 Total Number of Unduplicated Members Receiving Service Total Number of Services (Hour) Hour Per Client Receiving Service	ND ND	ND	ND Quarter 3	ND	\$	O ND O
CPT: 99201, 99202, 99203, 99204, 99205, 99211, 99212, 99213, 99214, 99215 Total Number of Unduplicated Members Receiving Service Total Number of Services (Hour) Hour Per Client Receiving Service Total Dollar Amount for Service(s) Pharmacological Management CPT: 90693 HCPC: H2010 Total Number of Unduplicated Members Receiving Service Total Number of Services (Hour)	ND Under 18	ND 18-20	21-64 ND Quarter 3 21-64	ND 65+	\$	0 ND 0
CPT: 99201, 99202, 99203, 99204, 99205, 99211, 99212, 99213, 99214, 99215 Total Number of Unduplicated Members Receiving Service Total Number of Services (Hour) Hour Per Client Receiving Service Total Dollar Amount for Service(s) Pharmacological Menascement CPT: 9989, 4PCP: 142010 Total Number of Unduplicated Members Receiving Service Total Dollar Amount for Service(s) Total Number of Unduplicated Members Receiving Service Total Dollar Amount for Service(s)	ND Under 18	ND 18-20	21-64 ND Quarter 3 21-64 ND	ND 65+	\$	O ND O
CPT: 99201, 99202, 99203, 99204, 99205, 99211, 99212, 99213, 99214, 99215 Total Number of Unduplicated Members Receiving Service Total Number of Services (Hour) Hour Per Client Receiving Service Total Dollar Amount for Service(s) Pharmacological Management CPT: 99863 HCPC: 14201 Total Number of Unduplicated Members Receiving Service Total Number of Services (Hour) Hour Per Client Receiving Service Total Dollar Amount for Service(s) Preparation of Report	ND Under 18	ND 18-20 ND	21-64 ND Quarter 3 21-64 ND Ouarter 3	ND	S S	O ND O O O O O O O O O O O O O O O O O O
CPT: 99201, 99202, 99203, 99204, 99205, 99211, 99212, 99213, 99214, 99215 Total Number of Unduplicated Members Receiving Service Total Number of Services (Hour) Hour Per Client Receiving Service Total Dollar Amount for Service(s) Pharmacological Management CPT: 9983 HCRC: 12010 Total Dollar Conductive Members Receiving Service Total Dollar Conductive Members Receiving Service Total Number of Unduplicated Members Receiving Service Total Dollar Amount for Service(s) Preparation of Report CPT: 99898	ND Under 18	ND 18-20	21-64 ND Quarter 3 21-64 ND	ND 65+	S S	O ND O
CPT: 99201, 99202, 99203, 99204, 99205, 99211, 99212, 99213, 99214, 99215 Total Number of Unduplicated Members Receiving Service Total Number of Unduplicated Members Receiving Service Total Dollar Amount for Service(s) Pharmacological Management CPT: 99863 HCPC: H2010 Total Number of Unduplicated Members Receiving Service Total Number of Services (Hour) Hour Per Client Receiving Service Total Dollar Amount for Service(s) Preparation of Report CPT: 99889 Preparation of Report CPT: 99889	ND Under 18	ND 18-20 ND	21-64 ND Quarter 3 21-64 ND Ouarter 3	ND	S S	O ND O O O O O O O O O O O O O O O O O O
CPT: 99201, 99202, 99203, 99204, 99205, 99211, 99212, 99213, 99214, 99215 Total Number of Unduplicated Members Receiving Service Total Number of Services (Hour) Hour Pet Client Receiving Service Total Dollar Amount for Service(s) Pharmacological Management CPT: 90803 HCRC: H2010 Total Number of Unduplicated Members Receiving Service Total Number of Services (Hour) Hour Pet Client Receiving Service Total Number of Services (Hour) Preparation of Report CPT: 90893 Total Number of Services (Product) Total Number of Services (Formation Service) Total Number of Services (Formation Service)	ND Under 18	ND 18-20 ND 18-20	21-64 ND Quarter 3 21-64 ND Ouarter 3	ND	\$ 5	O ND O O O O O O O O O O O O O O O O O O
CPT: 99201, 99202, 99203, 99204, 99205, 99211, 99212, 99213, 99214, 99215 Total Number of Unduplicated Members Receiving Service Total Number of Unduplicated Members Receiving Service Total Dollar Amount for Service(s) Pharmacological Management CPT: 99863 HCPC: H2010 Total Number of Unduplicated Members Receiving Service Total Number of Services (Hour) Hour Per Client Receiving Service Total Dollar Amount for Service(s) Preparation of Report CPT: 99889 Preparation of Report CPT: 99889	ND Under 18 ND Under 18	ND 18-20 ND	21-64 ND Ouarter 3 21-64 ND Ouarter 3 21-64 21-64 21-64	ND 65+	\$ 5	O ND O O O O O O O O O O O O O O O O O O
CPT: 99201, 99202, 99203, 99204, 99205, 99211, 99212, 99213, 99214, 99215 Total Number of Unduplicated Members Receiving Service Total Number of Unduplicated Members Receiving Service Total Dollar Amount for Service(s) Pharmacological Management CPT: 99883 HCPC: 14201 Total Number of Unduplicated Members Receiving Service Total Number of Services (Hour) Hour Per Client Receiving Service Total Dollar Amount for Service(s) Preparation of Report CPT: 99889 Total Number of Unduplicated Members Receiving Service Total Number of Services (Hour) For Client Receiving Service Total Number of Services (Product) Freparation of Report CPT: 99889 Total Number of Unduplicated Members Receiving Service Total Number of Services (Product) Frequence (P	ND Under 18 ND Under 18	ND 18-20 ND 18-20	21-64 ND Ouarter 3 21-64 ND Ouarter 3 21-64 21-64 21-64	ND 65+	\$ 5	O ND O O O O O O O O O O O O O O O O O O
CPT: 99201, 99202, 99203, 99204, 99205, 99211, 99212, 99213, 99214, 99215 Total Number of Unduplicated Members Receiving Service Total Number of Services (Hour) Hour Per Client Receiving Service Total Dollar Amount for Service(s) Pharmacological Management CPT: 99883 HCPC: H2010 Total Number of Unduplicated Members Receiving Service Total Number of Services (Hour) Hour Per Client Receiving Service Total Number of Services (Hour) Hour Per Client Receiving Service Total Number of Services (Hour) Freparation of Report CPT: 90889 Total Number of Unduplicated Members Receiving Service Total Number of Services (Frough Service) Total Service of Services (Frough Service) Total Service of Services (Frough Service) Total Dellar Amount for Service(s)	ND Under 18 ND Under 18	ND 18-20 ND 18-20	21-64 ND Ouarter 3 21-64 ND ND Quarter 3 21-64 ND ND	ND 65+	\$ 5	O ND O O O O O O O O O O O O O O O O O O
CPT: 99201, 99202, 99203, 99204, 99205, 99211, 99212, 99213, 99214, 99215 Total Number of Unduplicated Members Receiving Service Total Number of Services (Hour) Hour Per Client Receiving Service Total Dollar Amount for Service(s) Pharmacological Management CPT: 99863 HCPC: H2010 Total Number of Unduplicated Members Receiving Service Total Number of Unduplicated Members Receiving Service Total Dollar Amount for Services (Hour) Hour Per Client Receiving Service Total Dollar Amount for Service(s) Preparation of Report CPT: 99889 Total Number of Unduplicated Members Receiving Service Total Dollar Amount for Services(s) Product Per Client Receiving Service Total Dollar Amount for Service(s)	ND Under 18 ND Under 18	ND 18-20 ND 18-20 ND	21-64 ND Ouarter 3 21-64 ND Ouarter 3 21-64 ND Ouarter 3 O	ND 65+ ND 65+ ND	S	0 ONND O
CPT: 99201, 99202, 99203, 99204, 99205, 99211, 99213, 99214, 99215 Total Number of Unduplicated Members Receiving Service Total Number of Services (Hour) Hour Per Client Receiving Service Total Dollar Amount for Service(s) Pharmacological Management CPT: 99863 HCPC: 142010 Total Number of Unduplicated Members Receiving Service Total Number of Unduplicated Members Receiving Service Total Number of Services (Hour) Hour Per Client Receiving Service Total Dollar Amount for Service(s) Proparation of Report CPT: 99989 Total Nember of Unduplicated Members Receiving Service Total Number of Services (Hour) Proparation of Service Total Dollar Amount for Service(s) Total Dollar Amount for Service(s) Total Dollar Amount for Service(s) Product Per Client Receiving Service Total Dollar Amount for Service(s) Product Per Client Receiving Service Total Dollar Amount for Service(s)	ND Under 18 ND Under 18	ND 18-20 ND 18-20	21-64 ND Ouarter 3 21-64 ND ND Quarter 3 21-64 ND ND	ND 65+	S	O ND O O O O O O O O O O O O O O O O O O
CPT: 99201, 99202, 99203, 99204, 99205, 99211, 99212, 99213, 99214, 99215 Total Number of Unduplicated Members Receiving Service Total Number of Unduplicated Members Receiving Service Total Dollar Amount for Service(s) Pharmacological Management CPT: 99883 HCPC: 14201 Total Number of Unduplicated Members Receiving Service Total Number of Unduplicated Members Receiving Service Total Number of Services (Hour) Hour Per Client Receiving Service Total Dollar Amount for Service(s) Preparation of Report CPT: 99889 Total Number of Unduplicated Members Receiving Service Total Number of Services (Product) Product Per Client Receiving Service Total Number of Services (Product) Froduct Per Client Receiving Service Total Dollar Amount for Service(s)	ND Under 18 ND Under 18 ND Under 18 Under 18	ND 18-20 ND 18-20 ND 18-20 ND	Quarter 3	ND	\$ \$ \$	O NND O ND ND O NND O O O O
CPT: 99201, 99202, 99203, 99204, 99205, 99211, 99213, 99214, 99215 Total Number of Unduplicated Members Receiving Service Total Number of Unduplicated Members Receiving Service Total Dollar Amount for Service(s) Pharmacological Management CPT: 99863 HCPC: 14201 Total Number of Unduplicated Members Receiving Service Total Number of Unduplicated Members Receiving Service Total Dollar Amount for Service(s) Preparation of Report CPT: 99889 Total Dollar Amount for Service(s) Preparation of Report CPT: 99889 Total Number of Unduplicated Members Receiving Service Total Number of Services (Product) Product Per Client Receiving Service Total Number of Services (Product) Froduct Per Client Receiving Service Total Dollar Amount for Service(s) Product Per Client Receiving Service Total Dollar Amount for Service(s) Prolonged Physician Service with Direct Patient Contact CPT: 99354, 99355, 9935	ND Under 18 ND Under 18	ND 18-20 ND 18-20 ND	21-64 ND Ouarter 3 21-64 ND Ouarter 3 21-64 ND Ouarter 3 O	ND 65+ ND 65+ ND	1 S	O NND O O O O O O O O O O O O O O O O O
CPT: 99201, 99202, 99203, 99204, 99205, 99211, 99213, 99214, 99215 Total Number of Unduplicated Members Receiving Service Total Number of Services (Hour) Hour Per Client Receiving Service Total Dollar Amount for Service(s) Pharmacological Management CPT: 99868 HCPC: H2010 Total Number of Unduplicated Members Receiving Service Total Number of Services (Hour) Hour Per Client Receiving Service Total Number of Services (Hour) Hour Per Client Receiving Service Total Sumber of Services (Hour) Frequential Total Per Client Receiving Service Total Number of Services (Hour) Frequential Services (Hour) Freduction Services (Hour) Total Number of Unduplicated Members Receiving Service Total Number of Services (Hour) Total Number of Services (Hour)	ND Under 18 ND Under 18 ND Under 18 Under 18	ND 18-20 ND 18-20 ND 18-20 ND	Quarter 3 21-64 ND Quarter 3 21-64 ND Quarter 3 21-64 ND Quarter 3 21-64	ND	\$ \$ \$	O NND O ND ND O NND O O O O
CPT: 99201, 99202, 99203, 99204, 99205, 99211, 99213, 99214, 99215 Total Number of Unduplicated Members Receiving Service Total Number of Services (Hour) Hour Per Client Receiving Service Total Dollar Amount for Service(s) Pharmacological Management CPT: 99863 HCPC: H2010 Total Number of Unduplicated Members Receiving Service Total Number of Unduplicated Members Receiving Service Total Dollar Amount for Service(s) Preparation of Report CPT: 99889 Preparation of Report CPT: 99889 Total Number of Unduplicated Members Receiving Service Total Number of Services (Froduct) Product Per Client Receiving Service Total Number of Unduplicated Members Receiving Service Total Number of Unduplicated Members Receiving Service Total Number of Unduplicated Members Receiving Service Total Dollar Amount for Service(s) Product Per Client Receiving Service Total Dollar Amount for Service(s) Protonged Physician Service with Direct Patient Contact CPT: 99354, 99355, 99356, 99357	ND Under 18 ND Under 18 ND Under 18 Under 18	ND 18-20 ND 18-20 ND 18-20 ND	Quarter 3 21-64 ND Quarter 3 21-64 ND Quarter 3 21-64 ND Quarter 3 21-64	ND	1 S	O NND O O O O O O O O O O O O O O O O O
CPT: 99201, 99202, 99203, 99204, 99205, 99211, 99213, 99214, 99215 Total Number of Unduplicated Members Receiving Service Total Number of Unduplicated Members Receiving Service Total Dollar Amount for Service(s) Pharmacological Management CPT: 90863 HCPC: 14201 Total Number of Unduplicated Members Receiving Service Total Number of Unduplicated Members Receiving Service Total Number of Services (Hour) Hour Per Client Receiving Service Total Dollar Amount for Service(s) Preparation of Report CPT: 90889 Total Number of Services (Product) Total Total Total Receiving Service Total Total Total Receiving Service Total Total Total Receiving Service Total Number of Services (Product) Total Dollar Amount for Service(s)	ND Under 18 ND Under 18 ND Under 18 Under 18	ND 18-20 ND 18-20 ND 18-20 ND	Quarter 3 21-64 ND Quarter 3 21-64 ND Quarter 3 21-64 ND Quarter 3 21-64 ND ND	ND	1 S	O NND O O O O O O O O O O O O O O O O O
CPT: 99201, 99202, 99203, 99204, 99205, 99211, 99213, 99214, 99215 Total Number of Unduplicated Members Receiving Service Total Number of Unduplicated Members Receiving Service Total Dollar Amount for Service(s) Pharmacological Management CPT: 99863 HCPC: 14201 Total Number of Unduplicated Members Receiving Service Total Number of Unduplicated Members Receiving Service Total Dollar Amount for Service(s) Preparation of Report CPT: 99889 Total Dollar Amount for Service(s) Preparation of Report CPT: 99889 Total Number of Unduplicated Members Receiving Service Total Number of Services (Product) Product Per Client Receiving Service Total Number of Services (Product) Froduct Per Client Receiving Service Total Dollar Amount for Service(s) Product Per Client Receiving Service Total Dollar Amount for Service(s) Prolonged Physician Service with Direct Patient Contact CPT: 99354, 99355, 9935	ND Under 18 ND Under 18 ND Under 18 Under 18	ND 18-20 ND 18-20 ND 18-20 ND	Quarter 3 21-64 ND Quarter 3 21-64 ND Quarter 3 21-64 ND Quarter 3 21-64	ND	S	O NND O O O O O O O O O O O O O O O O O
CPT: 99201, 99202, 99203, 99204, 99205, 99211, 99213, 99214, 99215 Total Number of Unduplicated Members Receiving Service Total Number of Services (Hour) Hour Per Client Receiving Service Total Dollar Amount for Service(s) Pharmacological Management CPT: 9983 HCPC: 12010 Total Number of Unduplicated Members Receiving Service Total Number of Unduplicated Members Receiving Service Total Number of Unduplicated Members Receiving Service Total Total Total Receiving Service Total Number of Service(s) Preparation of Report CPT: 9983 Total Number of Unduplicated Members Receiving Service Total Number of Services (Product) Product Per Client Receiving Service Total Number of Services (Product) Product Per Client Receiving Service Total Number of Services (Product) Product Per Client Receiving Service Total Number of Services (Product) Product Per Client Receiving Service Total Number of Services (Number Services) Total Number of Services (Number Services) Total Number of Services (Number Service) Total Number of Services (Number Service) Total Number of Services (Number Services) Total Number of Unduplicated Members Receiving Service Total Number of Unduplicated Service Total Number of Unduplicated Members Receiving Service	ND Under 18 ND Under 18 ND Under 18 ND	ND 18-20 ND 18-20 ND ND ND ND	21-64 ND	ND 65+ ND 65+ ND 65+ ND	S	O ND O O O O O O O O O O O O O O O O O O
CPT: 99201, 99202, 99203, 99204, 99205, 99211, 99213, 99214, 99215 Total Number of Unduplicated Members Receiving Service Total Number of Unduplicated Members Receiving Service Total Dellar Amount for Service(s) Pharmacological Management CPT: 90863 HCPC: 14201 Total Number of Unduplicated Members Receiving Service Total Number of Unduplicated Members Receiving Service Total Number of Services (Hour) Hour Per Client Receiving Service Total Dellar Amount for Service(s) Preparation of Report CPT: 90889 Total Number of Unduplicated Members Receiving Service Total Total Total Receiving Service Protonger Petrolar Receiving Service Total Number of Unduplicated Members Receiving Service Total Number of Unduplicated Members Receiving Service Total Number of Unduplicated Members Receiving Service Total Dellar Amount for Service(s) Psychological Testing w/ Interpretation & Report (Hourly) CPT: 98101, 96102, 96103 Total Number of Unduplicated Members Receiving Service Total Number of Services (Service)	ND Under 18 ND Under 18 ND Under 18 ND Under 18	ND 18-20 ND 18-20 ND 18-20 ND 18-20 ND ND	Quarter 3 21-64 ND Quarter 3 21-64 ND Quarter 3 21-64 ND Quarter 3 21-64 ND Quarter 3 21-64 Quarter 3 21-64	ND	1 S	O ND O O O O O O O O O O O O O O O O O O
CPT: 99201, 99202, 99203, 99204, 99205, 99211, 99213, 99214, 99215 Total Number of Unduplicated Members Receiving Service Total Number of Services (Hour) Hour Per Client Receiving Service Total Dollar Amount for Service(s) Pharmacological Management CPT: 9983 HCPC: 12010 Total Number of Unduplicated Members Receiving Service Total Number of Unduplicated Members Receiving Service Total Number of Unduplicated Members Receiving Service Total Total Total Receiving Service Total Number of Service(s) Preparation of Report CPT: 9983 Total Number of Unduplicated Members Receiving Service Total Number of Services (Product) Product Per Client Receiving Service Total Number of Services (Product) Product Per Client Receiving Service Total Number of Services (Product) Product Per Client Receiving Service Total Number of Services (Product) Product Per Client Receiving Service Total Number of Services (Number Services) Total Number of Services (Number Services) Total Number of Services (Number Service) Total Number of Services (Number Service) Total Number of Services (Number Services) Total Number of Unduplicated Members Receiving Service Total Number of Unduplicated Service Total Number of Unduplicated Members Receiving Service	ND Under 18 ND Under 18 ND Under 18 ND	ND 18-20 ND 18-20 ND ND ND ND	21-64 ND	ND 65+ ND 65+ ND 65+ ND	1 S	O ND O O O O O O O O O O O O O O O O O O



MCO Name						
Report Run Date						
Please note all available CPT, HCPCS, CDT, Revenue and Services Codes are provided in the instruction	ns for this rep					
Narcosynthesis for Psych. Diag.TX			Quarter 4			
CPT: 90865	Under 18	18-20	21-64	65+	T	otal
Total Number of Unduplicated Members Receiving Service						0
Total Number of Services (Session) Session Per Client Receiving Service	ND	ND	ND	ND		ND
Total Dollar Amount for Service(s)	NB	ND	NO	ND	s	0
					-	
Neurobehavioral Status w/ Interpretation & Report			Quarter 4			
CPT: 96116 Total Number of Unduplicated Members Receiving Service	Under 18	18-20	21-64	65+		otal
Total Number of Services (Hour)						0
Hour Per Client Receiving Service	ND	ND	ND	ND		ND
Total Dollar Amount for Service(s)					\$	0
Neuropsychological Testing w/ Interpretation & Report			Quarter 4			
CPT: 96118, 96119	Under 18	18-20	21-64	65+	Т Т	otal
Total Number of Unduplicated Members Receiving Service	Orido 10	10 20	2104	001		olui
Total Number of Services (Hour)						0
Hour Per Client Receiving Service	ND	ND	ND	ND		ND
Total Dollar Amount for Service(s)					\$	0
Neuropsychological Testing w/ Interpretation & Report			Quarter 4			
CPT: 96120, 96150, 96151	Under 18	18-20	21-64	65+	Т	otal
Total Number of Unduplicated Members Receiving Service						
Total Number of Services (Product)						0
Product Per Client Receiving Service	ND	ND	ND	ND		ND
Total Dollar Amount for Service(s)					\$	0
Office/Outpatient Consultations			Quarter 4			
CPT: 99241, 99242, 99243, 99244, 99245	Under 18	18-20	21-64	65+	Т	otal
Total Number of Unduplicated Members Receiving Service						
Total Number of Services (Hour) Hour Per Client Receiving Service	ND	ND	ND	ND		0 ND
Total Dollar Amount for Service(s)	ND	IND	ND	ND	\$	0
Total Dollar Allibulit for Service(s)						
Office/Outpatient Visits for Evaluation & Management			Quarter 4			
CPT: 99201, 99202, 99203, 99204, 99205, 99211, 99212, 99213, 99214, 99215	Under 18	18-20	Quarter 4 21-64	65+	Т	'otal
CPT: 99201, 99202, 99203, 99204, 99205, 99211, 99212, 99213, 99214, 99215 Total Number of Unduplicated Members Receiving Service	Under 18	18-20	Quarter 4 21-64	65+		
CPT: 99201, 99202, 99203, 99204, 99205, 99211, 99212, 99213, 99214, 99215 Total Number of Services (Hour) Total Number of Services (Hour)	Under 18	18-20 ND	Quarter 4 21-64 ND	65+ ND		otal 0 ND
CPT: 99201, 99202, 99203, 99204, 99205, 99211, 99212, 99213, 99214, 99215 Total Number of Unduplicated Members Receiving Service			21-64			0
CPT: 99201, 99202, 99203, 99204, 99205, 99211, 99212, 99213, 99214, 99215 Total Number of Unduplicated Members Receiving Service Total Number of Services (Hour) Hour Per Clarit Receiving Service			21-64			0 ND
CPT: 99201. 99202. 99203. 99204. 99205. 99211. 99212. 99213. 99214. 99215 Total Number of Unduplicated Members Receiving Service Total Number of Services (Hour) Hour Per Client Receiving Service Total Dollar Amount for Service(s)			21-64 ND			0 ND
CPT: 99201, 9920, 99203, 99204, 99205, 99211, 99212, 99213, 99214, 99215 Total Number of Unduplicated Members Receiving Service Total Number of Services (Hour) Hour Per Client Receiving Service Total Dollar Amount for Service(s)	ND	ND	21-64 ND Quarter 4	ND	\$	0 ND 0
CPT: 99201. 99202. 99203. 99204. 99205. 99211. 99212. 99213. 99214. 99215 Total Number of Unduplicated Members Receiving Service Total Number of Services (Hour) Hour Per Client Receiving Service Total Dollar Amount for Service(s) Pharmacological Management CPT: 99863 HCPC: H2010			21-64 ND		\$	0 ND
CPT: 99201, 9920, 99203, 99204, 99205, 99211, 99212, 99213, 99214, 99215 Total Number of Unduplicated Members Receiving Service Total Number of Services (Hour) Hour Per Client Receiving Service Total Dollar Amount for Service(s)	ND	ND	21-64 ND Quarter 4	ND	\$ T	0 ND 0
CPT: 98201, 99202, 99203, 99204, 99205, 99211, 99212, 99213, 99214, 99215 Total Number of Unduplicated Members Receiving Service Total Number of Services (Hour) Hour Per Client Receiving Service Total Dollar Amount for Service(s) Pharmacological Management CPT: 99863 HCPC: H2010 Total Number of Unduplicated Members Receiving Service Total Number of Varvices (Hour) Hour Per Client Receiving Service	ND	ND	21-64 ND Quarter 4	ND	S	0 ND 0
CPT: 98201, 99202, 99203, 99204, 99205, 99211, 99212, 99213, 99214, 99215 Total Number of Unduplicated Members Receiving Service Total Number of Services (Hour) Hour Per Client Receiving Service Total Dollar Amount for Service(s) Pharmacological Management CPT: 90803 NLCPC: H2010 Total Number of Unduplicated Members Receiving Service Total Number of Services (Hour)	NO Under 18	ND 18-20	21-64 ND Quarter 4 21-64	ND 65+	S	0 ND 0
CPT: 98201, 99202, 99203, 99204, 99205, 99211, 99212, 99213, 99214, 99215 Total Number of Unduplicated Members Receiving Service Total Number of Services (Hour) Hour Per Client Receiving Service Total Dollar Amount for Service(s) Pharmacological Management CPT: 99863 HCPC: H2010 Total Number of Unduplicated Members Receiving Service Total Number of Varvices (Hour) Hour Per Client Receiving Service	NO Under 18	ND 18-20	21-64 ND Quarter 4 21-64	ND 65+	S	0 ND 0
CPT: 98201, 99202, 99203, 99204, 99205, 99211, 99212, 99213, 99214, 99215 Total Number of Unduplicated Members Receiving Service Total Number of Unduplicated Members Receiving Service Total Number of Services (Hour) Hour Per Client Receiving Service Total Dollar Amount for Service(s) Pharmacological Management CPT: 90863 HCPC: H2010 Total Number of Unduplicated Members Receiving Service Total Number of Services (Hour) Hour Per Client Receiving Service Total Dollar Amount for Service(s)	NO Under 18	ND 18-20	21-64 ND Quarter 4 21-64 ND	ND 65+	S	0 ND 0
CPT: 98201. 99202. 99203. 99204. 99205. 99211. 99212, 99213. 99214. 99215 Total Number of Unduplicated Members Receiving Service Total Number of Services (Hour) Hour Per Client Receiving Service Total Dollar Amount for Service(s) Pharmacological Management CPT: 99863 HCPC: H2010 Total Number of Unduplicated Members Receiving Service Total Number of Varvices (Hour) Hour Per Client Receiving Service Total Dollar Amount for Service(s) Preparation of Report	ND Under 18	ND 18-20	21-64 ND Quarter 4 21-64	ND 65+	S S	0 ND 0
CPT: 98201, 99202, 99203, 99204, 99205, 99211, 99212, 99213, 99214, 99215 Total Number of Unduplicated Members Receiving Service Total Number of Unduplicated Members Receiving Service Total Number of Services (Hour) Hour Per Client Receiving Service Total Dollar Amount for Service(s) Pharmacological Management CPT: 90863 HCPC: H2010 Total Number of Unduplicated Members Receiving Service Total Number of Services (Hour) Hour Per Client Receiving Service Total Dollar Amount for Service(s)	NO Under 18	ND 18-20 ND	21-64 ND Quarter 4 21-64 ND Quarter 4	ND 65+	S S	O ND O O O O O O O O O O O O O O O O O O
CPT: 98201, 99202, 99203, 99204, 99205, 99211, 99213, 99214, 99215 Total Number of Unduplicated Members Receiving Service Total Number of Unduplicated Members Receiving Service Total Number of Services (Hour) Hour Per Client Receiving Service Total Dotlar Amount for Service(s) Pharmacological Management CPT: 99863 HCPC: H2010 Total Number of Unduplicated Members Receiving Service Total Number of Vervices (Hour) Hour Per Client Receiving Service Total Dotlar Amount for Services(s) Preparation of Report CPT: 98889 Total Number of Services (Product) Total Number of Services (Trient Number of Services) Total Number of Services (Trient Number of Services) Total Number of Services (Trient Nu	NO Under 18 NO Under 18	ND 18-20 ND 18-20	21-64 ND Quarter 4 21-64 ND Quarter 4 21-64	ND 65+	S T	O ND O O O O O O O O O O O O O O O O O O
CPT: 99201, 9920, 99204, 99205, 99211, 99212, 99213, 99214, 99215 Total Number of Unduplicated Members Receiving Service Total Number of Unduplicated Members Receiving Service Total Dollar Amount for Service(s) Pharmacological Management CPT: 99863 HCPC: H2010 Total Number of Unduplicated Members Receiving Service Total Number of Unduplicated Members Receiving Service Total Dollar Amount for Service(s) Preparation of Report CPT: 99889 Total Number of Unduplicated Members Receiving Service Total Number of Services (Product) Total Number of Services (Product) Preparation of Report CPT: 99889 Total Number of Services (Product)	ND Under 18	ND 18-20 ND	21-64 ND Quarter 4 21-64 ND Quarter 4	ND 65+	S T	O NND O O O O O O O O O O O O O O O O O
CPT: 98201, 99202, 99203, 99204, 99205, 99211, 99213, 99214, 99215 Total Number of Unduplicated Members Receiving Service Total Number of Unduplicated Members Receiving Service Total Number of Services (Hour) Hour Per Client Receiving Service Total Dotlar Amount for Service(s) Pharmacological Management CPT: 99863 HCPC: H2010 Total Number of Unduplicated Members Receiving Service Total Number of Vervices (Hour) Hour Per Client Receiving Service Total Dotlar Amount for Services(s) Preparation of Report CPT: 98889 Total Number of Services (Product) Total Number of Services (Trient Number of Services) Total Number of Services (Trient Number of Services) Total Number of Services (Trient Nu	NO Under 18 NO Under 18	ND 18-20 ND 18-20	21-64 ND Quarter 4 21-64 ND Quarter 4 21-64	ND 65+	S T	O ND O O O O O O O O O O O O O O O O O O
CPT: 99201, 9920, 99204, 99205, 99211, 99212, 99213, 99214, 99215 Total Number of Unduplicated Members Receiving Service Total Number of Unduplicated Members Receiving Service Total Dollar Amount for Service(s) Pharmacological Management CPT: 99863 HCPC: H2010 Total Number of Unduplicated Members Receiving Service Total Number of Unduplicated Members Receiving Service Total Dollar Amount for Service(s) Preparation of Report CPT: 99889 Total Number of Unduplicated Members Receiving Service Total Number of Services (Product) Total Number of Services (Product) Preparation of Report CPT: 99889 Total Number of Services (Product)	NO Under 18 NO Under 18	ND 18-20 ND 18-20	21-64 ND Quarter 4 21-64 ND Quarter 4 21-64	ND 65+	S T	O NND O O O O O O O O O O O O O O O O O
CPT: 99201. 99202. 99203. 99204. 99205. 99211. 99212, 99213. 99214. 99215 Total Number of Unduplicated Members Receiving Service Total Number of Unduplicated Members Total Number of Receiving Service Total Dollar Amount for Service(s) Pharmacological Management CPT: 99863 HCPC: H2010 Total Number of Unduplicated Members Receiving Service Total Number of Unduplicated Members Receiving Service Total Dollar Amount for Service(s) Preparation of Report CPT: 99889 Total Number of Unduplicated Members Receiving Service Total Number of Services (Froduct) Total Number of Services (Product) Product Per Client Receiving Service Total Number of Services (Product) Total Dollar Amount for Service(s)	ND Under 18 ND Under 18 ND	ND 18-20 ND 18-20 ND	21-64 ND Quarter 4 21-64 ND Quarter 4 21-64 ND Quarter 4 Quarter 4 Quarter 4	ND 65+ ND 65+ ND	S T	O NND O O O O O O O O O O O O O O O O O
CPT: 98201, 99202, 99203, 99204, 99205, 99211, 99212, 99213, 99214, 99215 Total Number of Unduplicated Members Receiving Service Total Number of Unduplicated Members Hour Per Claim Receiving Service Total Dollar Amount for Service(s) Pharmacological Management CPT: 99803 HCPC: H2010 Total Number of Unduplicated Members Receiving Service Total Number of Unduplicated Members Receiving Service Total Number of Receiving Service Total Dollar Amount for Service(s) Proparation of Report CPT: 98899 Total Number of Services (Flour) Product Per Clein Receiving Service Total Dollar Amount for Service(s) Prolonged Physician Service with Direct Patient Contact CPT: 98895, 99356, 99356, 99357	NO Under 18 NO Under 18	ND 18-20 ND 18-20	21-64 ND Quarter 4 21-64 ND Quarter 4 21-64 ND ND ND	ND 65+	S T	O NND O O O O O O O O O O O O O O O O O
CPT: 99201, 9920, 99203, 99204, 99205, 99211, 99212, 99213, 99214, 99215 Total Number of Unduplicated Members Receiving Service Total Number of Manuface (Hour) Hour Per Client Receiving Service Total Dollar Amount for Service(s) Pharmacological Management CPT: 99883 HCPC: H2010 Total Number of Unduplicated Members Receiving Service Total Number of Unduplicated Members Receiving Service Total Dollar Amount for Service(s) Preparation of Report CPT: 99889 Total Number of Unduplicated Members Receiving Service Total Number of Services (Product) Total Number of Unduplicated Members Receiving Service Total Dollar Amount for Service(s) Prolonged Physician Service with Direct Patient Contact CPT: 99354, 99355, 99355, 99355, 99357 Total Number of Unduplicated Members Receiving Service	ND Under 18 ND Under 18 ND	ND 18-20 ND 18-20 ND	21-64 ND Quarter 4 21-64 ND Quarter 4 21-64 ND Quarter 4 Quarter 4 Quarter 4	ND 65+ ND 65+ ND	S S S S S S S S S S S S S S S S S S S	O O O O O O O O O O O O O O O O O O O
CPT: 98201, 99202, 99203, 99204, 99205, 99211, 99212, 99213, 99214, 99215 Total Number of Unduplicated Members Receiving Service Total Number of Unduplicated Members Receiving Service Total Dollar Amount for Service(s) Pharmacological Management CPT: 99803 HCPC: H2010 Total Number of Unduplicated Members Receiving Service Total Number of Unduplicated Members Receiving Service Total Number of Receiving Service Total Number of Services (Hour) Heury Per Cisent Receiving Service Total Dollar Amount for Service(s) Proparation of Report CPT: 99803 Proparation of Service (Service) Total Dollar Amount for Service (Service) Total Prolanged Physician Service with Direct Patient Contact CPT: 99354, 99355, 99357 Total Number of Unduplicated Members Receiving Service Total Number of Service (Service) Total Number of Services (Hour)	NO Under 18 NO Under 18 NO Under 18	ND 18-20 ND 18-20 ND 18-20	21-64 ND Ouarter 4 21-64 ND Quarter 4 21-64 ND Quarter 4 21-64	ND	S	O ONND O ONND O ONND O ONND O O ONND O O O O
CPT: 98201, 9920, 99203, 99204, 99205, 99211, 99212, 99213, 99214, 99215 Total Number of Unduplicated Members Receiving Service Total Number of Manuface (Hour) Hour Per Client Receiving Service Total Dollar Amount for Service(s) Pharmacological Management CPT: 9883 HCPC: H2010 Total Number of Unduplicated Members Receiving Service Total Number of Unduplicated Members Receiving Service Total Dollar Amount for Service(s) Preparation of Report CPT: 98889 Total Dollar Amount for Service(s) Preparation of Report CPT: 98889 Total Number of Unduplicated Members Receiving Service Total Dollar Amount for Service(s) Prolonged Physician Service with Direct Patient Contact CPT: 99354, 99355, 99356, 99357 Total Number of Unduplicated Members Receiving Service Total Number of Receiving Service	ND Under 18 ND Under 18	ND 18-20 ND 18-20 ND	21-64 ND Quarter 4 21-64 ND Quarter 4 21-64 ND Quarter 4 Quarter 4 Quarter 4	ND 65+ ND 65+ ND	S	O O O O O O O O O O O O O O O O O O O
CPT: 98201, 99202, 99203, 99204, 99205, 99211, 99212, 99213, 99214, 99215 Total Number of Unduplicated Members Receiving Service Total Number of Unduplicated Members Receiving Service Total Dollar Amount for Service(s) Pharmacological Management CPT: 99803 HCPC: H2010 Total Number of Unduplicated Members Receiving Service Total Number of Unduplicated Members Receiving Service Total Number of Receiving Service Total Number of Services (Hour) Heury Per Cisent Receiving Service Total Dollar Amount for Service(s) Proparation of Report CPT: 99803 Proparation of Service (Service) Total Dollar Amount for Service (Service) Total Prolanged Physician Service with Direct Patient Contact CPT: 99354, 99355, 99357 Total Number of Unduplicated Members Receiving Service Total Number of Service (Service) Total Number of Services (Hour)	NO Under 18 NO Under 18 NO Under 18	ND 18-20 ND 18-20 ND 18-20	21-64 ND Ouarter 4 21-64 ND Quarter 4 21-64 ND Quarter 4 21-64	ND	S	O O O O O O O O O O O O O O O O O O O
CPT: 98201, 99202, 99203, 99204, 99205, 99211, 99213, 99214, 99215 Total Number of Unduplicated Members Receiving Service Total Number of Unduplicated Members Total Number of Receiving Service Total Dollar Amount for Service(s) Pharmacological Management CPT: 9883 HCPC: H2010 Total Number of Unduplicated Members Receiving Service Total Number of Unduplicated Members Receiving Service Total Dollar Amount for Service(s) Preparation of Report CPT: 99889 Total Dollar Amount for Service(s) Probact Per Client Receiving Service Total Number of Services (Product) Total Number of Services (Product) Frodat Per Client Receiving Service Total Dollar Amount for Service(s) Probact Per Client Receiving Service Total Dollar Amount for Service(s) Protonged Physician Service with Direct Patient Contact CPT: 99354, 99355, 99355, 99357 Total Number of Unduplicated Members Receiving Service Total Number of Services (s) Protonged Physician Service with Direct Patient Contact CPT: 99354, 99355, 99355, 99357 Total Number of Services (s) Hour Per Client Receiving Service Total Dollar Amount for Service(s)	NO Under 18 NO Under 18 NO Under 18	ND 18-20 ND 18-20 ND 18-20	21-64 ND Ouarter 4 21-64 ND Quarter 4 21-64 ND Ouarter 4 21-64 ND ND	ND	S	O O O O O O O O O O O O O O O O O O O
CPT: 98201, 99202, 99203, 99204, 99205, 99211, 99213, 99214, 99215 Total Number of Unduplicated Members Receiving Service Total Number of Unduplicated Members Receiving Service Total Dotlar Amount for Service(s) Pharmacological Management CPT: 9863 HCPC: H2010 Total Number of Unduplicated Members Receiving Service Total Dotlar Amount for Service(s) Total Dotlar Amount for Service(s) Property of Client Receiving Service Total Dotlar Amount for Service(s) Preparation of Report CPT: 9888 Total Number of Unduplicated Members Receiving Service Total Dotlar Services (Service (Servic	ND Under 18 ND Under 18 ND Under 18 ND	ND 18-20 ND 18-20 ND ND ND ND ND	Quarter 4 21-64 ND ND Quarter 4 21-64 ND Quarter 4 21-64 ND Quarter 4 21-64 Ouarter 4 Quarter 4 Quarter 4 Quarter 4 Quarter 4 Quarter 4	ND 65+ ND 65+ ND 65+ ND	T T	O NND O O O O O O O O O O O O O O O O O
CPT: 98201, 99202, 99203, 99204, 99205, 99211, 99213, 99214, 99215 Total Number of Unduplicated Members Receiving Service Total Number of Unduplicated Members Total Number of Receiving Service Total Dollar Amount for Service(s) Pharmacological Management CPT: 9883 HCPC: H2010 Total Number of Unduplicated Members Receiving Service Total Number of Unduplicated Members Receiving Service Total Number of Receiving Service Total Dollar Amount for Service(s) Preparation of Report CPT: 9889 Total Dollar Amount for Service(s) Probact Per Client Receiving Service Total Number of Services (Product) Total Number of Services (Product) Total Number of Services (Product) Total Number of Unduplicated Members Receiving Service Total Number of Unduplicated Members Receiving Service Total Dollar Amount for Service(s) Protocope for Client Receiving Service Total Dollar Amount for Service(s) Protocope for Client Receiving Service Total Dollar Amount for Service(s) Protonated Physician Service with Direct Patient Contact CPT: 93354, 93355, 93355, 93357 Total Number of Services (Four) Hour per Client Receiving Service Total Dollar Amount for Service(s)	NO Under 18 NO Under 18 NO Under 18	ND 18-20 ND 18-20 ND 18-20	21-64 ND Ouarter 4 21-64 ND Quarter 4 21-64 ND Ouarter 4 21-64 ND ND	ND	T T	O O O O O O O O O O O O O O O O O O O
CPT: 98201, 99202, 99203, 99204, 99205, 99211, 99213, 99214, 99215 Total Number of Unduplicated Members Receiving Service Total Number of Services (Hour) Hour Per Client Receiving Service Total Dollar Amount for Service(s) Pharmacological Management CPT: 9983 HCPC: H2010 Total Number of Unduplicated Members Receiving Service Total Number of Thought Service Total Number of Receiving Service Total Number of Receiving Service Total Dollar Amount for Service(s) Preparation of Report CPT: 9888 Preparation of Report CPT: 9888 Total Number of Unduplicated Members Receiving Service Total Dollar Amount for Service(s) Produced Per Client Receiving Service Total Dollar Amount for Service(s) Prolonged Physician Service with Direct Patient Contact CPT: 99394, 99355, 99356, 99357 Total Number of Unduplicated Members Receiving Service Total Dollar Amount for Service(s) Prolonged Physician Service with Direct Patient Contact CPT: 99394, 99355, 99356, 99357 Total Number of Unduplicated Members Receiving Service Total Number of Services (Hour) Hour Per Client Receiving Service Total Number of Services (Hour) Hour Per Client Receiving Service Total Number of Unduplicated Members Receiving Service	ND Under 18 ND Under 18 ND Under 18 ND	ND 18-20 ND 18-20 ND ND ND ND ND	Quarter 4 21-64 ND ND Quarter 4 21-64 ND Quarter 4 21-64 ND Quarter 4 21-64 Ouarter 4 Quarter 4 Quarter 4 Quarter 4 Quarter 4 Quarter 4	ND 65+ ND 65+ ND 65+ ND	T T S S T T S S T T	Otal Otal Otal Otal Otal Otal Otal Otal
CPT: 98201, 99202, 99203, 99204, 99205, 99211, 99213, 99214, 99215 Total Number of Unduplicated Members Receiving Service Total Number of Unduplicated Members Total Number of Receiving Service Total Dollar Amount for Service(s) Pharmacological Management CPT: 9883 HCPC: H2010 Total Number of Unduplicated Members Receiving Service Total Number of Unduplicated Members Receiving Service Total Number of Receiving Service Total Dollar Amount for Service(s) Preparation of Report CPT: 9889 Total Dollar Amount for Service(s) Probact Per Client Receiving Service Total Number of Services (Product) Total Number of Services (Product) Total Number of Services (Product) Total Number of Unduplicated Members Receiving Service Total Number of Unduplicated Members Receiving Service Total Dollar Amount for Service(s) Protocope for Client Receiving Service Total Dollar Amount for Service(s) Protocope for Client Receiving Service Total Dollar Amount for Service(s) Protonated Physician Service with Direct Patient Contact CPT: 93354, 93355, 93355, 93357 Total Number of Services (Four) Hour per Client Receiving Service Total Dollar Amount for Service(s)	ND Under 18 ND Under 18 ND Under 18 ND	ND 18-20 ND 18-20 ND ND ND ND ND	Quarter 4 21-64 ND ND Quarter 4 21-64 ND Quarter 4 21-64 ND Quarter 4 21-64 Ouarter 4 Quarter 4 Quarter 4 Quarter 4 Quarter 4 Quarter 4	ND 65+ ND 65+ ND 65+ ND	T S S T T S S T T T	Otal Otal Otal Otal Otal Otal Otal Otal



Reporting Period														
MCO Name														
Report Run Date														
Please note all available CPT, HCPCS, CDT, Revenue and Services Codes are provided in the instructions for this re	/P						YTD							
Narcosynthesis for Psych. Diag.TX CPT: 90865	Lle	der 18			18-20		21-64		1	65+			Total	
Total Number of Unduplicated Members Receiving Service	Un	ider 18			18-20		21-04			65+			rotai	
Total Number of Conduplicated Members Receiving Service Total Number of Services (Session)	_	0			0		0			0			0	
Session Per Client Receiving Service		ND			ND		ND			ND			ND	
Total Dollar Amount for Service(s)	\$		0 :	\$		0 :	\$	0	\$		0	\$		0
			•									•		
Neurobehavioral Status w/ Interpretation & Report							YTD							
CPT: 96116	Un	der 18		1	18-20		21-64			65+			Total	
Total Number of Unduplicated Members Receiving Service														
Total Number of Services (Hour)		0 ND			0 ND		0 ND			0 ND			0 ND	
Hour Per Client Receiving Service Total Dollar Amount for Service(s)	e	ND	0 1	e	ND	0 5	e ND	0	e	ND	0	e	ND	0
Total Dottal Attiounit for Service(s)	9		0 ,	Ÿ		0 ,	ą.	- 0	Ψ		- 0	J		- 0
Neuropsychological Testing w/ Interpretation & Report							YTD							
CPT: 96118, 96119	Un	der 18		1	18-20		21-64			65+			Total	
Total Number of Unduplicated Members Receiving Service														
Total Number of Services (Hour)		0			0		0			0			0	
Hour Per Client Receiving Service	4	ND			ND		ND			ND			ND	
Total Dollar Amount for Service(s)	\$		0 :	\$		0 5	\$	0	\$		0	\$		0
Neuropsychological Testing w/ Interpretation & Report							YTD							
CPT: 96120, 96150, 96151	He	der 18		-	18-20		21-64			65+			Total	
Total Number of Unduplicated Members Receiving Service	UII	10			20		21-04			00+			ruai	
Total Number of Services (Product)		0			0		0			0			0	
Product Per Client Receiving Service		ND			ND		ND			ND			ND	
Total Dollar Amount for Service(s)	\$		0 :	\$		0 5	\$	0	\$		0	\$		0
Office/Outpatient Consultations	1					-	YTD							
CPT: 99241, 99242, 99243, 99244, 99245	Un	der 18		1	18-20		21-64			65+			Total	
Total Number of Unduplicated Members Receiving Service Total Number of Services (Hour)		0			0	_	0			0			0	
Hour Per Client Receiving Service		ND			ND		ND ND			ND			ND ND	
Total Dollar Amount for Service(s)	s	110	0 :	S	110	0 5	s	0	s	110	0	S	110	0
Total Ballat Alliedik 16. Got Haday	-1-			*			•							
Office/Outpatient Visits for Evaluation & Management							YTD							
CPT: 99201, 99202, 99203, 99204, 99205, 99211, 99212, 99213, 99214, 99215	Un	der 18		1	18-20		21-64			65+			Total	
Total Number of Unduplicated Members Receiving Service														
Total Number of Services (Hour)		0			0		0 ND			0 ND			0 ND	
Hour Per Client Receiving Service Total Dollar Amount for Service(s)	e	ND	0 '	e	ND	0 9	t ND	0	¢	ND	0	e	ND	0
Total Dollar Amount for Service(s)	3		0 ,	3		0 .	2	- 0	j p		- 0	, a		U
Pharmacological Management							YTD							
CPT: 90863 HCPC: H2010	Un	der 18		1	18-20		21-64			65+			Total	
Total Number of Unduplicated Members Receiving Service														
Total Number of Services (Hour)		0			0		0			0			0	
Hour Per Client Receiving Service	s	ND	0 !	^	ND	0 5	ND	0		ND	0	\$	ND	0
Total Dollar Amount for Service(s)	\$		0 ;	\$		0 :	\$	0	\$		0	\$		0
Preparation of Report							YTD							
CPT: 90889	Un	der 18		1	18-20		21-64			65+			Total	
Total Number of Unduplicated Members Receiving Service														
Total Number of Services (Product)		0			0		0			0			0	
Product Per Client Receiving Service		ND			ND		ND			ND			ND	
Total Dollar Amount for Service(s)	\$		0 :	\$		0 5	\$	0	\$		0	\$		0
Producers of Physicians Construction Parisms Construct							YTD							
Prolonged Physician Service with Direct Patient Contact CPT: 99354, 99355, 99356, 99357	116	der 18		-	18-20		21-64			65+			Total	
Total Number of Unduplicated Members Receiving Service	Un	rudi 10			10-20		21-04			03+			rutai	
	1	0			0		0			0			0	
Total Number of Services (Hour)		ND			ND		ND			ND			ND	
Total Number of Services (Hour) Hour Per Client Receiving Service								0						_
Total Number of Services (Hour) Hour Per Client Receiving Service Total Dollar Amount for Service(s)	\$	ND	0 :	\$		0 5	\$	U	2		0	\$		0
Hour Per Client Receiving Service		ND	0 :	\$		0 :	\$	0	\$		0	\$		0
Hour Per Client Receiving Service Total Dollar Amount for Service(s)		IND	0 :	\$		0 3	5	U	\$		0	\$		0
Hour Per Client Receiving Service Total Dollar Amount for Service(s) Psychological Testing w/ Interpretation & Report (Hourly)	\$		0 :	\$		0 3	YTD	U	3		0	\$		0
Hour Per Client Receiving Service Total Dollar Amount for Service(s) Psychological Testing w/ Interpretation & Report (Hourly) CPT: 96101, 96102, 96103	\$	nder 18	0 !	\$	18-20	0 :	YTD 21-64	0	3	65+	0	\$	Total	0
Hour Per Client Receiving Service Total Dollar Amount for Service(s) Psychological Testing w/ Interpretation & Report (Hourly) CPT: 98101, 98102, 98103 Total Number of Unduplicated Members Receiving Service	\$ Un	nder 18	0 :	\$	18-20	0 3	21-64	0	3		0	5		0
Hour Per Client Receiving Service Total Dollar Amount for Service(s) Psychological Testing w/ Interpretation & Report (Hourly) CPT: 9610; 96102, 96103 Total Number of Unduplicated Members Receiving Service Total Number of Services (Hour)	Un	oder 18	0 !	1	0	0 3	21-64	0	3	0	0	5	0	0
Hour Per Client Receiving Service Total Dollar Amount for Service(s) Psychological Testing w/ Interpretation & Report (Hourly) CPT: 98101, 98102, 98103 Total Number of Unduplicated Members Receiving Service	Un	o ND		1	0 ND	0 3	21-64 0 ND	0	\$		0	\$		0



Reporting Period		through		T	
MCO Name				1	
Report Run Date				1	
Please note all available CPT, HCPCS, CDT, Revenue and Services Codes are provided in the instructions for this re	port.				
Psychiatric Diagnostic Interview (Product)			Quarter 1		
CPT: 90791, 90792	Under 18	18-20	21-64	65+	Total
Total Number of Unduplicated Members Receiving Service					
Total Number of Services (Product)					0
Product Per Client Receiving Service	ND	ND	ND	ND	ND
Total Dollar Amount for Service(s)					\$ 0
Family Psychotherapy - School Based Health Center (SBHC) Sub-Category			Quarter 1		
CPT: 90846-TR, 90847-TR	Under 18	18-20	21-64	65+	Total
Total Number of Unduplicated Members Receiving Service					
Total Number of Services (Hour)					0
Hour Per Client Receiving Service	ND	ND	ND	ND	ND
Total Dollar Amount for Service(s)					\$ 0
Comp. Pour but have a CRUIC Oct. Column			Quarter 1		
Group Psychotherapy - SBHC Sub-Category CPT: 90853-TR	Under 18	18-20	21-64	65+	Total
Total Number of Unduplicated Members Receiving Service	Under 18	18-20	21-04	65+	Iotai
Total Number of Services (Hour)					0
Hour Per Client Receiving Service	ND	ND	ND	ND	ND ND
Total Dollar Amount for Service(s)	ND ND	IND.	ND ND	ND ND	\$ 0
Total Dollar Amount for Service(S)	1	1	1	ļ.	\$ 0
Individual Psychotherapy - SBHC Sub-Category			Quarter 1		
CPT: 90832, 90833, 90834, 90836, 90837, 90838 (all use TR)	Under 18	18-20	21-64	65+	Total
Total Number of Unduplicated Members Receiving Service	Olidei 10	10-20	21-04	037	Total
Total Number of Services (Hour)					0
Hour Per Client Receiving Service	ND	ND	ND	ND	ND
Total Dollar Amount for Service(s)	110	140	110	110	\$ 0
Total Bottal Attiount for Buttonly	1			1	ų ,
Pharmacological Management - SBHC Sub-Category			Quarter 1		
CPT: 90863-TR	Under 18	18-20	21-64	65+	Total
Total Number of Unduplicated Members Receiving Service					
Total Number of Services (Hour)					0
Hour Per Client Receiving Service	ND	ND	ND	ND	ND
Total Dollar Amount for Service(s)					\$ 0
	*			•	•
Psychiatric Diagnostic Interview - SBHC Sub-Category (product)			Quarter 1		
CPT: 90791-TR, 90792-TR	Under 18	18-20	21-64	65+	Total
Total Number of Unduplicated Members Receiving Service					
Total Number of Services (Product)					0
Product Per Client Receiving Service	ND	ND	ND	ND	ND
Total Dollar Amount for Service(s)					\$ 0
	1		Quarter 1		
School Based Screening - SBHC Sub-Category				1	
HCPC: T1023-TR	Under 18	18-20	21-64	65+	Total
Total Number of Unduplicated Members Receiving Service	1			1	0
Total Number of Services (Product)	ND	ND	ND	ND	0 ND
Product Per Client Receiving Service	ND	ND	ND	ND	
Total Dollar Amount for Service(s)	1				\$ 0
			Quarter 1		
SERVICE CATEGORY LEVEL - TOTAL - OUTPATIENT SERVICES CATEGORY	Under 18	18-20	21-64	65+	Total
Total Number of Unduplicated Members Receiving Service	Under 18	18-20	21-04	65+	Iotal
Total Dollar Amount per Service Category	\$ 0	\$ 0	\$ 0	\$ 0	\$ 0
Total Donal Amount per odfytice Category	•	0	· ·	· 0	•



Reporting Period						
MCO Name						
Report Run Date						
Please note all available CPT, HCPCS, CDT, Revenue and Services Codes are provided in the instructi	ions for this rep					
Psychiatric Diagnostic Interview (Product)			Quarter 2			
CPT: 90791, 90792	Under 18	18-20	21-64	65+	Total	_
Total Number of Unduplicated Members Receiving Service						
Total Number of Services (Product)					0	
Product Per Client Receiving Service	ND	ND	ND	ND	ND	
Total Dollar Amount for Service(s)					\$	0
Family Psychotherapy - School Based Health Center (SBHC) Sub-Category			Quarter 2			
CPT: 90846-TR, 90847-TR	Under 18	18-20	21-64	65+	Total	
Total Number of Unduplicated Members Receiving Service						
Total Number of Services (Hour)					0	
Hour Per Client Receiving Service	ND	ND	ND	ND	ND	
Total Dollar Amount for Service(s)					\$	C
Group Psychotherapy - SBHC Sub-Category			Quarter 2			
CPT: 90853-TR	Under 18	18-20	21-64	65+	Total	
Total Number of Unduplicated Members Receiving Service						
Total Number of Services (Hour)					0	
Hour Per Client Receiving Service	ND	ND	ND	ND	ND	
Total Dollar Amount for Service(s)					\$	C
Individual Psychotherapy - SBHC Sub-Category			Quarter 2			
CPT: 90832, 90833, 90834, 90836, 90837, 90838 (all use TR)	Under 18	18-20	21-64	65+	Total	
Total Number of Unduplicated Members Receiving Service						
Total Number of Services (Hour)					0	
Hour Per Client Receiving Service	ND	ND	ND	ND	ND	
Total Dollar Amount for Service(s)					\$	0
Pharmacological Management - SBHC Sub-Category			Quarter 2			
CPT: 90863-TR	Under 18	18-20	21-64	65+	Total	
Total Number of Unduplicated Members Receiving Service						
Total Number of Services (Hour)	116	110			0	
Hour Per Client Receiving Service	ND	ND	ND	ND	ND	_
Total Dollar Amount for Service(s)					\$	0
Psychiatric Diagnostic Interview - SBHC Sub-Category (product)			Quarter 2			
CPT: 90791-TR, 90792-TR	Under 18	18-20	21-64	65+	Total	
Total Number of Unduplicated Members Receiving Service						
Total Number of Services (Product)	110			110	0	_
Product Per Client Receiving Service	ND	ND	ND	ND	ND	_
Total Dollar Amount for Service(s)					\$	0
School Based Screening - SBHC Sub-Category			Quarter 2			
HCPC: T1023-TR	Under 18	18-20	21-64	65+	Total	
Total Number of Unduplicated Members Receiving Service						
Total Number of Services (Product)					0	
	ND	ND	ND	ND	ND	_
					\$	C
			- '			
			,			
Total Dollar Amount for Service(s)			Quarter 2			
Product Per Client Receiving Service Total Dollar Amount for Service(s) SERVICE CATEGORY LEVEL - TOTAL - OUTPATIENT SERVICES CATEGORY Total Number of Unduplicated Members Receiving Service	Under 18	18-20	Quarter 2 21-64	65+	Total	



Reporting Period					
MCO Name					
Report Run Date					
Please note all available CPT, HCPCS, CDT, Revenue and Services Codes are provided in the instr	untions for this year				
Psychiatric Diagnostic Interview (Product)	uctions for this rep		Quarter 3		
CPT: 90791, 90792	Under 18	18-20	21-64	65+	Total
Total Number of Unduplicated Members Receiving Service					
Total Number of Services (Product)					0
Product Per Client Receiving Service	ND	ND	ND	ND	ND
Total Dollar Amount for Service(s)					\$
Family Psychotherapy - School Based Health Center (SBHC) Sub-Category		1	Quarter 3		
CPT: 90846-TR, 90847-TR	Under 18	18-20	21-64	65+	Total
Total Number of Unduplicated Members Receiving Service Total Number of Services (Hour)					0
Hour Per Client Receiving Service	ND	ND	ND	ND	ND ND
Total Dollar Amount for Service(s)	NO	ND	ND	IND	\$
	·		·		·
Group Psychotherapy - SBHC Sub-Category			Quarter 3		
CPT: 90853-TR	Under 18	18-20	21-64	65+	Total
Total Number of Unduplicated Members Receiving Service					
Total Number of Services (Hour)					0
Hour Per Client Receiving Service	ND	ND	ND	ND	ND
Total Dollar Amount for Service(s)					\$
Individual Psychotherapy - SBHC Sub-Category			Quarter 3		
CPT: 90832, 90833, 90834, 90836, 90837, 90838 (all use TR)	Under 18	18-20	21-64	65+	Total
Total Number of Unduplicated Members Receiving Service					
Total Number of Services (Hour)	119				0
Hour Per Client Receiving Service Total Dollar Amount for Service(s)	ND	ND	ND	ND	ND s
Total Dollar Amount for Service(s)					\$
F					
Pharmacological Management - SBHC Sub-Category			Quarter 3		
CPT: 90863-TR	Under 18	18-20	21-64	65+	Total
Total Number of Unduplicated Members Receiving Service Total Number of Services (Hour)			_		0
Hour Per Client Receiving Service	ND	ND	ND	ND	ND
Total Dollar Amount for Service(s)	110	110	110	11.5	\$
	•			•	
Psychiatric Diagnostic Interview - SBHC Sub-Category (product)			Quarter 3		
Psychiatric Diagnostic Interview - SBHC Sub-Category (product) CPT: 90791-TR, 90792-TR	Under 18	18-20	21-64	65+	Total
Total Number of Unduplicated Members Receiving Service	Officer 10	10-20	21-04	03+	i otal
Total Number of Services (Product)					0
Product Per Client Receiving Service	ND	ND	ND	ND	ND
Total Dollar Amount for Service(s)					\$
School Based Screening - SBHC Sub-Category			Quarter 3		
HCPC: T1023-TR	Under 18	18-20	21-64	65+	Total
Total Number of Unduplicated Members Receiving Service					
Total Number of Services (Product)					0
Product Per Client Receiving Service	ND	ND	ND	ND	ND
Total Dollar Amount for Service(s)		1			\$
SERVICE CATEGORY LEVEL - TOTAL - OUTPATIENT SERVICES CATEGORY			Quarter 3		
	Under 18	18-20	21-64	65+	Total
Total Number of Unduplicated Members Receiving Service Total Dollar Amount per Service Category	\$ 0	S 0	S 0	\$ 0	S
Total Dollar Amount per Service Category	4	Ů,	Ų.	U	, ·



Reporting Period						
MCO Name						
Report Run Date						
Please note all available CPT, HCPCS, CDT, Revenue and Services Codes are provided in the instructions for this re						
Psychiatric Diagnostic Interview (Product)			Quarter 4			
CPT: 90791, 90792	Under 18	18-20	21-64	65+	Tota	al
Total Number of Unduplicated Members Receiving Service						
Total Number of Services (Product)					0	
Product Per Client Receiving Service	ND	ND	ND	ND	NE	
Total Dollar Amount for Service(s)					\$	0
Family Psychotherapy - School Based Health Center (SBHC) Sub-Category			Quarter 4			
CPT: 90846-TR. 90847-TR	Under 18	18-20	21-64	65+	Tota	al
Total Number of Unduplicated Members Receiving Service						_
Total Number of Services (Hour)					0	
Hour Per Client Receiving Service	ND	ND	ND	ND	NE	
Total Dollar Amount for Service(s)	ļ	ļ			\$	0
			Quarter 4			
Group Psychotherapy - SBHC Sub-Category	Heder 40	18-20	21-64	65+	Tota	-1
CPT: 90853-TR Total Number of Unduplicated Members Receiving Service	Under 18	18-20	21-64	65+	lota	al
Total Number of Services (Hour)					0	
Hour Per Client Receiving Service	ND	ND	ND	ND	NE	
Total Dollar Amount for Service(s)	ND	IND	ND	IND	\$	0
Total Bottal Filliodit for Controlly						-
Individual Psychotherapy - SBHC Sub-Category			Quarter 4			
CPT: 90832, 90833, 90834, 90836, 90837, 90838 (all use TR)	Under 18	18-20	21-64	65+	Tota	al
Total Number of Unduplicated Members Receiving Service						
Total Number of Services (Hour)					0	
Hour Per Client Receiving Service	ND	ND	ND	ND	NE)
Total Dollar Amount for Service(s)					\$	0
Pharmacological Management - SBHC Sub-Category			Quarter 4			
CPT: 90863-TR	Under 18	18-20	21-64	65+	Tota	al
Total Number of Unduplicated Members Receiving Service						
Total Number of Services (Hour)					0	
Hour Per Client Receiving Service	ND	ND	ND	ND	s NE	0
Total Dollar Amount for Service(s)	-	-	-	1	\$	0
Psychiatric Diagnostic Interview - SBHC Sub-Category (product)			Quarter 4			
CPT: 90791-TR, 90792-TR	Under 18	18-20	21-64	65+	Tota	al
Total Number of Unduplicated Members Receiving Service						
Total Number of Services (Product)					0	
Product Per Client Receiving Service	ND	ND	ND	ND	NE	
Total Dollar Amount for Service(s)					\$	0
			Overter 4			
School Based Screening - SBHC Sub-Category HCPC: T1023-TR	Under 18	18-20	Quarter 4 21-64	65+	Tota	ol.
Total Number of Unduplicated Members Receiving Service	Under 18	18-20	21-04	65+	100	aı
Total Number of Services (Product)					0	
Product Per Client Receiving Service	ND	ND	ND	ND	NE	
Total Dollar Amount for Service(s)	ND	ND	ND	IND	S	0
	1	1	1	ı		
SERVICE CATEGORY LEVEL - TOTAL - OUTPATIENT SERVICES CATEGORY			Quarter 4			
Total Number of Unduplicated Members Receiving Service	Under 18	18-20	21-64	65+	Tota	al
Total Dollar Amount per Service Category	\$ 0	\$ 0	\$ 0	\$ 0	\$	0



legeorting Period (CO Name legeort Run Date Please note all available CPT, HCPCS, CDT, Revenue and Services Codes are provided in the instructions for this yechiatric Diagnostic Interview (Product) PPT: 90791, 90792 dol Number of Unduplicated Members Receiving Service otal Number of Unduplicated Members Receiving Service otal Dollar Amount for Services (Product) roduct Per Client Receiving Service otal Dollar Amount for Service(e) amily Psychotherapy - School Based Health Center (SBHC) Sub-Category PPT: 9046-TR, 9046-TR, 9047-TR otal Number of Unduplicated Members Receiving Service otal Number of Unduplicated Members Receiving Service otal Number of Services (Hour) to the College Receiving Service otal Dollar Amount for Service(s)	\$	Under 18 0 ND Under 18	0	\$	18-20 0 ND	0 S	YTD 21-64 0 ND			65+		Total	
Itegort Run Date Itegor Run Date Itegor Run Date Itegor Run Date Itegor Run Date Itegory Revenue and Services Codes are provided in the instructions for this synchiatric Disanostic Interview (Product) Itegory Revenue and Services (Product) Otal Number of Unduplicated Members Receiving Service Otal Number of Services (Product) Todaud Per Client Receiving Service Otal Dollar Amount for Service(e) Samily Psychotherapy - School Based Health Center (SBHC) Sub-Category Itegory Receiving Services Otal Number of Unduplicated Members Receiving Service Otal Number of Unduplicated Members Receiving Service Otal Number of Services (Four) Itegory Receiving Services Otal Number of Services (Four) Itegory Receiving Services Otal Vision Services Otal Production Services Otal Vision Services Otal V	\$	0 ND	0	\$	0		21-64						
Rease note all available CPT, HCPCS, CDT, Revenue and Services Codes are provided in the instructions for this synchiatric Diagnostic Interview (Product) PT: 90781, 90782 data Number of Unduplicated Members Receiving Service data Number of Services (Product) Toolout Per Client Receiving Service total Dollar Amount for Service(s) amily Psychotherapy - School Based Health Center (SBHC) Sub-Category PT: 9084-71R, 9084-71R data Number of Unduplicated Members Receiving Service data Number of Unduplicated Members Receiving Service data Number of Services (Hour)	\$	0 ND	0	\$	0		21-64						
Syschiatric Diagnostic Interview (Product) PTF: 90791, 90792 cetal Number of Undustricated Members Receiving Service cetal Number of Services (Product) Tootsch Per Client Receiving Service total Dollar Amount for Service(s) amily Psychotherapy - School Based Health Center (SBHC) Sub-Category PTF: 9084-7R. 9084-7R doll Number of Undustricated Members Receiving Service datal Number of Undustricated Members Receiving Service datal Number of Services (Hour) four Per Client Receiving Service	\$	0 ND	0	\$	0		21-64						
PT: 90731, 90792 dan Number of Unduplicated Members Receiving Service otal Number of Services (Product) rotudur Per Cilent Receiving Service otal Dollar Amount for Service(e) family Psychotherapy - School Based Health Center (SBHC) Sub-Category PT: 9084-TR, 90847-TR dal Number of Unduplicated Members Receiving Service otal Number of Services (Hour) four Per Cilent Receiving Service		0 ND	0	\$	0		21-64						
cial Number of Unduplicated Membars Receiving Service of all Number of Services (Product) roduct Per Client Receiving Service otal Dollar Amount for Service(s) amily Psychotherapy - School Based Health Center (SBHC) Sub-Category PFT: 9984-7R. 9984-7R doll Number of Unduplicated Members Receiving Service otal Number of Unduplicated Members Receiving Service otal Number of Services (Hour)		0 ND	0	\$	0		0						
otal Number of Services (Product) roduct Per Client Receiving Service otal Dollar Amount for Service(s) samily Psychotherapy - School Based Health Center (SBHC) Sub-Category PFT: 9884-TR, 99847-TR dal Number of Unduplicated Members Receiving Service otal Number of Services (Hour) four Per Client Receiving Service		ND	0	\$						0			
roduct Per Client Receiving Service otal Dollar Amount for Service(s) amily Psychotherapy - School Based Health Center (SBHC) Sub-Category PFT: 9084-TR. 9084-7-TR data Number of Unduplicated Members Receiving Service otal Number of Services (Hour) tout Per Client Receiving Service tout Per Client Receiving Service		ND	0	\$									
otal Dollar Amount for Service(e) family Psychotherapy - School Based Health Center (SBHC) Sub-Category PT: 9884-TR. 98847-TR dal Number of Unduplicated Members Receiving Service dal Number of Services (Hour) four Per Client Receiving Service total Purple of Services (Hour)			0	\$	ND	-	ND					0	
iamily Psychotherapy - School Based Health Center (SBHC) Sub-Category PT: 98846-TR, 98847-TR and Number of Unduplicated Members Receiving Service datal Number of Services (Hour) four Per Client Resching Service		Under 18	0	\$				0	-	ND	0 \$	ND	0
PT: 9084-TR. 90847-TR and Number of Unduplicated Members Receiving Service dal Number of Services (Hour) four Per Client Receiving Service (up Per Client Receiving Service)		Under 18				0 \$		- 0) >		0 \$		
PT: 9084-TR. 90847-TR and Number of Unduplicated Members Receiving Service dal Number of Services (Hour) four Per Client Receiving Service (up Per Client Receiving Service)		Under 18											
PT: 9084-TR. 90847-TR and Number of Unduplicated Members Receiving Service dal Number of Services (Hour) four Per Client Receiving Service (up Per Client Receiving Service)		Under 18					YTD						
otal Number of Unduplicated Members Receiving Service otal Number of Services (Hour) our Per Client Receiving Service					18-20		21-64			65+		Total	
otal Number of Services (Hour) Iour Per Client Receiving Service									1				
		0			0		0			0		0	
otal Dollar Amount for Service(s)		ND			ND		ND			ND		ND	
	\$		0	\$		0 \$		0	\$		0 \$		0
Described to the control of the Cont							YTD						
Group Psychotherapy - SBHC Sub-Category		Under 18			18-20		21-64		_	65+		Total	
CPT: 90853-TR Total Number of Unduplicated Members Receiving Service		Under 18			18-20		21-64		+	+60	_	Total	
otal Number of Unduplicated Members Receiving Service otal Number of Services (Hour)		0			0	_	0		-	0	_	0	_
lour Per Client Receiving Service		ND ND			ND ND		ND ND		-	ND	-	ND ND	
otal Dollar Amount for Service(s)	S	ND	0	9	IND	0 \$	IND	0	\$	IND	0 \$	IND	0
Viai Dona: Amount for Dervice(s)	¥		0	Ÿ		0 9		- 0	Ψ		0 9		
ndividual Psychotherapy - SBHC Sub-Category							YTD						
PT: 90832, 90833, 90834, 90836, 90837, 90838 (all use TR)		Under 18			18-20		21-64			65+		Total	
otal Number of Unduplicated Members Receiving Service													
otal Number of Services (Hour)		0			0		0			0		0	
four Per Client Receiving Service		ND			ND		ND			ND		ND	
otal Dollar Amount for Service(s)	\$		0	\$		0 \$		0	\$		0 \$		0
Pharmacological Management - SBHC Sub-Category							YTD						
PT: 90863-TR		Under 18			18-20		21-64			65+		Total	
otal Number of Unduplicated Members Receiving Service		Olidoi 10			10 20		2104			001		10101	
otal Number of Services (Hour)		0			0		0			0		0	
four Per Client Receiving Service		ND			ND		ND			ND		ND	
otal Dollar Amount for Service(s)	\$		0	\$		0 \$		0	\$		0 \$		0
						•					•		
Sychiatric Diagnostic Interview - SBHC Sub-Category (product)							YTD		_				
PT: 90791-TR, 90792-TR		Under 18			18-20		21-64		-	65+	_	Total	
otal Number of Unduplicated Members Receiving Service					•				-		_		
otal Number of Services (Product) Product Per Client Receiving Service		0 ND			0 ND		0 ND		+	0 ND	_	0 ND	_
otal Dollar Amount for Service(s)	s	ND	0	s	ND	0 \$	ND	0	s	ND	0 \$	ND	0
otal Dollar Amount for Service(s)	3		U	\$		0 5		U	2		0 3		
ichool Based Screening - SBHC Sub-Category							YTD						
ICPC: T1023-TR		Under 18			18-20		21-64			65+		Total	
otal Number of Unduplicated Members Receiving Service													
otal Number of Services (Product)		0			0		0			0		0	
Product Per Client Receiving Service		ND			ND		ND			ND		ND	
otal Dollar Amount for Service(s)	\$		0	\$		0 \$		0	\$		0 \$		0
							YTD						
SERVICE CATEGORY LEVEL - TOTAL - OUTPATIENT SERVICES CATEGORY		Under 18			18-20		21-64			65+	-	Total	_
otal Number of Unduplicated Members Receiving Service		Jiluel 18			10-20		21-04			U3+		Itral	
otal Pollar Amount per Service Category	S		0	S		0 \$		0	S		0 \$		0
Clair Donair Amount per Consider Gatayory	v		~										_

New Mexico Behavioral Health Service

CAPACITY AND GAPS ANALYSIS SURVEY 2017 - RESULTS



Division of Community Behavioral Health
Department of Psychiatry and Behavioral Sciences,
University of New Mexico
December, 2018





Contents

Executive Summary	3
1. Background	4
2. Data Collection Process	4
3. Section I: Survey Results: Summary Data	5
Figure 1: Survey Respondents by County	5
Figure 2: Types of Communities Served	6
Figure 3: Primary County Served	6
Table 1: Evidence-Based Practices	7
4. Section II: Survey Results: Rural vs. Urban	9
Figure 4: Services Provided	10
Figure 5: Direct Service Languages Offered	11
Figure 6: Ages Served	11
Figure 7: Cultural Adaptations	12
Figure 8: Agency Types	13
Figure 9: Consumer-Centered Treatment Planning	13
Figure 10: Psychiatric Advance Directives	14
Figure 11: Care Coordination Agreements	15
4.1 Technology: Electronic Records and Data Informed Systems of Care	16
Figure 12: Mobile and Virtual Treatment Services	16
Figure 13: Information Technology Access	16
Figure 14: Electronic Health Record Information Exchange	17
Figure 15: Clinical Services Data Collection	17
Figure 16: Data-Informed Services	18
4.2 Behavioral Health System Barriers	19

Figure 17: Hiring Barriers*19
Figure 18: Licensure Barriers20
Other Behavioral Health System Barriers20
Table 2: Summary of Open-Ended Responses Regarding Barriers to Behavioral Health Workforce20
Table 3: Summary of Open-Ended Responses Regarding Barriers to Providing Quality Behavioral Health21
4.3 System Responsiveness: After-Hour and Crisis Treatment Services
Figure 19: After-Hours Outpatient Services22
Figure 20: 24-Hour Crisis Services22
Figure 21: Crisis Care Coordination23
Figure 22: Same Day Clinical Assessment23
4.4 Substance Use Services24
Figure 23: Types of Behavioral Health Services Provided24
Figure 24: Medication Assisted Treatment – On-Site Prescribers25
Figure 25: On-Site Medication Assisted Treatment – Common Medications 25
Figure 26: Referral Agreements for Medication Assisted Treatment26
4.5 Clinical Supervision
Figure 27: Provision of Clinical Supervision27
Figure 28: Types of Clinical Supervision Provided27
4.6 Veterans Services
Figure 29: Military and Veterans Training28
4.7 Gaps in Available Behavioral Health Services29
Table 4: Summary of Open-Ended Responses Regarding Challenging Services to Attain
5. Conclusions and Recommendations

Executive Summary

- The New Mexico (NM) Behavioral Health Service Capacity and Gaps Analysis Survey was created to identify existing behavioral health services in NM as well as gaps and barriers in providing such services.
- The survey was distributed to 326 Clinical Directors of NM behavioral health agencies that receive public funds via state funding, federal funding (including tribal agencies), and/or Medicaid.
- The survey was distributed online, via Survey Monkey, to facilitate state-wide distribution. Hard copy completion via fax or mail was also an option. Survey responses were collected during November and December of 2017.
- One-hundred and three clinical directors (31.6%) responded to the survey, with complete data from seventy-eight (23.9% response rate). Respondents serve 31 of 33 NM counties. Union and Guadalupe were the only counties not represented in the survey.
- Sixty-two percent of clinical directors reported that their agencies served rural populations; 14% reported their agencies served frontier populations.
- According to these clinical directors, providers at behavioral health service agencies throughout NM are trained in an array of evidence-based practices (EBPs), with Cognitive Behavioral Therapy (CBT) and Motivational Interviewing (MI) being the most frequently identified.
- A comparison of responses from clinical directors from agencies that primarily serve residents in rural counties compared to clinical directors from urban counties showed the following:
 - Agencies in urban counties are more likely to have adapted or created services for various cultures (e.g., for American Indians, Hispanics, LGBTQ) (Figure 7).
 - Agencies in rural counties are more likely to involve consumers in treatment planning, although this person-centered practice was frequent in agencies in urban counties as well (90%) (Figure 9).
 - Agencies in rural counties are more likely to develop psychiatric advanced directives. However, only 30% of all agencies develop psychiatric advance directives (Figure 10).
 - Agencies in rural counties are more likely to have agreements with other community-based agencies/organizations (e.g., protective services/child welfare agencies, Juvenile justice agencies, schools) establishing care coordination expectations (Figure 11).
 - Agencies in rural counties are more likely to be able to provide consumers with same day access to clinical diagnostic assessments (Figure 22).
- Clinical directors from both rural and urban counties reported many barriers with respect to hiring behavioral health care staff. Non-competitive salaries and lack of quality candidates were identified as the most significant barriers. Not surprising, clinical directors of agencies in rural counties identified geographic location as the most significant barrier (Figure 17). With respect to the most significant licensure-related barriers to hiring behavioral health staff, the most frequently identified was "lack of reimbursement for trainees/interns" with this barrier being reported by 71% of the respondents from the urban counties (Figure 18).
- Clinical directors from both urban and rural agencies identified that psychiatric/medication management/prescribing providers were the most difficult to attain with respect to the provision of behavioral health services in their counties (Table 4).

1. Background

The New Mexico (NM) Behavioral Health Service Capacity and Gaps Analysis Survey was created to identify existing behavioral health services in this large rural state as well as gaps and barriers in providing such services. The survey was funded by SAMHSA as part of the Housing Supports, Health, and Recovery for Homeless Individuals program (CABHI grant #TI026053) awarded to the New Mexico Behavioral Health Services Division. Under this grant, the University of New Mexico Department of Psychiatry and Behavioral Sciences Division of Community Behavioral Health (CBH) was contracted to conduct this capacity and gaps analysis survey.

This report is divided into two sections. The first section summarizes responses for all participants and provides an overview of the geographic areas served as well as the most common interventions provided. The second section provides descriptive comparisons of services in rural versus urban counties.

2. Data Collection Process

The survey was developed by a team of mental health services research and evaluation experts, including a psychologist, a nurse practitioner, an epidemiologist, a psychiatrist, and a statistician. Together, members of the survey design team had extensive experience in



developing surveys and providing and evaluating behavioral health services in NM. The survey was pilot tested before distribution and was determined to be acceptable in content and length. All items were determined easy to read and response sets were identified as appropriate. Once finalized, the survey was distributed to 326 clinical directors of NM behavioral health agencies which receive public funds via

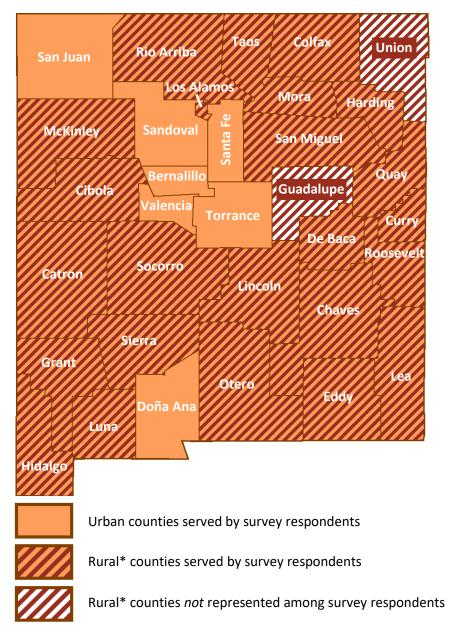
state funding, federal funding (including tribal communities), and/or Medicaid. The survey was distributed online, via Survey Monkey, to facilitate state-wide distribution. Hard copy completion via fax or mail was also an option. Survey responses were collected in November and December of 2017. One-hundred and three clinical directors (31.6%) responded to the survey, with complete data from seventy-eight (23.9% response rate).



3. Section I: Survey Results: Summary Data

Respondents to the New Mexico Behavioral Health Service Capacity and Gaps Analysis Survey 2017 reported providing services to 31 of 33 New Mexico counties. Union and Guadalupe were the only counties not represented in the survey (Figure 1).

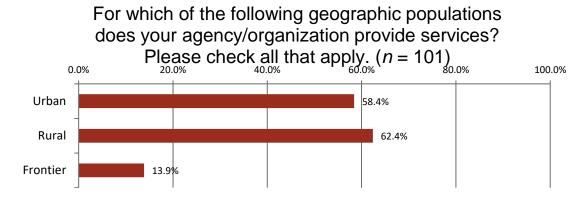
Figure 1: Survey Respondents (N = 98) by County



*Designated "rural" by the Federal Office of Rural Health Policy

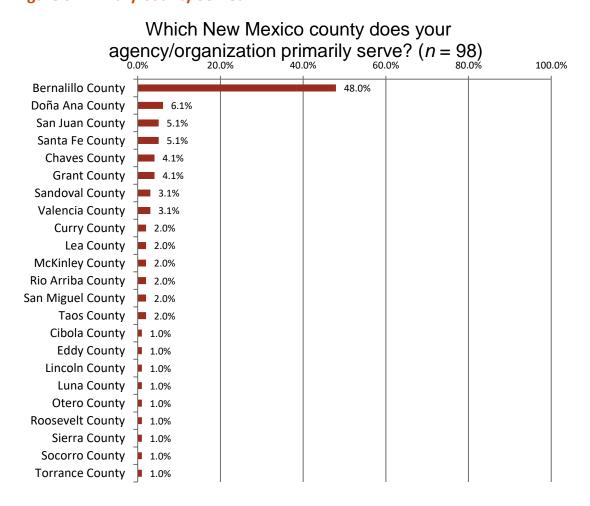
Sixty-two percent of the clinical directors who responded to the survey reported that their agencies served rural populations, whereas 14% reported that their agencies served frontier populations (Figure 2).

Figure 2: Types of Communities Served



As shown in Figure 3, nearly half (48.0%) of respondents reported Bernalillo County as the county <u>primarily</u> served by their agency.

Figure 3: Primary County Served



With respect to expertise in Evidence-Based Practices (EBPs), the majority of respondents (83.6%) reported having staff or clinicians trained to provide Cognitive Behavioral Therapy. More than half reported having personnel trained in Motivational Interviewing and Motivational Enhancement Therapy (60.3%) as well as Cognitive Therapy (56.2%). Other common modalities included: Problem Solving Therapy for Depression, Seeking Safety for PTSD with Substance Use Disorders (SUD), Eye Movement Desensitization and Reprocessing for PTSD, Cognitive Processing Therapy for PTSD, Dialectical Behavioral Therapy for BPD, and Behavioral Therapy/Behavioral Activation for Depression. Very few respondents (2 or fewer) reported having staff or clinicians trained in providing Biofeedback-Based Treatments for Insomnia, Interpersonal and Social Rhythm Therapy for BPAD, Prize-Based Contingency Management for SUD, Schema-Focused Therapy for BPD, Sleep Restriction Therapy for Insomnia, Stimulus Control Therapy for Insomnia, Transference-Focused Therapy for BPD, or Friends Care for Mixed Substance Abuse/Dependence (Table 1).

Table 1: Evidence-Based Practices

Please select from the following list ALL evidence-based practices for which staff/clinicians at your agency/organization are currently trained.* (n = 73)

starry emineralis at your agency, organization are currently trained.				
Response	Frequency	%		
Cognitive Behavioral Therapy	61	83.6%		
Motivational Interviewing and Motivational Enhancement Therapy	44	60.3%		
Cognitive Therapy	41	56.2%		
Problem-Solving Therapy for Depression	30	41.1%		
Seeking Safety for PTSD with Substance Use Disorder	30	41.1%		
Eye Movement Desensitization and Reprocessing for Post-Traumatic	25	34.3%		
Stress Disorder				
Cognitive Processing Therapy for Post-Traumatic Stress Disorder	23	31.5%		
Dialectical Behavior Therapy for Borderline Personality Disorder	23	31.5%		
Behavior Therapy/Behavioral Activation for Depression	22	30.1%		
Psychoeducation for Bipolar Disorder	19	26.0%		
Self-Management/Self-Control Therapy for Depression	19	26.0%		
Interpersonal Therapy for Depression	18	24.7%		
Relaxation Training for Insomnia	18	24.7%		
Emotion-Focused Therapy for Depression	16	21.9%		
Applied Relaxation for Panic Disorder	15	20.6%		
Behavioral Couples Therapy Alcohol Use Disorders/Depression	15	20.6%		
Present-Centered Therapy for Post-Traumatic Stress Disorder	15	20.6%		
Psychological Debriefing for Post-Traumatic Stress Disorder	15	20.6%		
Cognitive Behavioral Analysis System of Psychotherapy for Depression	13	17.8%		
Exposure Therapies for Specific Phobias	13	17.8%		
Family Focused Therapy for Bipolar Disorder	13	17.8%		
Rational Emotive Behavior Therapy for Depression	13	17.8%		
Family Psychoeducation for Schizophrenia	12	16.4%		
Moderate Drinking for Alcohol Use Disorders	12	16.4%		
Prolonged Exposure for Post-Traumatic Stress Disorder	12	16.4%		
Acceptance and Commitment Therapy	11	15.1%		
Behavioral and Cognitive Behavioral Therapy for Chronic Low Back Pain	11	15.1%		
Short-Term Psychodynamic Therapy for Depression	11	15.1%		

Exposure and Response Prevention for Obsessive-Compulsive Disorder	9	12.3%
Stress Inoculation Training for Post-Traumatic Stress Disorder	9	12.3%
Behavioral Weight Loss Treatment for Obesity and Pediatric Overweight	8	11.0%
Guided Self-Change for Mixed Substance Abuse/Dependence	8	11.0%
Self-System Therapy for Depression	7	9.6%
Social Skills Training for Schizophrenia	7	9.6%
Assertive Community Treatment for Schizophrenia	6	8.2%
Illness Management and Recovery for Schizophrenia	6	8.2%
Interpersonal Psychotherapy for Binge Eating Disorder/Bulimia Nervosa	6	8.2%
Smoking Cessation with Weight Gain Prevention	6	8.2%
Cognitive Adaptation Training for Schizophrenia	5	6.9%
Cognitive Remediation for Schizophrenia	5	6.9%
Multi-Component Cognitive Behavioral Therapy for	5	6.9%
Fibromyalgia/Rheumatologic Pain		
Paradoxical Intention for Insomnia	5	6.9%
Reminiscence/Life Review Therapy for Depression	5	6.9%
Mentalization-Based Treatment for Borderline Personality Disorder	4	5.5%
Systematic Care for Bipolar Disorder	4	5.5%
Family-Based Treatment for Anorexia Nervosa/Bulimia Nervosa	3	4.1%
Healthy-Weight Program for Bulimia Nervosa	3	4.1%
Psychoanalytic Therapy for Panic Disorder	3	4.1%
Social Learning/Token Economy Programs for Schizophrenia	3	4.1%
Supported Employment for Schizophrenia	3	4.1%
Biofeedback-Based Treatments for Insomnia	2	2.7%
Interpersonal and Social Rhythm Therapy for Bipolar Disorder	2	2.7%
Prize-Based Contingency Management for Substance	2	2.7%
Use/Dependence		
Schema-Focused Therapy for Borderline Personality Disorder	2	2.7%
Sleep Restriction Therapy for Insomnia	2	2.7%
Stimulus Control Therapy for Insomnia	2	2.7%
Transference-Focused Therapy for Borderline Personality Disorder	2	2.7%
Friends Care for Mixed Substance Abuse/Dependence	1	1.4%

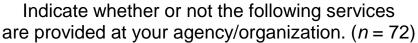
^{*}Adapted from American Psychological Association (2016) list of psychological treatments

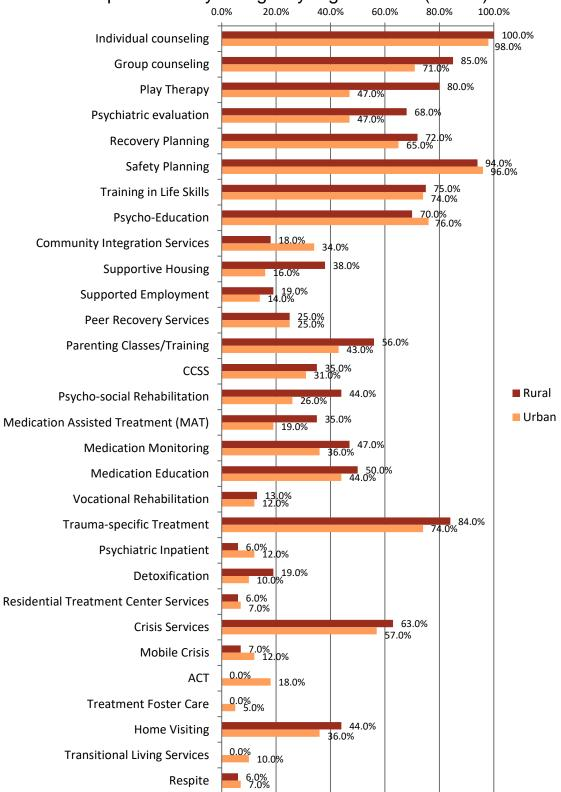
4. Section II: Survey Results: Rural vs. Urban

For all comparisons in the following section, "Rural" (n = 28) represents responses from clinical directors from agencies that primarily serve counties designated as "rural" by the Federal Office of Rural Health Policy. "Urban" (n = 70) represents responses from clinical directors from agencies that primarily serve counties designated as urban or suburban, including: Bernalillo, Doña Ana, San Juan, Sandoval, Santa Fe, Torrance, and Valencia. Their responses were interpreted as reflecting the current state of service provision in behavioral health agencies throughout NM.

According to clinical directors, a comparable percentage of rural and urban behavioral health agencies provide Individual Counseling, Safety Planning and Training in Life Skills. More urban than rural agencies provide Safety Planning, Psycho-education, Mobile Crisis, ACT, Treatment Foster Care and Transitional Living Services with an emphasis on Community Integration Services. More rural than urban agencies provide Group Therapy, Play Therapy, and Psychiatric Evaluation, Supportive Housing, Supported Employment, Parenting/Training Classes, Psycho-Social Rehabilitation, MAT, Medication Monitoring and Education, Trauma-Specific Treatment, Detoxification and Home Visiting. Most rural and urban agencies provide Individual Counseling, Group Counseling, Safety Planning, Training in Life Skills, Psycho-Education, and Trauma-Specific Treatment. About half of both rural and urban agencies provide Parenting Classes and Crises services. Overall, very few agencies provide Psychiatric Inpatient Treatment, Detoxification, Residential Treatment Services, Mobile Crisis, ACT, Treatment Foster Care, Transitional Living Services, and Respite (Figure 4).

Figure 4: Services Provided

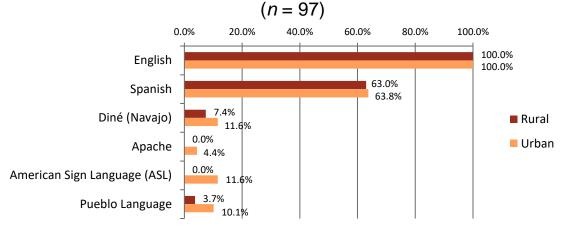




All of the agencies provide direct clinical services in English, and nearly two-thirds provide services in Spanish. More urban than rural agencies offer services in Diné, Apache, ASL and one or more Pueblo Languages; however, overall these language services are offered by very few organizations (Figure 5).

Figure 5: Direct Service Languages Offered

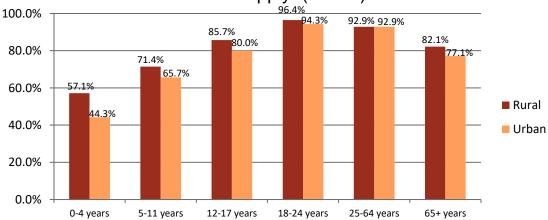
Please check all languages in which someone in your agency/organization provides direct clinical services.



Most of the agencies serve populations in the age groups 18-24 and 25-64 years old. Slightly fewer serve populations ages 5-11, 12-17 and 65+ years of age. About half of the agencies serve populations below 4 years of age. Rural agencies were slightly more likely to serve populations under 18 years of age (Figure 6).

Figure 6: Ages Served

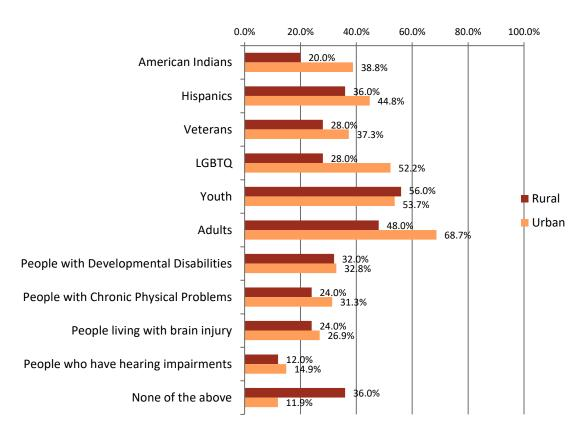
For which of the following age groups does your agency/organization provide services? Please check all that apply. (n = 99)



More urban than rural agencies have adapted or created services specifically for American Indians, Hispanics, Veterans, LGBTQ, Adults, People with Chronic Physical Problems, People Living with Brain Injury and People Living with Hearing Impairments. Clinical directors from rural agencies, more so than those from urban agencies reported having made no cultural adaptations for the populations listed. Overall, few agencies have made cultural adaptations for people who have hearing impairments, brain injury, chronic physical problems or developmental disabilities. Most of the cultural adaptations were reported for Adult, Youth and LGBTQ populations (Figure 7).

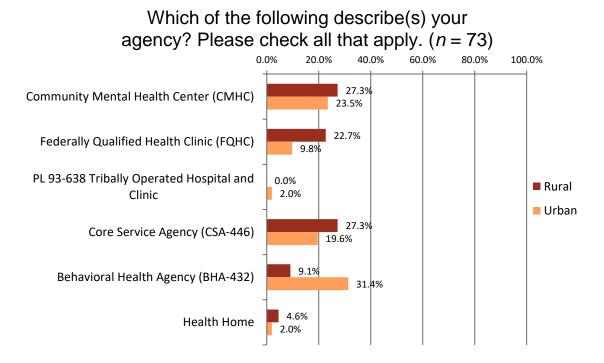
Figure 7: Cultural Adaptations

Have you adapted or created any behavioral health services for any of the following populations? Please check all that apply. (n = 93)



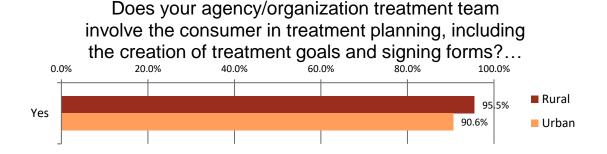
Clinical directors from agencies that serve urban populations were more likely to identify their agency as a Behavioral Health Agency (BHA-432). In contrast, clinical directors from agencies that serve rural populations were more likely to identify their agencies as a Health Home, Core Service Agency (CSA-446), Federally Qualified Health Clinic (FQHC) or Community Mental Health Center (CMHC) (Figure 8).

Figure 8: Agency Types



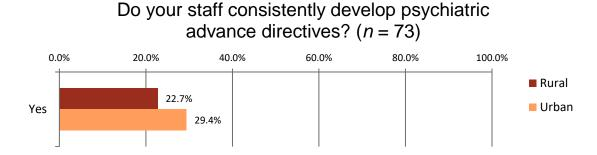
The vast majority of behavioral health agencies in NM (90% or greater) practice Consumer-Centered Treatment Planning, including the creation of treatment goals and signing forms. While the majority of agencies practiced Consumer-Centered Treatment Planning, the percent was slightly higher among rural agencies (Figure 9).

Figure 9: Consumer-Centered Treatment Planning



Overall, the practice of <u>Psychiatric Advance Directives to consumers is not standard practice</u>. Only 29.4% of urban agencies and 22.7% of rural agencies offer (29.4%) Psychiatric Advanced Directives (Figure 10).

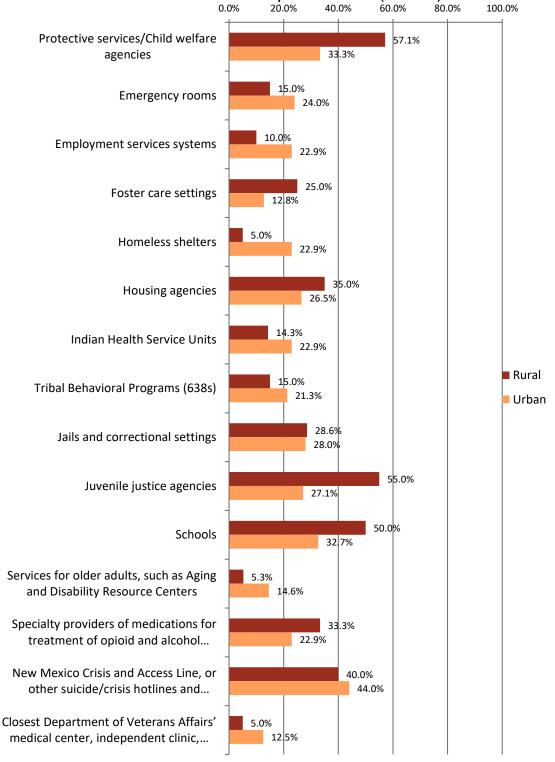
Figure 10: Psychiatric Advance Directives



Overall, behavioral health agencies throughout NM have established patient care coordination agreements with Protective Services/Child Welfare Agencies, Housing Agencies, Juvenile Justice Agencies, Schools, Specialty providers of medications for treatment of SUDs, and the NM Crisis and Access Line or other suicide/crisis hotlines and warmline. Compared to urban agencies, rural agencies are more likely to have established patient care coordination agreements with Protective Services/Child Welfare Agencies, Foster Care Settings, Housing Agencies, Juvenile Justice Agencies, Schools, and Specialty providers of medications for treatment of SUDs. In contrast, urban agencies are more likely to have established patient care coordination agreements with Emergency Rooms, Employment Service Systems, Homeless Shelters, Indian Health Service Units, Tribal Behavioral Programs, Services for older adults, NM Crisis and Access Line or other suicide/crisis hotlines and warmline, and the closest Department of Veterans Affairs Medical Center, Independent Clinic, Drop in Center or other facility (Figure 11).

Figure 11: Care Coordination Agreements

With which of the following entities does your agency/organization have an agreement establishing care coordination expectations? (n = 73)

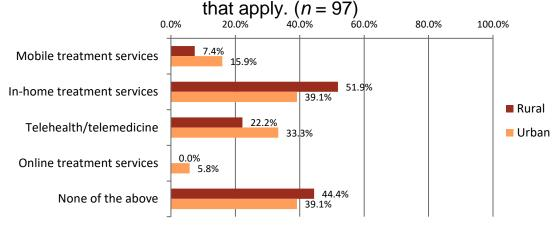


4.1 Technology: Electronic Records and Data Informed Systems of Care

A little over half of rural agencies provide In-Home Treatment services, only 39.1% of urban agencies do the same. More than twice as many urban agencies offer Mobile Treatment services, and more urban sites serve patients through Telehealth/Telemedicine. No rural agencies offer Online Treatment services, but 5.8% of urban agencies offer this type of care. Finally, 44.4% of rural agencies and 39.1% of urban agencies offer none of these alternatives to in-office treatment (Figure 12).

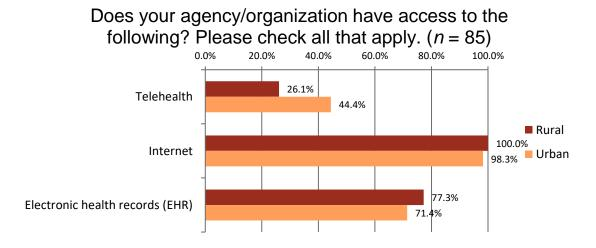
Figure 12: Mobile and Virtual Treatment Services

Which of the following services does your agency/organization utilize to ensure consumers have access to your treatment services? Please check all




One hundred percent of rural agencies have internet access. More urban than rural agencies have access to Telehealth. Slightly more rural agencies than urban have access to Electronic Health Records (Figure 13).

Figure 13: Information Technology Access



Overall, low percentages of both rural (20.0%) and urban (26.2%) agencies' Electronic Health Record (EHR) systems are part of an internet exchange or connected to another provider system (Figure 14).

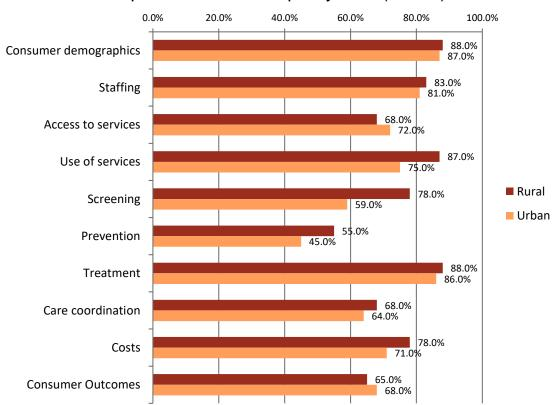
Figure 14: Electronic Health Record Information Exchange



Overall, most rural and urban agencies (around 80%-90%) are able to collect basic clinical data including Consumer Demographics, Staffing and Treatment. Rural agencies tend to be slightly more likely to have the ability to collect data and/or report outcomes on Use of Services, Screening, Prevention, and Costs. Few urban and rural agencies have the ability to collect information on Prevention, Care Coordination, and Consumer Outcomes (Figure 15).

Figure 15: Clinical Services Data Collection

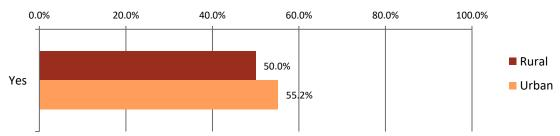
For each of the below please indicate whether your agency/organization has the ability to collect and/or report outcome and quality data (n = 88)



Approximately half of both rural and urban agencies have a process by which they can use data to impact or change the services provided through their agency or organization (Figure 16).

Figure 16: Data-Informed Services

Does your agency/organization have a process for using data to impact services? (n = 83)

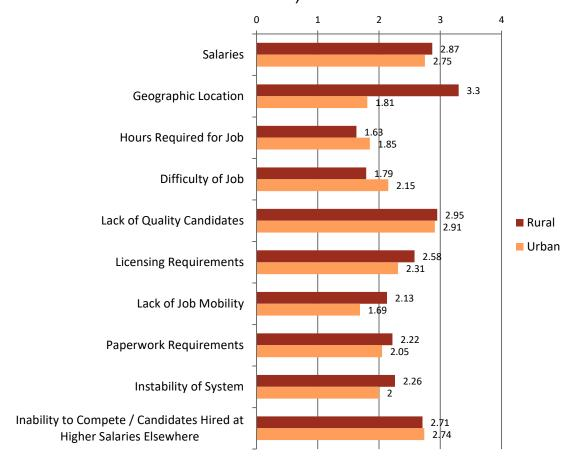


4.2 Behavioral Health System Barriers

When asked to rate the significance of several barriers to hiring behavioral health care staff on a scale of "1" (i.e., Not a Barrier) to "5" (i.e., Extreme Barrier), "geographic location" was identified as the most significant barrier among clinical directors from agencies that serve rural counties. In contrast, "lack of quality candidates" was identified as the most significant barrier among clinical directors from urban agencies (Figure 17).

Figure 17: Hiring Barriers*

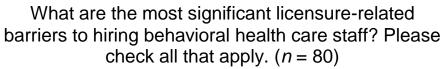
How significant are the following barriers to hiring behavioral health care staff within your agency? (n = 81)

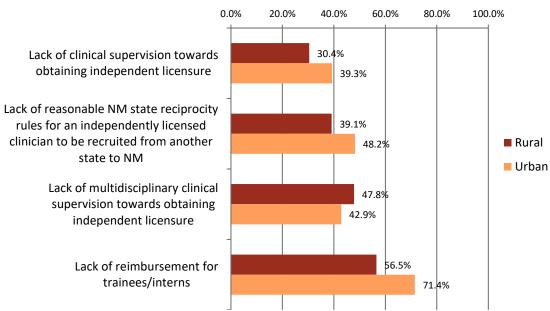


^{*}Hiring barriers. Rated from 1 "Not a Barrier" to 5 "Extreme Barrier."

Clinical directors were also asked to identify licensure-related barriers to hiring behavioral health care staff. Clinical directors from agencies that serve both rural and urban counties identified "lack of reimbursement for trainees/interns" as the greatest barrier to licensure (Figure 18).

Figure 18: Licensure Barriers





Other Behavioral Health System Barriers

Clinical directors were also asked the open-ended question, "In your opinion, what is the greatest barrier to acquiring quality behavioral health care workforce members in New Mexico?" Responses to this question reflected some previously identified barriers (e.g., salaries, training/education quality, reimbursement, and licensing). However, respondents also identified additional concerns including changes in state policies/administrations, high levels of client stress and poverty, and lack of cultural and linguistic competence. Common responses from the 80 participants who answered this question are summarized in Table 2. Responses in Table 2 are not stratified by clinical directors from rural and urban agencies.

Table 2: Summary of Open-Ended Responses Regarding Barriers to Behavioral Health Workforce

In your opinion, what is the greatest barrier to acquiring quality behavioral health care workforce members in New Mexico? (n = 80)

Response	Frequency	Percentage
Salaries and benefits	29	36.3%
Quality education programs and supervisory training	20	25.0%
Reimbursement rates	13	16.3%

High need/high stress/impoverished populations	9	11.3%
Licensing/credentialing requirements	8	10.0%
Supervision for unlicensed clinicians	8	10.0%
Geographic location	6	7.5%
Changes in state policies/administrations	6	7.5%
Cultural training needs (particularly with Native populations)	4	5.0%
Need for bilingual/multilingual providers	3	3.8%

Clinical directors were also asked the open-ended question, "In your opinion, what is the greatest barrier to providing quality behavioral health care in New Mexico?" The 80 responses provided are summarized in Table 3. Responses in Table 3 are not stratified by clinical directors from rural and urban agencies.

Table 3: Summary of Open-Ended Responses Regarding Barriers to Providing Quality Behavioral Health

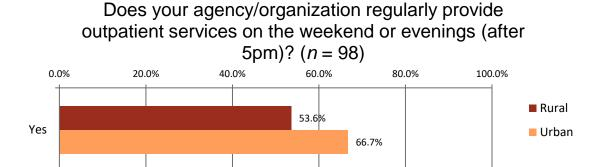
In your opinion, what is the greatest barrier to providing quality behavioral health care in New Mexico? (n = 80)

Response	Frequency	Percentage
Workforce (quality and quantity)	21	26.3%
Reimbursement (particularly for Medicaid and Medicare)	20	25.0%
Clinician salaries	6	7.5%
Changes in state policies/administrations	6	7.5%
Lack of referral agencies	5	6.3%
Lack of higher level of care providers/agencies (particularly	5	6.3%
psychiatry and case management)		
Caseloads/waitlists/high level of need	4	5.0%
Licensing/credentialing requirements	4	5.0%
Lack of government funding	3	3.8%
Lack of access to services for uninsured/low income consumers	3	3.8%
Difficulties with supervision for unlicensed clinicians	3	3.8%
Geographic location	3	3.8%

4.3 System Responsiveness: After-Hour and Crisis Treatment Services

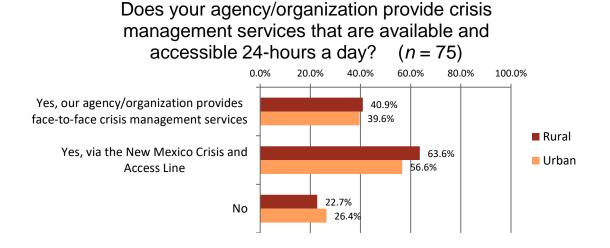
Agencies in urban counties (66.7%) are more likely to provide outpatients services on the weekends or evenings, compared to rural counties (53.6%) (Figure 19).

Figure 19: After-Hours Outpatient Services



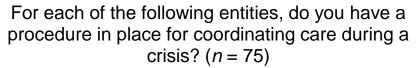
When asked about whether their agency provided crisis management services 24 hours a day, approximately 40% of clinical directors from agencies in both rural and urban counties indicated that this was true. Clinical directors from agencies that serve rural counties, more so than their urban counterparts, identified that 24 hour crisis management services were provided by the NM Crisis and Access Line (Figure 20).

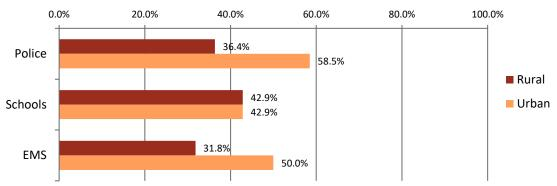
Figure 20: 24-Hour Crisis Services



With respect to coordination of care during a crisis, agencies in urban counties are more likely to have a procedure in place with Police (58.5%) and EMS (50%) compared to agencies in rural counties, 36.4% and 31.8% respectively (Figure 21).

Figure 21: Crisis Care Coordination

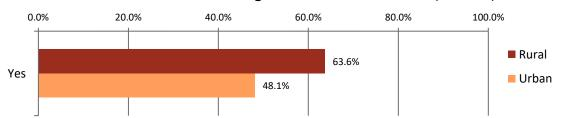




Clinical Directors in rural counties were more likely than their counterparts in urban counties to report that their agency was able to provide same day access to clinical diagnostic assessment, 63.6% compared to 48.1%, respectively (Figure 22).

Figure 22: Same Day Clinical Assessment

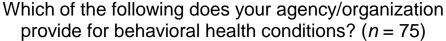
Can your clinic provide consumers with a same day access to a clinical diagnostic assessment? (n = 74)

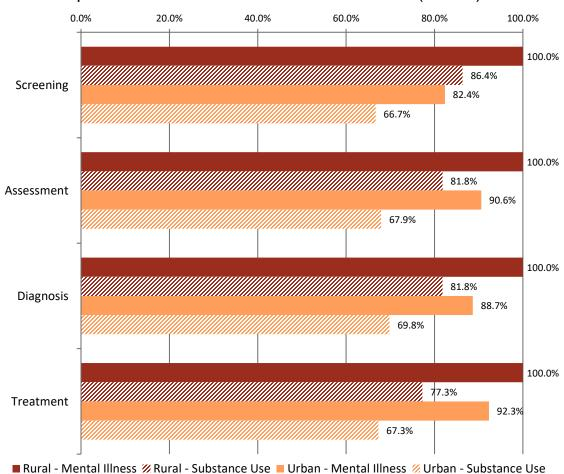


4.4 Substance Use Services

Behavioral health agencies throughout NM provide a range of mental health and substance use services, including screening, assessment, diagnosis and treatment. However, according to clinical directors, these services are more likely to be available for mental health problems compared to substance use disorders. Rural agencies report higher rates of screening, assessment, diagnosis, and treatment for both mental illness and substance use than urban agencies. For example, 86.4% of clinical directors from agencies that serve rural counties reported that screening for substance use was available, compared to only 66.7% of clinical directors from agencies that serve urban counties (Figure 23).

Figure 23: Types of Behavioral Health Services Provided





Overall, comparatively low rates of both rural (31.8%) and urban (28.9%) clinical directors reported having a medication assisted treatment (MAT) provider within their agency that can prescribe and manage medications used to treat substance use disorders (Figure 24).

Figure 24: Medication Assisted Treatment – On-Site Prescribers

can prescribe and manage medications used to treat substance use disorders? (n = 74)

0.0% 20.0% 40.0% 60.0% 80.0% 100.0%

Yes

Rural

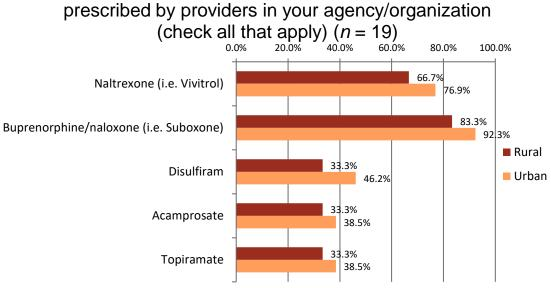
Urban

Does your agency/organization have providers who

Providers who can prescribe medications to treat substance use disorders were more common among agencies in urban compared to rural counties. Among rural and urban agencies that have an in-house MAT prescriber, Buprenorphine/naloxone is the most commonly prescribed medication (83.3% and 92.3%, respectively). Naltrexone, another medication for opioid dependence, is the second most commonly available medication for substance abuse. At the time these data were collected, it appears that very few agencies had a provider prescribing alcohol dependence medications (Disulfiram, Acamprosate, and Topiramate) (Figure 25).

Please indicate all the medications below that can be

Figure 25: On-Site Medication Assisted Treatment – Common Medications

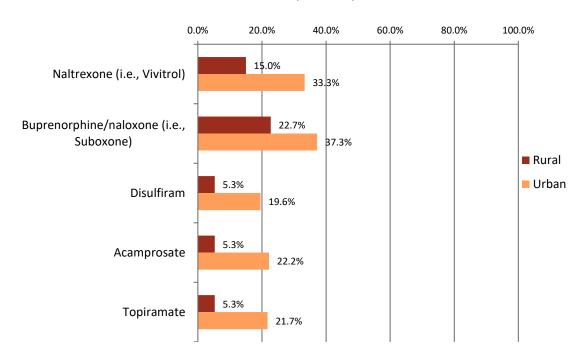


Note: These data represent the subset of respondents who reported that their agencies have providers who can prescribe and manage medications used to treat substance use disorders.

In addition to low rates of in-house MAT providers, behavioral health agencies throughout NM, but especially in rural counties, are also unlikely to have MAT referral agreements. As with inhouse MAT providers, agencies are more likely to have referral agreements for medications for opioid dependence (Naltrexone and Buprenorphine/naloxone) than for alcohol dependence (Disulfiram, Acamprosate, and Topiramate) (Figure 26).

Figure 26: Referral Agreements for Medication Assisted Treatment

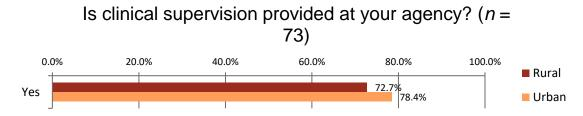
Please indicate below if you have an agreement or relationship with another agency/organization who can prescribe the following medications for your clients (n = 74)



4.5 Clinical Supervision

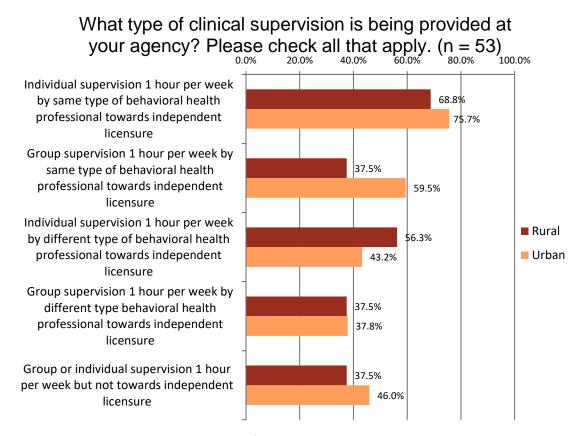
Clinical directs from both rural (72.7%) and urban (78.4%) agencies reported high rates of the provision of clinical supervision (Figure 27)

Figure 27: Provision of Clinical Supervision



Among agencies providing clinical supervision, the majority of supervision takes place through individual supervision by the same type of behavioral health professional towards independent licensure. This type of supervision is slightly higher at urban agencies (75.7%) than at rural agencies (68.8%). Supervision at rural agencies, on the other hand, is more likely to occur through group supervision by the same type of behavioral health professional towards independent licensure (59.5% versus 37.5% at urban agencies) (Figure 28).

Figure 28: Types of Clinical Supervision Provided




Note: These data represent the subset of respondents who reported that their agencies provide clinical supervision.

4.6 Veterans Services

Overall, about a third of clinical directors endorsed having had training in military and veterans' culture at their agency within the past three years. The rates of training were slightly higher at urban agencies (37.3%) than at rural agencies (31.8%) (Figure 29).

Figure 29: Military and Veterans Training

Has your agency/organization received training about military and veterans' culture within the past 3 years? (n = 73)



4.7 Gaps in Available Behavioral Health Services

Clinical directors were asked the open-ended question, "In your opinion, what is the most challenging service to attain in your catchment area?" Responses fell into five categories: 1) psychiatry/medication management, 2) substance use treatment, 3) higher levels of care, 4) comprehensive community support services, and 5) special populations. Responses for the 80 participants who answered this question are summarized in Table 4. Responses in Tables 4 are not stratified by clinical directors from rural and urban agencies.

Table 4: Summary of Open-Ended Responses Regarding Challenging Services to Attain

In your opinion, what is the most challenging service to attain in your catchment area? (n = 80)

Response	Frequency	Percentage
Psychiatry/medication management/prescribing providers	19	23.8%
Substance use/abuse treatment		
General substance abuse treatment	7	8.8%
Inpatient substance abuse treatment	8	10.0%
Medication Assisted Treatment (MAT)	2	2.5%
Higher levels of care		
Intensive Outpatient Treatment (IOP)	7	8.8%
Residential treatment	5	6.3%
Acute Inpatient Treatment	2	2.5%
Partial hospitalization	2	2.5%
In-home/community services	2	2.5%
After hours and emergency services	2	2.5%
Comprehensive community support (CCSS)/case management		
CCSS	7	8.8%
Housing	3	3.8%
Services for Special Populations		
Children/infants/early childhood	4	5.0%
Criminal justice/offenders	3	3.8%
Sexual trauma/abuse survivors	2	2.5%
Geriatric	2	2.5%
Transition-age youth (18-24)	2	2.5%
Non-English speakers	2	2.5%

5. Conclusions and Recommendations

The New Mexico Behavioral Health Service Capacity and Gaps survey provides insight into the range and type of services available for New Mexicans living with a mental health and/or substance use disorder. I Information was provided by a range of clinical directors from agencies that serve rural and urban counties. Responses represented 31 of the 33 counties in New Mexico. The only counties not represented in this report include Union and Guadalupe. The list below includes some summary thoughts and recommendations for addressing some of the identified gaps.

- A range of behavioral health evidence-based practices (EBPs) are available in agencies throughout New Mexico. These EBPs include Cognitive Behavioral Therapy (CBT) and Motivational Interviewing (MI). However, counties are also lacking important services, such as detox services and crisis mobile outreach services. With the high rates of overdose related to substance use in New Mexico, funding for these types of services should be prioritized.
- Given the racial and ethnic diversity of our state, it was encouraging to learn that many behavioral health agencies in NM have adapted or created behavioral health services for Hispanic and Native American populations. However, with this being the case for less than 50% of the agencies, more work needs to be done with respect to developing culturally appropriate services. Noteworthy is the need to extend this work to other cultures, including LGBTQ and people with developmental disabilities.
- Less than 30% of behavioral health agencies consistently develop psychiatric advance directives. Psychiatric advance directives promote autonomy and empowerment, enhance communications between providers and consumers, and help prevent crisis situations. Training should be provided to agencies to encourage the use of this recovery-oriented practice.
- More agencies in urban counties (33%), compared to those in rural counties (22%) utilize telehealth/telemedicine to ensure consumers have access to treatment services. While this is a growth area for agencies throughout NM, this is especially true for those in rural counties.
- Another area of growth is the integration of electronic health systems into an information exchange to increase the sharing of information between providers. This integration of information is only available in about 26% of agencies in urban counties and 20% of agencies in rural counties.
- With only 50% of agencies having a process for using data to impact services, training and possibly even incentives need to be provided to agencies to make this a standard practice.
- While we know access to medication assisted treatment (MAT) has increased throughout NM since these data were collected, especially through initiatives such as the SAMHSAfunded State Targeted Response (STR) grants, the number of MAT providers needs to increase throughout NM. At the time these data were collected approximately 30% of agencies had providers who could prescribe and manage medications used to treat substance use disorders. For agencies where this is not possible, agreements or relationships with agencies who can provide these necessary services need to be developed.

• Lack of reimbursement for trainees/interns was the most commonly cited barrier to independent licensure for both rural and urban clinical directors. In order to alleviate this barrier, funds should be made available to compensate a higher number of supervised trainees in NM. Funds should also be made available to compensate the clinical supervision of master's level social work and counseling professionals to facilitate independent licensure either through stipends/salaries or changes to existing Medicaid reimbursement laws. In response to this feedback from providers, NM Medicaid issued a new proposed rule change that allows community behavioral health agencies to bill Medicaid for services provided by trainees as long as supervisory requirements are met. This new rule change takes effect January 1, 2019.

For further information please contact:

Annette S. Crisanti, Ph.D.
Tenured Associate Professor & Research Director
Division of Community Behavioral Health
Department of Psychiatry and Behavioral Sciences
School of Medicine
University of New Mexico
acrisanti@salud.unm.edu
505-850-7430 (phone)

Authors:

S. M. Alonso-Marsden, PhD and A. S. Crisanti, PhD Division of Community Behavioral Health Department of Psychiatry and Behavioral Sciences School of Medicine University of New Mexico

CareLink New Mexico Health Home 2020 Expansion Plan Executive Summary

The goal for Health Home expansion is to reach out to the remaining 23 New Mexico counties in two efforts with projected start dates of between the end of calendar year 2019 and beginning of calendar year 2020 and one to two years later for the fourth and final phase. Following is a description of the plan for identifying the counties for each phase, and an overview of the expansion strategy.

Identification of Counties

SMI/SED Criteria

Counties recommended for the next expansion phase are: Chaves, Doña Ana, Eddy, Luna, McKinley, Otero, Rio Arriba, Santa Fe, Valencia, San Miguel, and Taos. Data for these eleven counties reflect the highest numbers of SMI and SED claims in counties that do not already have a Health Home program. Table 1 (page three) shows data compiled from Centennial Care Report 45 for calendar year 2017. The final Health Homes roll-out to the remaining 12 counties would launch one to two years later.

Addition Substance Use Disorder

It has always been the intention to add moderate to severe substance use disorder to the qualifying conditions for Health Homes, and this intention was included in the first SPA. Both BHSD and the CLNM Steering Committee are furthering this recommendation. SUD can be added to the existing HHs, and can be included in the new SPA for the Phase three roll out. Table one identifies the number of Medicaid beneficiaries with this diagnosis. Inclusion of SUD will also strengthen the SUD continuum of care for CC2.0.

Addition of Child Only or Adult Only HH Providers

Because some of our strongest CSAs and other providers focus on either the adult or child population, we are recommending this change be included in the provider application criteria. The stipulation to this change would be that each County that is opened must have CLNM Health Homes that provide services to both children and adults, but that it does not have to be the same provider.

Providers

In addition to having the highest numbers of SMI, SED, and SUD claims, the recommended counties also have a number of providers that could serve as Health Homes, or participate as part of the provider network. Please refer to Table 2 (page four) for this list.

Process/Timeline

The timeline for the expansion process is proposed and subject to change but serves as the best estimate at this time.

Timeframe	Activity
	Outreach/informational sessions to potential CLNM
Sept. 2018	providers
March 2019	Application process
June-July 2019	Health Home selection, notification
August 2019	PMPM Development
September-Dec. 2019	Collective learning sessions, trainings
Activation	TBD

Evaluation Measures

In summer 2018 UNM's CBHTR will conduct the analysis of claims and other data to determine if monthly costs for CLNM members in the two original Health Homes have shifted from 2014-2015 baseline measures to annual measures. The analysis will measure the same elements included in the 2017 evaluation to assess long-term return on investment measures. It should be noted that national findings indicate cost savings associated with care coordination for members with complex health issues may not be realized for two to three years.

A presentation prepared by the Center for Health Care Strategies and The National Center for Complex Health and Social Needs (April 2018) recommends factors in addition to cost savings to help gauge success of programs targeting services for individuals with complex health issues. Some of these include: self-reported improvements in quality of life and outcome measures, and utilization of social service resources such as supportive housing. To help address this broader scope of evaluation and the overall goal of program improvement, the CLNM program manager is working with the Steering Committee to develop an oversight plan that will examine data collected in BHSDStar (e.g. number and types of services). Other elements specific to the CLNM six core services will be assessed, as well as case reviews to be conducted with MCO representatives and BHSD clinical staff. A draft of the tool approved by the Steering Committee will be presented to HSD leadership for approval. The tool will be tested with the first two Health Home providers, and recommendations made for possible adjustments/improvements to the process. Findings will be presented to the CLNM Steering Committee and a follow-up plan developed specific to needs and concerns of each Health Home provider.

Sustainability

Following eight quarters of federal matching funds, Health Homes could be maintained with a lowered maintenance rate based on stabilization of condition. This could be measured by utilization of services, outcome criteria, and consumer survey. If a member's condition improves before the eight quarters, the individual could be moved to this "maintenance" level of service and PMPM at any time.

Table 1. Analysis of 2017 County-level SMI, SED, SUD claims

2017 Unduplicated CC Member Services				
County (Red = recommended 2020 HH)	SMI	SED	SUD <21	SUD >21
Dona Ana (Las Cruces, Santa Teresa, Mesilla,				
Sunland Park, Anthony)	20,037	10,304	244	2,764
Santa Fe (Santa Fe)	12,410	4,812	180	5,783
Valencia (Los Lunas)	5,819	2,965	58	1,585
Chaves (Roswell)	5,167	2,252	115	687
Otero (Alamogordo, Mescalero)	4,488	2,274	84	796
San Miguel (Las Vegas)	3,639	1,323	23	687
Taos (Taos)	3,394	1,438	66	979
Eddy (Carlsbad, Artesia)	3,375	1,257	56	707
Rio Arriba (Espanola)	3,100	1,446	80	2,342
Luna (Deming)	1,856	920	42	244
McKinley (Gallup, Thoreau)	1,627	610	32	442
Socorro (Socorro, Magdalena)	1,460	454	30	487
Torrance (Estancia, Moriarty)	1,214	513	11	293
Cibola (Grants)	1,203	650	30	290
Sierra (T or C)	1,171	563	9	217
Colfax (Raton, Springer)	1,009	416	17	225
Lincoln	986	502	21	160
Guadalupe (Santa Rosa)	493	240	2	73
Mora (Mora)	436	148	0	93
Los Alamos	421	152	1	99
Union (Clayton)	148	98	6	25
Catron (Reserve)	110	48	1	6
Harding	17	0	0	2
6	<u> </u>		<u> </u>	<u> </u>
Existing Health Home Providers				
Bernalillo	48,930	23,484	606	15,950
Sandoval	6,549	3,763	95	1,503
San Juan	5,058	2,567	182	1,451
Lea	3,765	1,683	86	733
Curry	3,150	1,351	91	770
Grant	2,436	1,115	35 32	515
Roosevelt Quay	974 954	591 430	4	173 150
Hidalgo	389	153	5	86
De Baca	158	58	2	16

Table 2. Providers by County & Type

		Providers by Co	ounty & Type		
County	CSA	FQHC	СМНС	638/IHS	ВНА
Dona Ana (Las Cruces, Sunland Park, Mesilla)	La Clinica de Familia	PMS, La Clinica, St. Lukes	PMS	-	multiple
Santa Fe (Santa Fe)	PMS, The Life Link	La Familia Med Ctr	PMS	Santa Fe IH, Santa Clara Health Ctr	multiple
Valencia (Los Lunas)	Valle del Sol, Open Skies, PMS	PMS, Pinehill HC	-	-	Besito, Partners in Wellness, Open Skies, Valle del Sol
Chaves (Roswell)	PMS	La Casa Buena Salud, PMS, Ben Archer	Casa Buena Salud, Counsel Assoc	-	Coun. Assoc., Psych Care Ctr, South. Couns, Behavioral Med, Special Needs, State NM
Otero (Alamogordo, Mescalero)	PMS	PMS	Counseling Ctr.	Mescalero IH	Alamogordo Couns, Behavior Chg Inst, Children in Need
San Miguel (Las Vegas)	NMBHI, La Familia Namaste	El Centro	_	-	Somos Familia, Carino Family Serv, Greater Santa Rosa, Amistad
Taos (Taos)	Tri County, Valle del Sol	El Centro	-	Taos/Picuris Healh Ctr, Pueblo of Taos	multiple
Eddy (Carlsbad, Artesia, Loving)	PMS	PMS	-	-	JHC
Rio Arriba (Espanola)	PMS, Valle del Sol	El Centro Fam Health	PMS	Santa Clara Health CTR, Pueblo of Santa Clara	Santa Maria El Mirador, Las Cumbres, Hoy, Co. of Rio Arriba
Luna (Deming)	PMS	PMS, Ben Archer	-	-	Winborn Wellness
McKinley (Gallup, Thoreau)	PMS	PMS	-	Gallup Ind. Med Ctr, , DHHS Naihs Gallup Ind.	Native Amer. BH Serv, Community Area Res. Ctrl, Synergy
Socorro (Socorro, Magdelena)	Valle del Sol, Open Skies	PMS	Socorro Mental Health, PMS	Alamo Navajo School Board Ind Health Serv	-

$Appendix\ M/Attachment\ E-CareLink\ New\ Mexico\ Health\ Home\ Expansion\ Plan$

Torrance (Estancia Marianty)	PMS, Valle del Sol	PMS	-	-	-
(Estancia, Moriarty) Cibola (Grants)	PMS, Valle del	El Centro, Las Clinicas del Norte, PMS	-	-	Catholic Charities, Sierra Vista
Sierra (T or C)	Tri County	Ben Archer	-	-	Dorcas, Breaking Boxes
Colfax (Raton, Springer)	Valle del Sol, Tri County	El Centro, DeBaca Fam Clinic	-	-	-
Lincoln (Carrizozo, Ruidoso)	PMS	Ben Archer	-	Mescalero IH	-
Guadalupe (Santa Rosa)	PMS, The Life Link (adults only)	La Familia Med Ctr, PMS,	-	-	-
Mora (Mora)	NM BHI, La Familia Namaste, Valle del Sol	PMS	-	-	Carino, Helping Hands
Los Alamos	PMS, Los Alamos Fam Council	PMS	-	-	-
Union (Clayton)	Tri County	La Casa Family HC	-	-	-
Catron (Reserve)	NMBHI, Valle del Sol	El Centro	-	-	-
Harding (Mosquero)	-	-	-	-	-

Attachment F

Information Technology Plan

Treatment of existing SUD has been part of New Mexico's array of services, and the prevention through early screening, education, and prescription monitoring practices are now demanding greater focus. New Mexico, through the Human Services Department and the managed care organizations, the NM Board of Pharmacy (NM BOP), and the NM Department of Health (NM DOH) is implementing multiple programs through information technology to both prevent and support opioid and substance use disorders. The initiatives described below highlight current processes and future plans.

Criteria	Current State	Future State	Summary of Actions & timeline Needed
Enhanced interstate data sharing in order to better track patient-specific prescription data	Prescription Monitoring Program Interconnect (PMPI) is being utilized to share NM Prescription Monitoring Program (PMP) data with 30 other states, territories and programs, including all contiguous states. Practitioners are mandated to query the NM PMP prior to initially prescribing a control substance in schedules II-V and every three months thereafter if the prescription is being renewed, pursuant to the licensee's healthcare licensing board rules. PMP utilization is reported by the NM BOPPMP Director to the licensee's healthcare licensing board quarterly.	100% of prescribers will utilize PMP and check prescriptions across NM and all contiguous states, if available.	Determine rate of prescribers utilizing the PMP from a State-level aggregate level and develop a plan for 100% of prescribers to utilize PMP – 3rd quarter 2019

Appendix M/Attachment F: Information Technology Plan

	The State tracks		
	utilization for each individual prescriber, but at this time the rate of prescribers utilizing the PMP from a Statelevel aggregate rate is not available. Even though querying the NM PMP prior to prescribing a control substance is mandated by statute and healthcare licensing board rules, we are not yet 100% PMP utilization.		
Enhanced ease of use for prescribers and other state and federal stakeholders	To help practitioners query PMP patient reports, medical staff (licensed and unlicensed) have the ability to query PMP patient reports for their supervising practitioners. Certified pharmacy technicians and registered interns also have the ability to query PMP patient reports on behalf of their pharmacists. Although a practitioner or pharmacist can only have four (4) delegates, a delegate can act in this role for an unlimited number of practitioners and pharmacists. The delegate usage and association to the practitioner's profile	Will explore other enhancements as funding allows	Develop a team from the NM BOP, the Medicaid Systems Bureau, and the Behavioral Health Services Division of Medicaid, to explore funding options through the Support Act Explore use of NarxCare for enhanced request reporting (if funding is procured) Explore funding opportunities to integrate

	allows for the data analysis to link the delegate's query to the practitioner's PMP utilization. The NM PMP is engaging with electronic health records (EHR) and pharmacist dispensing systems (PDS) throughout the state to integrate their healthcare system with the NM PMP. This will allow for one click access within the EHR/PDS for the practitioner/pharmacist to query the NM PMP (and other states if allowed).		EHRs/PDSs with the NM PMP. 2020
Enhanced connectivity between the state's PDMP and any statewide, regional or local health information exchange	Emergency Department Information Exchange (EDIE) has been established with most emergency departments (ED) in NM to present a patient's PMP report to the attending physician. It also sends a real time notification of admission to the MCOs and CLNM health homes. The HIE is integrated with the NM PMP.	Complete implementation of EDIE in remaining EDs	Complete implementation of EDIE in remaining EDs and new health homes as they are opened— 12/31/19
Enhanced identification of	1. NM includes OUD to list of conditions	Automatically transmit notice of	1. Complete the implementatio

long-term opioid use directly correlated to clinician prescribing patterns

- that qualify as a notifiable condition. Pilot in two hospitals.
- 2. The NM BOP and the NM DOH developed a feature called a Prescriber Feedback Report (PFR), which provides a summary to the individual practitioner regarding the controlled substance dispensed using their credentials as reflected in the PMP. This report includes a comparison of prescribing measures to the average prescriber in the practitioner's specialty and graphical representation. It also includes information on several factors shown to increase the risk of overdose death involving prescriptioncontrolled substances.

3. State legislation

professional

and each healthcare

- presentation of overdose in ED to DOH for follow-up clinical support to individual and family. No human interaction required.
- 2. Any new query functions dependent on dedicated funding stream
- n in remaining hospitals in State for statewide compliance only 3 hospitals remaining to implement 2nd quarter 2019
- 2. Exploration of any additive query functions to be designed by collaborative IT committee 3rd quarter 2019
- 3. Continue ECHO learning modules on a quarterly basis.

licensing board enacted legislation/rules that mandate PMP utilization. The NM BOP partnered with the NM DOH to analyze practitioner utilization compared to the controlled substances that were dispensed using their credentials. This analysis is then disseminated by the NM Board of Pharmacy to each of those healthcare licensing boards who have oversight of their licensees, and the licensing board can use this information to develop communication or initiate an investigation 4. MCO Pain and Addiction ECHO on line learning module: MCO collaboration with primary care (PCMH) includes access to quarterly on-line trainings. Training also

	available to all NM hospitals.		
Facilitate the state's ability to properly match patients receiving opioid prescriptions with patients in the PMP	1. The state has developed best practice protocols for opioid prescribing that are in keeping with the CDC guidelines. DOH and UNM have contracted with academic detailers to deliver trainings and follow up on these guidelines. 2. NM Medicaid ensures that best practices are followed by limiting the following opioid prescriptions through a soft edit process within the MCOs and fee for service: - Total daily doses above 90 morphine milligram equivalents (MME) of opioids - Maximum of 7 days for all new opioid prescriptions for all patients who are new to opioids	The Centennial Care MCOs will work together on the drug utilization review (DUR) committee to develop a standard monitoring program for controlled substance utilization. The program, at a minimum, must include how monitoring will be conducted; the frequency of monitoring; indicators and thresholds for suspicious utilization and suspicious prescribing patterns; actions that will be taken when suspicious utilization and prescribing patterns are identified; and plans for the DUR oversight group to report regularly to HSD and the Behavioral Health Collaborative, as requested. The MCOs shall notify the appropriate providers in their networks regarding this initiative and shall inform providers that utilization and prescribing patterns will be monitored.	DUR to convene quarterly to accomplish monitoring parameters, and receive input requiring action from the MCOs – Through the duration of the demonstration

	- Refill threshold of 90% before opioid prescriptions can be filled 3. Centennial Care MCOs monitor the use of controlled substances retrospectively to detect potential abuse or overuse and to assure the appropriate use of the drugs items with diversion potential.		
Enhanced provider workflow/business process to better support clinician in accessing the PMP prior to prescribing	All authorized PMP users have access to a web-based portal, PMP AWARXE. The state HIE is integrated with the NM PMP. EDs have integrated NM PMP data within the EDIE platform. Several EHRs and PDSs throughout the state are expressing interest or already have integrated their healthcare system with the NM PMP that allows for one click access to NM PMP data.	HSD will work with the NM PMP to foster integration with more EHRs technology (CEHRT) to allow practitioners to have one click access to the patient's NM PMP information directly within their healthcare system.	Dependent on funding, additional EHR interoperability targeted for 2020
Develop enhanced supports for clinician review of the patients'	Developed DUR edits in the claim adjudication system based upon CMS guidance and CDC	Develop a system enhancement to identify DUR PPS code submissions on prior claims to	Develop system enhancementsWork with DUR

history of	guidelines with review	automatically	Committee to
controlled	and approval by the	override future soft	establish a
substance	MCO Pharmacy and	rejects as applicable.	standard
prescriptions	Therapeutics	• The program, at a	monitoring
provided through	Committee. Currently	minimum, must	program
the PDMP—prior	the functionality	include how	across all MCOs.
to the issuance of	requires submission of the point of sale DUR	monitoring will be	3.6.1
an opioid	prospective payment	conducted; the frequency of	Maintain edits as to supply
prescription.	system codes on each	monitoring;	limitations,
	claim that soft rejects.	indicators and	therapeutic
	Ciami that soft rejects.	thresholds for	dose checks,
		suspicious utilization	duplicate
		and suspicious	therapy of
		prescribing patterns;	long acting
		actions that will be	opioids, and
		taken when	opioid refill
		suspicious utilization	utilization
		and prescribing	threshold as
		patterns are	CDC
		identified; and plans	guidelines are
		for the DUR	updated.
		oversight group to	• 3rd quarter
		report regularly to	2019
		HSD and the	
		Behavioral Health	
		Collaborative, as	
T. 1 41	C	requested.	X7 4 X1 .10
Enhance the	Component parts of the new Medicaid	• Stakeholder	• Yr 1: Identify
master patient		engagement and	opportunities
index (MPI) or	Management Information System	plan development will occur in first	to leverage the new
master data	(MMIS) are under early	year of the	MMIS to
management	planning or contract	demonstration. App	achieve the
service (MDMS) in	negotiations or out for	licable standards and	SUD goals
support of SUD	proposal	best practices will be	• Yrs 2 & 3:
care delivery.	r-oposta	incorporated into the	Enhance the
		plan	master client
		Enhanced MCI	index (MCI)
		across multiple	to function as
		health care	a shared
		departments and	service to a
		providers	variety of
		•	stakeholders
			within NM.

Leverage the above functionalities/capa bilities/supports (in concert with any other state health IT, technical assistance or workflow effort) to implement effective controls to minimize the risk of inappropriate	See above drug utilization committee work and system edits	• Yrs 2 – 5: Execution and monitoring of the plan. Place peer support workers in EDs for patient education & support – 4th quarter 2019

Part 2:

Demonstration Goal	Milestone	Health IT Considerations	Timeframe & responsible party
Increased rates of	Access to critical levels	Telehealth is available	HSD and
identification,	of care for OUD and	through any video	vendors for the
initiation, and	other SUDs	technology that has a	new MMIS will
engagement in		business associates'	be designing and
treatment for OUD		agreement to ensure	implementing
and other SUDs		security and HIPAA	enhanced data
		compliance; Master	analytics targeted
		client index is our	for 2022.
		identity management	
		system which will be	
		expanded to a hub and	
		spoke model in our	
		new MMIS which will	

Demonstration Goal	Milestone	Health IT Considerations	Timeframe & responsible party
		include all Health and Human Services Departments. Care team attribution is managed by the MCOs.	
Increased adherence to and retention in treatment for OUD and other SUDs	Widespread use of evidence-based, SUD- specific patient placement criteria	Use of standardized and electronic assessments and care plans are through the MCOs and Health Homes; closed-loop referral systems are specific to provider EHR systems; and Smart phone apps are being considered as part of our new MMIS.	Smart phone apps are part of the MMIS unified portal interface (UPI). HSD and vendors for the new MMIS will be designing and implementing smart phone capabilities (UPI) in 2022.
Reductions in overdose deaths, particularly those due to opioids	Use of nationally recognized, evidence-based, SUD program standards to set residential treatment provider qualifications	A central registry system for all opioid treatment, which is a federal DEA requirement, is managed for both Medicaid and non-Medicaid populations. Interoperability between the central registry and the PMP for advanced alignment is under consideration. Data analytics for population health and clinical decision	HSD, administrative services organization (ASO), and the NM Board of Pharmacy will be responsible for determining if interoperability is feasible – 2020. HSD and vendors for the new MMIS will be designing and implementing data services to

Demonstration Goal	Milestone	Health IT Considerations	Timeframe & responsible party
		support is part of our new MMIS design.	provide analytics for public health and clinical support for providers - targeted for 2022.
Reduced utilization of emergency departments and inpatient hospital settings for OUD and other SUD treatment where the utilization is preventable or medically inappropriate through improved access to another continuum of care services	Sufficient provider capacity at each level of care, including prioritized Medicated-Assisted Treatment (MAT).	Better utilization of the central registry program allows us to better align OUD and SUD treatment across various treatment systems including criminal justice, emergency departments, medical de-toxification in crisis triage centers and accredited residential treatment centers which will help to achieve overutilization of the EDs and IP hospitalization. Identity management and central registry is the IT tracking mechanism which is essential.	
Fewer readmissions to the same or higher level of care where readmissions are preventable or medically inappropriate for	Implementation of comprehensive treatment and prevention strategies to address opioid abuse and OUD	Under consideration is a client assessment record (CAR) which would capture any changes in treatment levels across provider systems with all HIPAA SUD	HSD and their ASO will be enhancing the CAR to capture mandated data for the Medicaid population

Demonstration Goal	Milestone	Health IT Considerations	Timeframe & responsible party
OUD and another SUD		considerations from 42 CFR Part 2. Transitions in level of care is an enhanced priority in the 1115 waiver.	targeted for 2021.
Improved access to care for all health conditions among beneficiaries with OUD or other SUDs	Improved care coordination and transitions between levels of care. A key consideration relates to an individual's current level of care, so treatment teams can refer individuals for assistance to higher levels of care.	MCOs and health homes utilize a standard care plan. MMIS tracks levels of care and health homes are adding SUD as criterion for admission which will be tracked.	HSD will add SUD to health homes in 2020. HSD and vendors for the new MMIS will be designing and implementing enhanced data analytics targeted for 2022.

Statement 2: The State is in a requirement gathering phase to align Medicaid and Behavioral Health IT plans to be incorporated into the Health and Human Services (HHS 2020) platform.

Part 3: Advancing Interoperability using Health IT Standards

The MMISR and HHS220 are being built to MITA level 3 standards. As we are in the requirements phase, we are considering specificity for SUD/OUD.

Statement 3: The state will include appropriate standards referenced in the ONC Interoperability Standards Advisory (ISA) https://www.healthit.gov/isa/ and 45 CFR 170 Subpart B in subsequent MCO contract amendments or Medicaid funded MCO/ Health Care Plan reprocurements.